UNITED STATES SECURITIES AND EXCHANGE COMMISSION WASHINGTON, D.C. 20549

# **FORM 10-K**

Annual report pursuant to Section 13 or 15(d) of the Securities Exchange Act of 1934

For the fiscal year ended

December 31, 2023

Commission file number 1-5805

# JPMorgan Chase & Co.

(Exact name of registrant as specified in its charter)

Delaware	13-2624428
(State or other jurisdiction of incorporation or organization)	(I.R.S. employer identification no.)
383 Madison Avenue,	
New York, New York	10179
(Address of principal executive offices)	(Zip Code)

#### Registrant's telephone number, including area code: (212) 270-6000 Securities registered pursuant to Section 12(b) of the Act:

Title of each class	Trading Symbol(s)	Name of each exchange on which registered
Common stock	JPM	The New York Stock Exchange
Depositary Shares, each representing a one-four hundredth interest in a share of 5.75% Non- Cumulative Preferred Stock, Series DD	JPM PR D	The New York Stock Exchange
Depositary Shares, each representing a one-four hundredth interest in a share of 6.00% Non- Cumulative Preferred Stock, Series EE	JPM PR C	The New York Stock Exchange
Depositary Shares, each representing a one-four hundredth interest in a share of 4.75% Non- Cumulative Preferred Stock, Series GG	JPM PR J	The New York Stock Exchange
Depositary Shares, each representing a one-four hundredth interest in a share of 4.55% Non- Cumulative Preferred Stock, Series JJ	JPM PR K	The New York Stock Exchange
Depositary Shares, each representing a one-four hundredth interest in a share of 4.625% Non- Cumulative Preferred Stock, Series LL	JPM PR L	The New York Stock Exchange
Depositary Shares, each representing a one-four hundredth interest in a share of 4.20% Non- Cumulative Preferred Stock, Series MM	JPM PR M	The New York Stock Exchange
Alerian MLP Index ETNs due May 24, 2024	AMJ	NYSE Arca, Inc.
Guarantee of Callable Fixed Rate Notes due June 10, 2032 of JPMorgan Chase Financial Company LLC	JPM/32	The New York Stock Exchange
Guarantee of Alerian MLP Index ETNs due January 28, 2044 of JPMorgan Chase Financial Company LLC	АМЈВ	NYSE Arca, Inc.

#### Securities registered pursuant to Section 12(g) of the Act: None

Indicate by check mark if the registrant is a well-known seasoned issuer, as defined in Rule 405 of the Securities Act. 🗆 Yes 🗷 No

Indicate by check mark if the registrant is not required to file reports pursuant to Section 13 or Section 15(d) of the Act. 🗆 Yes 🗷 No

Indicate by check mark whether the registrant (1) has filed all reports required to be filed by Section 13 or 15(d) of the Securities Exchange Act of 1934 during the preceding 12 months (or for such shorter period that the registrant was required to file such reports), and (2) has been subject to such filing requirements for the past 90 days. If yes D No Indicate by check mark whether the registrant has submitted electronically every Interactive Data File required to be submitted pursuant to Rule 405 of Regulation S-T (§ 232.405 of this chapter) during the preceding 12 months (or for such shorter period that the registrant is a large accelerated filer, an accelerated filer, a non-accelerated filer, a smaller reporting company, or an emerging growth

company. See the definitions of "large accelerated filer," "accelerated filer," "smaller reporting company," and "emerging growth company" in Rule 12b-2 of the Exchange Act.

Large accelerated filer
Accelerated filer

□ Non-accelerated filer □ Smaller reporting company

Emerging growth company

If an emerging growth company, indicate by check mark if the registrant has elected not to use the extended transition period for complying with any new or revised financial accounting standards provided pursuant to Section 13(a) of the Exchange Act.  $\Box$ 

Indicate by check mark whether the registrant has filed a report on and attestation to its management's assessment of the effectiveness of its internal control over financial reporting under Section 404(b) of the Sarbanes-Oxley Act (15 U.S.C. 7262(b)) by the registered public accounting firm that prepared or issued its audit report. 🗷 Yes 🗆 No

If securities are registered pursuant to Section 12(b) of the Act, indicate by check mark whether the financial statements of the registrant included in the filing reflect the correction of an error to previously issued financial statements.-

Indicate by check mark whether any of those error corrections are restatements that required a recovery analysis of incentive-based compensation received by any of the registrant's executive officers during the relevant recovery period pursuant to §240.10D-1 (b). 🗆

Indicate by check mark whether the registrant is a shell company (as defined in Rule 12b-2 of the Exchange Act). 🗆 Yes 🗷 No

The aggregate market value of JPMorgan Chase & Co. common stock held by non-affiliates as of June 30, 2023: \$421,027,210,720

Number of shares of common stock outstanding as of January 31, 2024: 2,880,371,498

Documents incorporated by reference: Portions of the registrant's Proxy Statement for the annual meeting of stockholders to be held on May 21, 2024, are incorporated by reference in this Form 10-K in response to Items 10, 11, 12, 13 and 14 of Part III.

# Form 10-K Index

Part I		Page
<u>Item 1.</u>	Business.	1
	<u>Overview</u>	1
	Business segments	1
	<u>Competition</u>	1
	Human capital	2-3
	Supervision and regulation	4-8
	Distribution of assets, liabilities and stockholders' equity; interest rates and interest differentials	310-314
	Return on equity and assets	46, 170, 310
	Investment securities portfolio	227
	Loans	113-130, 235-254
	Allowance for credit losses	131-133, 255-260
	<u>Deposits</u>	274
Item 1A.	Risk Factors.	9-33
Item 1B.	Unresolved Staff Comments.	34
Item 2.	Properties.	34
Item 3.	Legal Proceedings.	34
Item 4.	Mine Safety Disclosures.	34

# Part II

Item 5.	Market for Registrant's Common Equity, Related Stockholder Matters and Issuer Purchases of Equity	
	<u>Securities.</u>	35
Item 6.	<u>Reserved</u>	35
Item 7.	Management's Discussion and Analysis of Financial Condition and Results of Operations.	35
Item 7A.	Quantitative and Qualitative Disclosures About Market Risk.	35
Item 8.	Financial Statements and Supplementary Data.	36
Item 9.	Changes in and Disagreements with Accountants on Accounting and Financial Disclosure.	36
Item 9A.	Controls and Procedures.	36
Item 9B.	Other Information.	37
Item 9C.	Disclosure regarding Foreign Jurisdictions that Prevent Inspections.	37

# Part III

ltem 10.	Directors, Executive Officers and Corporate Governance.	38
Item 11.	Executive Compensation.	39
Item 12.	Security Ownership of Certain Beneficial Owners and Management and Related Stockholder Matters.	39
Item 13.	Certain Relationships and Related Transactions, and Director Independence.	39
Item 14.	Principal Accounting Fees and Services.	39

# Part IV

Item 15.	Exhibits, Financial Statement Schedules.	40-43

# Item 1. Business.

# **Overview**

JPMorgan Chase & Co. ("JPMorgan Chase" or the "Firm", NYSE: JPM), a financial holding company incorporated under Delaware law in 1968, is a leading financial services firm based in the United States of America ("U.S."), with operations worldwide. JPMorgan Chase had \$3.9 trillion in assets and \$327.9 billion in stockholders' equity as of December 31, 2023. The Firm is a leader in investment banking, financial services for consumers and small businesses, commercial banking, financial transaction processing and asset management. Under the J.P. Morgan and Chase brands, the Firm serves millions of customers, predominantly in the U.S., and many of the world's most prominent corporate, institutional and government clients globally.

JPMorgan Chase's principal bank subsidiary is JPMorgan Chase Bank, National Association ("JPMorgan Chase Bank, N.A."), a national banking association with U.S. branches in 48 states and Washington, D.C. JPMorgan Chase's principal non-bank subsidiary is J.P. Morgan Securities LLC ("J.P. Morgan Securities"), a U.S. broker-dealer. The bank and nonbank subsidiaries of JPMorgan Chase operate nationally as well as through overseas branches and subsidiaries, representative offices and subsidiary foreign banks. The Firm's principal operating subsidiaries outside the U.S. are J.P. Morgan Securities plc and J.P. Morgan SE ("JPMSE"), which are subsidiaries of JPMorgan Chase Bank, N.A. and are based in the United Kingdom ("U.K.") and Germany, respectively.

The Firm's website is www.jpmorganchase.com. JPMorgan Chase makes available on its website, free of charge, annual reports on Form 10-K, quarterly reports on Form 10-Q and current reports on Form 8-K pursuant to Section 13(a) or Section 15(d) of the Securities Exchange Act of 1934, as soon as reasonably practicable after it electronically files or furnishes such material to the U.S. Securities and Exchange Commission (the "SEC") at www.sec.gov. JPMorgan Chase makes new and important information about the Firm available on its website at https://www.jpmorganchase.com. including on the Investor Relations section of its website at https://www.jpmorganchase.com/ir. Information on the Firm's website, including documents on the website that are referenced in this Form 10-K, is not incorporated by reference into this Annual Report on Form 10-K for the year ended December 31, 2023 ("2023 Form 10-K" or "Form 10-K") or the Firm's other filings with the SEC. The Firm has adopted, and posted on its website, a Code of Conduct for all employees of the Firm and a Code of Ethics for its Chairman and Chief Executive Officer, Chief Financial Officer, Principal Accounting Officer and all other professionals of the Firm worldwide serving in a finance, accounting, treasury, tax or investor relations role. The Code of Ethics is also available in print upon request to the Firm's Investor Relations team. Within the time period required by the SEC, JPMorgan Chase will post on its website any amendment to the Code of Ethics and any waiver applicable to a director or executive officer.

### **Business segments**

For management reporting purposes, JPMorgan Chase's activities are organized into four major reportable business segments, as well as a Corporate segment. The Firm's consumer business is the Consumer & Community Banking ("CCB") segment. The Firm's wholesale businesses are the Corporate & Investment Bank ("CIB"), Commercial Banking ("CB"), and Asset & Wealth Management ("AWM") segments.

A description of the Firm's business segments and the products and services they provide to their respective client bases is provided in the "Business segment results" section of Management's discussion and analysis of financial condition and results of operations ("Management's discussion and analysis" or "MD&A"), beginning on page 48 and in Note 32. On May 1, 2023, JPMorgan Chase acquired certain assets and assumed certain liabilities of First Republic Bank (the "First Republic acquisition") from the Federal Deposit Insurance Corporation ("FDIC"). Refer to Note 34 for additional information.

# Competition

JPMorgan Chase and its subsidiaries and affiliates operate in highly competitive environments. Competitors include other banks, brokerage firms, investment banking companies, merchant banks, hedge funds, commodity trading companies, private equity firms, insurance companies, mutual fund companies, investment managers, credit card companies, mortgage banking companies, trust companies, securities processing companies, automobile financing companies, leasing companies, e-commerce and other internet-based companies, financial technology companies, and other companies engaged in providing similar as well as new products and services. The Firm's businesses generally compete on the basis of the quality and variety of the Firm's products and services, transaction execution, innovation, reputation and price. Competition also varies based on the types of clients, customers, industries and geographies served. With respect to some of its geographies and products, JPMorgan Chase competes globally; with respect to others, the Firm competes on a national or regional basis. New competitors in the financial services industry continue to emerge, including firms that offer products and services solely through the internet and non-financial companies that offer products and services that disintermediate traditional banking products and services offered by financial services firms such as JPMorgan Chase.

# Human capital

JPMorgan Chase believes that its long-term growth and success depend on its ability to attract, develop and retain a highperforming and diverse workforce, with inclusion and accessibility as key components of the way the Firm does business. The information provided below relates to JPMorgan Chase's full-time and part-time employees and does not include the Firm's contractors.

# Global workforce

As of December 31, 2023, JPMorgan Chase had 309,926 employees globally, an increase of 16,203 employees from the prior year. The increase was primarily attributable to growth in front office, operations and technology, as well as the impact of the First Republic acquisition. The Firm's employees are located in 65 countries, with 60% of the Firm's employees located in the U.S. The following table presents the distribution of the Firm's global workforce by region and by line of business ("LOB") and Corporate as of December 31, 2023:

Employee Breakdo	wn by Region	Employee Breako	lown by LOB and Corporate
Region	Employees	LOB Employees	
North America	186,751	ССВ	141,640
Asia-Pacific	88,406	CIB	74,404
Europe/Middle East/Africa	29,583	CB	17,867
Latin America/Caribbean	5,186	AWM	28,485
Total Firm	309,926	Corporate	47,530
		Total Firm	309.926

# Diversity, equity and inclusion

The following table presents information based on voluntary self-identifications by the Firm's employees and members of the Board of Directors, as of December 31, 2023. Information on race/ethnicity of employees is categorized based on Equal Employment Opportunity ("EEO") classifications and is presented for U.S. employees who self-identified, and information on gender is presented for global employees who self-identified. Information on race/ethnicity and gender for members of the Operating Committee and the Board of Directors reflects all such members. Information on LGBTQ+ and veteran statuses is based on all U.S. employees, and all members of the Operating Committee and the Board of Directors and all members of the Operating Committee.

December 31, 2023	Total employees	Senior level employees <sup>(e)</sup>	Operating Committee	Board of Directors <sup>(f)</sup>
Race/Ethnicity <sup>(a)</sup> :				
White	43 %	75 %	88 %	82 %
Hispanic	21 %	6 %	6 %	-
Asian	19 %	13 %	6 %	-
Black	14 %	5 %	-	18 %
Other <sup>(b)</sup>	3 %	1 %	-	-
Gender <sup>(c)</sup> :				
Men	51 %	72 %	59 %	55 %
Women	49 %	28 %	41 %	45 %
LGBTQ+ <sup>(d)</sup>	4 %	3 %	6 %	_
Military veterans <sup>(d)</sup>	3 %	2 %	-	9 %
People with disabilities <sup>(d)</sup>	4 %	3 %	_	_ (g)

(a) Based on EEO metrics. Presented as a percentage of the respective populations who self-identified race/ethnicity, which was 96% and 94% of the Firm's total U.S.-based employees and U.S.-based senior level employees, respectively, and all members of the Operating Committee and the Board of Directors. Information for the Operating Committee includes one member who is based outside of the U.S.

(b) Other includes American Indian or Alaskan Native, Native Hawaiian or Other Pacific Islander, and two or more races/ethnicities.

(c) Presented as a percentage of the respective populations who self-identified gender, which was 98% of the Firm's total global employees and 99% of the Firm's global senior level employees, and all members of the Operating Committee and the Board of Directors.

(d) Presented as a percentage of total U.S.-based employees, total U.S.-based senior level employees, all members of the Operating Committee, and all members of the Board of Directors, respectively.

(e) Senior level employees represents employees with the titles of Managing Director and above.

(f) Excludes Mark A. Weinberger, who was elected to the Firm's Board of Directors, effective January 16, 2024.

(g) The Firm did not request members of the Board of Directors to self-identify disability status.

# Firm culture

The foundations of JPMorgan Chase's culture are its purpose, values and "Business Principles." The "Business Principles" are guiding principles established by the Firm, which it believes are fundamental to the Firm's success, and are represented by four central corporate tenets: exceptional client service; operational excellence; a commitment to integrity, fairness and responsibility; and cultivation of a great team and winning culture. The Firm maintains its focus on its culture of inclusion and respect, which is reinforced by its Code of Conduct and by increasing employee awareness, education, communication and training. An important part of these efforts includes the Firm's Business Resource Groups, which are groups of employees who support JPMorgan Chase's diversity, equity and inclusion strategies by leveraging the unique perspectives of their members. The Firm has global Diversity, Equity & Inclusion centers of excellence that lead the Firm's strategy in supporting its commitments to create more equity and lasting impact in communities, and strengthen its inclusive culture.

# Attracting and retaining employees

The goal of JPMorgan Chase's recruitment efforts is to attract and hire talented individuals in all roles and at all career levels. The Firm strives to provide both external candidates and internal employees who are seeking a different role with challenging and stimulating career opportunities. These opportunities range from internship training programs for students to entry-level, management and executive careers. During 2023, approximately 60% of the Firm's employment opportunities were filled by external candidates, with the remainder filled by existing employees. In addition, depending on business needs, and where appropriate, the Firm continues to employ hybrid work models which include a mix of on-site and remote work for certain roles.

Attracting talent with diverse backgrounds and perspectives is an important area of focus throughout the Firm's recruitment process. JPMorgan Chase sources talent by engaging in efforts aimed at building and fostering an inclusive work environment. The Firm's global Diversity, Equity & Inclusion centers of excellence support its diversity, equity and inclusion strategies through initiatives such as career coaching and mentorship.

JPMorgan Chase offers a competitive fellowship program that seeks to attract accomplished individuals who have taken a career break and wish to return to the workforce. In addition, and where appropriate, the Firm's hiring practices focus on the skills of a job candidate rather than degrees held.

# Developing employees

JPMorgan Chase supports the professional development and career growth of its employees. An onboarding training curriculum is required for new hires which covers, among other topics, compliance with the Firm's Code of Conduct and information concerning Firm policies and standards, including those relating to cybersecurity. In addition, the Firm offers extensive training programs and educational resources to all employees covering a broad variety of topics such as leadership, change management, analytical thinking, culture and conduct, diversity, equity and inclusion, and risk and controls. Leadership Edge, the Firm's global leadership and management development center of excellence, is focused on creating one Firmwide leadership culture.

# Compensation and benefits

The Firm provides market-competitive compensation and benefits programs. JPMorgan Chase's compensation philosophy includes guiding principles that drive compensation-related decisions across the Firm, and includes: pay-for-performance practices designed to attract and retain top talent; responsiveness and alignment with shareholder interests; and reinforcement of the Firm's culture and Business Principles. The Firm follows a disciplined and balanced compensation framework, including the integration of risk, controls and conduct considerations. The Firm's compensation review processes seek to ensure that the Firm's employees are paid equitably and competitively for the work they do.

JPMorgan Chase offers extensive benefits and wellness packages to support employees and their families, which vary depending on location and include healthcare coverage, retirement benefits, life and disability insurance, access to on-site health and wellness centers, counseling and resources related to mental health, competitive vacation and leave policies, child care access and support, tuition reimbursement programs, and financial coaching. In 2023, the Firm further enhanced its health and wellness benefits for U.S. employees, including updates to the U.S. medical plan, as well as expedited access to an expanded network of professionals for free mental health counseling and coaching.

# Supervision and regulation

The Firm is subject to extensive and comprehensive regulation under U.S. federal and state laws, as well as the applicable laws of the jurisdictions outside the U.S. in which the Firm does business.

#### Financial holding company:

*Consolidated supervision.* JPMorgan Chase & Co. is a bank holding company ("BHC") and a financial holding company ("FHC") under U.S. federal law, and is subject to comprehensive consolidated supervision, regulation and examination by the Board of Governors of the Federal Reserve System (the "Federal Reserve"). The Federal Reserve acts as the supervisor of the consolidated operations of BHCs. Certain of JPMorgan Chase's subsidiaries are also regulated directly by additional authorities based on the activities or licenses of those subsidiaries.

JPMorgan Chase's national bank subsidiary, JPMorgan Chase Bank, N.A., is supervised and regulated by the Office of the Comptroller of the Currency ("OCC") and, with respect to certain matters, by the Federal Deposit Insurance Corporation (the "FDIC").

JPMorgan Chase's U.S. broker-dealers are supervised and regulated by the Securities and Exchange Commission ("SEC") and the Financial Industry Regulatory Authority ("FINRA"). Subsidiaries of the Firm that engage in certain futures-related and swaps-related activities are supervised and regulated by the Commodity Futures Trading Commission ("CFTC"). J.P. Morgan Securities plc holds a banking license in the U.K. and is regulated by the U.K. Prudential Regulation Authority (the "PRA") and the U.K. Financial Conduct Authority ("FCA").

JPMSE is a Germany-based credit institution regulated by the European Central Bank ("ECB") as well as the local regulators in each of the countries in which it operates. The Firm's other non-U.S. subsidiaries are regulated by the banking, securities, prudential, payments and conduct regulatory authorities, as applicable, in the countries in which they operate.

Permissible business activities. The Bank Holding Company Act restricts BHCs from engaging in business activities other than the business of banking and certain closely-related activities. FHCs are permitted to engage in a broader range of financial activities. The Federal Reserve has the authority to limit an FHC's ability to conduct otherwise permissible activities if the FHC or any of its depository institution subsidiaries ceases to meet applicable eligibility requirements. The Federal Reserve may also impose corrective capital and/or managerial requirements on the FHC, and if deficiencies are persistent, may require divestiture of the FHC's depository institutions. If any depository institution controlled by an FHC fails to maintain a satisfactory rating under the Community Reinvestment Act, the Federal Reserve must prohibit the FHC and its subsidiaries from engaging in any new activities other than

those permissible for BHCs, or acquiring a company engaged in such activities.

*Capital and liquidity requirements*. The Federal Reserve establishes capital, liquidity and leverage requirements for JPMorgan Chase that are generally consistent with the international Basel III capital and liquidity framework and evaluates the Firm's compliance with those requirements. The OCC establishes similar requirements for JPMorgan Chase Bank, N.A. Certain of the Firm's non-U.S. subsidiaries and branches are also subject to local capital and liquidity requirements.

Banking supervisors globally continue to refine and enhance the Basel III capital framework for financial institutions. In July 2023, U.S. banking regulators released a proposal to amend the U.S. risk-based capital framework to incorporate certain elements of the revised international Basel III capital framework. The proposal would significantly revise risk-based capital requirements for banks with assets of \$100 billion or more, including the Firm and other U.S. global systemically important banks ("GSIBs"). The proposed effective date is July 1, 2025 with a three-year transition period.

In addition to the release of the U.S. proposal, the EU and U.K. regulators have also largely finalized the rules implementing their Basel III frameworks. The proposed effective dates are January 1, 2025, in the EU and July 1, 2025, in the U.K., with certain transitional arrangements applicable until 2030 and 2032, respectively.

Stress tests. As a large BHC, JPMorgan Chase is subject to supervisory stress testing administered by the Federal Reserve as part of the Federal Reserve's annual Comprehensive Capital Analysis and Review ("CCAR") framework. The Firm must conduct annual company-run stress tests and must also submit an annual capital plan to the Federal Reserve, taking into account the results of separate stress tests designed by each of the Firm and the Federal Reserve. The Federal Reserve uses the results under the severely adverse scenario from its supervisory stress test to determine the Firm's Stress Capital Buffer ("SCB") requirement for the coming year, which forms part of the Firm's applicable capital buffers. The Firm is required to file its annual CCAR submission on April 5, 2024. The Federal Reserve will notify the Firm of its indicative SCB requirement by June 30, 2024 and final SCB requirement by August 31, 2024. The Firm's final SCB requirement will become effective on October 1, 2024. The OCC requires JPMorgan Chase Bank, N.A. to perform separate, similar stress tests annually. The Firm publishes each year the results of the annual stress tests for the Firm and JPMorgan Chase Bank, N.A. under the supervisory "severely adverse" scenarios provided by the Federal Reserve and the OCC.

Refer to Capital Risk Management on pages 91-101 and Liquidity Risk Management on pages 102-109 for more information.

*Enhanced prudential standards.* As part of its mandate to identify and monitor risks to the financial stability of the U.S. posed by large banking organizations, the Financial Stability Oversight Council ("FSOC") recommends prudential standards and reporting requirements to the Federal Reserve for systemically important financial institutions ("SIFIs"), such as JPMorgan Chase. The Federal Reserve has adopted several rules to implement those heightened prudential standards, including rules relating to risk management and corporate governance of subject BHCs. JPMorgan Chase is required under these rules to comply with enhanced liquidity and overall risk management standards, including oversight by the board of directors of risk management activities.

Resolution and recovery. The Firm is required to maintain a comprehensive recovery plan, which is updated annually and which summarizes the actions that it would take to remain well-capitalized and well-funded in order to avoid failure in the case of an adverse event. In addition, JPMorgan Chase Bank, N.A. is required to prepare and submit a recovery plan as directed by the OCC. Under the Dodd-Frank Wall Street Reform and Consumer Protection Act (the "Dodd-Frank Act"), the Firm is required to submit periodically to the Federal Reserve and the FDIC a plan for resolution (a "resolution plan") under the Bankruptcy Code in the event of material distress or failure. Under rules adopted by the FDIC and the Federal Reserve, the Firm's resolution plan submissions under the Dodd-Frank Act alternate between "targeted" and "full" plans. The Firm's most recent "full" resolution plan was filed on June 30, 2023, and the Firm's next "targeted" resolution plan is due to be filed on or before July 1, 2025. JPMorgan Chase Bank, N.A. is also required to prepare and submit a separate resolution plan pursuant to a separate FDIC regulation that requires FDIC-insured depository institutions over a certain asset threshold to prepare a resolution plan to facilitate their resolution by the FDIC under the Federal Deposit Insurance Act (the "IDI Resolution Rule"). JPMorgan Chase Bank, N.A. most recently filed a resolution plan pursuant to the IDI Resolution Rule on December 1, 2023.

In August 2023, the FDIC released a proposal to revise the IDI Resolution Rule. For FDIC-insured depository institutions with \$100 billion or more in total assets, such as JPMorgan Chase Bank, N.A., the proposal would revise the content requirements for resolution plan submissions, increase the frequency of resolution plan submissions to every two years (instead of the current three-year cycle) and require the filing of interim supplements in non-submission years. The proposal would also enhance how the FDIC assesses the credibility of resolution plan submissions, expand the FDIC's expectations regarding bank engagement with FDIC staff and capabilities testing, and outline expectations regarding the FDIC's review and enforcement of compliance with the IDI Rule.

Certain of the Firm's non-U.S. subsidiaries and branches are also subject to local resolution and recovery planning requirements. Orderly liquidation authority. Certain financial companies, including JPMorgan Chase and certain of its subsidiaries, can also be subjected to resolution under the "orderly liquidation authority" rather than under the Bankruptcy Code. In order to invoke the orderly liquidation authority. the U.S. Treasury Secretary, in consultation with the President of the United States, must first make certain determinations concerning extraordinary financial distress and systemic risk, and action must be recommended by the FDIC and the Federal Reserve. Absent such actions, the Firm, as a BHC, would remain subject to resolution under the Bankruptcy Code. The FDIC has issued a draft policy statement describing its "single point of entry" strategy for resolution of SIFIs under the orderly liquidation authority. which seeks to keep operating subsidiaries of a BHC open and impose losses on shareholders and creditors of the BHC in receivership according to their statutory order of priority.

Holding company as a source of strength. JPMorgan Chase & Co. is required to serve as a source of financial strength for its depository institution subsidiaries and to commit resources to support those subsidiaries, including when directed to do so by the Federal Reserve.

Regulation of acquisitions. Acquisitions by BHCs and their banks are subject to requirements, limitations and prohibitions established by law and by the Federal Reserve and the OCC. For example, FHCs and BHCs are required to obtain the approval of the Federal Reserve before they acquire more than 5% of the voting shares of an unaffiliated bank. In addition, acquisitions by financial companies are generally prohibited if, as a result of the acquisition, the total liabilities of the financial company would exceed 10% of the total liabilities of all financial companies, as determined under Federal Reserve regulations. Furthermore, for certain acquisitions, the Firm must provide written notice to the Federal Reserve prior to acquiring direct or indirect ownership or control of any voting shares of any company with over \$10 billion in assets that is engaged in activities that are "financial in nature." Moreover, while FHCs may engage in a broader range of activities (including acquisitions) than BHCs, the Federal Reserve has the authority to limit an FHC's ability to conduct otherwise permissible acquisitions if the FHC or any of its depository institution subsidiaries ceases to meet applicable eligibility requirements.

*Ongoing obligations*. The Firm is subject to a Deferred Prosecution Agreement entered into with the Department of Justice on September 29, 2020, relating to precious metals and U.S. Treasuries markets investigations, as well as a cooperation obligation under a related order issued by the CFTC.

#### Subsidiary banks:

The activities of JPMorgan Chase Bank, N.A., the Firm's principal subsidiary bank, are limited to those specifically authorized under the National Bank Act and related interpretations of the OCC. The OCC has authority to bring an enforcement action against JPMorgan Chase Bank, N.A.

for unsafe or unsound banking practices, which could include limiting JPMorgan Chase Bank, N.A.'s ability to conduct otherwise permissible activities, or imposing corrective capital or managerial requirements on the bank.

*FDIC deposit insurance.* The FDIC deposit insurance fund provides insurance coverage for certain deposits and is funded through assessments on banks, including JPMorgan Chase Bank, N.A. The FDIC is required to maintain a minimum reserve ratio, which measures the balance of reserves in the deposit insurance fund against an estimate of FDIC-insured deposits, of 1.35%. The reserve ratio is currently below the statutory minimum and, in October 2022, the FDIC adopted a final rule to raise bank assessments and accelerate the time by which the reserve ratio would meet the statutory minimum. As a result, the FDIC has adopted a restoration plan to bring the reserve ratio up to the required 1.35% by September 30, 2028, with a longer-term target of maintaining a reserve ratio of 2%.

*FDIC powers upon a bank insolvency*. Upon any insolvency of JPMorgan Chase Bank, N.A., the FDIC could be appointed as conservator or receiver under the Federal Deposit Insurance Act. The FDIC has broad powers to transfer assets and liabilities without the approval of the institution's creditors.

*Prompt corrective action.* The Federal Deposit Insurance Corporation Improvement Act of 1991 requires the relevant federal banking regulator to take "prompt corrective action" with respect to a depository institution if that institution does not meet certain capital adequacy standards. The Federal Reserve is also authorized to take appropriate action against the parent BHC, such as JPMorgan Chase & Co., based on the undercapitalized status of any bank subsidiary. In certain instances, the BHC would be required to guarantee the performance of the capital restoration plan for its undercapitalized subsidiary.

Heightened Supervisory Standards. In the U.S., the OCC has established guidelines setting forth heightened standards for large banks, including minimum standards for the design and implementation of a risk governance framework for banks. Under these standards, a bank's risk governance framework must ensure that the bank's risk profile is easily distinguished and separate from that of its parent BHC for risk management purposes. The bank's board or risk committee is responsible for approving the bank's risk governance framework, providing active oversight of the bank's risk-taking activities, and holding management accountable for adhering to the risk governance framework.

The Firm's banking entities in the EU and the U.K. are subject to supervisory expectations published by the ECB and the PRA, respectively, addressing bank strategy, governance and risk management in the areas of climate change, operational resilience, reliance on IT systems and third-party services, and resilience from macro-financial and geopolitical shocks. Further, the EU requires that certain non-EU banking groups operating in the EU establish an intermediate parent undertaking ("IPU") located in the EU or, with ECB approval, two IPUs if a single IPU would conflict with "home country" bank separation rules or impede resolvability. The Firm was granted approval by the ECB in May 2023 to have two IPUs, which will hold the Firm's EU banks and broker-dealers.

*Restrictions on transactions with affiliates.* JPMorgan Chase Bank, N.A. and its subsidiaries are subject to restrictions imposed by federal law on extensions of credit to, investments in stock or securities of, and derivatives, securities lending and certain other transactions with, JPMorgan Chase & Co. and certain other affiliates. These restrictions prevent JPMorgan Chase & Co. and other affiliates from borrowing from JPMorgan Chase Bank, N.A. and its subsidiaries unless the loans are secured in specified amounts and comply with certain other requirements.

*Dividend restrictions*. Federal law imposes limitations on the payment of dividends by national banks, such as JPMorgan Chase Bank, N.A. Refer to Note 26 for the amount of dividends that JPMorgan Chase Bank, N.A. could pay, at January 1, 2024, to JPMorgan Chase without the approval of the banking regulators. The OCC and the Federal Reserve also have authority to prohibit or limit the payment of dividends of a bank subsidiary that they supervise if, in the banking regulator's opinion, payment of a dividend would constitute an unsafe or unsound practice in light of the financial condition of the bank.

Depositor preference. Under federal law, the claims of a receiver of an insured depositary institution ("IDI") for administrative expense and the claims of holders of U.S. deposit liabilities (including the FDIC and deposits in non-U.S. branches that are dually payable in the U.S. and in a non-U.S. branch) have priority over the claims of other unsecured creditors of the institution, including depositors in non-U.S. branches and public noteholders.

Consumer supervision and regulation. JPMorgan Chase and JPMorgan Chase Bank, N.A. are subject to supervision and regulation in the U.S. by the Consumer Financial Protection Bureau ("CFPB") with respect to federal consumer protection laws, including laws relating to fair lending and the prohibition of unfair, deceptive or abusive acts or practices in connection with the offer, sale or provision of consumer financial products and services. The CFPB also has jurisdiction over small business lending activities with respect to fair lending and the Equal Credit Opportunity Act. As part of its regulatory oversight, the CFPB has authority to take enforcement actions against firms that offer certain products and services to consumers using practices that are deemed to be unfair, deceptive or abusive. In February 2023, the CFPB proposed a rule that would significantly reduce and limit the late payment fees that credit card issuers, including the Firm, would be permitted to charge to customers. In January 2024, the CFPB proposed a rule that could significantly restrict bank overdraft fees for certain insured depository institutions, including the Firm. The proposal would impose certain requirements on overdraft

protections, similar to those that apply to credit cards, unless the financial institution prices the overdraft fee at the institution's cost to provide the product or at a benchmark determined by the CFPB. In October 2023, the Federal Reserve Board proposed to lower the maximum interchange fee that large debit card issuers, including the Firm, would be permitted to receive for a debit card transaction. The proposal would also establish a process for automatically publishing an updated maximum fee amount every other year going forward. The Firm's consumer activities are also subject to regulation under state statutes which are enforced by the Attorney General or empowered agency of each state.

In the U.K., the Firm operates a retail bank through J.P. Morgan Europe Limited ("JPMEL") and provides retail investment management services through Nutmeg Saving and Investment Limited ("Nutmeg"). JPMEL is regulated by the PRA, and both JPMEL and Nutmeg are regulated by the FCA with respect to their conduct of financial services in the U.K., including obligations relating to the fair treatment of customers. JPMEL is also regulated by the U.K. Payment Systems Regulator with respect to its operation and use of payment systems. In addition, the retail businesses of JPMEL and Nutmeg are subject to U.K. consumer-protection legislation. The Consumer Duty in the U.K. became effective in July 2023 for U.K.-regulated financial service providers, and encompasses requirements on the types of products and services that should be offered to consumers, how to balance value and pricing for consumers as well as how to promote good consumer understanding and post-sale support to consumers.

#### Securities and broker-dealer regulation:

The Firm conducts securities underwriting, dealing and brokerage activities in the U.S. through J.P. Morgan Securities LLC and other non-bank broker-dealer subsidiaries, all of which are subject to regulations of the SEC, FINRA and the New York Stock Exchange, among others. The Firm conducts similar securities activities outside the U.S. subject to local regulatory requirements. In the U.K., those activities are primarily conducted by J.P. Morgan Securities plc and in the EU, those activities are primarily conducted by JPMSE. Broker-dealers are subject to laws and regulations covering all aspects of the securities business, including sales and trading practices, securities offerings, publication of research reports, use of customer funds, the financing of client purchases, capital structure, record-keeping and retention, and the conduct of their directors, officers and employees. Refer to Broker-dealer regulatory capital on page 101 for information concerning the capital of J.P. Morgan Securities LLC and J.P. Morgan Securities plc. In addition, the Firm's sales and trading activities, which are conducted through both bank and nonbank subsidiaries, are subject to laws and regulations relating to market conduct, including prohibitions on manipulative or anti-competitive practices.

#### Investment management regulation:

The Firm's asset and wealth management businesses are subject to significant regulation in jurisdictions around the world relating to, among other things, the safeguarding and management of client assets, offerings of funds and marketing activities. Certain of the Firm's subsidiaries are registered with, and subject to oversight by, the SEC as investment advisers and broker-dealers. The Firm's registered investment advisers in the U.S. are subject to the fiduciary and other obligations imposed under the Investment Advisers Act of 1940 and applicable state and federal law. The Firm's bank fiduciary activities are subject to supervision by the OCC.

The Firm's asset and wealth management businesses continue to be subject to ongoing rule-making and implementation of new regulations and other guidance, including by the SEC and certain U.S. states with respect to enhanced standards of conduct and conflicts of interest. In October 2023, the Department of Labor ("DOL") proposed a new "fiduciary" rule that could significantly expand the scope for defining who can be deemed investment advice fiduciaries for purposes of retirement plans and individual retirement accounts ("IRAs") under the Employee Retirement Income Security Act of 1974, as amended. Among the most significant impacts of the proposed rule and related amendments to prohibited transaction exemptions would be the impact on the fee and compensation practices at financial institutions that offer investment recommendations to retirement clients, including in the context of rollovers from an employer plan to an IRA.

#### **Derivatives regulation:**

The Firm is subject to comprehensive regulation of its derivatives businesses. In the U.S., JPMorgan Chase Bank, N.A., J.P. Morgan Securities LLC and J.P. Morgan Securities plc are registered with the CFTC as "swap dealers". In addition, JPMorgan Chase Bank, N.A. and J.P. Morgan Securities LLC are registered with the SEC as "securitybased swap dealers". As a result, these entities are subject to a comprehensive regulatory framework applicable to their swap or security-based swap activities, including capital requirements, rules requiring the collateralization of uncleared swaps and security-based swaps, rules regarding segregation of counterparty collateral, business conduct and documentation standards, rules requiring the central clearing of standardized over-the-counter ("OTC") derivatives, requirements that certain standardized OTC swaps be traded on regulated trading venues, recordkeeping and reporting obligations, and anti-fraud and antimanipulation requirements. Similar requirements have also been established in the European Union ("EU") under the European Market Infrastructure Regulation ("EMIR") and the Markets in Financial Instruments Directive ("MiFID II"), as well as in the U.K. and other jurisdictions around the world.

J.P. Morgan Securities LLC is also registered with the CFTC as a futures commission merchant and is a member of the National Futures Association.

# Data, privacy and cybersecurity regulation:

The Firm and its subsidiaries are subject to laws, rules and regulations globally concerning data, including data protection, consumer protection, privacy, cybersecurity and related matters. These laws, rules and regulations are constantly evolving, subject to interpretation, remain a focus of regulators globally, may be enforced by private parties or government bodies, and continue to have a significant impact on all of the Firm's businesses and operations.

# The Bank Secrecy Act and Economic Sanctions:

The Bank Secrecy Act ("BSA") requires all financial institutions, including banks and securities broker-dealers, to establish a risk-based system of internal controls reasonably designed to prevent money laundering and the financing of terrorism. The BSA includes a variety of recordkeeping and reporting requirements, as well as due diligence/know-your-customer documentation requirements. The Firm is also subject to the regulations and economic sanctions programs administered and enforced by the U.S. Treasury's Office of Foreign Assets Control ("OFAC") and EU and U.K. authorities which target entities or individuals that are, or are located in countries that are, involved in activities including terrorism, hostilities, embezzlement or human rights violations. The Firm is also subject to economic sanctions laws, rules and regulations in other jurisdictions in which it operates, including those that conflict with or prohibit a firm such as JPMorgan Chase from complying with certain laws, rules and regulations to which it is otherwise subject.

# **Anti-Corruption:**

The Firm is subject to laws and regulations relating to corrupt and illegal payments to government officials and others in the jurisdictions in which it operates, including the U.S. Foreign Corrupt Practices Act and the U.K. Bribery Act.

#### **Compensation practices:**

The Firm's compensation practices are subject to oversight by the Federal Reserve, as well as other agencies. The Federal Reserve has jointly issued guidance with the FDIC and the OCC that is designed to ensure that incentive compensation paid by banking organizations does not encourage imprudent risk-taking that threatens the organizations' safety and soundness. The Financial Stability Board ("FSB") has also established standards covering compensation principles for banks. The Firm's compensation practices are also subject to regulation and oversight by regulators in other jurisdictions, notably the Fifth Capital Requirements Directive ("CRD V"), as implemented in the EU and as largely adopted in the U.K. which includes compensation-related provisions. The European Banking Authority has instituted guidelines on compensation policies including under CRD V which in certain countries (such as Germany) are implemented or

supplemented by local regulations or guidelines. The U.K. regulators have also instituted regulations and guidelines on compensation policies, which diverge in certain areas from EU rules. The Firm expects that the implementation of regulatory guidelines regarding compensation in the U.S. and other countries will continue to evolve, and may affect the manner in which the Firm structures its compensation programs and practices.

### Sustainability:

Policymakers in the U.K. and the EU have continued to implement and enhance sustainability-related initiatives and disclosure requirements. The Corporate Sustainability Reporting Directive ("CSRD") will replace and significantly expand the scope and content of certain EU ESG reporting requirements, with phased-in requirements starting with fiscal years in 2024. In addition, in December 2023, the EU reached agreement on the Corporate Sustainability Due Diligence Directive ("CSDDD"). The CSDDD sets mandatory due diligence obligations for companies to address actual and potential human rights violations and environmental adverse impacts stemming from their own operations and business relationships, including the activities of certain companies with which they have established business relationships and also requires the adoption of companyspecific climate-related transition plans. Both the CSRD and CSDDD will impact certain of the Firm's EU and non-EU entities.

# Item 1A. Risk Factors.

The following discussion sets forth the material risk factors that could affect JPMorgan Chase's financial condition and operations. Readers should not consider any descriptions of these factors to be a complete set of all potential risks that could affect the Firm. Any of the risk factors discussed below could by itself, or combined with other factors, materially and adversely affect JPMorgan Chase's business, results of operations, financial condition, capital position, liquidity, competitive position or reputation, including by materially increasing expenses or decreasing revenues, which could result in material losses or a decrease in earnings.

#### Summary

The principal risk factors that could adversely affect JPMorgan Chase's business, results of operations, financial condition, capital position, liquidity, competitive position or reputation include:

- · Regulatory risks, including the impact that applicable laws, rules and regulations in the highly-regulated and supervised financial services industry, as well as changes to or in the application, interpretation or enforcement of those laws, rules and regulations, can have on JPMorgan Chase's business and operations, including JPMorgan Chase incurring additional costs associated with assessments, levies or other governmental charges: the ways in which differences in financial services regulation and supervision in different jurisdictions or with respect to certain competitors can negatively impact JPMorgan Chase's business; the penalties and collateral consequences, and higher compliance and operational costs, that JPMorgan Chase may incur when resolving a regulatory investigation; the ways in which less predictable legal and regulatory frameworks in certain jurisdictions can negatively impact JPMorgan Chase's operations and financial results; and the losses that security holders will absorb if JPMorgan Chase were to enter into a resolution.
- **Political** risks, including the potential negative effects on JPMorgan Chase's businesses due to economic uncertainty or instability caused by political developments.
- Market risks, including the effects that economic and market events and conditions, governmental policies, changes in interest rates and credit spreads, and market fluctuations can have on JPMorgan Chase's consumer and wholesale businesses and its investment and marketmaking positions and on JPMorgan Chase's earnings and its liquidity and capital levels.
- **Credit** risks, including potential negative effects from adverse changes in the financial condition of clients, customers, counterparties, custodians and central counterparties; the potential for losses due to declines in the value of collateral in stressed market conditions; and potential negative impacts from concentrations of credit risk with respect to clients, customers, counterparties and other market participants.

- Liquidity risks, including the risk that JPMorgan Chase's liquidity could be impaired by market-wide illiquidity or disruption, unforeseen liquidity or capital requirements, the inability to sell assets, default by a significant market participant, unanticipated outflows of cash or collateral, or lack of market or customer confidence in JPMorgan Chase; the dependence of JPMorgan Chase & Co. on the cash flows of its subsidiaries; and the potential adverse effects that any downgrade in any of JPMorgan Chase's credit ratings may have on its liquidity and cost of funding.
- **Capital** risks, including the risk that any failure by or inability of JPMorgan Chase to maintain the required level and composition of capital, or unfavorable changes in applicable capital requirements, could limit JPMorgan Chase's ability to distribute capital to shareholders or to support its business activities.
- Operational risks, including risks associated with JPMorgan Chase's dependence on its operational systems, its ability to maintain appropriately-staffed workforces and the competence, integrity, health and safety of its employees, as well as the systems and employees of third parties, market participants and service providers; the potential negative effects of failing to identify and address operational risks related to the failure of internal or external operational systems, the introduction of or changes to products, services and delivery platforms or the adoption of new technologies; legal and regulatory risks related to safeguarding personal information; the harm that could be caused by a successful cyber attack affecting JPMorgan Chase or by other extraordinary events; risks related to acquisitions, including the acquisition of certain assets and liabilities of First Republic Bank; risks associated with JPMorgan Chase's risk management framework and control environment, its models and estimations and associated judgments used in its stress testing and financial statements, and controls over disclosure and financial reporting; and potential adverse effects of failing to comply with heightened regulatory and other standards for the oversight of vendors and other service providers.
- Strategic risks, including the damage to JPMorgan Chase's competitive standing and results that could occur if management fails to develop and execute effective business strategies; risks associated with the significant and increasing competition that JPMorgan Chase faces; and the potential adverse impacts of climate change on JPMorgan Chase's business operations, clients and customers.
- **Conduct** risks, including the negative impact that can result from the actions or misconduct of employees, including any failure of employees to conduct themselves in accordance with JPMorgan Chase's expectations, policies and practices.
- **Reputation** risks, including the potential adverse effects on JPMorgan Chase's relationships with its clients,

customers, shareholders, regulators and other stakeholders that could arise from employee misconduct, security breaches, inadequate risk management, compliance or operational failures, litigation and regulatory investigations, failure to satisfy expectations concerning environmental, social and governance concerns, failure to effectively manage conflicts of interest or to satisfy fiduciary obligations, or other factors that could damage JPMorgan Chase's reputation.

- **Country** risks, including potential impacts on JPMorgan Chase's businesses from an outbreak or escalation of hostilities between countries or within a country or region; and the potential adverse effects of local economic, political, regulatory and social factors on JPMorgan Chase's business and revenues in certain countries in which it operates.
- **People** risks, including the criticality of attracting and retaining qualified and diverse employees; and the potential adverse effects of unfavorable changes in immigration or travel policies on JPMorgan Chase's workforce.
- **Legal** risks, including those relating to litigation and regulatory and government investigations.

The above summary is subject in its entirety to the discussion of the risk factors set forth below.

# Regulatory

JPMorgan Chase's businesses are highly regulated, and the laws, rules and regulations that apply to JPMorgan Chase have a significant impact on its business and operations.

JPMorgan Chase is a financial services firm with operations worldwide. JPMorgan Chase must comply with the laws, rules and regulations that apply to its operations in all of the jurisdictions around the world in which it does business, and financial services firms such as JPMorgan Chase are subject to extensive and constantly-evolving regulation and supervision.

The regulation and supervision of JPMorgan Chase significantly affects the way that it conducts its business and structures its operations, and JPMorgan Chase could be required to make changes to its business and operations in response to supervisory expectations or decisions or to new or changed laws, rules and regulations. These types of developments could result in JPMorgan Chase incurring additional costs or experiencing a reduction in revenues to comply with applicable laws, rules and regulations, which could reduce its profitability. Furthermore, JPMorgan Chase's entry into or acquisition of a new business or an increase in its principal investments may require JPMorgan Chase to comply with additional laws, rules, and regulations.

In response to new and existing laws, rules and regulations and expanded supervision, JPMorgan Chase has in the past been and could in the future be, required to:

- · limit the products and services that it offers
- reduce the liquidity that it can provide through its market-making activities
- refrain from engaging in business opportunities that it might otherwise pursue
- pay higher taxes (including as part of any minimum global tax regime), assessments, levies or other governmental charges, including in connection with the resolution of tax examinations
- incur losses, including with respect to fraudulent transactions perpetrated against its customers
- dispose of certain assets, and do so at times or prices that are disadvantageous
- · impose restrictions on certain business activities, or
- increase the prices that it charges for products and services, which could reduce the demand for them.

Any failure by JPMorgan Chase to comply with the laws, rules and regulations to which it is subject could result in:

- · increased regulatory and supervisory scrutiny
- · regulatory and governmental enforcement actions
- · the imposition of fines, penalties or other sanctions
- · increased exposure to litigation, or
- harm to its reputation.

# Differences and inconsistencies in financial services regulation and supervision can negatively impact JPMorgan Chase's businesses, operations and financial results.

The content and application of laws, rules and regulations affecting financial services firms can vary according to factors such as the size of the firm, the jurisdiction in which it is organized or operates, and other criteria. For example:

- larger firms such as JPMorgan Chase are often subject to more stringent supervision, regulation and regulatory scrutiny
- financial technology companies and other non-traditional competitors may not be subject to banking regulation, or may be supervised by a national or state regulatory agency that does not have the same resources or regulatory priorities as the regulatory agencies which supervise more diversified financial services firms, or
- the financial services regulatory and supervisory framework in a particular jurisdiction may favor financial institutions that are based in that jurisdiction.

These types of differences in the regulatory and supervisory framework can result in JPMorgan Chase losing market share to competitors that are less regulated or not subject to regulation, especially with respect to unregulated financial products. There can also be significant differences in the ways that similar regulatory initiatives affecting the financial services industry are implemented in the U.S. and in other countries and regions in which JPMorgan Chase does business. For example, when adopting rules that are intended to implement a global regulatory or supervisory standard, a national regulator may introduce additional or more restrictive requirements, which can create competitive disadvantages for financial services firms, such as JPMorgan Chase, that may be subject to those enhanced regulations.

In addition, certain national and multi-national bodies and governmental agencies outside the U.S. have adopted laws, rules or regulations that may conflict with or prohibit JPMorgan Chase from complying with laws, rules and regulations to which it is otherwise subject, creating conflict of law issues that also increase its risk of non-compliance in those jurisdictions.

Legislative and regulatory initiatives outside the U.S. could require JPMorgan Chase to make significant modifications to its operations and legal entity structure in the relevant countries or regions in order to comply with those requirements. These include laws, rules and regulations that have been adopted or proposed, as well as regulatory expectations, relating to:

- the establishment of locally-based intermediate holding companies or operating subsidiaries
- requirements to maintain minimum amounts of capital or liquidity in locally-based subsidiaries
- the implementation of processes within locally-based subsidiaries to comply with local regulatory requirements or expectations
- the separation (or "ring fencing") of core banking products and services from markets activities
- requirements for the orderly resolution of financial institutions
- requirements for executing or settling transactions on exchanges or through central counterparties ("CCPs"), or for depositing funds with other financial institutions or clearing and settlement systems
- · position limits and reporting rules for derivatives
- · governance and accountability regimes
- · conduct of business and control requirements, and
- restrictions on compensation.

These types of differences, inconsistencies and conflicts in financial services regulation have required and could in the future require JPMorgan Chase to:

- · divest assets or restructure its operations
- maintain higher levels of capital and liquidity, or absorb increased capital and liquidity costs
- incur higher operational and compliance costs

- change the prices that it charges for its products and services
- curtail the products and services that it offers to its customers and clients
- curtail other business opportunities, including acquisitions or principal investments, that it otherwise would have pursued
- become subject to regulatory fines, penalties or other sanctions, or
- incur higher costs for complying with different legal and regulatory frameworks.

Any or all of these factors could harm JPMorgan Chase's ability to compete against other firms that are not subject to the same laws, rules and regulations or supervisory oversight, or harm JPMorgan Chase's businesses, results of operations and profitability.

# Resolving regulatory investigations can subject JPMorgan Chase to significant penalties and collateral consequences, and could result in higher compliance costs or restrictions on its operations.

JPMorgan Chase is subject to heightened oversight and scrutiny from regulatory authorities in many jurisdictions. JPMorgan Chase has paid significant fines, provided other monetary relief, incurred other penalties and experienced other repercussions in connection with resolving investigations and enforcement actions by governmental agencies. JPMorgan Chase could become subject to similar regulatory or governmental resolutions or other actions in the future, and addressing the requirements of any such resolutions or actions could result in JPMorgan Chase incurring higher operational and compliance costs, including devoting substantial resources to the required remediation or needing to comply with other restrictions.

In connection with resolving specific regulatory investigations or enforcement actions, certain regulators have required JPMorgan Chase and other financial institutions to admit wrongdoing with respect to the activities that gave rise to the resolution. These types of admissions can lead to:

- greater exposure in litigation
- damage to JPMorgan Chase's reputation
- disqualification from doing business with certain clients or customers, or in specific jurisdictions, or
- · other direct and indirect adverse effects.

Furthermore, government officials in the U.S. and other countries have demonstrated a willingness to bring criminal actions against financial institutions and have required that institutions plead guilty to criminal offenses or admit other wrongdoing in connection with resolving regulatory investigations or enforcement actions. Resolutions of this type can have significant collateral consequences for the subject financial institution, including:

- · loss of clients, customers and business
- · restrictions on offering certain products or services, and
- losing permission to operate certain businesses, either temporarily or permanently.

JPMorgan Chase expects that:

- it and other financial services firms will continue to be subject to heightened regulatory scrutiny and governmental investigations and enforcement actions
- governmental authorities will continue to require that financial institutions be penalized for actual or deemed violations of law with formal and punitive enforcement actions, including the imposition of significant monetary and other sanctions, rather than resolving these matters through informal supervisory actions; and
- governmental authorities will be more likely to pursue formal enforcement actions and resolutions against JPMorgan Chase to the extent that it has previously been subject to other governmental investigations or enforcement actions.

If JPMorgan Chase fails to meet the requirements of any resolution of a governmental investigation or enforcement action, or to maintain risk and control processes that meet the heightened standards and expectations of its regulators, it could be required to, among other things:

- enter into further resolutions of investigations or enforcement actions
- pay additional regulatory penalties or enter into judgments, or
- accept material regulatory restrictions on, or changes in the management of, its businesses.

In these circumstances, JPMorgan Chase could also become subject to other sanctions, or to prosecution or civil litigation with respect to the conduct that gave rise to an investigation or enforcement action. In addition, JPMorgan Chase can be subject to higher costs or requests for additional capital in connection with the resolution of governmental investigations and enforcement actions involving newly-acquired businesses, companies in which JPMorgan Chase has made principal investments, parties to joint ventures with JPMorgan Chase, and vendors with which JPMorgan Chase does business.

## JPMorgan Chase's operations and financial results can be negatively impacted in jurisdictions with less predictable legal and regulatory frameworks.

JPMorgan Chase conducts existing and new business in certain countries, states, municipalities, territories and other jurisdictions in which the application of the rule of law is inconsistent or less predictable, including with respect to:

 the absence of a statutory or regulatory basis or guidance for engaging in specific types of business or transactions

- conflicting or ambiguous laws, rules and regulations, or the inconsistent application or interpretation of existing laws, rules and regulations
- uncertainty concerning the enforceability of intellectual property rights or contractual or other obligations
- difficulty in competing in economies in which the government controls or protects all or a portion of the local economy or specific businesses, or where graft or corruption may be pervasive
- the threat of regulatory investigations, civil litigations or criminal prosecutions that are arbitrary or otherwise contrary to established legal principles in other parts of the world, and
- the termination of licenses required to operate in the local market or the suspension of business relationships with governmental bodies.

If the application of the laws, rules and regulations in any jurisdiction is susceptible to producing inconsistent or unexpected outcomes, this can create a more difficult environment in which JPMorgan Chase conducts its business and could negatively affect JPMorgan Chase's operations and reduce its earnings with respect to that jurisdiction. For example, conducting business could require JPMorgan Chase to devote significant additional resources to understanding, and monitoring changes in, local laws, rules and regulations, as well as structuring its operations to comply with local laws, rules and regulations and implementing and administering related internal policies and procedures.

There can be no assurance that JPMorgan Chase will always be successful in its efforts to fully understand and to conduct its business in compliance with the laws, rules and regulations of all of the jurisdictions in which it operates, and the risk of non-compliance can be greater in jurisdictions that have less predictable legal and regulatory frameworks.

# Requirements for the orderly resolution of JPMorgan Chase could result in JPMorgan Chase having to restructure or reorganize its businesses and could increase its funding or operational costs or curtail its businesses.

JPMorgan Chase is required under Federal Reserve and FDIC rules to prepare and submit periodically to those agencies a detailed plan for rapid and orderly resolution in bankruptcy, without extraordinary government support, in the event of material financial distress or failure. The evaluation of JPMorgan Chase's resolution plan by these agencies may change, and the requirements for resolution plans may be modified from time to time. Any such determinations or modifications could result in JPMorgan Chase needing to make changes to its legal entity structure or to certain internal or external activities, which could increase its funding or operational costs, or hamper its ability to serve clients and customers. If the Federal Reserve and the FDIC were both to determine that a resolution plan submitted by JPMorgan Chase has deficiencies, they could jointly impose more stringent capital, leverage or liquidity requirements or restrictions on JPMorgan Chase's growth, activities or operations. The agencies could also require that JPMorgan Chase restructure, reorganize or divest assets or businesses in ways that could materially and adversely affect JPMorgan Chase's operations and strategy.

# Holders of JPMorgan Chase & Co.'s debt and equity securities will absorb losses if it were to enter into a resolution.

Federal Reserve rules require that JPMorgan Chase & Co. (the "Parent Company") maintain minimum levels of unsecured external long-term debt and other lossabsorbing capacity with specific terms ("eligible LTD") for purposes of recapitalizing JPMorgan Chase's operating subsidiaries if the Parent Company were to enter into a resolution either:

- in a bankruptcy proceeding under Chapter 11 of the U.S. Bankruptcy Code, or
- in a receivership administered by the FDIC under Title II of the Dodd-Frank Act ("Title II").

If the Parent Company were to enter into a resolution, holders of eligible LTD and other debt and equity securities of the Parent Company will absorb the losses of the Parent Company and its subsidiaries.

The preferred "single point of entry" strategy under JPMorgan Chase's resolution plan contemplates that only the Parent Company would enter bankruptcy proceedings. JPMorgan Chase's subsidiaries would be recapitalized, as needed, so that they could continue normal operations or subsequently be divested or wound down in an orderly manner. As a result, the Parent Company's losses and any losses incurred by its subsidiaries would be imposed first on holders of the Parent Company's equity securities and thereafter on its unsecured creditors, including holders of eligible LTD and other debt securities. Claims of holders of those securities would have a junior position to the claims of creditors of JPMorgan Chase's subsidiaries and to the claims of priority (as determined by statute) and secured creditors of the Parent Company.

Accordingly, in a resolution of the Parent Company in bankruptcy, holders of eligible LTD and other debt securities of the Parent Company would realize value only to the extent available to the Parent Company as a shareholder of JPMorgan Chase Bank, N.A. and its other subsidiaries, and only after any claims of priority and secured creditors of the Parent Company have been fully repaid.

The FDIC has similarly indicated that a single point of entry recapitalization model could be a desirable strategy to resolve a systemically important financial institution, such as the Parent Company, under Title II. However, the FDIC has not formally adopted a single point of entry resolution strategy.

If the Parent Company were to approach, or enter into, a resolution, none of the Parent Company, the Federal Reserve or the FDIC is obligated to follow JPMorgan Chase's preferred resolution strategy, and losses to holders of eligible LTD and other debt and equity securities of the Parent Company, under whatever strategy is ultimately followed, could be greater than they might have been under JPMorgan Chase's preferred strategy.

# Political

#### Economic uncertainty or instability caused by political or geopolitical developments can negatively impact JPMorgan Chase's businesses.

Political developments in the U.S. and other countries can cause uncertainty in the economic environment and market conditions in which JPMorgan Chase operates its businesses. Certain governmental policy initiatives, as well as heightened geopolitical tensions, could significantly affect U.S. and global economic growth and cause higher volatility in the financial markets, including:

- an outbreak or escalation of hostilities, or other geopolitical instabilities
- monetary policies and actions taken by the Federal Reserve and other central banks or governmental authorities, including any sustained large-scale asset purchases or any suspension or reversal of those actions
- fiscal policies, including with respect to taxation and spending
- actions that governments take or fail to take in response to the effects of health emergencies, the spread of infectious diseases, epidemics or pandemics, as well as the effectiveness of any actions taken
- governmental actions or initiatives relating to climate risk, or more generally, the impact of business activities on environmental, social and governance ("ESG") matters, and the management of climate and other ESGrelated risks
- isolationist foreign policies
- · economic or financial sanctions
- the implementation of tariffs and other protectionist trade policies, or
- other governmental policies or actions adopted or taken in response to political or social pressures.

These types of political developments, and uncertainty about the possible outcomes of these developments, could:

• erode investor confidence in the U.S. economy and financial markets, which could potentially undermine the status of the U.S. dollar as a safe haven currency

- provoke retaliatory countermeasures by other countries and otherwise heighten tensions in regulatory, enforcement or diplomatic relations
- increase concerns about whether the U.S. government will be funded, and its outstanding debt serviced, at any particular time
- lead to the withdrawal of government support for agencies and enterprises such as the U.S. Federal National Mortgage Association and the U.S. Federal Home Loan Mortgage Corporation (together, the "U.S. GSEs")
- result in periodic shutdowns of the U.S. government or governments in other countries
- increase investor reliance on actions by the Federal Reserve or other central banks, or influence investor perceptions concerning government support of sectors of the economy or the economy as a whole
- adversely affect the financial condition or credit ratings of clients and counterparties with which JPMorgan Chase does business, or
- cause JPMorgan Chase to refrain from engaging in business opportunities that it might otherwise pursue.

These factors could lead to:

- · slower growth rates, rising inflation or recession
- · greater market volatility
- a contraction of available credit and the widening of credit spreads
- erosion of adequate risk premium on certain financial assets
- · diminished investor and consumer confidence
- lower investments in a particular country or sector of the economy
- large-scale sales of government debt and other debt and equity securities in the U.S. and other countries
- reduced commercial activity among trading partners
- the potential for a currency redenomination by a particular country
- the possible departure of a country from, or the dissolution or formation of, a political or economic alliance or treaty
- potential expropriation or nationalization of assets, including client assets, or
- other market dislocations, including unfavorable economic conditions that could spread from a particular country or region to other countries or regions.

Any of these potential outcomes could cause JPMorgan Chase to suffer losses on its market-making positions or in its investment portfolio, reduce its liquidity and capital levels, increase the allowance for credit losses or lead to higher net charge-offs, hamper its ability to deliver products and services to its clients and customers, and weaken its results of operations and financial condition or credit rating.

JPMorgan Chase's business and results of operations may also be adversely affected by actions or initiatives by national, state or local governmental authorities that:

- seek to discourage financial institutions from doing business with companies engaged in certain industries, or conversely, to penalize financial institutions that elect not to do business with such companies, or
- mandate specific business practices that companies operating in the relevant jurisdiction must adopt.

Because governmental policies in one jurisdiction may differ or conflict with those in other jurisdictions, JPMorgan Chase may face negative consequences regardless of the course of action it takes or elects not to take, including:

- restrictions or prohibitions on doing business within a particular jurisdiction, or with governmental entities in a jurisdiction
- the threat of enforcement actions, including under antitrust or other anti-competition laws, rules and regulations, and
- harm to its reputation arising from public criticism, including from politicians, activists and other stakeholders.

JPMorgan Chase has been prohibited from engaging in certain business activities in specific jurisdictions as a result of these types of governmental actions, and there is no assurance that it will not face similar restrictions on its business and operations in the future.

In addition, JPMorgan Chase's relationships or ability to transact with clients and customers, and with governmental or regulatory bodies in jurisdictions in which JPMorgan Chase does business, could be adversely affected if its decisions with respect to doing business with companies in certain sensitive industries are perceived to harm those companies or to align with particular political viewpoints. Furthermore, JPMorgan Chase's participation in or association with certain environmental and social industry groups or initiatives could be viewed by activists or governmental authorities as boycotting or other discriminatory business behavior.

# Market

# Economic and market events and conditions can materially affect JPMorgan Chase's businesses and investment and market-making positions.

JPMorgan Chase's results of operations can be negatively affected by adverse changes in any of the following:

- · investor, consumer and business sentiment
- events that reduce confidence in the financial markets
- inflation, deflation or recession

- high unemployment or, conversely, a tightening labor market
- the availability and cost of capital, liquidity and credit
- levels and volatility of interest rates, credit spreads and market prices for currencies, equities and commodities, as well as the duration of any such changes
- the economic effects of an outbreak or escalation of hostilities, terrorism or other geopolitical instabilities, cyber attacks, climate change, natural disasters, severe weather conditions, health emergencies, the spread of infectious diseases, epidemics or pandemics or other extraordinary events beyond JPMorgan Chase's control, and
- the strength of the U.S. and global economies.

All of these are affected by global economic, market and political events and conditions, as well as regulatory restrictions.

In addition, JPMorgan Chase's investment portfolio and market-making businesses can suffer losses due to unanticipated market events, including:

- · severe declines in asset values
- unexpected credit events
- unforeseen events or conditions that may cause previously uncorrelated factors to become correlated (and vice versa)
- the inability to effectively hedge risks related to marketmaking and investment portfolio positions, or
- other market risks that may not have been appropriately taken into account in the development, structuring or pricing of a financial instrument.

If JPMorgan Chase experiences significant losses in its investment portfolio or from market-making activities, this could reduce JPMorgan Chase's profitability and its liquidity and capital levels, and thereby constrain the growth of its businesses.

## JPMorgan Chase's consumer businesses can be negatively affected by adverse economic conditions and governmental policies.

JPMorgan Chase's consumer businesses are particularly affected by U.S. and global economic conditions, including:

- · personal and household income distribution
- · unemployment or underemployment
- prolonged periods of exceptionally high or low interest rates
- changes in the value of collateral such as residential real estate and vehicles
- changes in housing prices

- the level of inflation and its effect on prices for goods and services
- consumer and small business confidence levels, and
- changes in consumer spending or in the level of consumer debt.

Heightened levels of unemployment or underemployment that result in reduced personal and household income could negatively affect consumer credit performance to the extent that consumers are less able to service their debts. In addition, sustained low growth, low or negative interest rates, inflationary pressures or recessionary conditions could diminish customer demand for the products and services offered by JPMorgan Chase's consumer businesses.

Adverse economic conditions could also lead to an increase in delinquencies, additions to the allowance for credit losses and higher net charge-offs, which can reduce JPMorgan Chase's earnings. These consequences could be significantly worse in certain geographies, including where declining industrial or manufacturing activity has resulted in or could result in higher levels of unemployment, or where high levels of consumer debt, such as outstanding student loans, could impair the ability of customers to pay their other consumer loan obligations.

JPMorgan Chase's earnings from its consumer businesses could also be adversely affected by governmental policies and actions that affect consumers, including:

- policies and initiatives relating to medical insurance, education, immigration, employment status and housing
- laws, rules and regulations relating specifically to the financial services industry, such as limitations on late payment, overdraft and interchange fees, and
- policies aimed at the economy more broadly, such as higher taxes and increased regulation which could result in reductions in consumer disposable income.

# Unfavorable market and economic conditions can have an adverse effect on JPMorgan Chase's wholesale businesses.

In JPMorgan Chase's wholesale businesses, market and economic factors can affect the volume of transactions that JPMorgan Chase executes for its clients or for which it advises clients, and, therefore, the revenue that JPMorgan Chase receives from those transactions. These factors can also influence the willingness of other financial institutions and investors to participate in capital markets transactions that JPMorgan Chase manages, such as loan syndications or securities underwriting. Furthermore, if a significant and sustained deterioration in market conditions were to occur, the profitability of JPMorgan Chase's businesses engaged in capital markets activities, including loan syndication, securities underwriting and leveraged lending activities, could be reduced to the extent that those businesses:

• earn less fee revenue due to lower transaction volumes, including when clients are unwilling or unable to

refinance their outstanding debt obligations in unfavorable market conditions, or

• dispose of portions of credit commitments at a loss, or hold larger residual positions in credit commitments that cannot be sold at favorable prices.

The fees that JPMorgan Chase earns from managing client assets or holding assets under custody for clients could be diminished by declining asset values or other adverse macroeconomic conditions. For example, higher interest rates or a downturn in financial markets could affect the valuation of client assets that JPMorgan Chase manages or holds under custody, which, in turn, could affect JPMorgan Chase's revenue from fees that are based on the amount of assets under management or custody. Similarly, adverse macroeconomic or market conditions could prompt outflows from JPMorgan Chase funds or accounts, or cause clients to invest in products that generate lower revenue. Substantial and unexpected withdrawals from a JPMorgan Chase fund can also hamper the investment performance of the fund, particularly if the outflows create the need for the fund to dispose of fund assets at disadvantageous times or prices, and could lead to further withdrawals based on the weaker investment performance.

An adverse change in market conditions in particular segments of the economy, such as a sudden and severe downturn in oil and gas prices or an increase in commodity prices, severe declines in commercial real estate values, or sustained changes in consumer behavior that affect specific economic sectors, could have a material adverse effect on clients of JPMorgan Chase whose operations or financial condition are directly or indirectly dependent on the health or stability of those market segments or economic sectors, as well as clients that are engaged in related businesses. JPMorgan Chase could incur credit losses on its loans and other commitments to clients that operate in, or are dependent on, any sector of the economy that is or comes under stress.

An economic downturn or sustained changes in consumer behavior that results in shifts in consumer and business spending could also have a negative impact on certain of JPMorgan Chase's wholesale clients, and thereby diminish JPMorgan Chase's earnings from its wholesale operations. For example, the businesses of certain of JPMorgan Chase's wholesale clients are dependent on consistent streams of rental income from commercial real estate properties, including offices, which are owned or being built by those clients. Sustained adverse economic conditions or hybrid work models could result in reductions in the rental cash flows that owners or developers receive from their tenants which, in turn, could depress the values of the properties, impair the ability of borrowers to service or refinance their commercial real estate loans and lead to an increase in foreclosures. These consequences could result in JPMorgan Chase experiencing increases in the allowance for credit losses, higher delinguencies, defaults and charge-offs within its commercial real estate loan portfolio and

incurring higher costs for servicing a larger volume of delinquent loans in that portfolio. An increase in foreclosures could result in higher operational risk associated with JPMorgan Chase owning and managing real property, and any inadequacy in governance or control over the foreclosed properties could result in regulatory scrutiny and reputational harm.

# Changes in interest rates and credit spreads can adversely affect JPMorgan Chase's earnings, its liquidity or its capital levels.

When interest rates are high or increasing, JPMorgan Chase can generally be expected to earn higher net interest income. However, higher interest rates can also lead to:

- fewer originations of commercial and residential real estate loans
- losses on underwriting exposures or incremental clientspecific downgrades, or increases in the allowance for credit losses and net charge-offs due to higher financing costs for clients
- the loss of deposits, particularly if customers withdraw deposits because they believe that interest rates offered by JPMorgan Chase are lower than those of competitors or if JPMorgan Chase makes incorrect assumptions about depositor behavior
- losses on available-for-sale ("AFS") securities held in the investment securities portfolio
- lower net interest income if central banks introduce interest rate increases more quickly than anticipated and this results in a misalignment in the pricing of short-term and long-term borrowings
- · less liquidity in the financial markets, and
- higher funding costs.

All of these outcomes could adversely affect JPMorgan Chase's earnings or its liquidity and capital levels, and any negative outcomes could be more severe in a prolonged period of high interest rates. Higher interest rates can also negatively affect the payment performance on loans within JPMorgan Chase's consumer and wholesale loan portfolios that are linked to variable interest rates. If borrowers of variable rate loans are unable to afford higher interest payments, those borrowers may reduce or stop making payments, thereby causing JPMorgan Chase to incur losses and increased operational costs related to servicing a higher volume of delinquent loans.

On the other hand, a low or negative interest rate environment may cause:

 net interest margins to be compressed, which could reduce the amounts that JPMorgan Chase earns on its investment securities portfolio to the extent that it is unable to reinvest contemporaneously in higher-yielding instruments

- unanticipated or adverse changes in depositor behavior, which could negatively affect JPMorgan Chase's broader asset and liability management strategy, and
- a reduction in the value of JPMorgan Chase's mortgage servicing rights ("MSRs") asset, decreasing revenues.

When credit spreads widen, it becomes more expensive for JPMorgan Chase to borrow. JPMorgan Chase's credit spreads may widen or narrow not only in response to events and circumstances that are specific to JPMorgan Chase but also as a result of general economic and geopolitical events and conditions. Changes in JPMorgan Chase's credit spreads will affect, positively or negatively, JPMorgan Chase's earnings on certain liabilities, such as derivatives, that are recorded at fair value.

### JPMorgan Chase's results may be materially affected by market fluctuations and significant changes in the value of financial instruments.

The value of securities, derivatives and other financial instruments which JPMorgan Chase owns or in which it makes markets can be materially affected by market fluctuations. Market volatility, illiquid market conditions and other disruptions in the financial markets may make it extremely difficult to value certain financial instruments. Subsequent valuations of financial instruments in future periods, in light of factors then prevailing, may result in significant changes in the value of these instruments. In addition, at the time of any disposition of these financial instruments, the price that JPMorgan Chase ultimately realizes will depend on the demand and liquidity in the market at that time and may be materially lower than their current fair value. Any of these factors could cause a decline in the value of financial instruments that JPMorgan Chase owns or in which it makes markets, which may have an adverse effect on JPMorgan Chase's results of operations.

JPMorgan Chase's risk management and monitoring processes, including its stress testing framework, seek to quantify and manage JPMorgan Chase's exposure to more extreme market moves. However, JPMorgan Chase's hedging and other risk management strategies may not be effective, and it could incur significant losses, if extreme market events were to occur.

#### Credit

## JPMorgan Chase can be negatively affected by adverse changes in the financial condition of clients, counterparties, custodians and CCPs.

JPMorgan Chase routinely executes transactions with clients and counterparties such as corporations, financial institutions, asset managers, hedge funds, securities exchanges and government entities within and outside the U.S. Many of these transactions expose JPMorgan Chase to the credit risk of its clients and counterparties, and can involve JPMorgan Chase in disputes and litigation if a client or counterparty defaults. JPMorgan Chase can also be subject to losses or liability where a financial institution that it has appointed to provide custodial services for client assets or funds becomes insolvent as a result of fraud or the failure to abide by existing laws and obligations, or where clients are unable to access assets held by JPMorgan Chase as custodian due to governmental actions or other factors.

A default by, or the financial or operational failure of, a CCP through which JPMorgan Chase executes contracts would require JPMorgan Chase to replace those contracts, thereby increasing its operational costs and potentially resulting in losses. In addition, JPMorgan Chase can be exposed to losses if a member of a CCP in which JPMorgan Chase is also a member defaults on its obligations to the CCP because of requirements that each member of the CCP absorb a portion of those losses. Furthermore, JPMorgan Chase can be subject to bearing its share of non-default losses incurred by a CCP, including losses from custodial, settlement or investment activities or due to cyber or other security breaches.

As part of its clearing services activities, JPMorgan Chase is exposed to the risk of nonperformance by its clients, which it seeks to mitigate by requiring clients to provide adequate collateral. JPMorgan Chase is also exposed to intra-day credit risk of its clients in connection with providing cash management, clearing, custodial and other transaction services to those clients. If a client for which JPMorgan Chase provides these services becomes bankrupt or insolvent, JPMorgan Chase may incur losses, become involved in disputes and litigation with one or more CCPs, the client's bankruptcy estate and other creditors, or be subject to regulatory investigations. All of the foregoing events can increase JPMorgan Chase's operational and litigation costs, and JPMorgan Chase may suffer losses to the extent that any collateral that it has received is insufficient to cover those losses.

Transactions with government entities, including national, state, provincial, municipal and local authorities, can expose JPMorgan Chase to enhanced sovereign, credit, operational and reputation risks. Government entities may, among other things, claim that actions taken by government officials were beyond the legal authority of those officials or repudiate transactions authorized by a previous incumbent government. These types of actions have in the past caused, and could in the future cause, JPMorgan Chase to suffer losses or hamper its ability to conduct business in the relevant jurisdiction.

In addition, local laws, rules and regulations could limit JPMorgan Chase's ability to resolve disputes and litigation in the event of a counterparty default or unwillingness to make previously agreed-upon payments, which could subject JPMorgan Chase to losses.

Disputes may arise with counterparties to derivatives contracts with regard to the terms, the settlement procedures or the value of underlying collateral. The disposition of those disputes could cause JPMorgan Chase to incur unexpected transaction, operational and legal costs, or result in credit losses. These consequences can

also impair JPMorgan Chase's ability to effectively manage its credit risk exposure from its market activities, or cause harm to JPMorgan Chase's reputation.

The financial or operational failure of a significant market participant, such as a major financial institution or a CCP, or concerns about the creditworthiness of such a market participant or its ability to fulfill its obligations, can cause substantial and cascading disruption within the financial markets, including in circumstances where coordinated action by multiple other market participants is required to address the failure or disruption. JPMorgan Chase's businesses could be significantly disrupted by such an event, particularly if it leads to other market participants incurring significant losses, experiencing liquidity issues or defaulting, and JPMorgan Chase is likely to have significant interrelationships with, and credit exposure to, such a significant market participant.

# JPMorgan Chase may suffer losses if the value of collateral declines in stressed market conditions.

During periods of market stress or illiquidity, JPMorgan Chase's credit risk may be further increased when:

- JPMorgan Chase fails to realize the estimated value of the collateral it holds
- collateral is liquidated at prices that are not sufficient to recover the full amount owed to it, or
- counterparties are unable to post collateral, whether for operational or other reasons.

Furthermore, disputes with counterparties concerning the valuation of collateral may increase in times of significant market stress, volatility or illiquidity, and JPMorgan Chase could suffer losses during these periods if it is unable to realize the fair value of collateral or to manage declines in the value of collateral.

# JPMorgan Chase could incur significant losses arising from concentrations of credit and market risk.

JPMorgan Chase is exposed to greater credit and market risk to the extent that groupings of its clients or counterparties, or obligors on securities and other financial instruments:

- engage in similar or related businesses, or in businesses in related industries
- · do business in the same geographic region, or
- have business profiles, models or strategies that could cause their ability to meet their obligations to be similarly affected by changes in economic conditions.

For example, a significant deterioration in the credit quality of a counterparty, borrower or other obligor could lead to concerns about the creditworthiness of other counterparties, borrowers or obligors in similar, related or dependent industries. This type of interrelationship could exacerbate JPMorgan Chase's credit, liquidity and market risk exposure and potentially cause it to incur losses, including fair value losses in its market-making businesses and investment portfolios. In addition, JPMorgan Chase may be required to increase the allowance for credit losses or establish other reserves with respect to certain clients, industries or country exposures in order to align with directives or expectations of its banking regulators.

Similarly, challenging economic conditions that affect a particular industry or geographic area could lead to concerns about the credit quality of counterparties, borrowers or other obligors not only in that particular industry or geography but in related or dependent industries, wherever located. These conditions could also heighten concerns about the ability of customers of JPMorgan Chase's consumer businesses who live in those areas or work in those affected industries or related or dependent industries to meet their obligations to JPMorgan Chase. JPMorgan Chase regularly monitors various segments of its credit and market risk exposures to assess the potential risks of concentration or contagion, but its ability to diversify or hedge its exposure against those risks may be limited.

JPMorgan Chase's consumer businesses can also be harmed by an excessive expansion of consumer credit by bank or non-bank competitors. Heightened competition for certain types of consumer loans could prompt industry-wide reactions such as significant reductions in the pricing or margins of those loans or the making of loans to lesscreditworthy borrowers. If large numbers of consumers subsequently default on their loans, whether due to weak credit profiles, an economic downturn or other factors, this could impair their ability to repay obligations owed to JPMorgan Chase and result in higher charge-offs and other credit-related losses. More broadly, widespread defaults on consumer debt could lead to recessionary conditions in the U.S. economy, and JPMorgan Chase's consumer businesses may earn lower revenues in such an environment.

If JPMorgan Chase is unable to reduce positions effectively during a market dislocation, this can increase both the market and credit risks associated with those positions and the level of risk-weighted-assets ("RWA") that JPMorgan Chase holds on its balance sheet. These factors could adversely affect JPMorgan Chase's capital position, funding costs and the profitability of its businesses.

# Liquidity

# JPMorgan Chase's ability to operate its businesses could be impaired if its liquidity is constrained.

JPMorgan Chase's liquidity can be impacted at any given time as a result of factors such as:

- market-wide illiquidity or disruption
- changes in liquidity or capital requirements resulting from changes in laws, rules and regulations, including those in response to economic effects of systemic events
- actions taken by the U.S. government or by the Federal Reserve to reduce its balance sheet, which may reduce

deposits held by JPMorgan Chase and other financial institutions

- inability to sell assets, or to sell assets at favorable times or prices
- default by a CCP or other significant market participant
- unanticipated outflows of cash or collateral
- unexpected loss of deposits or higher than anticipated draws on lending-related commitments, and
- lack of market or customer confidence in JPMorgan Chase or financial institutions in general.

A reduction in JPMorgan Chase's liquidity may be caused by events over which it has little or no control. For example, periods of market stress, low investor confidence and significant market illiquidity could result in higher funding costs for JPMorgan Chase and could limit its access to some of its traditional sources of liquidity.

JPMorgan Chase may need to raise funding from alternative sources if its access to stable and lower-cost sources of funding, such as deposits and borrowings from Federal Home Loan Banks, is reduced. Alternative sources of funding could be more expensive or limited in availability. JPMorgan Chase's funding costs could also be negatively affected by actions that JPMorgan Chase may take in order to:

- satisfy applicable liquidity coverage ratio and net stable funding ratio requirements
- · address obligations under its resolution plan, or
- satisfy regulatory requirements in jurisdictions outside the U.S. relating to the pre-positioning of liquidity in subsidiaries that are material legal entities.

More generally, if JPMorgan Chase fails to effectively manage its liquidity, this could constrain its ability to fund or invest in its businesses and subsidiaries, and thereby adversely affect its results of operations.

## JPMorgan Chase & Co. is a holding company and depends on the cash flows of its subsidiaries to make payments on its outstanding securities.

JPMorgan Chase & Co. is a holding company that holds the stock of JPMorgan Chase Bank, N.A. and an intermediate holding company, JPMorgan Chase Holdings LLC (the "IHC"). The IHC in turn generally holds the stock of JPMorgan Chase's subsidiaries other than JPMorgan Chase Bank, N.A. and its subsidiaries. The IHC also owns other assets and provides intercompany lending to the Parent Company.

The Parent Company is obligated to contribute to the IHC substantially all the net proceeds received from securities issuances (including issuances of senior and subordinated debt securities and of preferred and common stock).

The ability of JPMorgan Chase Bank, N.A. and the IHC to make payments to the Parent Company is also

limited. JPMorgan Chase Bank, N.A. is subject to regulatory restrictions on its dividend distributions, as well as capital adequacy requirements, such as the Supplementary Leverage Ratio ("SLR"), and liquidity requirements and other regulatory restrictions on its ability to make payments to the Parent Company. The IHC is prohibited from paying dividends or extending credit to the Parent Company if certain capital or liquidity thresholds are breached, or if limits are otherwise imposed by the Parent Company's management or Board of Directors.

As a result of these arrangements, the ability of the Parent Company to make various payments is dependent on its receiving dividends from JPMorgan Chase Bank, N.A. and dividends and borrowings from the IHC. These limitations could affect the Parent Company's ability to:

- · pay interest on its debt securities
- · pay dividends on its equity securities
- · redeem or repurchase outstanding securities, and
- fulfill its other payment obligations.

These arrangements could also result in the Parent Company seeking protection under bankruptcy laws or otherwise entering into resolution proceedings at a time earlier than would have been the case absent the existence of the capital and liquidity thresholds to which JPMorgan Chase Bank, N.A. and the IHC are subject.

# Reductions in JPMorgan Chase's credit ratings may adversely affect its liquidity and cost of funding.

JPMorgan Chase & Co. and certain of its principal subsidiaries are rated by credit rating agencies. Rating agencies evaluate general, firm-specific and industryspecific factors when determining credit ratings for a particular financial institution, including:

- · expected future profitability
- risk management practices
- legal expenses
- ratings differentials between bank holding companies and their bank and non-bank subsidiaries
- · regulatory developments
- · assumptions about government support, and
- · economic and geopolitical developments.

JPMorgan Chase closely monitors and manages, to the extent that it is able, factors that could influence its credit ratings. However, there is no assurance that JPMorgan Chase's credit ratings will not be downgraded in the future. Furthermore, any such downgrade could occur at times of broader market instability when JPMorgan Chase's options for responding to events may be more limited and general investor confidence is low.

A reduction in JPMorgan Chase's credit ratings could curtail JPMorgan Chase's business activities and reduce its profitability in a number of ways, including:

- reducing its access to capital markets
- materially increasing its cost of issuing and servicing securities
- triggering additional collateral or funding requirements, and
- decreasing the number of investors and counterparties that are willing or permitted to do business with or lend to JPMorgan Chase.

Any rating reduction could also increase the credit spreads charged by the market for taking credit risk on JPMorgan Chase & Co. and its subsidiaries. This could, in turn, adversely affect the value of debt and other obligations of JPMorgan Chase & Co. and its subsidiaries.

# Capital

# Maintaining the required level and composition of capital may impact JPMorgan Chase's ability to support business activities, meet evolving regulatory requirements and distribute capital to shareholders.

JPMorgan Chase is subject to various regulatory capital requirements, including leverage- and risk-based capital requirements. In addition, as a Global Systemically Important Bank ("GSIB"), JPMorgan Chase is required to hold additional capital buffers, including a GSIB surcharge, a Stress Capital Buffer ("SCB"), and a countercyclical buffer, each of which is reassessed at least annually. The amount of capital that JPMorgan Chase is required to hold in order to satisfy these leverage- and risk-based requirements could increase at any given time due to factors such as:

- actions by banking regulators, including changes in laws, rules, and regulations
- changes in the composition of JPMorgan Chase's balance sheet or developments that could increase RWA, such as increased market risk, customer delinquencies, client credit rating downgrades or other factors, and
- increases in estimated stress losses as determined by the Federal Reserve under the Comprehensive Capital Analysis and Review, which could increase JPMorgan Chase's SCB.

Any failure by or inability of JPMorgan Chase to maintain the required level and composition of capital, or unfavorable changes in applicable capital requirements, could have an adverse impact on JPMorgan Chase's shareholders, such as:

- reducing the amount of common stock that JPMorgan Chase is permitted to repurchase
- requiring the issuance of, or prohibiting the redemption of, capital instruments in a manner inconsistent with JPMorgan Chase's capital management strategy

- constraining the amount of dividends that may be paid on common stock, or
- curtailing JPMorgan Chase's business activities or operations.

Banking regulators have released a proposal to amend the Basel III risk-based capital framework which could significantly revise the risk-based capital requirements for banks with assets of \$100 billion or more, including JPMorgan Chase. Uncertainty remains as to the manner in which these requirements will ultimately apply to JPMorgan Chase, however it is possible that these requirements could impact JPMorgan Chase's decisions concerning the business activities in which it will engage and its levels of capital distributions to its shareholders.

# Operational

# JPMorgan Chase's businesses are dependent on the effectiveness of internal and external operational systems.

JPMorgan Chase's businesses rely on the ability of JPMorgan Chase's financial, accounting, transaction execution, data processing and other operational systems to process, record, monitor and report a large number of transactions on a continuous basis, and to do so accurately, quickly and securely. In addition to proper design, installation, maintenance and training, the effective functioning of JPMorgan Chase's operational systems depends on:

- the quality of the information contained in those systems, as inaccurate, outdated, incomplete or corrupted data can significantly compromise the functionality or reliability of a particular system and other systems to which it transmits or from which it receives information, and
- JPMorgan Chase's ability to continue to maintain and upgrade its systems on a regular basis in line with technological advancements and evolving security requirements, carefully manage any changes introduced to its systems to maintain security and operational continuity, and adhere to all applicable legal and regulatory requirements, particularly in regions where JPMorgan Chase may face a heightened risk of malicious activity.

JPMorgan Chase has experienced and expects that it will continue to experience failures and disruptions in the stability of its operational systems, including degraded performance of data processing systems, data quality issues, disruptions of network connectivity and malfunctioning software, as well as disruptions in its ability to access and use the operational systems of third parties. These incidents have resulted in various negative effects for customers, including the inability to access account information or to make transactions through ATM, internet or mobile channels, the exfiltration of customer personal data, the recording of duplicative transactions and extended delays for customers requiring services from call centers. There can be no assurance that these and other types of operational failures or disruptions will not occur in the future.

JPMorgan Chase's ability to effectively manage the stability of its operational systems and infrastructure could be hindered by many factors, any of which could have a negative impact on JPMorgan Chase and its clients, customers and counterparties, including:

- JPMorgan Chase's ability to effectively maintain and upgrade systems and infrastructure can become more challenging as the speed, frequency, volume, interconnectivity and complexity of transactions continue to increase
- attempts by third parties to defraud JPMorgan Chase or its clients and customers are increasing, evolving and becoming more complex, and during periods of market disruption or economic uncertainty, these attempts can be expected to increase in volume
- errors made by JPMorgan Chase or another market participant, whether inadvertent or malicious, could cause widespread system disruption
- failure to detect weaknesses or shortcomings in operational systems in a timely manner
- isolated or seemingly insignificant errors in operational systems could compound, or migrate to other systems over time, to become larger issues
- disruptions in operational systems or in the ability of systems to communicate with each other could be caused by failures in synchronization or encryption software, or degraded performance of microprocessors, and
- attempts by third parties to block the use of key technology solutions by claiming that the use infringes on their intellectual property rights.

JPMorgan Chase also depends on its ability to access and use the operational systems of third parties, including its custodians, vendors (such as those that provide data and cloud computing services, and security and technology services) and other market participants (such as clearing and payment systems, CCPs and securities exchanges), and external operational systems with which JPMorgan is connected, whether directly or indirectly, can be sources of operational risk to JPMorgan Chase. JPMorgan Chase may be exposed not only to a systems failure or cyber attack that may be experienced by a vendor or market infrastructure with which JPMorgan Chase is directly connected, but also to a systems breakdown or cyber attack involving another party to which such a vendor or infrastructure is connected. Similarly, retailers, payment systems and processors, data aggregators and other external parties with which JPMorgan Chase's customers do business can increase JPMorgan Chase's operational risk. This is particularly the case where activities of customers or other parties are beyond JPMorgan Chase's security and control systems, including through the use of the internet,

cloud computing services, and personal smart phones and other mobile devices or services.

If an external party obtains access to customer account data on JPMorgan Chase's systems, whether authorized or unauthorized, and that party misappropriates that data, this could result in negative outcomes for JPMorgan Chase and its clients and customers, including a heightened risk of fraudulent transactions using JPMorgan Chase's systems, losses from fraudulent transactions and reputational harm arising from the perception that JPMorgan Chase's systems may not be secure.

As JPMorgan Chase's interconnectivity with clients, customers and other external parties continues to expand, JPMorgan Chase increasingly faces the risk of operational failure or cyber attacks with respect to the systems of those parties. Security breaches affecting JPMorgan Chase's clients or customers, or systems breakdowns or failures, security breaches or human error or misconduct affecting other external parties, may require JPMorgan Chase to take steps to protect the integrity of its own operational systems or to safeguard confidential information, including restricting the access of customers to their accounts. These actions can increase JPMorgan Chase's operational costs and potentially diminish customer satisfaction and confidence in JPMorgan Chase.

Furthermore, the widespread and expanding interconnectivity among financial institutions, clearing banks, CCPs, payments processors, financial technology companies, securities exchanges, clearing houses and other financial market infrastructures increases the risk that the disruption of an operational system involving one institution or entity, including due to a cyber attack, may cause industry-wide operational disruptions that could materially affect JPMorgan Chase's ability to conduct business. In addition, the risks associated with the disruption of an operational system of a third party could be exacerbated to the extent that the services provided by that system are used by a significant number or proportion of market participants.

The ineffectiveness, failure or other disruption of operational systems upon which JPMorgan Chase depends, including due to a systems malfunction, cyber incident or other systems failure, could result in unfavorable ripple effects in the financial markets and for JPMorgan Chase and its clients and customers, including:

- delays or other disruptions in providing services, including the provision of liquidity or information to clients and customers
- impairment of JPMorgan Chase's ability to execute transactions, including delays or failures in the confirmation or settlement of transactions or in obtaining access to funds or other assets required for settlement
- the possibility that funds transfers, capital markets trades or other transactions are executed erroneously

- financial losses, including due to loss-sharing requirements of CCPs, payment systems or other market infrastructures, or as possible restitution to clients and customers
- higher operational costs associated with replacing services provided by a system that has experienced a failure or other disruption
- limitations on JPMorgan Chase's ability to collect data needed for its business and operations
- loss of confidence in the ability of JPMorgan Chase, or financial institutions generally, to protect against and withstand operational disruptions
- dissatisfaction among JPMorgan Chase's clients or customers
- significant exposure to litigation and regulatory fines, penalties or other sanctions, and
- harm to JPMorgan Chase's reputation.

If JPMorgan Chase's operational systems, or those of acquired businesses or of external parties on which JPMorgan Chase's businesses depend, are unable to meet the requirements of JPMorgan Chase's businesses and operations or bank regulatory standards, or if they fail or have other significant shortcomings, JPMorgan Chase could be materially and adversely affected.

# A successful cyber attack affecting JPMorgan Chase could cause significant harm to JPMorgan Chase and its clients and customers.

JPMorgan Chase experiences numerous cyber attacks on its computer systems, software, networks and other technology assets on a daily basis from various actors, including groups acting on behalf of hostile countries, cyber-criminals, "hacktivists" (i.e., individuals or groups that use technology to promote a political agenda or social change) and others. These cyber attacks can take many forms, including attempts to introduce computer viruses or malicious code, which are commonly referred to as "malware," into JPMorgan Chase's systems. These attacks are often designed to:

- obtain unauthorized access to confidential information belonging to JPMorgan Chase or its clients, customers, counterparties or employees
- manipulate data
- destroy data or systems with the aim of rendering services unavailable
- disrupt, sabotage or degrade service on JPMorgan Chase's systems
- steal money, or
- extort money through the use of so-called "ransomware."

JPMorgan Chase also experiences:

- distributed denial-of-service attacks intended to disrupt JPMorgan Chase's websites, including those that provide online banking and other services,
- a higher volume and complexity of cyber attacks against the backdrop of heightened geopolitical tensions, and
- a high volume of disruptions to internet-based services used by JPMorgan Chase that are provided by third parties.

JPMorgan Chase has experienced security breaches due to cyber attacks in the past, and it is inevitable that additional breaches will occur in the future. Any such breach could result in serious and harmful consequences for JPMorgan Chase or its clients and customers.

A principal reason that JPMorgan Chase cannot provide absolute security against cyber attacks is that it may not always be possible to anticipate, detect or recognize threats to JPMorgan Chase's systems, or to implement effective preventive measures against all breaches because:

- the techniques used in cyber attacks evolve frequently and are increasingly sophisticated, and therefore may not be recognized until launched or may go undetected for extended periods
- cyber attacks can originate from a wide variety of sources, including JPMorgan Chase's own employees, cyber-criminals, hacktivists, well-resourced groups linked to terrorist organizations or hostile nation-states that can sustain malicious activities for extended periods, or third parties whose objective is to disrupt the operations of financial institutions more generally
- JPMorgan Chase does not have control over the cybersecurity of the systems of the large number of clients, customers, counterparties and third-party service providers with which it does business, and
- it is possible that a third party, after establishing a foothold on an internal network without being detected, may gain access to other networks and systems.

The risk of a security breach due to a cyber attack could increase in the future due to factors such as:

- JPMorgan Chase's ongoing expansion of its mobile banking and other internet-based product offerings and its internal use of internet-based products and applications, including those that use cloud computing services
- advances in artificial intelligence, such as the use of machine learning and generative artificial intelligence by malicious actors to develop more advanced social engineering attacks, including targeted phishing attacks
- the inability to maintain the security of information transmitted by JPMorgan Chase due to advances in quantum computing that may counteract or nullify existing information protections, and
- the acquisition and integration of new businesses.

In addition, a third party could misappropriate confidential information obtained by intercepting signals or communications from mobile devices used by JPMorgan Chase's employees.

The dynamic nature of the cyber threat landscape necessitates continuous enhancement and adaptation of cybersecurity controls. Failure to discover or address known vulnerabilities or shortcomings in cybersecurity controls, or to prioritize or complete enhancements to address them, in each case in a timely manner, may leave JPMorgan Chase vulnerable to cyber attacks, potentially resulting in data breaches, financial losses, reputational damage and regulatory penalties, including the failure to prioritize or complete enhancements relating to:

- preventing unauthorized access and protecting against the misuse of access, including the maintenance and enhancement of controls related to secure software development practices and identity and access management, such as those relating to the management of administrative access to systems
- detecting, escalating and addressing effectively and in a timely manner any vulnerabilities that may be present either in internally-developed software or externallyprovided software or services, including vulnerabilities that could allow attackers to exploit unknown security flaws in software and hardware ("zero-day vulnerabilities")
- enhancing early detection of attacks against third-party vendors, including attacks targeting vulnerabilities in third-party open-source software, in support of the secure development and maintenance of internal systems
- maintaining and enhancing controls related to technology asset management and inventory systems to prevent the risk of undetected vulnerabilities that could undermine JPMorgan Chase's ability to operate an effective control process
- upgrading the coverage and capabilities of systems and controls to protect JPMorgan Chase and its clients and customers from the impact of distributed denial-ofservice attacks, or to recover from outages that could be caused by a malware or ransomware attack
- strengthening network security and management of outbound connections to reduce the risk of data loss
- identifying, assessing and mitigating insider threat activities that could lead to the misuse of JPMorgan Chase's systems or client and customer information, and
- integrating acquired businesses where system integration may be complex or may require extensive and lengthy remediation or enhancement of controls.

A successful penetration or circumvention of the security of JPMorgan Chase's systems or the systems of a vendor, governmental body or another market participant could cause serious negative consequences, including:

- significant disruption of JPMorgan Chase's operations and those of its clients, customers and counterparties, including losing access to operational systems
- misappropriation of confidential information of JPMorgan Chase or that of its clients, customers, counterparties, employees or regulators
- disruption of or damage to JPMorgan Chase's systems and those of its clients, customers and counterparties
- the inability, or extended delays in the ability, to fully recover and restore data that has been stolen, manipulated or destroyed, or the inability to prevent systems from processing fraudulent transactions
- demands that JPMorgan Chase pay a ransom to a malicious actor that has perpetrated a cybersecurity breach
- unintended violations by JPMorgan Chase of applicable privacy and other laws
- financial loss to JPMorgan Chase or to its clients, customers, counterparties or employees
- loss of confidence in JPMorgan Chase's cybersecurity and business resiliency measures
- dissatisfaction among JPMorgan Chase's clients, customers or counterparties
- significant exposure to litigation and regulatory fines, penalties or other sanctions, and
- harm to JPMorgan Chase's reputation.

The extent of a particular cyber attack, the methods and tools used by various actors, and the steps that JPMorgan Chase may need to take to investigate the attack may not be immediately clear, and it may take a significant amount of time before such an investigation can be completed. While such an investigation is ongoing, JPMorgan Chase may not necessarily know the full extent of the harm caused by the cyber attack, and that damage may continue to spread. These factors may inhibit JPMorgan Chase's ability to provide rapid, full and reliable information about the cyber attack to its clients, customers, counterparties and regulators, as well as the public. Furthermore, it may not be clear how best to contain and remediate the harm caused by the cyber attack, and certain errors or actions could be repeated or compounded before they are discovered and remediated. Any or all of these factors could further increase the costs and consequences of a cyber attack.

# JPMorgan Chase can be negatively affected if it fails to identify and address operational risks associated with the introduction of or changes to products, services and delivery platforms or the adoption of new technologies.

When JPMorgan Chase launches a new product or service, introduces a new platform for the delivery or distribution of products or services (including mobile connectivity, electronic trading and cloud computing), acquires or invests in a business, makes changes to an existing product, service

or delivery platform, or adopts a new technology, it may not fully appreciate or identify new operational risks that may arise from those changes, including increased reliance on third party providers, or may fail to implement adequate controls to mitigate the risks associated with those changes. Any significant failure in this regard could diminish JPMorgan Chase's ability to operate one or more of its businesses or result in:

- potential liability to clients, counterparties and customers
- · higher compliance and operational cost
- higher litigation costs, including regulatory fines, penalties and other sanctions
- damage to JPMorgan Chase's reputation
- impairment of JPMorgan Chase's liquidity
- regulatory intervention, or
- weaker competitive standing.

Any of the foregoing consequences could materially and adversely affect JPMorgan Chase's businesses and results of operations.

## JPMorgan Chase's business and operations rely on its ability, and the ability of key external parties, to maintain appropriately-staffed workforces, and on the competence, trustworthiness, health and safety of employees.

JPMorgan Chase's ability to operate its businesses efficiently and profitably, to offer products and services that meet the expectations of its clients and customers, and to maintain an effective risk management framework is highly dependent on its ability to staff its operations appropriately and on the competence, trustworthiness, health and safety of its employees. JPMorgan Chase's businesses and operations similarly rely on the workforces of third parties, including employees of vendors, custodians and financial markets infrastructures, and of businesses that it may seek to acquire. JPMorgan Chase's businesses could be materially and adversely affected by:

- · the ineffective implementation of business decisions
- any failure to institute controls that appropriately address risks associated with business activities, or to appropriately train employees with respect to those risks and controls
- staffing shortages, particularly in tight labor markets
- the possibility that significant portions of JPMorgan Chase's workforce are unable to work effectively, including because of illness, quarantines, shelter-in-place arrangements, government actions or other restrictions in connection with health emergencies, the spread of infectious diseases, epidemics or pandemics, or due to extraordinary events beyond JPMorgan Chase's control such as natural disasters or an outbreak or escalation of hostilities

- a significant operational breakdown or failure, theft, fraud or other unlawful conduct, or
- other negative outcomes caused by human error or misconduct by an employee of JPMorgan Chase or of another party on which JPMorgan Chase's businesses or operations rely.

JPMorgan Chase's operations could also be impaired if the measures taken by it or by governmental authorities to protect the health and safety of its employees are ineffective, or if any external party on which JPMorgan Chase relies fails to take appropriate and effective actions to protect the health and safety of its employees.

# JPMorgan Chase faces substantial legal and operational risks in the processing and safeguarding of personal information.

JPMorgan Chase's businesses and operations are subject to complex and evolving laws, rules and regulations, both within and outside the U.S., governing the privacy and protection of personal information of individuals. Governmental authorities around the world have adopted and are considering the adoption of numerous legislative and regulatory initiatives concerning privacy, data protection and security. Litigation or enforcement actions relating to these laws, rules and regulations could result in fines or orders requiring that JPMorgan Chase change its data-related practices, which could have an adverse effect on JPMorgan Chase's ability to provide products and otherwise harm its business operations.

Implementing processes relating to JPMorgan Chase's collection, use, sharing and storage of personal information to comply with all applicable laws, rules and regulations in all relevant jurisdictions, including where the laws of different jurisdictions are in conflict, can:

- increase JPMorgan Chase's compliance and operating costs
- hinder the development of new products or services, curtail the offering of existing products or services, or affect how products and services are offered to clients and customers
- demand significant oversight by JPMorgan Chase's management, and
- require JPMorgan Chase to structure its businesses, operations and systems in less efficient ways.

Not all of JPMorgan Chase's clients, customers, vendors, counterparties and other external parties may have appropriate controls in place to protect the confidentiality, integrity or availability of the information exchanged between them and JPMorgan Chase, particularly where information is transmitted by electronic means. JPMorgan Chase could be exposed to litigation or regulatory fines, penalties or other sanctions if personal information of clients, customers, employees or others were to be mishandled or misused, such as situations where such information is:

- erroneously provided to parties who are not permitted to have the information, or
- intercepted or otherwise compromised by unauthorized third parties.

Concerns regarding the effectiveness of JPMorgan Chase's measures to safeguard personal information, or the perception that those measures are inadequate, could cause JPMorgan Chase to lose existing or potential clients and customers or employees, and thereby reduce JPMorgan Chase's revenues. Furthermore, any failure or perceived failure by JPMorgan Chase to comply with applicable privacy or data protection laws, rules and regulations, or any failure to appropriately calibrate, manage and monitor access by employees or third parties to personal information, could subject JPMorgan Chase to inquiries, examinations and investigations that could result in requirements to modify or cease certain operations or practices, significant liabilities or regulatory fines, penalties or other sanctions. Any of these could damage JPMorgan Chase's reputation and otherwise adversely affect its businesses.

In recent years, well-publicized incidents involving the inappropriate collection, use, sharing or storage of personal information have led to expanded governmental scrutiny of practices relating to the processing or safeguarding of personal information by companies in the U.S. and other countries. That scrutiny has in some cases resulted in, and could in the future lead to, the adoption of stricter laws, rules and regulations relating to the collection, use, sharing and storage of personal information. These types of laws, rules and regulations can prohibit or significantly restrict financial services firms such as JPMorgan Chase from transferring information across national borders or sharing information among affiliates or with third parties such as vendors, thereby increase compliance costs and operational risk, or restrict JPMorgan Chase's use of personal information when developing or offering products or services to customers. Some countries are considering or have adopted legislation implementing data protection requirements or requiring local storage and processing of data which could increase the cost and complexity of JPMorgan Chase's delivery of products and services. These restrictions could also inhibit JPMorgan Chase's development or marketing of certain products or services, or increase the costs of offering them to customers.

## JPMorgan Chase's operations, results and reputation could be harmed by occurrences of extraordinary events beyond its control.

JPMorgan Chase's business and operational systems could be seriously disrupted, and its reputation could be harmed, by events or contributing factors that are wholly or partially beyond its control, including material instances of:

- cyber attacks
- security breaches of its physical premises, including threats to health and safety

- power, telecommunications or internet outages, or shutdowns of mass transit
- failure of, or loss of access to, technology or operational systems, including any resulting loss of critical data
- damage to or loss of property or assets of JPMorgan Chase or third parties, and any consequent injuries, including in connection with any construction projects undertaken by JPMorgan Chase
- · effects of climate change
- · natural disasters or severe weather conditions
- accidents such as explosions or structural failures
- health emergencies, the spread of infectious diseases, epidemics or pandemics, or
- events arising from local or larger-scale civil or political unrest, any outbreak or escalation of hostilities, or terrorist acts.

JPMorgan Chase maintains a Firmwide resiliency program that is designed to enable it to prepare for, adapt to, withstand and recover from business disruptions that may impact critical business functions and supporting assets, including staff, technology, third party service providers and facilities, in the event of a business disruption, including due to the occurrence of an extraordinary event beyond its control. There can be no assurance that JPMorgan Chase's resiliency plans will fully mitigate all potential business resiliency risks to JPMorgan Chase, its clients, and customers and third parties with which it does business, or that its resiliency plans will be adequate to address the effects of simultaneous occurrences of multiple business disruption events. In addition, JPMorgan Chase's ability to respond effectively to a business disruption event could be hampered to the extent that the members of its workforce, physical assets or systems and other support infrastructure needed to address the event are geographically dispersed, or conversely, if such an event were to occur in an area in which they are concentrated. Further, should extraordinary events or the factors that cause or contribute to those events become more chronic, the disruptive effects of those events on JPMorgan Chase's business and operations, and on its clients, customers, counterparties and employees, could become more significant and long-lasting.

Any significant failure or disruption of JPMorgan Chase's operations or operational systems, or the occurrence of one or more extraordinary events that are beyond its control, could:

- hinder JPMorgan Chase's ability to provide services to its clients and customers or to transact with its counterparties
- require it to expend significant resources to correct the failure or disruption or to address the event
- cause it to incur losses or liabilities, including from loss of revenue, damage to or loss of property, or injuries

- disrupt market infrastructure systems on which JPMorgan Chase's businesses rely
- expose it to litigation or regulatory fines, penalties or other sanctions, and
- harm its reputation.

The occurrence of one or more extraordinary events could also negatively impact the financial condition or creditworthiness of JPMorgan Chase's clients and customers, and could lead to an increase in delinquencies, additions to the allowance for credit losses and higher net charge-offs, which can reduce JPMorgan Chase's earnings.

## JPMorgan Chase's acquisition of certain assets and liabilities of First Republic Bank may not result in all of the benefits anticipated.

On May 1, 2023, JPMorgan Chase Bank, N.A. acquired certain assets and assumed certain liabilities of First Republic Bank from the FDIC (the "First Republic acquisition"). Actual results associated with the First Republic acquisition may differ from the anticipated positive results, including with respect to:

- the settlement of the final purchase price
- · the total cost of integration
- the time required to complete the integration
- the overall performance of the assets and liabilities acquired in the First Republic acquisition, or
- an improved price for JPMorgan Chase's common stock.

Integration of an acquired business can be complex and costly, and involves the combination of relevant accounting and data processing systems and management controls, as well as managing relevant relationships with employees, clients, suppliers and other business partners. The integration process could result in the disruption of ongoing businesses or inconsistencies in standards, controls, procedures and policies that could adversely affect JPMorgan Chase's ability to maintain relationships with clients and customers. In addition, the loss of key employees in connection with the First Republic acquisition could adversely affect JPMorgan Chase's ability to successfully conduct its business.

JPMorgan Chase could also incur unanticipated costs or losses in connection with the First Republic acquisition, including if JPMorgan Chase fails to comply with the conditions of the shared-loss agreements with the FDIC related to certain loans and lending-related commitments, which could diminish the coverage of the credit losses these agreements are designed to provide.

# Enhanced regulatory and other standards for the oversight of vendors and other service providers can result in higher costs and other potential exposures.

JPMorgan Chase must comply with enhanced regulatory and other standards associated with doing business with vendors and other service providers, including standards relating to the outsourcing of functions as well as the performance of significant banking and other functions by subsidiaries. JPMorgan Chase incurs significant costs and expenses in connection with its initiatives to address the risks associated with oversight of its internal and external service providers. JPMorgan Chase's failure to appropriately assess and manage these relationships, especially those involving significant banking functions, shared services or other critical activities, could materially adversely affect JPMorgan Chase. Specifically, any such failure could result in:

- potential harm to clients and customers, and any liability associated with that harm
- · regulatory fines, penalties or other sanctions
- lower revenues, and the opportunity cost from lost revenues
- · increased operational costs, or
- harm to JPMorgan Chase's reputation.

# JPMorgan Chase's risk management framework and control environment may not be effective in identifying and mitigating every risk to JPMorgan Chase.

Any inadequacy or lapse in JPMorgan Chase's risk management framework, governance structure, practices, models or reporting systems, or in its control environment could expose it to unexpected losses, and its financial condition or results of operations could be materially and adversely affected. Any such inadequacy or lapse could:

- hinder the timely escalation of material risk issues to JPMorgan Chase's senior management and Board of Directors
- lead to business decisions that have negative outcomes for JPMorgan Chase
- require significant resources and time to remediate
- · lead to non-compliance with laws, rules and regulations
- attract heightened regulatory scrutiny
- expose JPMorgan Chase to litigation, regulatory investigations or regulatory fines, penalties or other sanctions
- lead to potential harm to customers and clients, and any liability associated with that harm
- · harm its reputation, or
- otherwise diminish confidence in JPMorgan Chase.

JPMorgan Chase relies on data to assess its various risk exposures. Any deficiencies in the accuracy, timeliness or completeness of data, or the effectiveness of JPMorgan Chase's data gathering, analysis and validation processes could result in ineffective risk management practices. These deficiencies could also result in inaccurate or untimely risk reporting. Many of JPMorgan Chase's risk management strategies and techniques consider historical market behavior and to some degree are based on management's subjective judgment or assumptions. For example, many models used by JPMorgan Chase are based on assumptions regarding historical correlations among prices of various asset classes or other market indicators. In times of market stress, including difficult or less liquid market environments, or in the event of other unforeseen circumstances, previously uncorrelated indicators may become correlated. Conversely, previouslycorrelated indicators may become uncorrelated at those times. Sudden market movements and unanticipated market or economic movements could, in some circumstances, limit the effectiveness of JPMorgan Chase's risk management strategies, causing it to incur losses.

# JPMorgan Chase could recognize unexpected losses, its capital levels could be reduced and it could face greater regulatory scrutiny if its models, estimations or judgments, including those used in its financial statements, are inadequate or incorrect.

JPMorgan Chase has developed and uses a variety of models and other analytical and judgment-based estimations to measure, monitor and implement controls over its market, credit, capital, liquidity, operational and other risks. JPMorgan Chase also uses internal models and estimations as a basis for its stress testing and in connection with the preparation of its financial statements under U.S. generally accepted accounting principles ("U.S. GAAP").

These models and estimations are based on a variety of assumptions and historical trends, and are periodically reviewed and modified as necessary. The models and estimations that JPMorgan Chase uses, including those that use machine learning, artificial intelligence or quantum computing, may not be effective in all cases to identify, observe and mitigate risk due to a variety of factors, such as:

- reliance on historical trends that may not persist in the future, including assumptions underlying the models and estimations such as correlations among certain market indicators or asset prices
- inherent limitations associated with forecasting uncertain economic and financial outcomes
- historical trend information may be incomplete, or may not be indicative of severely negative market conditions such as extreme volatility, dislocation or lack of liquidity
- sudden illiquidity in markets or declines in prices of certain loans and securities may make it more difficult to value certain financial instruments
- technology that is introduced to run models or estimations may not perform as expected, or may not be well understood by the personnel using the technology
- models and estimations may contain erroneous data, valuations, formulas or algorithms, and

• review processes may fail to detect flaws in models and estimations.

JPMorgan Chase may experience unexpected losses if models, estimates or judgments used or applied in connection with its risk management activities or the preparation of its financial statements are inadequate or incorrect. For example, where quoted market prices are not available for certain financial instruments that require a determination of their fair value, JPMorgan Chase may make fair value determinations based on internally developed models or other means which ultimately rely to some degree on management estimates and judgment. In addition, JPMorgan Chase may experience increased uncertainty in its estimates if assets acquired differ from those used to develop those models, which may lead to unexpected losses.

Similarly, JPMorgan Chase establishes an allowance for expected credit losses related to its credit exposures which requires significant judgments, including forecasts of how macroeconomic conditions might impair the ability of JPMorgan Chase's clients and customers to repay their loans or other obligations. These types of estimates and judgments may not prove to be accurate due to a variety of factors, including when the current and forecasted environments are significantly different from the historical environments upon which the models were developed. The increased uncertainty may necessitate a greater degree of judgment and analytics to inform any adjustments that JPMorgan Chase may make to model outputs than would otherwise be the case.

Some of the models and other analytical and judgmentbased estimations used by JPMorgan Chase in managing risks are subject to review by, and require the approval of, JPMorgan Chase's regulators. These reviews are required before JPMorgan Chase may use those models and estimations for calculating market risk RWA, credit risk RWA and operational risk RWA under Basel III. If JPMorgan Chase's models or estimations are not approved by its regulators, it may be subject to higher capital charges, which could adversely affect its financial results or limit the ability to expand its businesses.

# Lapses in controls over disclosure or financial reporting could materially affect JPMorgan Chase's profitability or reputation.

JPMorgan Chase's businesses and operations are subject to complex and evolving laws, rules and regulations, both within and outside the U.S., requiring continuous enhancements to various disclosures in its financial statements and regulatory reports.

There can be no assurance that JPMorgan Chase's disclosure controls and procedures will be effective in every circumstance, or that a material weakness or significant deficiency in internal control over financial reporting will not occur. Any such lapses or deficiencies could result in inaccurate financial reporting which, in turn, could:

- materially and adversely affect JPMorgan Chase's business and results of operations or financial condition
- · restrict its ability to access the capital markets
- require it to expend significant resources to correct the lapses or deficiencies
- expose it to litigation or regulatory fines, penalties or other sanctions
- harm its reputation, or
- otherwise diminish investor confidence in JPMorgan Chase.

# Strategic

If JPMorgan Chase's management fails to develop and execute effective business strategies, and to anticipate changes affecting those strategies, JPMorgan Chase's competitive standing and results could suffer.

JPMorgan Chase's business strategies significantly affect its competitive standing and operations. These strategies relate to:

- the products and services that JPMorgan Chase offers
- · the geographies in which it operates
- the types of clients and customers that it serves
- the businesses that it acquires or in which it invests
- the counterparties with which it does business, and
- the methods, distribution channels and third party service providers by or through which it offers products and services.

If management makes choices about these strategies and goals that prove to be incorrect, are based on incomplete, inaccurate or fraudulent information, do not accurately assess the competitive landscape and industry trends, or fail to address changing regulatory and market environments or the expectations of clients, customers, investors, employees and other stakeholders, then the franchise values and growth prospects of JPMorgan Chase's businesses may suffer and its earnings could decline.

JPMorgan Chase's growth prospects also depend on management's ability to develop and execute effective business plans to address these strategic priorities, both in the near term and over longer time horizons. Management's effectiveness in this regard will affect JPMorgan Chase's ability to develop and enhance its resources, control expenses and return capital to shareholders. Each of these objectives could be adversely affected by any failure on the part of management to:

- devise effective business plans and strategies
- offer products and services that meet changing expectations of clients and customers
- allocate capital in a manner that promotes long-term stability to enable JPMorgan Chase to build and invest in

market-leading businesses, even in a highly stressed environment

- allocate capital appropriately due to imprecise modeling or subjective judgments made in connection with those allocations
- appropriately assess and monitor principal investments made to enhance or accelerate JPMorgan Chase's business strategies
- conduct appropriate due diligence on prospective business acquisitions or investments, or effectively integrate newly-acquired businesses
- appropriately address concerns of clients, customers, investors, employees and other stakeholders, including with respect to climate and other ESG matters
- react quickly to changes in market conditions or market structures, or
- develop and enhance the operational, technology, risk, financial and managerial resources necessary to grow and manage JPMorgan Chase's businesses.

Furthermore, JPMorgan Chase may incur costs in connection with disposing of excess properties, premises and facilities, and those costs could be material to its results of operations.

# JPMorgan Chase faces significant and increasing competition in the rapidly evolving financial services industry.

JPMorgan Chase operates in a highly competitive environment in which it must evolve and adapt to changes in financial regulation, technological advances, increased public scrutiny and changes in economic conditions. JPMorgan Chase expects that competition in the U.S. and global financial services industry will continue to be intense. Competitors include:

- other banks and financial institutions
- · trading, advisory and investment management firms
- finance companies
- technology companies, and
- other non-bank firms that are engaged in providing similar as well as new products and services.

JPMorgan Chase cannot provide assurance that the significant competition in the financial services industry will not materially and adversely affect its future results of operations. For example, aggressive or less disciplined lending practices by non-bank competitors could lead to a loss of market share for traditional banks, and in an economic downturn could result in instability in the financial services industry and adversely impact other market participants, including JPMorgan Chase.

New competitors in the financial services industry continue to emerge. For example, technological advances and the growth of e-commerce have made it possible for nondepository institutions to offer products and services that traditionally were banking products. These advances have also allowed financial institutions and other companies to provide electronic and internet-based financial solutions, including electronic securities and cryptocurrency trading, lending and other extensions of credit to consumers, payments processing and online automated algorithmicbased investment advice. Furthermore, both financial institutions and their non-banking competitors face the risk that payments processing and other products and services, including deposits and other traditional banking products, could be significantly disrupted by the use of new technologies, such as cryptocurrencies and other applications using secure distributed ledgers, that may not require intermediation. New technologies have required and could require JPMorgan Chase to spend more to modify or adapt its products to attract and retain clients and customers or to match products and services offered by its competitors, including technology companies. In addition, new technologies may be used by customers, or breached or infiltrated by third parties, in unexpected ways, which can increase JPMorgan Chase's costs for complying with laws, rules and regulations that apply to the offering of products and services through those technologies and reduce the income that JPMorgan Chase earns from providing products and services through those technologies.

Ongoing or increased competition may put pressure on the pricing for JPMorgan Chase's products and services or may cause JPMorgan Chase to lose market share, particularly with respect to traditional banking products. This competition may be based on quality and variety of products and services offered, transaction execution, innovation, reputation and price. The failure of any of JPMorgan Chase's businesses to meet the expectations of clients and customers, whether due to general market conditions, under-performance, a decision not to offer a particular product or service, changes in client and customer expectations or other factors, could affect JPMorgan Chase's ability to attract or retain clients and customers. Any such impact could, in turn, reduce JPMorgan Chase's revenues. Increased competition also may require JPMorgan Chase to make additional capital investments in its businesses, or to extend more of its capital on behalf of its clients to remain competitive.

## The effects of climate change could adversely affect JPMorgan Chase's business and operations, both directly and as a result of impacts on its clients and customers.

JPMorgan Chase operates in many regions, countries and communities around the world where its business, and the activities of its clients and customers, could be adversely affected by climate change. Climate change could manifest as a financial risk to JPMorgan Chase either through changes in the physical climate or from the process of transitioning to a low-carbon economy. Both physical risks and transition risks associated with climate change could have negative impacts on the financial condition or creditworthiness of JPMorgan's clients and customers, and on its exposure to those clients and customers.

Physical risks include the increased frequency or severity of acute weather events, such as floods, wildfires and tropical cyclones, and chronic shifts in the climate, such as persistent changes in precipitation levels, rising sea levels, or increases in average ambient temperature. Potential adverse impacts of climate-related physical risks include:

- declines in asset values, including due to the destruction or degradation of property
- reduced availability or increased cost of insurance for clients of JPMorgan Chase
- interruptions to business operations, including supply chain disruption, and
- population migration or unemployment in affected regions.

Transition risks arise from societal adjustment to a lowcarbon economy, such as changes in public policy, adoption of new technologies or changes in consumer preferences towards low-carbon goods and services. These risks could also be influenced by changes in the physical climate. Potential adverse impacts of transition risks include:

- sudden devaluation of assets, including unanticipated write-downs ("stranded assets")
- increased operational and compliance costs driven by changes in climate policy
- increased energy costs driven by governmental actions and initiatives such as emission pricing and accelerated decarbonization policies
- negative consequences to business models, and the need to make changes in response to those consequences, and
- damage to JPMorgan Chase's reputation, including due to any perception that its business practices are contrary to public policy or the preferences of different stakeholders.

Climate risks can also arise from inconsistencies and conflicts in the manner in which climate policy and financial regulations are implemented in the many regions where JPMorgan Chase operates, including initiatives to apply and enforce policy and regulation with extraterritorial effect. Additionally, internal models and estimations used in climate risk assessments have an increased level of uncertainty due to limited historical trend information and the absence of standardized, reliable and comprehensive greenhouse gas emissions data, which could lead to inaccurate disclosures or financial reporting.

# Conduct

Conduct failure by JPMorgan Chase employees can harm clients and customers, impact market integrity, damage JPMorgan Chase's reputation and trigger litigation and regulatory action.

JPMorgan Chase's employees interact with clients, customers, counterparties and other market and industry participants, and with each other, every day. All employees are expected to demonstrate values and exhibit the behaviors that are an integral part of JPMorgan Chase's Code of Conduct and Business Principles, including JPMorgan Chase's commitment to "do first class business in a first class way." JPMorgan Chase endeavors to embed conduct risk management throughout an employee's life cycle, including recruiting, onboarding, training and development, and performance management. Conduct risk management is also an integral component of JPMorgan Chase's promotion and compensation processes.

Notwithstanding these expectations, policies and practices, certain employees have engaged in improper or illegal conduct in the past. These instances of misconduct have resulted in litigation, and resolutions of governmental investigations or enforcement actions involving consent orders, deferred prosecution agreements, non-prosecution agreements and other civil or criminal sanctions. There is no assurance that further inappropriate or unlawful actions by employees have not occurred or will not occur, lead to a violation of the terms of these resolutions (and associated consequences), or that any such actions will always be detected, deterred or prevented.

JPMorgan Chase's reputation could be harmed, and collateral consequences could result, from a failure by one or more employees to conduct themselves in accordance with JPMorgan Chase's expectations, policies and practices, including by acting in ways that harm clients, customers, other market participants, employees or others. Some examples of this include:

- improperly selling and marketing JPMorgan Chase's products or services
- engaging in insider trading, market manipulation or unauthorized trading
- engaging in improper or fraudulent behavior in connection with government relief programs
- facilitating a transaction where a material objective is to achieve a particular tax, accounting or financial disclosure treatment that may be subject to scrutiny by governmental or regulatory authorities, or where the proposed treatment is unclear or may not reflect the economic substance of the transaction
- failing to fulfill fiduciary obligations or other duties owed to clients or customers
- violating antitrust or anti-competition laws by colluding with other market participants
- using electronic communications channels that have not been approved by JPMorgan Chase
- engaging in discriminatory behavior or harassment with respect to clients, customers or employees, or acting contrary to JPMorgan Chase's goal of fostering a diverse and inclusive workplace

- managing or reporting risks in ways that subordinate JPMorgan Chase's risk appetite to business performance goals or employee compensation objectives, and
- misappropriating property, confidential or proprietary information, or technology assets belonging to JPMorgan Chase, its clients and customers or third parties.

The consequences of any failure by one or more employees to conduct themselves in accordance with JPMorgan Chase's expectations, policies or practices could include litigation, or regulatory or other governmental investigations or enforcement actions. Any of these proceedings or actions could result in judgments, settlements, fines, penalties or other sanctions, or lead to:

- financial losses
- · increased operational and compliance costs
- greater scrutiny by regulators and other parties
- regulatory actions that require JPMorgan Chase to restructure, curtail or cease certain of its activities
- the need for significant oversight by JPMorgan Chase's management
- · loss of clients or customers, and
- harm to JPMorgan Chase's reputation.

The foregoing risks could be heightened with respect to newly-acquired businesses if JPMorgan Chase fails to successfully integrate employees of those businesses or any of those employees do not conduct themselves in accordance with JPMorgan Chase's expectations, policies and practices.

#### Reputation

# Damage to JPMorgan Chase's reputation could harm its businesses.

Maintaining trust in JPMorgan Chase is critical to its ability to attract and retain clients, customers, investors and employees. Damage to JPMorgan Chase's reputation can therefore cause significant harm to JPMorgan Chase's business and prospects, and can arise from numerous sources, including:

- employee misconduct, including discriminatory behavior or harassment with respect to clients, customers or employees, or actions that are contrary to JPMorgan Chase's goal of fostering a diverse and inclusive workplace
- security breaches, including as a result of cyber attacks
- failure to safeguard client, customer or employee information
- failure to manage risks associated with its client relationships, or with transactions or business activities in which JPMorgan Chase or its clients engage, including transactions or activities that may be unpopular among one or more constituencies

- failure to meet publicly-announced commitments to support ESG initiatives
- non-compliance with laws, rules, and regulations
- operational failures
- · litigation or regulatory fines, penalties or other sanctions
- actions taken in executing regulatory and governmental requirements during a global or regional health emergency, spread of infectious disease, epidemic or pandemic
- regulatory investigations or enforcement actions, or resolutions of these matters, and
- failure or perceived failure to comply with laws, rules or regulations by JPMorgan Chase or its clients, customers, counterparties or other parties, including newly-acquired businesses, companies in which JPMorgan Chase has made principal investments, parties to joint ventures with JPMorgan Chase, and vendors with which JPMorgan Chase does business.

JPMorgan Chase's reputation may be significantly damaged by adverse publicity or negative information regarding JPMorgan Chase, whether or not true, that may be published or broadcast by the media or posted on social media, non-mainstream news services or other parts of the internet, or that may be disseminated through disinformation campaigns targeted at JPMorgan Chase. This latter risk can be magnified by the speed and pervasiveness with which information is disseminated through those channels.

Social and environmental activists have been increasingly targeting JPMorgan Chase and other financial services firms with public criticism concerning their business practices, including business relationships with clients that are engaged in certain sensitive industries, such as companies:

- whose products are or are perceived to be harmful to human health, or
- whose activities negatively affect or are perceived to negatively affect the environment, workers' rights or communities.

Activists have also taken actions intended to change or influence JPMorgan Chase's business practices with respect to ESG matters, including public protests at JPMorgan Chase's headquarters and other properties, and submitting specific ESG-related proposals for a vote by JPMorgan Chase's shareholders.

In addition, JPMorgan Chase and other companies have been and continue to be criticized by activists, politicians and other members of the public concerning positions taken with respect to matters of public policy. These criticisms can be more widespread during election years in various jurisdictions, and could have the effect of focusing attention on a company such as JPMorgan Chase as part of a wider public debate on public policy matters. These and other types of criticism and actions directed at JPMorgan Chase could potentially engender dissatisfaction among clients, customers, investors, employees, government officials and other stakeholders. In all of these cases, JPMorgan Chase's reputation and its business and results of operations could be harmed by:

- greater scrutiny from governmental or regulatory bodies, or further criticism from politicians and other members of the public
- unfavorable coverage or commentary in the media, including through social media campaigns
- certain clients and customers ceasing doing business with JPMorgan Chase, and encouraging others to do so
- impairment of JPMorgan Chase's ability to attract new clients and customers, to expand its relationships with existing clients and customers, or to hire or retain employees, or
- certain investors opting to divest from investments in securities of JPMorgan Chase.

Actions by the financial services industry generally or individuals in the industry can also affect JPMorgan Chase's reputation. For example, the reputation of the industry as a whole can be damaged by concerns that:

- consumers have been treated unfairly by a financial institution, or
- a financial institution has acted inappropriately with respect to the methods used to offer products to customers.

If JPMorgan Chase is perceived to have engaged in these types of behaviors, this could weaken its reputation among clients or customers, employees or other stakeholders.

# Failure to effectively manage potential conflicts of interest or to satisfy fiduciary obligations can result in litigation and enforcement actions, as well as damage JPMorgan Chase's reputation.

JPMorgan Chase's ability to manage potential conflicts of interest is highly complex due to the broad range of its business activities which encompass a variety of transactions, obligations and interests with and among JPMorgan Chase's clients and customers. JPMorgan Chase can become subject to litigation, enforcement actions, and heightened regulatory scrutiny, and its reputation can be damaged, by the failure or perceived failure to:

- adequately address or appropriately disclose conflicts of interest, including potential conflicts of interest that may arise in connection with providing multiple products and services in, or having one or more investments related to, the same transaction
- identify and address any conflict of interest that a third party with which it is does business may have with respect to a transaction involving JPMorgan Chase
- · deliver appropriate standards of service and quality

- treat clients and customers fairly and with the appropriate standard of care
- use client and customer data responsibly and in a manner that meets legal requirements and regulatory expectations
- provide fiduciary products or services in accordance with the applicable legal and regulatory standards, or
- handle or use confidential information of customers or clients appropriately and in compliance with applicable data protection and privacy laws, rules and regulations.

A failure or perceived failure to appropriately address conflicts of interest or fiduciary obligations could result in customer dissatisfaction, litigation and regulatory fines, penalties or other sanctions, and heightened regulatory scrutiny and enforcement actions, all of which can lead to lost revenue and higher operating costs and cause serious harm to JPMorgan Chase's reputation.

# Country

An outbreak or escalation of hostilities between countries or within a country or region could have a material adverse effect on the global economy and on JPMorgan Chase's businesses within the affected region or globally.

Aggressive actions by hostile governments or groups, including armed conflict or intensified cyber attacks, could expand in unpredictable ways by drawing in other countries or escalating into full-scale war with potentially catastrophic consequences, particularly if one or more of the combatants possess nuclear weapons. Depending on the scope of the conflict, the hostilities could result in:

- worldwide economic disruption
- · heightened volatility in financial markets
- severe declines in asset values, accompanied by widespread sell-offs of investments
- sudden increases in prices in the energy and commodity markets or for certain safe haven currencies
- substantial depreciation of local currencies, potentially leading to defaults by borrowers and counterparties in the affected region
- · disruption of global trade, and
- diminished consumer, business and investor confidence.

Any of the above consequences could have significant negative effects on JPMorgan Chase's operations and earnings, both in the countries or regions directly affected by the hostilities or globally. Further, if the U.S. were to become directly involved in such a conflict, this could lead to a curtailment of any operations that JPMorgan Chase may have in the affected countries or region, as well as in any nation that is aligned against the U.S. in the hostilities. JPMorgan Chase could also experience more numerous and aggressive cyber attacks launched by or under the sponsorship of one or more of the adversaries in such a conflict.

# JPMorgan Chase's business and operations in certain countries can be adversely affected by local economic, political, regulatory and social factors.

Some of the countries in which JPMorgan Chase conducts business have economies or markets that are less developed and more volatile or may have political, legal and regulatory regimes that are less established or predictable than other countries in which JPMorgan Chase operates. In addition, in some jurisdictions in which JPMorgan Chase conducts business, the local economy and business activities are subject to substantial government influence or control. Some of these countries have in the past experienced economic disruptions, including:

- · extreme currency fluctuations
- high inflation
- · low or negative growth
- · defaults or reduced ability to service sovereign debt and
- increased fraud or other misrepresentation of value.

The governments in these countries have sometimes reacted to these developments by imposing restrictive policies that adversely affect the local and regional business environment, such as:

- price, capital or exchange controls, including imposition of punitive transfer and convertibility restrictions or forced currency exchange
- expropriation or nationalization of assets or confiscation of property, including intellectual property, and
- changes in laws, rules and regulations.

The impact of these actions could be accentuated in trading markets that are smaller, less liquid and more volatile than more-developed markets. These types of government actions can negatively affect JPMorgan Chase's operations in the relevant country, either directly or by suppressing the business activities of local clients or multi-national clients that conduct business in the jurisdiction.

In addition, emerging markets countries, as well as more developed countries, have been susceptible to unfavorable social developments arising from poor economic conditions or governmental actions, including:

- widespread demonstrations, civil unrest or general strikes
- crime and corruption
- security and personal safety issues
- an outbreak or escalation of hostilities, or other geopolitical instabilities
- overthrow of incumbent governments
- terrorist attacks, and

• other forms of internal discord.

These economic, political, regulatory and social developments have in the past resulted in, and in the future could lead to, conditions that can adversely affect JPMorgan Chase's operations in those countries and impair the revenues, growth and profitability of those operations. In addition, any of these events or circumstances in one country can affect JPMorgan Chase's operations and investments in another country or countries, including in the U.S.

# People

# JPMorgan Chase's ability to attract and retain qualified and diverse employees is critical to its success.

JPMorgan Chase's employees are its most important resource, and in many areas of the financial services industry, competition for qualified personnel is intense. JPMorgan Chase endeavors to attract talented and diverse new employees and retain, develop and motivate its existing employees. JPMorgan Chase's efforts to hire and retain talented and diverse employees could be hindered by factors such as:

- the emerging need for more-skilled workers in an evolving labor and workplace environment, including due to changes in technology, and
- targeted recruitment of JPMorgan Chase employees by competitors.

If JPMorgan Chase were unable to continue to attract or retain qualified and diverse employees, including successors to the Chief Executive Officer, members of the Operating Committee and other senior leaders, JPMorgan Chase's performance, including its competitive position, could be materially and adversely affected.

JPMorgan Chase's use of hybrid work models could result in deterioration in employee performance or degradation of JPMorgan Chase's control environment which may have a material and adverse effect on its business and operations. Alternatively, discontinuing hybrid work models could harm JPMorgan Chase's ability to attract and retain employees.

# Unfavorable changes in immigration or travel policies could adversely affect JPMorgan Chase's businesses and operations.

JPMorgan Chase relies on the skills, knowledge and expertise of employees located throughout the world. Changes in immigration or travel policies in the U.S. and other countries that unduly restrict or otherwise make it more difficult for employees or their family members to work in, or travel to or transfer between, jurisdictions in which JPMorgan Chase has operations or conducts its business could inhibit JPMorgan Chase's ability to attract and retain qualified employees, and thereby dilute the quality of its workforce, or could prompt JPMorgan Chase to make structural changes to its worldwide or regional operating models that cause its operations to be less efficient or more costly.

# Legal

#### JPMorgan Chase faces significant legal risks from litigation and formal and informal regulatory and government investigations.

JPMorgan Chase is named as a defendant or is otherwise involved in many legal proceedings, including class actions, derivative actions and other litigation or disputes with third parties, as well as criminal proceedings. Actions currently pending against JPMorgan Chase may result in judgments, settlements, fines, penalties or other sanctions adverse to JPMorgan Chase. Any of these matters could materially and adversely affect JPMorgan Chase's business, financial condition or results of operations, or cause serious reputational harm. As a participant in the financial services industry, it is likely that JPMorgan Chase will continue to experience a high level of litigation and regulatory and government investigations related to its businesses and operations.

Regulators and other government agencies conduct examinations of JPMorgan Chase and its subsidiaries both on a routine basis and in targeted exams, and JPMorgan Chase's businesses and operations are subject to heightened regulatory oversight. This heightened regulatory scrutiny, or the results of such an investigation or examination, may lead to additional regulatory investigations or enforcement actions. There is no assurance that those actions will not result in resolutions or other enforcement actions against JPMorgan Chase. Furthermore, a single event involving a potential violation of law or regulation may give rise to numerous and overlapping investigations and proceedings, either by multiple federal, state or local agencies and officials in the U.S. or, in some instances, regulators and other governmental officials in non-U.S. jurisdictions.

If another financial institution violates a law or regulation relating to a particular business activity or practice, this will often give rise to an investigation by regulators and other governmental agencies of the same or similar activity or practice by JPMorgan Chase.

These and other initiatives by U.S. and non-U.S. governmental authorities may subject JPMorgan Chase to judgments, settlements, fines, penalties or other sanctions, and may require JPMorgan Chase to restructure its operations and activities or to cease offering certain products or services. All of these potential outcomes could harm JPMorgan Chase's reputation or lead to higher operational costs, thereby reducing JPMorgan Chase's profitability, or result in collateral consequences. In addition, the extent of JPMorgan Chase's exposure to legal and regulatory matters can be unpredictable and could, in some cases, exceed the amount of reserves that JPMorgan Chase has established for those matters.

# Parts I and II

Item 1B. Unresolved Staff Comments.

None.

Item 1C. Cybersecurity.

Refer to the Operational Risk Management section of Management's discussion and analysis on pages 147-150 for a discussion of cybersecurity risk.

# Item 2. Properties.

JPMorgan Chase's headquarters is located in New York City at 383 Madison Avenue, a 47-story office building that it owns. The demolition of the Firm's former headquarters at 270 Park Avenue in New York City was completed in 2021, and construction of a new headquarters on the same site continues.

The Firm owned or leased facilities in the following locations at December 31, 2023.

December 31, 2023 (in millions)	Approximate square footage
United States <sup>(a)</sup>	
New York City, New York	
383 Madison Avenue, New York, New York	1.1
All other New York City locations	5.9
Total New York City, New York	7.0
Other U.S. locations	
Columbus/Westerville, Ohio	3.5
Chicago, Illinois	2.7
Dallas/Plano/Fort Worth, Texas	2.5
Wilmington/Newark, Delaware	2.2
Houston, Texas	1.6
Jersey City, New Jersey	1.4
Phoenix/Tempe, Arizona	1.3
All other U.S. locations	34.5
Total United States	56.7
Europe, the Middle East and Africa ("EMEA")	
25 Bank Street, London, U.K.	1.4
All other U.K. locations	2.4
All other EMEA locations	1.5
Total EMEA	5.3
Asia-Pacific, Latin America and Canada	
India	5.8
Philippines	1.7
All other locations	2.8
Total Asia-Pacific, Latin America and Canada	10.3
Total	72.3

(a) At December 31, 2023, the Firm owned or leased 4,897 retail branches in 48 states and Washington D.C.

The premises and facilities occupied by JPMorgan Chase are collectively used across all of the Firm's business segments and for corporate purposes. JPMorgan Chase continues to evaluate its current and projected space requirements and may determine from time to time that certain of its properties (including the premises and facilities noted above) are no longer necessary for its operations. There is no assurance that the Firm will be able to dispose of any such excess properties, premises or facilities, or that it will not incur costs in connection with such dispositions. Such disposition costs may be material to the Firm's results of operations in a given period. Refer to the Consolidated Results of Operations on pages 54-57 for information on occupancy expense.

# Item 3. Legal Proceedings.

Refer to Note 30 for a description of the Firm's material legal proceedings.

Item 4. Mine Safety Disclosures.

Not applicable.

Item 5. Market for Registrant's Common Equity, Related Stockholder Matters and Issuer Purchases of Equity Securities.

# Market for registrant's common equity

JPMorgan Chase's common stock is listed and traded on the New York Stock Exchange. Refer to "Five-year stock performance," on page 47 for a comparison of the cumulative total return for JPMorgan Chase common stock with the comparable total return of the S&P 500 Index, the KBW Bank Index and the S&P Financials Index over the fivevear period ended December 31, 2023.

Refer to Capital actions in the Capital Risk Management section of Management's discussion and analysis on page 99 for information on the common dividend payout ratio. Refer to Note 21 and Note 26 for a discussion of restrictions on dividend payments. On January 31, 2024, there were 204,357 holders of record of JPMorgan Chase common stock. Refer to Part III, Item 12 on page 39 for information regarding securities authorized for issuance under the Firm's employee share-based incentive plans.

## Repurchases under the common share repurchase program

Refer to Capital actions in the Capital Risk Management section of Management's discussion and analysis on page 99 for information regarding repurchases under the Firm's common share repurchase program.

Effective May 1, 2022, the Firm is authorized to purchase up to \$30 billion under its common share repurchase program previously approved by the Board of Directors, which was announced on April 13, 2022.

Shares repurchased pursuant to the common share repurchase program during 2023 were as follows.

Year ended December 31, 2023	Total number of shares of common stock repurchased	Average price paid per share of common stock <sup>(a)</sup>	Aggregate purchase price of common stock repurchases (in millions) <sup>(a)</sup>	Dollar value of remaining authorized repurchase (in millions) <sup>(a)(b)</sup>
First quarter	21,995,253	\$ 133.67	\$ 2,940	\$ 26,693
Second quarter	16,711,299	137.20	2,293	24,400
Third quarter	15,608,838	151.46	2,364	22,036
October	5,533,418	143.44	794	21,242
November	5,173,068	148.50	768	20,474
December	4,527,383	163.15	739	19,735
Fourth quarter	15,233,869	151.02	2,301	19,735
Full year	69,549,259	\$ 142.31	\$ 9,898	\$ 19,735

(a) Excludes excise tax and commissions. As part of the Inflation Reduction Act of 2022, a 1% excise tax was imposed on net share repurchases effective January 1, 2023. (b) Represents the amount remaining under the \$30 billion repurchase program.

# Item 6. Reserved

Item 7. Management's Discussion and Analysis of Financial Condition and Results of Operations.

Management's discussion and analysis of financial condition and results of operations, entitled "Management's discussion and analysis," appears on pages 48-161. Such information should be read in conjunction with the Consolidated Financial Statements and Notes thereto, which appear on pages 166-309.

# Item 7A. Quantitative and Qualitative Disclosures About Market Risk.

Refer to the Market Risk Management section of Management's discussion and analysis on pages 135-143 for a discussion of quantitative and qualitative disclosures about market risk.

Item 8. Financial Statements and Supplementary Data.

The Consolidated Financial Statements, together with the Notes thereto and the report thereon dated February 16, 2024, of PricewaterhouseCoopers LLP, the Firm's independent registered public accounting firm (PCAOB ID 238), appear on pages 163-309.

The "Glossary of Terms and Acronyms" is included on pages 315-321.

Item 9. Changes in and Disagreements With Accountants on Accounting and Financial Disclosure.

None.

Item 9A. Controls and Procedures.

The internal control framework promulgated by the Committee of Sponsoring Organizations of the Treadway Commission ("COSO"), "Internal Control – Integrated Framework" ("COSO 2013"), provides guidance for designing, implementing and conducting internal control and assessing its effectiveness. The Firm used the COSO 2013 framework to assess the effectiveness of the Firm's internal control over financial reporting as of December 31, 2023. Refer to "Management's report on internal control over financial reporting" on page 162.

As of the end of the period covered by this report, an evaluation was carried out under the supervision and with the participation of the Firm's management, including its Chairman and Chief Executive Officer and its Chief Financial Officer, of the effectiveness of its disclosure controls and procedures (as defined in Rule 13a-15(e) under the Securities Exchange Act of 1934). Based on that evaluation, the Chairman and Chief Executive Officer and the Chief Financial Officer concluded that these disclosure controls and procedures were effective. Refer to Exhibits 31.1 and 31.2 for the Certifications furnished by the Chairman and Chief Executive Officer, respectively.

The Firm is committed to maintaining high standards of internal control over financial reporting. Nevertheless, because of its inherent limitations, internal control over financial reporting may not prevent or detect all misstatements. Deficiencies or lapses in internal controls may occur from time to time, and there can be no assurance that any such deficiencies will not result in significant deficiencies or material weaknesses in internal control in the future and collateral consequences therefrom. Refer to "Management's report on internal control over financial reporting" on page 162 for further information.

On May 1, 2023, the Firm acquired certain assets and assumed certain liabilities of First Republic Bank from the FDIC. The Firm has included internal controls over these acquired assets and assumed liabilities in its evaluation of the effectiveness of disclosure controls and procedures. Otherwise, there was no change in the Firm's internal control over financial reporting (as defined in Rule 13a-15(f) under the Securities Exchange Act of 1934) that occurred during the three months ended December 31, 2023, that has materially affected, or is reasonably likely to materially affect, the Firm's internal control over financial reporting.

# Item 9B. Other Information.

# *Director and executive officer trading arrangements*

The following table provides information concerning Rule 10b5-1 trading arrangements (as defined in Item 408 of Regulation S-K under the Securities Exchange Act of 1934) adopted in the fourth quarter of 2023 by any director or any executive officer who is subject to the filing requirements of Section 16 of the Securities Exchange Act of 1934. These trading arrangements are intended to satisfy the affirmative defense of Rule 10b5-1(c). Certain of the Firm's directors and executive officers may participate in employee stock purchase plans, 401(k) plans or dividend reinvestment plans of the Firm that have been designed to comply with Rule 10b5-1(c). No non-Rule 10b5-1 trading arrangements (as defined in Item 408 of Regulation S-K under the Securities Exchange Act of 1934) were adopted by any director or executive officer during the fourth quarter of 2023. Additionally, no Rule 10b5-1 or non-Rule 10b5-1 trading arrangements were terminated by any director or executive officer in the fourth quarter of 2023.

Name	Title	Adoption date	Duration <sup>(b)</sup>	Aggregate number of shares to be sold
Lori Beer	Chief Information Officer	November 13, 2023	November 13, 2023 - May 17, 2024	7,840
James Dimon <sup>(a)</sup>	Chairman and CEO	October 26, 2023	October 26, 2023 - August 23, 2024	1,000,000
Stacey Friedman	General Counsel	November 7, 2023	November 7, 2023 - May 17, 2024	6,030

(a) Transaction by trusts of which Mr. Dimon has either a direct or indirect pecuniary interest.

(b) Sales under the trading arrangement will not commence until completion of the required cooling off period under Rule 10b5-1. Subject to compliance with Rule 10b5-1, duration could cease earlier than the final date shown above to the extent that the aggregate number of shares to be sold under the trading arrangement have been sold.

#### Iran threat reduction disclosure

Pursuant to Section 219 of the Iran Threat Reduction and Syria Human Rights Act of 2012, which added Section 13(r) to the Securities Exchange Act of 1934, an issuer is required to disclose in its annual or quarterly reports, as applicable, whether it or any of its affiliates knowingly engaged in certain activities, transactions or dealings relating to Iran or with individuals or entities designated pursuant to certain Executive Orders. Disclosure may be required even where the activities, transactions or dealings were conducted in compliance with applicable law. Except as set forth below, as of the date of this report, the Firm is not aware of any other activity, transaction or dealing by any of its affiliates during the quarter ended December 31, 2023 that requires disclosure under Section 219.

Item 9C. Disclosure regarding Foreign Jurisdictions that Prevent Inspections. Not applicable. A client of a fund distributor, who had invested the equivalent of approximately USD 1,400 in a fund managed by a non-US subsidiary of the Firm in September 2023, was subsequently designated by the Office of Foreign Assets Control as a Specially Designated National under 31 C.F.R. Part 544. Following the identification of this designation, the client of the fund distributor fully redeemed their investment in October 2023 for the equivalent of approximately USD 1,400. The Firm did not receive a transaction fee and calculates the management fee attributable to this investment to be less than USD 0.01. The Firm does not intend to engage in such transactions in the future.

# Item 10. Directors, Executive Officers and Corporate Governance.

# Executive officers of the registrant

	Age	
Name	(at December 31, 2023)	Positions and offices
James Dimon	67	Chairman of the Board since December 2006 and Chief Executive Officer since December 2005.
Ashley Bacon	54	Chief Risk Officer since June 2013.
Jeremy Barnum	51	Chief Financial Officer since May 2021, prior to which he was Head of Global Research for the Corporate & Investment Bank since February 2021. He previously served as Chief Financial Officer of the Corporate & Investment Bank from July 2013 until February 2021.
Lori A. Beer	56	Chief Information Officer since September 2017.
Mary Callahan Erdoes	56	Chief Executive Officer of Asset & Wealth Management since September 2009.
Stacey Friedman	55	General Counsel since January 2016.
Marianne Lake <sup>(a)</sup>	54	Co-Chief Executive Officer of Consumer & Community Banking since May 2021, prior to which she had been Chief Executive Officer of Consumer Lending since May 2019. She was Chief Financial Officer from January 2013 until May 2019.
Robin Leopold	59	Head of Human Resources since January 2018.
Douglas B. Petno	58	Chief Executive Officer of Commercial Banking since January 2012.
Jennifer A. Piepszak <sup>(a)</sup>	53	Co-Chief Executive Officer of Consumer & Community Banking since May 2021, prior to which she had been Chief Financial Officer since May 2019. She previously served as Chief Executive Officer for Card Services from February 2017 until May 2019.
Daniel E. Pinto <sup>(a)</sup>	61	President and Chief Operating Officer since January 2022 and Chief Executive Officer of the Corporate & Investment Bank since March 2014, having previously served as Co-President and Co-Chief Operating Officer since January 2018.
Peter L. Scher	62	Vice Chairman since March 2021. He previously served as Chairman of the Mid- Atlantic Region from February 2015 until December 2022 and Head of Corporate Responsibility from April 2011 until September 2021.

Unless otherwise noted, during the five fiscal years ended December 31, 2023, all of JPMorgan Chase's above-named executive officers have continuously held senior-level positions with JPMorgan Chase. There are no family relationships among the foregoing executive officers. Information to be provided in Items 10, 11, 12, 13 and 14 of this 2023 Form 10-K and not otherwise included herein is incorporated by reference to the Firm's Definitive Proxy Statement for its 2024 Annual Meeting of Stockholders to be held on May 21, 2024, which will be filed with the SEC within 120 days of the end of the Firm's fiscal year ended December 31, 2023.

(a) On January 25, 2024, the Firm announced new responsibilities for certain executives: Ms. Piepszak, along with Troy Rohrbaugh, the Firm's Co-Head of Markets and Securities Services, became Co-Chief Executive Officers of the expanded Commercial & Investment Bank; Mr. Pinto continues as the Firm's President and Chief Operating Officer but is no longer Chief Executive Officer of the former Corporate & Investment Bank; and Ms. Lake became the sole Chief Executive Officer of Consumer & Community Banking. Refer to Recent events on page 52 for further information.

# Item 11. Executive Compensation.

Refer to Item 10.

# Item 12. Security Ownership of Certain Beneficial Owners and Management and Related Stockholder Matters.

Refer to Item 10 for security ownership of certain beneficial owners and management.

The following table sets forth the total number of shares available for issuance under JPMorgan Chase's employee share-based incentive plans (including shares available for issuance to non-employee directors). The Firm is not authorized to grant share-based incentive awards to non-employees, other than to non-employee directors.

December 31, 2023	Number of shares to be issued upon exercise of outstanding options/ stock appreciation rights	Weighted-average exercise price of outstanding options/stock appreciation rights	Number of shares remaining available for future issuance under stock incentive plans
Plan category			
Employee share-based incentive plans approved by shareholders	2,250,000 <sup>(a)</sup>	\$ 152.19	53,807,804 <sup>(b)</sup>
Total	2,250,000	\$ 152.19	53,807,804

(a) Does not include restricted stock units or performance stock units granted under the shareholder-approved Long-Term Incentive Plan ("LTIP"), as amended and restated effective May 18, 2021. Refer to Note 9 for further information.

(b) Represents shares available for future issuance under the shareholder-approved LTIP.

All shares available for future issuance will be issued under the shareholder-approved LTIP. Refer to Note 9 for further discussion.

Item 13. Certain Relationships and Related

Transactions, and Director Independence.

Refer to Item 10.

Item 14. Principal Accounting Fees and Services.

Refer to Item 10.

- Item 15. Exhibits, Financial Statement Schedules.
- 1 Financial statements

The Consolidated Financial Statements, the Notes thereto and the report of the Independent Registered Public Accounting Firm thereon listed in Item 8 are set forth commencing on page 156.

- 2 Financial statement schedules
- 3 Exhibits
- 3.1 Restated Certificate of Incorporation of JPMorgan Chase & Co., effective April 5, 2006 (incorporated by reference to Exhibit 3.1 to the Current Report on Form 8-K of JPMorgan Chase & Co. (File No. 1-5805) filed April 7, 2006).
- 3.2 Amendment to the Restated Certificate of Incorporation of JPMorgan Chase & Co., effective June 7, 2013 (incorporated by reference to Appendix F to the Proxy Statement on Schedule 14A of JPMorgan Chase & Co. (File No. 1-5805) filed April 10, 2013).
- 3.3 Certificate of Designations for Fixed-to-Floating Rate Non-Cumulative Preferred Stock, Series Q (incorporated by reference to Exhibit 3.1 to the Current Report on Form 8-K of JPMorgan Chase & Co. (File No. 1-5805) filed April 23, 2013).
- 3.4 Certificate of Designations for Fixed-to-Floating Rate Non-Cumulative Preferred Stock, Series R (incorporated by reference to Exhibit 3.1 to the Current Report on Form 8-K of JPMorgan Chase & Co. (File No. 1-5805) filed July 29, 2013).
- 3.5 Certificate of Designations for Fixed-to-Floating Rate Non-Cumulative Preferred Stock, Series S (incorporated by reference to Exhibit 3.1 to the Current Report on Form 8-K of JPMorgan Chase & Co. (File No. 1-5805) filed January 22, 2014).
- 3.6 Certificate of Designations for Fixed-to-Floating Rate Non-Cumulative Preferred Stock, Series U (incorporated by reference to Exhibit 3.1 to the Current Report on Form 8-K of JPMorgan Chase & Co. (File No. 1-5805) filed on March 10, 2014).
- 3.7 <u>Certificate of Designations for Fixed-to-Floating Rate Non-Cumulative Preferred Stock, Series X (incorporated by reference to Exhibit 3.1 to the Current Report on Form 8-K of JPMorgan Chase & Co. (File No. 1-5805) filed on September 23, 2014).</u>

- 3.8 <u>Certificate of Designations for Fixed-to-</u> Floating Rate Non-Cumulative Preferred Stock, Series CC (incorporated by reference to Exhibit 3.1 to the Current Report on Form 8-K of JPMorgan Chase & Co. (File No. 1-5805) filed October 20, 2017).
- 3.9 <u>Certificate of Designations for 5.75% Non-</u> <u>Cumulative Preferred Stock, Series DD</u> (incorporated by reference to Exhibit 3.1 to the Current Report on Form 8-K of JPMorgan Chase & Co. (File No. 1-5805) filed September 21, 2018).
- 3.10 <u>Certificate of Designations for 6.00% Non-</u> <u>Cumulative Preferred Stock, Series EE</u> (incorporated by reference to Exhibit 3.1 to the Current Report on Form 8-K of JPMorgan Chase & Co. (File No. 1-5805) filed January 24, 2019).
- 3.11 Certificate of Designations for Fixed-to-Floating Rate Non-Cumulative Preferred Stock, Series FF (incorporated by reference to Exhibit 3.1 to the Current Report on Form 8-K of JPMorgan Chase & Co. (File No. 1-5805) filed July 31, 2019).
- 3.12 <u>Certificate of Designations for 4.75% Non-</u> <u>Cumulative Preferred Stock, Series GG</u> (incorporated by reference to Exhibit 3.1 to the Current Report on Form 8-K of JPMorgan Chase & Co. (File No. 1-5805) filed November 7, 2019).
- 3.13 Certificate of Designations for Fixed-to-Floating Rate Non-Cumulative Preferred Stock, Series HH (incorporated by reference to Exhibit 3.1 to the Current Report on Form 8-K of JPMorgan Chase & Co. (File No. 1-5805) filed January 23, 2020).
- 3.14 Certificate of Designations for Fixed-to-Floating Rate Non-Cumulative Preferred Stock, Series II (incorporated by reference to Exhibit 3.1 to the Current Report on Form 8-K of JPMorgan Chase & Co. (File No. 1-5805) filed February 24, 2020).
- 3.15 Certificate of Designations for 4.55% Non-Cumulative Preferred Stock, Series JJ (incorporated by reference to Exhibit 3.1 to the Current Report on Form 8-K of JPMorgan Chase & Co. (File No. 1-5805) filed March 17, 2021).
- 3.16 Certificate of Designations for 3.65% Fixed-Rate Reset Non-Cumulative Preferred Stock, Series KK (incorporated by reference to Exhibit 3.1 to the Current Report on Form 8-K of JPMorgan Chase & Co. (File No. 1-5805) filed May 12, 2021).
- 3.17 <u>Certificate of Designations for 4.625% Non-Cumulative Preferred Stock, Series LL</u> (incorporated by reference to Exhibit 3.1 to the Current Report on Form 8-K of JPMorgan Chase & Co. (File No. 1-5805) filed May 20, 2021).

- 3.18 <u>Certificate of Designations for 4.20% Non-Cumulative Preferred Stock, Series MM</u> (incorporated by reference to Exhibit 3.1 to the Current Report on Form 8-K of JPMorgan Chase & Co. (File No. 1-5805) filed July 29, 2021).
- 3.19 <u>By-laws of JPMorgan Chase & Co., as amended, effective January 17, 2023 (incorporated by reference to Exhibit 3.2 to the Current Report on Form 8-K of JPMorgan Chase & Co. (File No. 1-5805) filed January 17, 2023).</u>
- 4.1(a) Indenture, dated as of October 21, 2010, between JPMorgan Chase & Co. and Deutsche Bank Trust Company Americas, as Trustee (incorporated by reference to Exhibit 4.1 to the Current Report on Form 8-K of JPMorgan Chase & Co. (File No.1-5805) filed October 21, 2010).
- 4.1(b) First Supplemental Indenture, dated as of January 13, 2017, between JPMorgan Chase & Co. and Deutsche Bank Trust Company Americas, as Trustee, to the Indenture, dated as of October 21, 2010 (incorporated by reference to Exhibit 4.1 to the Current Report on Form 8-K of JPMorgan Chase & Co. (File No. 1-5805) filed January 13, 2017).
- 4.2(a) <u>Subordinated Indenture, dated as of March 14,</u> 2014, between JPMorgan Chase & Co. and U.S. Bank Trust National Association, as Trustee (incorporated by reference to Exhibit 4.1 to the Current Report on Form 8-K of JPMorgan Chase & Co. (File No.1-5805) filed March 14, 2014).
- 4.2(b) First Supplemental Indenture, dated as of January 13, 2017, between JPMorgan Chase & Co. and U.S. Bank Trust National Association, as Trustee, to the Subordinated Indenture, dated as of March 14, 2014 (incorporated by reference to Exhibit 4.2 to the Current Report on Form 8-K of JPMorgan Chase & Co. (File No. 1-5805) filed January 13, 2017).
- 4.3(a) Indenture, dated as of May 25, 2001, between JPMorgan Chase & Co. and Bankers Trust Company (succeeded by Deutsche Bank Trust Company Americas), as Trustee (incorporated by reference to Exhibit 4(a)(1) to the Registration Statement on Form S-3 of JPMorgan Chase & Co. (File No. 333-52826) filed June 13, 2001).
- 4.3(b) Sixth Supplemental Indenture, dated as of January 13, 2017, between JPMorgan Chase & Co. and Bankers Trust Company (succeeded by Deutsche Bank Trust Company Americas), as Trustee, to the Indenture, dated as of May 25, 2001 (incorporated by reference to Exhibit 4.3 to the Current Report on Form 8-K of JPMorgan Chase & Co. (File No. 1-5805) filed January 13, 2017).

- 4.4 Indenture, dated as of February 19, 2016, among JPMorgan Chase Financial Company LLC, JPMorgan Chase & Co. and Deutsche Bank Trust Company Americas, as Trustee (incorporated by reference to Exhibit 4(a)(7) to the Registration Statement on Form S-3 of JPMorgan Chase & Co. and JPMorgan Chase Financial Company LLC (File No. 333-209682) filed February 24, 2016).
- 4.5 Form of Deposit Agreement (incorporated by reference to Exhibit 4.3 to the Registration Statement on Form S-3 of JPMorgan Chase & Co. (File No. 333-191692) filed October 11, 2013).
- 4.6 <u>Description of Securities of JPMorgan Chase &</u> <u>Co. registered pursuant to Section 12 of the</u> <u>Securities Exchange Act of 1934.</u> (b)

Other instruments defining the rights of holders of longterm debt securities of JPMorgan Chase & Co. and its subsidiaries are omitted pursuant to Section (b)(4)(iii)(A) of Item 601 of Regulation S-K. JPMorgan Chase & Co. agrees to furnish copies of these instruments to the SEC upon request.

- 10.1 Deferred Compensation Plan for Non-Employee Directors of JPMorgan Chase & Co., as amended and restated July 2001 and as of December 31, 2004 (incorporated by reference to Exhibit 10.1 to the Annual Report on Form 10-K of JPMorgan Chase & Co. (File No. 1-5805) for the year ended December 31, 2007).<sup>(a)</sup>
- 10.2 <u>2005 Deferred Compensation Plan for Non-Employee Directors of JPMorgan Chase & Co., effective as of January 1, 2005 (incorporated by reference to Exhibit 10.2 to the Annual Report on Form 10-K of JPMorgan Chase & Co. (File No. 1-5805) for the year ended December 31, 2007).<sup>[3]</sup></u>
- 10.3 <u>2005 Deferred Compensation Program of</u> JPMorgan Chase & Co., restated effective as of December 31, 2008 (incorporated by reference to Exhibit 10.4 to the Annual Report on Form 10-K of JPMorgan Chase & Co. (File No. 1-5805) for the year ended December 31, 2008).<sup>[3]</sup>
- 10.4 JPMorgan Chase & Co. Amended and Restated Long-Term Incentive Plan, effective May 18, 2021 (incorporated by reference to the Appendix of the Schedule 14A of JPMorgan Chase & Co. (File No. 1-5805) filed April 7, 2021).<sup>(a)</sup>
- 10.5 <u>Key Executive Performance Plan of JPMorgan</u> <u>Chase & Co., as amended and restated</u> <u>effective January 1, 2014 (incorporated by</u> <u>reference to Appendix G of the Schedule 14A</u> <u>of JPMorgan Chase & Co. (File No. 1-5805)</u> <u>filed April 10, 2013). (a)</u>

# Part IV

- 10.6 Excess Retirement Plan of JPMorgan Chase & Co., restated and amended as of December 31, 2008, as amended (incorporated by reference to Exhibit 10.7 to the Annual Report on Form 10-K of JPMorgan Chase & Co. (File No. 1-5805) for the year ended December 31, 2009).<sup>(a)</sup>
- 10.7 Executive Retirement Plan of JPMorgan Chase & Co., as amended and restated December 31, 2008 (incorporated by reference to Exhibit 10.9 to the Annual Report on Form 10-K of JPMorgan Chase & Co. (File No. 1-5805) for the year ended December 31, 2008).<sup>(a)</sup>
- 10.8 Bank One Corporation Supplemental Savings and Investment Plan, as amended and restated effective December 31, 2008 (incorporated by reference to Exhibit 10.13 to the Annual Report on Form 10-K of JPMorgan Chase & Co. (File No. 1-5805) for the year ended December 31, 2008).<sup>(a)</sup>
- 10.9 Forms of JPMorgan Chase & Co. Long-Term Incentive Plan Terms and Conditions for performance share units and restricted stock units for Operating Committee members (U.S. and U.K.), dated as of January 17, 2017 (incorporated by reference to Exhibit 10.23 to the Annual Report on Form 10-K of JPMorgan Chase & Co. (File No. 1-5805) for the year ended December 31, 2016).<sup>(a)</sup>
- 10.10 Forms of JPMorgan Chase & Co. Long-Term Incentive Plan Terms and Conditions for performance share units and restricted stock units for Operating Committee members (U.S. and U.K.), dated as of January 16, 2018 (incorporated by reference to Exhibit 10.19 to the Annual Report on Form 10-K of JPMorgan Chase & Co. (File No. 1-5805) for the year ended December 31, 2017).<sup>(a)</sup>
- 10.11 Forms of JPMorgan Chase & Co. Long-Term Incentive Plan Terms and Conditions for restricted stock units for Operating Committee members (U.S. and U.K.), dated as of January 15, 2019 (incorporated by reference to Exhibit 10.18 to the Annual Report on Form 10-K of JPMorgan Chase & Co. (File No. 1-5805) for the year ended December 31, 2018).<sup>(a)</sup>
- 10.12 Form of JPMorgan Chase & Co. Long-Term Incentive Plan Terms and Conditions of Performance Share Unit Award Operating Committee (U.K.) (incorporated by reference to Exhibit 10.2 to the Current Report on Form 8-K of JPMorgan Chase & Co. (File No. 1-5805) filed March 15, 2019).<sup>(a)</sup>

- 10.13 Forms of JPMorgan Chase & Co. Long-Term Incentive Plan Terms and Conditions for restricted stock units and performance share unit awards for Operating Committee members (U.S. and U.K.), dated as of January 21, 2020 (incorporated by reference to Exhibit 10.18 to the Annual Report on Form 10-K of JPMorgan Chase & Co. (File No. 1-5805) for the year ended December 31, 2019).<sup>(a)</sup>
- 10.14 Forms of JPMorgan Chase & Co. Long-Term Incentive Plan Terms and Conditions for restricted stock units and performance share unit awards for Operating Committee members (U.S. and U.K.), dated as of January 19, 2021(incorporated by reference to Exhibit 10.17 to the Annual Report on Form 10-K of JPMorgan Chase & Co. (File No. 1-5805) for the year ended December 31, 2020).<sup>(a)</sup>
- 10.15 Form of JPMorgan Chase & Co. Long-Term Incentive Plan Terms and Conditions for stock appreciation rights for Chairman/Chief Executive Officer, dated July 20, 2021 (incorporated by reference to Exhibit 99 to the Current Report on Form 8-K of JPMorgan Chase & Co. (File No. 1-5805) filed July 20, 2021).<sup>(a)</sup>
- 10.16 Form of JPMorgan Chase & Co. Long-Term Incentive Plan Terms and Conditions for stock appreciation rights for President and Chief Operating Officer, dated December 14, 2021 (incorporated by reference to Exhibit 99 to the Current Report on Form 8-K of JPMorgan Chase & Co. (File No. 1-5805) filed December 15, 2021).<sup>(a)</sup>
- 10.17 Forms of JPMorgan Chase & Co. Long-Term Incentive Plan Terms and Conditions for restricted stock units and performance share unit awards for Operating Committee members (U.S. and U.K.), dated as of January 18, 2022(incorporated by reference to Exhibit 10.20 to the Annual Report on Form 10-K of JPMorgan Chase & Co. (File No. 1-5808) for the year ended December 31, 2021).<sup>[3]</sup>
- 10.18 Forms of JPMorgan Chase & Co. Long-Term Incentive Plan Terms and Conditions for restricted stock units and performance share unit awards for Operating Committee members (U.S. and U.K.), dated as of January 17, 2023.<sup>(a)</sup>
- 10.19 Forms of JPMorgan Chase & Co. Long-Term Incentive Plan Terms and Conditions for restricted stock units and performance share unit awards for Operating Committee members (U.S. and U.K.), dated as of January 16, 2024.<sup>(3)(b)</sup>

- 10.20 Employee Stock Purchase Plan of JPMorgan Chase & Co., as amended and restated effective as of January 1, 2019 (incorporated by reference to Exhibit 10.1 to the Quarterly Report on Form 10-Q of JPMorgan Chase & Co. (File No. 1-5805) for the quarter ended September 30, 2019).
- 10.21 Form of JPMorgan Chase & Co. Performance-Based Incentive Compensation Plan, effective as of January 1, 2021, as amended (incorporated by reference to Exhibit 10.23 to the Annual Report on Form 10-K of JPMorgan Chase & Co. (File No. 1-5808) for the year ended December 31, 2021).<sup>[3]</sup>
- 21 List of subsidiaries of JPMorgan Chase & Co.<sup>(b)</sup>
- 22.1 Annual Report on Form 11-K of The JPMorgan Chase 401(k) Savings Plan for the year ended December 31, 2023 (to be filed pursuant to Rule 15d-21 under the Securities Exchange Act of 1934).
- 22.2 <u>Subsidiary Guarantors and Issuers of</u> <u>Guaranteed Securities.</u>
- 23 <u>Consent of independent registered public</u> accounting firm.<sup>(D)</sup>
- 31.1 <u>Certification.<sup>(b)</sup></u>
- 31.2 <u>Certification.</u><sup>(b)</sup>
- 32 <u>Certification pursuant to Section 906 of the</u> Sarbanes-Oxley Act of 2002.<sup>(C)</sup>
- 97 <u>Policy for the Recovery of Erroneously</u> <u>Awarded Incentive-Based Compensation</u>.<sup>(b)</sup>
- 101.INS The instance document does not appear in the interactive data file because its XBRL tags are embedded within the Inline XBRL document.<sup>(d)</sup>
- 101.SCH XBRL Taxonomy Extension Schema Document.<sup>(b)</sup>
- 101.CAL XBRL Taxonomy Extension Calculation Linkbase Document.<sup>(b)</sup>
- 101.DEF XBRL Taxonomy Extension Definition Linkbase Document.<sup>(b)</sup>
- 101.LAB XBRL Taxonomy Extension Label Linkbase Document.<sup>(b)</sup>
- 101.PRE XBRL Taxonomy Extension Presentation Linkbase Document.<sup>(b)</sup>
- 104 Cover Page Interactive Data File (embedded within the Inline XBRL document and included in Exhibit 101).
- (a) This exhibit is a management contract or compensatory plan or arrangement.
- (b) Filed herewith.
- (c) Furnished herewith. This exhibit shall not be deemed "filed" for purposes of Section 18 of the Securities Exchange Act of 1934, or otherwise subject to the liability of that Section. Such exhibit shall not be deemed incorporated into any filing under the Securities Act of 1933 or the Securities Exchange Act of 1934.

(d) Pursuant to Rule 405 of Regulation S-T, includes the following financial information included in the Firm's Form 10-K for the year ended December 31, 2023, formatted in XBRL (eXtensible Business Reporting Language) interactive data files: (i) the Consolidated statements of income for the years ended December 31, 2023, 2022 and 2021, (ii) the Consolidated statements of comprehensive income for the years ended December 31, 2023, 2022 and 2021, (iii) the Consolidated balance sheets as of December 31, 2023 and 2022, (iv) the Consolidated statements of changes in stockholders' equity for the years ended December 31, 2023, 2022 and 2021, (v) the Consolidated statements of cash flows for the years ended December 31, 2023, 2022 and 2021, and (vi) the Notes to Consolidated Financial Statements.

page 44 not used

# **Table of contents**

# Financial:

- 46 <u>Three-Year Summary of Consolidated Financial</u> <u>Highlights</u>
- 47 Five-Year Stock Performance

### Management's discussion and analysis:

- 48 Introduction
- 49 Executive Overview
- 54 Consolidated Results of Operations
- 58 Consolidated Balance Sheets and Cash Flows Analysis
- 62 <u>Explanation and Reconciliation of the Firm's Use of</u> <u>Non-GAAP Financial Measures</u>
- 65 <u>Business Segment Results</u>
- 86 Firmwide Risk Management
- 90 Strategic Risk Management
- 91 Capital Risk Management
- 102 Liquidity Risk Management
- 111 Credit and Investment Risk Management
- 135 Market Risk Management
- 144 Country Risk Management
- 146 Climate Risk Management
- 147 Operational Risk Management
- 155 Critical Accounting Estimates Used by the Firm
- 159 Accounting and Reporting Developments
- 161 Forward-Looking Statements

#### Audited financial statements:

- 162 <u>Management's Report on Internal Control Over</u> <u>Financial Reporting</u>
- 163 <u>Report of Independent Registered Public Accounting</u> <u>Firm</u>
- 166 <u>Consolidated Financial Statements</u>
- 171 Notes to Consolidated Financial Statements

#### Supplementary information:

- 310 <u>Distribution of assets, liabilities and stockholders'</u> equity; interest rates and interest differentials
- 315 Glossary of Terms and Acronyms

# Financial

# THREE-YEAR SUMMARY OF CONSOLIDATED FINANCIAL HIGHLIGHTS (unaudited)

As of or for the year ended December 31,				2022		2024
in millions, except per share, ratio, employee data and where otherwise noted)		2023		2022		2021
elected income statement data iotal net revenue	\$	150 104	\$	128,695	\$	101 ( 40
	≯	158,104	≯		≯	121,649
otal noninterest expense		87,172		76,140		71,343
Pre-provision profit <sup>(a)</sup>		70,932		52,555		50,306
Provision for credit losses		9,320		6,389		(9,256)
ncome before income tax expense		61,612		46,166		59,562
ncome tax expense	4	12,060	-	8,490	-	11,228
Net income	\$	49,552	\$	37,676	\$	48,334
arnings per share data	4		4	42.44	4	45.00
let income: Basic	\$	16.25	\$	12.10	\$	15.39
Diluted		16.23		12.09		15.36
verage shares: Basic		2,938.6		2,965.8		3,021.5
Diluted		2,943.1		2,970.0		3,026.6
larket and per common share data						
Iarket capitalization		489,320		393,484		466,206
ommon shares at period-end		2,876.6		2,934.2		2,944.1
ook value per share		104.45		90.29		88.07
angible book value per share ("TBVPS") <sup>(a)</sup>		86.08		73.12		71.53
ash dividends declared per share		4.10		4.00		3.80
elected ratios and metrics						
eturn on common equity ("ROE")		17 %		14 %		19 9
eturn on tangible common equity ("ROTCE") <sup>(a)</sup>		21		18		23
eturn on assets ("ROA")		1.30		0.98		1.30
verhead ratio		55		59		59
oans-to-deposits ratio		55		49		44
irm Liquidity coverage ratio ("LCR") (average) <sup>(b)</sup>		113		112		111
PMorgan Chase Bank, N.A. LCR (average) <sup>(b)</sup>		129		151		178
ommon equity Tier 1 ("CET1") capital ratio <sup>(c)(d)</sup>		15.0		13.2		13.1
ier 1 capital ratio <sup>(c)(d)</sup>		16.6		14.9		15.0
otal capital ratio <sup>(c)(d)</sup>		18.5		16.8		16.8
ier 1 leverage ratio <sup>(b)(c)</sup>		7.2		6.6		6.5
upplementary leverage ratio ("SLR") <sup>(b)(c)</sup>		6.1		5.6		5.4
elected balance sheet data (period-end)						
rading assets	\$	540,607	\$	453,799	\$	433,575
nvestment securities, net of allowance for credit losses		571,552		631,162		672,232
oans		1,323,706		1,135,647		1,077,714
otal assets		3,875,393		3,665,743		3,743,567
eposits		2,400,688		2,340,179		2,462,303
ong-term debt		391,825		295,865		301,005
ommon stockholders' equity		300,474		264,928		259,289
otal stockholders' equity		327,878 <sub>(f</sub>		292,332		294,127
mployees <sup>(e)</sup>		<b>309,926</b> <sup>(f</sup>	,	293,723		271,025
redit quality metrics						
llowances for credit losses	\$	24,765	\$	22,204	\$	18,689
llowance for loan losses to total retained loans		1.75 %		1.81 %		1.62
Ionperforming assets	\$	7,597	\$	7,247	\$	8,346
et charge-offs		6,209		2,853		2,865
let charge-off rate		0.52 %		0.27 %		0.30 9

As of and for the period ended December 31, 2023, the results of the Firm include the impact of First Republic. Refer to Business Segment Results on page 67 and Note 34 for additional information.

(a) Pre-provision profit, TBVPS and ROTCE are each non-GAAP financial measures. Tangible common equity ("TCE") is also a non-GAAP financial measure. Refer to Explanation and Reconciliation of the Firm's Use of Non-GAAP Financial Measures on pages 62–64 for a discussion of these measures.

(b) For the years ended December 31, 2023, 2022 and 2021, the percentage represents average ratios for the three months ended December 31, 2023, 2022 and 2021.

(c) The ratios reflect the Current Expected Credit Losses ("CECL") capital transition provisions. Refer to Note 27 for additional information.

(d) Reflects the Firm's ratios under the Basel III Standardized approach. Refer to Capital Risk Management on pages 91-101 for additional information.

(e) This metric, which was formerly Headcount, has been renamed Employees but is otherwise unchanged. Refer to Part I, Item 1, Business section on pages 2-3 of this Form 10-K for a further discussion of Human Capital.

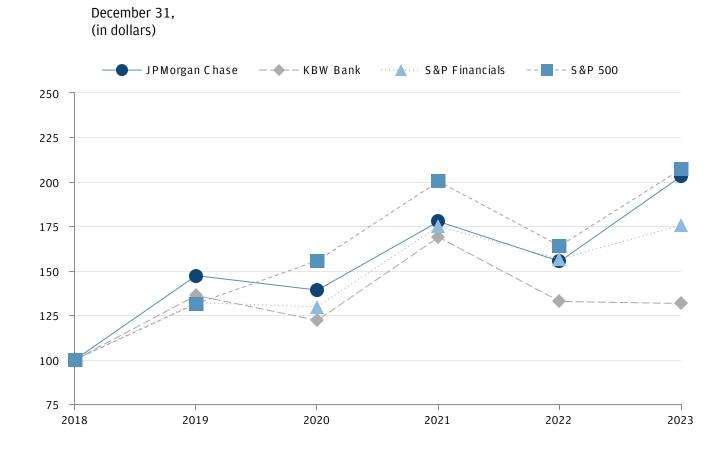
(f) Included approximately 4,500 individuals associated with First Republic who became employees effective July 2, 2023.

# FIVE-YEAR STOCK PERFORMANCE

The following table and graph compare the five-year cumulative total return for JPMorgan Chase & Co. ("JPMorgan Chase" or the "Firm") common stock with the cumulative return of the S&P 500 Index, the KBW Bank Index and the S&P Financials Index. The S&P 500 Index is a commonly referenced equity benchmark in the United States of America ("U.S."), consisting of leading companies from different economic sectors. The KBW Bank Index seeks to reflect the performance of banks and thrifts that are publicly traded in the U.S. and is composed of leading national money center and regional banks and thrifts. The S&P Financials Index is an index of financial companies, all of which are components of the S&P 500. The Firm is a component of all three industry indices.

The following table and graph assume simultaneous investments of \$100 on December 31, 2018, in JPMorgan Chase common stock and in each of the above indices. The comparison assumes that all dividends were reinvested.

December 31, (in dollars)	2018	2019	2020	2021	2022	2023
JPMorgan Chase	\$ 100.00	\$ 147.27	\$ 139.14	\$ 177.72	\$ 155.33	\$ 203.09
KBW Bank Index	100.00	136.12	122.09	168.90	132.76	131.58
S&P Financials Index	100.00	132.09	129.77	175.02	156.59	175.61
S&P 500 Index	100.00	131.48	155.65	200.29	164.02	207.13



# Management's discussion and analysis

The following is Management's discussion and analysis of the financial condition and results of operations ("MD&A") of JPMorgan Chase for the year ended December 31, 2023. The MD&A is included in both JPMorgan Chase's Annual Report for the year ended December 31, 2023 ("Annual Report") and its Annual Report on Form 10-K for the year ended December 31, 2023 ("2023 Form 10-K" or "Form 10-K") filed with the Securities and Exchange Commission ("SEC"). Refer to the Glossary of terms and acronyms on pages 315-321 for definitions of terms and acronyms used throughout the Annual Report and the 2023 Form 10-K.

This Form 10-K contains forward-looking statements within the meaning of the Private Securities Litigation Reform Act of 1995. These forward-looking statements are based on the current beliefs and expectations of JPMorgan Chase's management, speak only as of the date of this Form 10-K and are subject to significant risks and uncertainties. Refer to Forward-looking Statements on page 161 and Part 1, Item 1A: Risk factors in this Form 10-K on pages 9-33 for a discussion of certain of those risks and uncertainties and the factors that could cause JPMorgan Chase's actual results to differ materially because of those risks and uncertainties. There is no assurance that actual results will be in line with any outlook information set forth herein, and the Firm does not undertake to update any forward-looking statements.

# INTRODUCTION

JPMorgan Chase & Co. (NYSE: JPM), a financial holding company incorporated under Delaware law in 1968, is a leading financial services firm based in the United States of America ("U.S."), with operations worldwide. JPMorgan Chase had \$3.9 trillion in assets and \$327.9 billion in stockholders' equity as of December 31, 2023. The Firm is a leader in investment banking, financial services for consumers and small businesses, commercial banking, financial transaction processing and asset management. Under the J.P. Morgan and Chase brands, the Firm serves millions of customers, predominantly in the U.S., and many of the world's most prominent corporate, institutional and government clients globally.

JPMorgan Chase's principal bank subsidiary is JPMorgan Chase Bank, National Association ("JPMorgan Chase Bank, N.A."), a national banking association with U.S. branches in 48 states and Washington, D.C. JPMorgan Chase's principal non-bank subsidiary is J.P. Morgan Securities LLC ("J.P. Morgan Securities"), a U.S. broker-dealer. The bank and non-bank subsidiaries of JPMorgan Chase operate nationally as well as through overseas branches and subsidiaries, representative offices and subsidiary foreign banks. The Firm's principal operating subsidiaries outside the U.S. are J.P. Morgan Securities plc and J.P. Morgan SE ("JPMSE"), which are subsidiaries of JPMorgan Chase Bank, N.A. and are based in the United Kingdom ("U.K.") and Germany, respectively. For management reporting purposes, the Firm's activities are organized into four major reportable business segments, as well as a Corporate segment. The Firm's consumer business is the Consumer & Community Banking ("CCB") segment. The Firm's wholesale businesses are the Corporate & Investment Bank ("CIB"), Commercial Banking ("CB"), and Asset & Wealth Management ("AWM") segments. Refer to Business Segment Results on pages 65-85, and Note 32 for a description of the Firm's business segments, and the products and services they provide to their respective client bases. On May 1, 2023, JPMorgan Chase acquired certain assets and assumed certain liabilities of First Republic Bank (the "First Republic acquisition") from the Federal Deposit Insurance Corporation ("FDIC"). All references in this Form 10-K to "excluding First Republic," "including First Republic," "associated with First Republic" or "attributable to First Republic" refer to excluding or including the relevant effects of the First Republic acquisition, as well as subsequent related business and activities, as applicable. Refer to Note 34 for additional information.

The Firm's website is www.jpmorganchase.com. JPMorgan Chase makes available on its website, free of charge, annual reports on Form 10-K, quarterly reports on Form 10-Q and current reports on Form 8-K pursuant to Section 13(a) or Section 15(d) of the Securities Exchange Act of 1934, as soon as reasonably practicable after it electronically files or furnishes such material to the U.S. Securities and Exchange Commission (the "SEC") at www.sec.gov. JPMorgan Chase makes new and important information about the Firm available on its website at https://www.jpmorganchase.com, including on the Investor Relations section of its website at https://www.jpmorganchase.com/ir. Information on the Firm's website, including documents on the website that are referenced in this Form 10-K, is not incorporated by reference into this 2023 Form 10-K or the Firm's other filings with the SEC.

# EXECUTIVE OVERVIEW

This executive overview of the MD&A highlights selected information and does not contain all of the information that is important to readers of the Firm's 2023 Form 10-K. For a complete description of the trends and uncertainties, as well as the risks and critical accounting estimates affecting the Firm, the 2023 Form 10-K should be read in its entirety.

Financial	performance	of JPMorgan	Chase
-----------	-------------	-------------	-------

Financial performance of	JEI	viorgan	ciias	C	
Year ended December 31, (in millions, except per share data and ratios)		2023		2022	Change
Selected income statement data					
Noninterest revenue	\$	68,837	\$	61,985	11%
Net interest income		89,267		66,710	34
Total net revenue		158,104		128,695	23
Total noninterest expense		87,172		76,140	14
Pre-provision profit		70,932		52,555	35
Provision for credit losses		9,320		6,389	46
Net income		49,552		37,676	32
Diluted earnings per share		16.23		12.09	34
Selected ratios and metrics					
Return on common equity		17	%	14 9	%
Return on tangible common equity		21		18	
Book value per share	\$	104.45	\$	90.29	16
Tangible book value per share		86.08		73.12	18
Capital ratios <sup>(a)(b)</sup>					
CET1 capital		15.0	%	13.2	%
Tier 1 capital		16.6		14.9	
Total capital		18.5		16.8	
Memo:					
NII excluding Markets <sup>(c)</sup>	\$	90,041	\$	62,355	44
NIR excluding Markets <sup>(c)</sup>		44,533		40,938	9
Markets <sup>(c)</sup>		27,792		28,984	(4)
Total net revenue - managed basis	\$	162,366	\$	132,277	23

As of and for the year ended December 31, 2023, the results of the Firm include the impact of First Republic. Refer to page 67 and Note 34 for additional information.

- (a) The ratios reflect the CECL capital transition provisions. Refer to Note 27 for additional information.
- (b) Reflects the Firm's ratios under the Basel III Standardized approach. Refer to Capital Risk Management on pages 91-101 for additional information.
- (c) NII and NIR refer to net interest income and noninterest revenue, respectively. Markets consists of CIB's Fixed Income Markets and Equity Markets businesses.

Comparisons noted in the sections below are for the full year of 2023 versus the full year of 2022, unless otherwise specified.

#### **Firmwide overview**

JPMorgan Chase reported net income of \$49.6 billion for 2023, up 32%, earnings per share of \$16.23, ROE of 17% and ROTCE of 21%.

• **Total net revenue** was \$158.1 billion, up 23%, reflecting:

- Net interest income ("NII") of \$89.3 billion, up 34%, driven by higher rates, the impact of First Republic, and higher revolving balances in Card Services, partially offset by lower Markets net interest income and lower average deposit balances. NII excluding Markets was \$90.0 billion, up 44%.
- Noninterest revenue ("NIR") was \$68.8 billion, up 11%, driven by the impact of First Republic, including the \$2.8 billion estimated bargain purchase gain, higher Markets noninterest revenue, and higher asset management fees, partially offset by the absence of the gain on the sale of Visa B shares in the prior year, higher net securities losses in Treasury and CIO, and lower auto operating lease income.
- Noninterest expense was \$87.2 billion, up 14%, predominantly driven by higher compensation expense, reflecting an increase in employees, primarily in technology and front office, as well as wage inflation. The increase in expense also includes the \$2.9 billion FDIC special assessment and costs associated with the First Republic acquisition.
- The **provision for credit losses** was \$9.3 billion, reflecting \$6.2 billion of net charge-offs and a net addition to the allowance for credit losses of \$3.1 billion. Net charge-offs increased \$3.3 billion, predominantly driven by Card Services, and to a lesser extent single name exposures in wholesale. The net addition to the allowance for credit losses included:
  - a net addition of \$1.3 billion in consumer, predominantly driven by CCB, reflecting \$1.4 billion in Card Services driven by loan growth, including an increase in revolving balances, partially offset by a net reduction of \$200 million in Home Lending, and
  - a net addition of \$657 million in **wholesale**, driven by net downgrade activity and a deterioration in the outlook for commercial real estate in CB.

The net addition also included \$1.2 billion to establish the allowance for First Republic loans and lending-related commitments in the second quarter of 2023.

The provision in the prior year included a \$3.5 billion net addition to the allowance for credit losses and net charge-offs of \$2.9 billion.

- The total allowance for credit losses was \$24.8 billion at December 31, 2023. The Firm had an allowance for loan losses to retained loans coverage ratio of 1.75%, compared with 1.81% in the prior year.
- The Firm's nonperforming assets totaled \$7.6 billion at December 31, 2023, up 5%, predominantly driven by wholesale nonaccrual loans, which reflected the impact of downgrades. Refer to Wholesale Credit Portfolio and Consumer Credit Portfolio on pages 120-130 and pages 114-119, respectively, for additional information.

- Firmwide **average loans** of \$1.2 trillion were up 13%, predominantly driven by higher loans in CCB and CB, primarily as a result of First Republic.
- Firmwide **average deposits** of \$2.4 trillion were down 4%, driven by
  - continued migration into higher-yielding investments in AWM, the impact of higher customer spending in CCB, continued deposit attrition in CB, and a net decline in CIB, which included actions taken to reduce certain deposits,

partially offset by

- the increase in deposits associated with First Republic, and growth related to the Firm's international consumer initiatives in Corporate.

Refer to Liquidity Risk Management on pages 102-109 for additional information.

# Selected capital and other metrics

- **CET1 capital** was \$251 billion, and the Standardized and Advanced CET1 ratios were both 15.0%.
- **SLR** was 6.1%.
- **TBVPS** grew 18%, ending 2023 at \$86.08.
- As of December 31, 2023, the Firm had eligible end-ofperiod High Quality Liquid Assets ("HQLA") of approximately \$798 billion and unencumbered marketable securities with a fair value of approximately \$649 billion, resulting in approximately \$1.4 trillion of liquidity sources. Refer to Liquidity Risk Management on pages 102-109 for additional information.

Refer to Consolidated Results of Operations and Consolidated Balance Sheets Analysis on pages 54-57 and pages 58-60, respectively, for a further discussion of the Firm's results, including the provision for credit losses; and Business Segment Results on page 67 and Note 34 for additional information on the First Republic acquisition.

Pre-provision profit, ROTCE, TCE, TBVPS, NII and NIR excluding Markets, and total net revenue on a managed basis are non-GAAP financial measures. Refer to Explanation and Reconciliation of the Firm's Use of Non-GAAP Financial Measures on pages 62-64 for a further discussion of each of these measures.

# **Business segment highlights**

Selected business metrics for each of the Firm's four lines of business ("LOB") are presented below for the full year of 2023, and include the impact of First Republic, unless otherwise specified.

CCB ROE 38%	<ul> <li>Average deposits down 3%; client investment assets up 47%, or up 25% excluding First Republic</li> <li>Average loans up 20%, or up 6% excluding First Republic; Card Services net charge-off rate of 2.45%</li> </ul>
	• Debit and credit card sales volume <sup>(a)</sup> up 8%
	• Active mobile customers <sup>(b)</sup> up 8%
CID	<ul> <li>#1 ranking for Global Investment Banking fees with 8.8% wallet share for the year</li> </ul>
CIB ROE 13%	<ul> <li>Total Markets revenue of \$27.8 billion, down 4%, with Fixed Income Markets up 1% and Equity Markets down 13%</li> </ul>
СВ	• Gross Investment Banking and Markets revenue of \$3.4 billion, up 14%
ROE 20%	• Average loans up 20%, or up 8% excluding First Republic; average deposits down 9%
AWM	• Assets under management ("AUM") of \$3.4 trillion, up 24%
ROE 31%	• Average loans up 2%, or down 2% excluding First Republic; average deposits down 17%

(a) Excludes Commercial Card.

(b) Users of all mobile platforms who have logged in within the past 90 days. As of December 31, 2023, excludes First Republic.

Refer to the Business Segment Results on pages 65-85 for a detailed discussion of results by business segment.

# Credit provided and capital raised

JPMorgan Chase continues to support consumers, businesses and communities around the globe. The Firm provided new and renewed credit and raised capital for wholesale and consumer clients during 2023, consisting of:

\$2.3 trillion	Total credit provided and capital raised (including loans and commitments)
\$239 billion	Credit for consumers
\$36 billion	Credit for U.S. small businesses
\$1.0 trillion	Credit for corporations
\$915 billion	Capital for corporate clients and non-U.S. government entities
\$47 billion	Credit and capital for nonprofit and U.S. government entities <sup>(a)</sup>

(a) Includes states, municipalities, hospitals and universities.

#### **Recent events**

- On February 6, 2024, JPMorgan Chase announced that it plans to open more than 500 new branches, renovate approximately 1,700 locations and hire 3,500 employees over the next three years.
- On January 25, 2024, JPMorgan Chase announced new responsibilities for several key executives:
- Jennifer Piepszak, formerly the Co-Chief Executive Officer ("CEO") of CCB, and Troy Rohrbaugh, formerly the Co-head of Markets and Securities Services, became Co-CEOs of the expanded Commercial & Investment Bank, which brings together the Firm's major wholesale businesses consisting of Global Investment Banking, Commercial Banking and Corporate Banking, as well as Markets, Securities Services and Global Payments.
- Marianne Lake, the former Co-CEO of CCB, became the sole CEO of that business.
- James Dimon, Chairman and CEO, and Daniel Pinto, President and Chief Operating Officer, will continue to jointly manage the company, with Mr. Pinto focusing on the execution of the Firm's LOB priorities.

As a result of these organizational changes, the Firm will be reorganizing its business segments to reflect the manner in which the segments will be managed. The reorganization of the business segments is expected to be effective in the second quarter of 2024.

 On January 16, 2024, JPMorgan Chase announced that Mark Weinberger, 62, had been elected to its Board of Directors, effective immediately. He will also serve as a member of the Board's Audit Committee. Mr. Weinberger served as the Global Chairman and Chief Executive Officer of Ernst & Young from 2013 to 2019.

#### Outlook

These current expectations are forward-looking statements within the meaning of the Private Securities Litigation Reform Act of 1995. Such forward-looking statements are based on the current beliefs and expectations of JPMorgan Chase's management, speak only as of the date of this Form 10-K, and are subject to significant risks and uncertainties. Refer to Forward-Looking Statements on page 161 and Part I, Item 1A, Risk Factors section on pages 9-33 of this Form 10-K for a further discussion of certain of those risks and uncertainties and the other factors that could cause JPMorgan Chase's actual results to differ materially because of those risks and uncertainties. There is no assurance that actual results in 2024 will be in line with the outlook information set forth below, and the Firm does not undertake to update any forward-looking statements.

JPMorgan Chase's current outlook for full-year 2024 should be viewed against the backdrop of the global and U.S. economies, financial markets activity, the geopolitical environment, the competitive environment, client and customer activity levels, and regulatory and legislative developments in the U.S. and other countries where the Firm does business. Each of these factors will affect the performance of the Firm. The Firm will continue to make appropriate adjustments to its businesses and operations in response to ongoing developments in the business, economic, regulatory and legal environments in which it operates.

#### Full-year 2024

- Management expects net interest income to be approximately \$90 billion, market dependent.
- Management expects net interest income excluding Markets to be approximately \$88 billion, market dependent.
- Management expects adjusted expense to be approximately \$90 billion, market dependent.
- Management expects the net charge-off rate in Card Services to be less than 3.50%.

Net interest income excluding Markets and adjusted expense are non-GAAP financial measures. Refer to Explanation and Reconciliation of the Firm's Use of Non-GAAP Financial Measures on pages 62-64.

# **Business Developments**

### **First Republic acquisition**

On May 1, 2023, JPMorgan Chase acquired certain assets and assumed certain liabilities of First Republic Bank (the "First Republic acquisition") from the Federal Deposit Insurance Corporation ("FDIC"), as receiver.

JPMorgan Chase's Consolidated Financial Statements as of and for the period ended December 31, 2023 reflect the impact of First Republic. Where meaningful to the disclosure, the impact of the First Republic acquisition, as well as subsequent related business and activities, are disclosed in various sections of this Form 10-K. The Firm continues to convert certain operations, and to integrate clients, products and services, associated with the First Republic acquisition to align with the Firm's businesses and operations.

Refer to Note 34 and page 67 for additional information related to First Republic.

#### Interbank Offered Rate ("IBOR") transition

The publication of the remaining principal tenors of U.S. dollar LIBOR (i.e., overnight, one-month, three-month, sixmonth and 12-month LIBOR) ceased on June 30, 2023 ("LIBOR Cessation"). The one-month, three-month and sixmonth tenors of U.S. dollar LIBOR will continue to be published on a "synthetic" basis, which will allow market participants to use such rates for certain legacy LIBORlinked contracts through September 30, 2024.

As part of the Firm's overall transition efforts which culminated in the second quarter of 2023, the Firm successfully completed the conversion of predominantly all of its remaining cleared derivatives contracts linked to U.S. dollar LIBOR to the Secured Overnight Financing Rate ("SOFR") as part of initiatives by the principal central counterparties ("CCPs") to convert cleared derivatives prior to LIBOR Cessation. Nearly all of the Firm's other U.S. dollar LIBOR-linked products that remained outstanding at LIBOR Cessation have been remediated through contractual fallback provisions or through the framework provided by the Adjustable Interest Rate (LIBOR) Act ("LIBOR Act"). The Firm expects that the limited number of contracts remaining that reference "synthetic" U.S. dollar LIBOR will be remediated by September 30, 2024.

# CONSOLIDATED RESULTS OF OPERATIONS

This section provides a comparative discussion of JPMorgan Chase's Consolidated Results of Operations on a reported basis for the two-year period ended December 31, 2023, unless otherwise specified. Refer to Consolidated Results of Operations on pages 51-54 of the Firm's Annual Report on Form 10-K for the year ended December 31, 2022 (the "2022 Form 10-K") for a discussion of the 2022 versus 2021 results. Factors that relate primarily to a single business segment are discussed in more detail within that business segment's results. Refer to pages 155-158 for a discussion of the Critical Accounting Estimates Used by the Firm that affect the Consolidated Results of Operations.

### Revenue

Year ended December 31, (in millions)	2023		2022	2021
Investment banking fees	\$ 6,519		\$ 6,686	\$ 13,216
Principal transactions	24,460		19,912	16,304
Lending- and deposit-related fees	7,413		7,098	7,032
Asset management fees	15,220		14,096	14,405
Commissions and other fees	6,836		6,581	6,624
Investment securities losses	(3,180)		(2,380)	(345)
Mortgage fees and related income	1,176		1,250	2,170
Card income	4,784		4,420	5,102
Other income <sup>(a)</sup>	5,609	(b)	4,322	4,830
Noninterest revenue	68,837		61,985	69,338
Net interest income	89,267		66,710	52,311
Total net revenue	\$ 158,104		\$ 128,695	\$ 121,649

(a) Included operating lease income of \$2.8 billion, \$3.7 billion and \$4.9 billion for the years ended December 31, 2023, 2022 and 2021, respectively. Also includes losses on tax-oriented investments. Refer to Note 6 for additional information.

(b) Included the estimated bargain purchase gain of \$2.8 billion for the year ended December 31, 2023, in Corporate associated with the First Republic acquisition. Refer to Business Segment Results on page 67, and Notes 6 and 34 for additional information.

# 2023 compared with 2022

**Investment banking fees** decreased, reflecting in CIB:

- lower advisory fees due to a lower number of completed transactions, reflecting the lower level of announced deals in the current and the prior year amid a challenging environment, and
- lower debt underwriting fees as challenging market conditions, primarily in the first half of the year, resulted in lower issuance activity across leveraged loans, investment-grade loans and high-grade bonds. This was largely offset by higher issuance activity in high-yield bonds driven by higher industry-wide issuance,

# partially offset by

 higher equity underwriting fees driven by a higher level of follow-on offerings due to lower equity market volatility and a higher level of convertible securities offerings, which benefited from higher rates, partially offset by lower activity in private placements amid a challenging environment.

Refer to CIB segment results on pages 72-77 and Note 6 for additional information.

Principal transactions revenue increased, reflecting in CIB:

- higher Equity Markets principal transactions revenue in Prime Finance and Equity Derivatives,
- higher Fixed Income Markets principal transactions revenue in Securitized Products and Fixed Income

Financing, largely offset by lower revenue in Rates and Currencies & Emerging Markets;

- the net increase in Markets principal transactions revenue was more than offset by a decline in Markets net interest income, primarily due to higher funding costs; and
- losses of \$280 million in Credit Adjustments & Other compared with \$836 million in the prior year.

The prior year included net markdowns on held-for-sale positions, primarily unfunded commitments, in the bridge financing portfolio in CIB and CB.

The increase in principal transactions revenue also included the impact of higher short-term cash deployment activities in Treasury and CIO, reflective of the current interest rate environment.

Principal transactions revenue in CIB generally has offsets across other revenue lines, including net interest income. The Firm assesses the performance of its Markets business on a total net revenue basis.

Refer to CIB and Corporate segment results on pages 72-77 and pages 84-85, respectively, and Note 6 for additional information.

Lending- and deposit-related fees increased, reflecting:

 higher lending-related revenue driven by the amortization of the purchase discount on certain acquired lending-related commitments associated with First Republic, primarily in AWM and CB,

predominantly offset by

• lower deposit-related fees in CB and CIB driven by the higher level of client credits that reduce such fees.

Refer to CIB, CB and AWM segment results on pages 72-77, pages 78-80 and pages 81-83, respectively, and Note 6 for additional information.

Asset management fees increased driven by strong net inflows and the removal of most money market fund fee waivers in the prior year in AWM, and in CCB the impact of First Republic, as well as higher average market levels and strong net inflows. Refer to CCB and AWM segment results on pages 68-71 and pages 81-83, respectively, and Note 6 for additional information. **Commissions and other fees** increased due to higher commissions on annuity sales and travel-related services in CCB. Refer to CCB segment results on pages 68-71 and Note 6 for additional information.

**Investment securities losses** reflected higher net losses on higher sales of U.S. Treasuries and U.S. GSE and government agency MBS, associated with repositioning the investment securities portfolio in both periods in Treasury and CIO. Refer to Corporate segment results on pages 84-85 and Note 10 for additional information.

Mortgage fees and related income: refer to CCB segment results on pages 68-71, Note 6 and 15 for further information.

**Card income** increased in CIB and CB, reflecting growth in merchant processing volume and Commercial Card transactions in J.P. Morgan Payments; and in CCB, driven by higher net interchange income on increased debit and credit card sales volume. Refer to Business Segment Results, CCB, CIB and CB segment results on pages 65-85, pages 68-71, pages 72-77 and pages 78-80, respectively, and Note 6 for further information.

Other income increased, reflecting:

- the \$2.8 billion estimated bargain purchase gain in Corporate associated with the First Republic acquisition,
- the impact of net investment hedges in Treasury and CIO, and
- a gain of \$339 million recognized in the first quarter of 2023 in AWM on the original minority interest in China International Fund Management ("CIFM") upon the Firm's acquisition of the remaining 51% interest in the entity,

partially offset by

- lower auto operating lease income in CCB due to a decline in volume,
- lower net gains related to certain other Corporate investments, and
- the net impact of equity investments in CIB, including impairment losses in the second half of 2023,

The prior year included:

- a gain of \$914 million on the sale of Visa B shares and proceeds from an insurance settlement in Corporate, and
- a gain on an equity-method investment received in partial satisfaction of a loan in CB.

Refer to Business Segment Results on page 67 and Note 34 for additional information on the First Republic acquisition; Note 5 for additional information on net investment hedges; and Note 6 for further information.

**Net interest income** increased driven by higher rates, the impact of First Republic, and higher revolving balances in Card Services, partially offset by lower Markets net interest income and lower average deposit balances.

The Firm's average interest-earning assets were \$3.3 trillion, down \$23 billion, and the yield was 5.14%, up 236 basis points ("bps"). The net yield on these assets, on an FTE basis, was 2.70%, an increase of 70 bps. The net yield excluding Markets was 3.85%, up 125 bps.

Refer to the Consolidated average balance sheets, interest and rates schedule on pages 310-314 for further information. Net yield excluding Markets is a non-GAAP financial measure. Refer to Explanation and Reconciliation of the Firm's Use of Non-GAAP Financial Measures on pages 62-64 for a further discussion of Net yield excluding Markets.

#### **Provision for credit losses**

Year ended December 31,			
(in millions)	2023	2022	2021
Consumer, excluding credit card	\$ 935	\$ 506	\$ (1,933)
Credit card	6,048	3,353	(4,838)
Total consumer	6,983	3,859	(6,771)
Wholesale	2,299	2,476	(2,449)
Investment securities	38	54	(36)
Total provision for credit losses	\$ 9,320	\$ 6,389	\$ (9,256)

#### 2023 compared with 2022

The **provision for credit losses** was \$9.3 billion, reflecting \$6.2 billion of net charge-offs and a net addition of \$3.1 billion to the allowance for credit losses.

Net charge-offs increased \$3.3 billion, consisting of \$2.6 billion in consumer, predominantly driven by Card Services, as the portfolio continued to normalize to pre-pandemic levels, and \$698 million in wholesale.

The net addition to the allowance for credit losses included \$1.9 billion, consisting of:

- \$1.3 billion in **consumer**, predominantly driven by CCB, reflecting a \$1.4 billion net addition in Card Services, partially offset by a net reduction of \$200 million in Home Lending. The net addition in Card Services was driven by loan growth, including an increase in revolving balances, partially offset by reduced borrower uncertainty. The net reduction in Home Lending was driven by improvements in the outlook for home prices; and
- \$657 million in wholesale, driven by net downgrade activity and the net effect of changes in the Firm's weighted average macroeconomic outlook, including a deterioration in the outlook for commercial real estate in CB, partially offset by the impact of changes in the loan and lending-related commitment portfolios.

The net addition also included \$1.2 billion to establish the allowance for the First Republic loans and lending-related commitments in the second quarter of 2023.

The provision in the prior year included a \$3.5 billion net addition to the allowance for credit losses, consisting of \$2.3 billion in wholesale and \$1.2 billion in consumer, driven by loan growth and deterioration in the Firm's macroeconomic outlook, partially offset by a reduction in the allowance related to a decrease in uncertainty associated with borrower behavior as the effects of the pandemic gradually receded, and net charge-offs of \$2.9 billion.

Refer to the segment discussions of CCB on pages 68-71, CIB on pages 72-77, CB on pages 78-80, AWM on pages 81-83, the Allowance for Credit Losses on pages 131-133, and Notes 1, 10 and 13 for further discussion of the credit portfolio and the allowance for credit losses.

#### Noninterest expense

Year ended December 31,			
(in millions)	2023	2022	2021
Compensation expense	\$ 46,465	\$ 41,636	\$ 38,567
Noncompensation expense:			
Occupancy	4,590	4,696	4,516
Technology, communications and equipment <sup>(a)</sup>	9,246	9,358	9,941
Professional and outside services	10,235	10,174	9,814
Marketing	4,591	3,911	3,036
Other <sup>(b)</sup>	12,045	6,365	5,469
Total noncompensation expense <sup>(c)</sup>	40,707	34,504	32,776
Total noninterest expense	\$ 87,172	\$ 76,140	\$ 71,343

(a) Includes depreciation expense associated with auto operating lease assets.

- (b) Included Firmwide legal expense of \$1.4 billion, \$266 million and \$426 million, as well as FDIC-related expense of \$4.2 billion, \$860 million and \$730 million for the years ended December 31, 2023, 2022 and 2021, respectively. Refer to Note 6 for additional information.
- (c) Reflected the impact of First Republic of \$1.5 billion, which included expenses recorded in the second quarter of 2023 with respect to individuals associated with First Republic who did not become employees of the Firm until July 2, 2023. Refer to Business Segment Results on page 67 for additional information.

# 2023 compared with 2022

**Compensation expense** increased driven by:

- an increase in employees, primarily in technology and front office, as well as wage inflation,
- the impact of First Republic in the second half of 2023, predominantly in CCB and Corporate, and
- higher volume- and revenue-related compensation predominantly in AWM and CCB.

Noncompensation expense increased as a result of:

- higher FDIC-related expense, which included the \$2.9 billion special assessment recognized in Corporate,
- the impact of First Republic in Corporate and CCB,
- higher legal expense in CIB, Corporate and CCB,
- higher investments in the business, including marketing and technology, and
- higher other expenses, including higher indirect tax expense in CIB, and higher travel and entertainment expense across the segments,

partially offset by

· lower depreciation expense on lower auto lease assets.

Refer to Business Segment Results on page 67 and Note 34 for additional information on the First Republic acquisition; Note 6 for further information;

#### Income tax expense

Year ended December 31, (in millions, except rate)	2023	2022	2021
Income before income tax expense	\$ 61,612	\$46,166	\$ 59,562
Income tax expense	12,060	8,490	11,228
Effective tax rate	19.6 %	18.4 %	18.9 %

# 2023 compared with 2022

The effective tax rate increased predominantly driven by:

- the higher level of pre-tax income and changes in the mix of income and expenses subject to U.S. federal, state and local taxes,
- · lower benefits associated with tax audit settlements, and
- · vesting of employee stock based awards,

#### largely offset by

- the impact of the income tax expense associated with the First Republic acquisition that was reflected in the estimated bargain purchase gain, which resulted in a reduction in the Firm's effective tax rate, and
- an income tax benefit related to the finalization of certain income tax regulations.

Refer to Note 25 for further information.

# Consolidated balance sheets analysis

The following is a discussion of the significant changes between December 31, 2023 and 2022. Refer to pages 155-158 for a discussion of the Critical Accounting Estimates Used by the Firm that affect the Consolidated Balance Sheets.

### Selected Consolidated balance sheets data

December 31, (in millions)	2023	2022	Change
Assets			
Cash and due from banks	\$ 29,066	\$ 27,697	5 %
Deposits with banks	595,085	539,537	10
Federal funds sold and securities purchased under resale agreements	276,152	315,592	(12)
Securities borrowed	200,436	185,369	8
Trading assets	540,607	453,799	19
Available-for-sale securities	201,704	205,857	(2)
Held-to-maturity securities	369,848	425,305	(13)
Investment securities, net of allowance for credit losses	571,552	631,162	(9)
Loans	1,323,706	1,135,647	17
Allowance for loan losses	(22,420)	(19,726)	14
Loans, net of allowance for loan losses	1,301,286	1,115,921	17
Accrued interest and accounts receivable	107,363	125,189	(14)
Premises and equipment	30,157	27,734	9
Goodwill, MSRs and other intangible assets	64,381	60,859	6
Other assets	159,308	182,884	(13)
Total assets	\$ 3,875,393	\$ 3,665,743	6 %

# Cash and due from banks and deposits with banks

increased reflecting the higher level of excess cash placed with the Federal Reserve Banks. The Firm's excess cash primarily resulted from:

- the net issuance of long-term debt, and
- the impact of maturities and paydowns of investment securities in Treasury and CIO,

# partially offset by

• the impacts associated with the First Republic acquisition in the first half of 2023.

Federal funds sold and securities purchased under resale agreements decreased, reflecting a reduction in clientdriven market-making activities, partially offset by higher cash deployment in Treasury and CIO.

**Securities borrowed** increased driven by Markets, reflecting a higher demand for securities to cover short positions and client-driven activities.

Refer to Note 11 for additional information on securities purchased under resale agreements and securities borrowed.

**Trading assets** increased, reflecting in Markets higher debt and equity instruments on client-driven market-making activities, partially offset by lower derivative receivables, primarily as a result of market movements. Refer to Notes 2 and 5 for additional information.

Investment securities decreased due to:

 lower available-for-sale ("AFS") securities driven by maturities and paydowns, predominantly offset by the impact of First Republic, net purchases, and the transfer of securities from held-to-maturity ("HTM") in the first quarter of 2023, and

• lower HTM securities driven by maturities and paydowns, and the transfer of securities to AFS.

Refer to Corporate segment results on pages 84-85, Investment Portfolio Risk Management on page 134 and Notes 2 and 10 for additional information on investment securities.

Loans increased, reflecting:

- \$146 billion of loans associated with First Republic,
- growth in new accounts in Card Services, as well as higher revolving balances, which continued to normalize to prepandemic levels, and
- growth in Auto loans due to net originations.

The allowance for loan losses increased, reflecting:

- a net addition to the allowance for loan losses of \$2.2 billion, consisting of:
  - \$1.3 billion in **consumer**, predominantly driven by CCB, reflecting \$1.4 billion in Card Services driven by loan growth, including an increase in revolving balances, partially offset by a net reduction of \$176 million in Home Lending, and
  - \$930 million in **wholesale**, driven by net downgrade activity and the net effect of changes in the Firm's weighted average macroeconomic outlook, and
- \$1.1 billion to establish the allowance for the First Republic loans in the second quarter of 2023.

The allowance for loan losses also reflected a reduction of \$587 million, on January 1, 2023, as a result of the adoption of the Financial Instruments - Credit Losses: Troubled Debt Restructurings accounting guidance. References in this Form 10-K to "changes to the TDR accounting guidance" pertain to the Firm's adoption of this guidance.

There was also a \$408 million net reduction in the allowance for lending-related commitments recognized in other liabilities on the Consolidated balance sheets.

Refer to Consolidated Results of Operations and Credit and Investment Risk Management on pages 54-57 and pages 111-134, respectively, and Notes 2, 3, 12 and 13 for additional information on loans and the total allowance for credit losses; and Business Segment Results on page 67 and Note 34 for additional information on the First Republic acquisition.

Accrued interest and accounts receivable decreased due to lower client receivables related to client-driven activities in Markets. **Premises and equipment** increased as a result of the construction-in-process associated with the Firm's headquarters, the First Republic acquisition, largely lease right-of-use assets, and higher capitalized software. Refer to Note 16 and 18 for additional information.

Goodwill, MSRs and other intangibles increased predominantly due to:

- other intangibles and goodwill related to the acquisition of the remaining 51% interest in CIFM,
- core deposit intangibles associated with the First Republic acquisition, and
- higher MSRs as a result of net additions primarily from purchases, and the impact of higher interest rates, partially offset by the realization of expected cash flows.

Refer to Note 15 and 34 for additional information.

**Other assets** decreased reflecting the impact of the change in the type of collateral placed with CCPs from cash to securities.

### Selected Consolidated balance sheets data

December 31, (in millions)	2023	2022	Change
Liabilities			
Deposits	\$ 2,400,688	\$ 2,340,179	3
Federal funds purchased and securities loaned or sold under repurchase agreements	216,535	202,613	7
Short-term borrowings	44,712	44,027	2
Trading liabilities	180,428	177,976	1
Accounts payable and other liabilities	290,307	300,141	(3)
Beneficial interests issued by consolidated variable interest entities ("VIEs")	23,020	12,610	83
Long-term debt	391,825	295,865	32
Total liabilities	3,547,515	3,373,411	5
Stockholders' equity	327,878	292,332	12
Total liabilities and stockholders' equity	\$ 3,875,393	\$ 3,665,743	6 %

Deposits increased, reflecting the net impact of:

- higher balances in CIB due to net issuances of structured notes as a result of client demand, as well as deposit inflows from client-driven activities in Payments and Securities Services, partially offset by deposit attrition, including actions taken to reduce certain deposits,
- growth in Corporate related to the Firm's international consumer initiatives,
- lower balances in CCB reflecting higher customer spending,
- a decline in AWM due to continued migration into higheryielding investments driven by the higher interest rate environment, predominantly offset by growth from new and existing customers as a result of new product offerings, and
- a decrease in CB due to continued deposit attrition as clients seek higher-yielding investments, predominantly offset by the retention of inflows associated with disruptions in the market in the first quarter of 2023.

The net increase also included \$61 billion of deposits associated with First Republic, primarily reflected in CCB, AWM and CB.

**Federal funds purchased and securities loaned or sold under repurchase agreements** increased, reflecting the impact of a lower level of netting on reduced repurchase activity.

Refer to Liquidity Risk Management on pages 102–109 for additional information on deposits, federal funds purchased and securities loaned or sold under repurchase agreements, and **short-term borrowings**; Notes 2 and 17 for deposits and Note 11 for federal funds purchased and securities loaned or sold under repurchase agreements; Business Segment Results on page 67 and Note 34 for additional information on the First Republic acquisition.

**Trading liabilities** increased due to client-driven marketmaking activities in Fixed Income Markets, which resulted in higher levels of short positions in debt instruments, partially offset by lower derivative payables primarily as a result of market movements. Refer to Notes 2 and 5 for additional information.

Accounts payable and other liabilities decreased primarily due to lower client payables related to client-driven activities in Markets, partially offset by higher accounts payable and accrued liabilities, including the \$2.9 billion payable related to the FDIC special assessment. Refer to Note 19 for additional information. Beneficial interests issued by consolidated VIEs increased

in CIB primarily driven by higher levels of Firmadministered multi-seller conduit commercial paper held by third parties, reflecting changes in the Firm's short-term liquidity management. Refer to Liquidity Risk Management on pages 102-109; and Notes 14 and 28 for additional information on Firm-sponsored VIEs and loan securitization trusts.

**Long-term debt** increased, reflecting the impact of First Republic, which included the Purchase Money Note issued to the FDIC and additional FHLB advances, as well as net issuance consistent with the Firm's long-term funding plans. The increase was also attributable to net issuances of structured notes in Markets due to client demand and an increase in fair value. Refer to Liquidity Risk Management on pages 102–109 and Note 34 for additional information on the First Republic acquisition.

**Stockholders' equity:** refer to Consolidated Statements of changes in stockholders' equity on page 169, Capital Actions on page 99, and Note 24 for additional information.

# Consolidated cash flows analysis

The following is a discussion of cash flow activities during the years ended December 31, 2023 and 2022. Refer to Consolidated cash flows analysis on page 57 of the Firm's 2022 Form 10-K for a discussion of the 2021 activities.

	Year ended December 31,								
(in millions)		2023	2022	2021					
Net cash provided by/(used in)									
Operating activities	\$	12,974	\$ 107,119	\$ 78,084					
Investing activities		67,643	(137,819)	(129,344)					
Financing activities		(25,571)	(126,257)	275,993					
Effect of exchange rate changes on cash		1,871	(16,643)	(11,508)					
Net increase/(decrease) in cash and due from banks and deposits with banks	\$	56,917	\$(173,600)	\$ 213,225					

# **Operating activities**

JPMorgan Chase's operating assets and liabilities primarily support the Firm's lending and capital markets activities. These assets and liabilities can vary significantly in the normal course of business due to the amount and timing of cash flows, which are affected by client-driven and risk management activities and market conditions. The Firm believes that cash flows from operations, available cash and other liquidity sources, and its capacity to generate cash through secured and unsecured sources, are sufficient to meet its operating liquidity needs.

- In 2023, cash provided primarily reflected net income, lower other assets, and accrued interest and accounts receivable, predominantly offset by higher trading assets, lower accounts payable and other liabilities, and higher securities borrowed.
- In 2022, cash provided resulted from higher accounts payable and other liabilities, lower securities borrowed, and net proceeds from sales, securitizations, and paydowns of loans held-for-sale, partially offset by higher trading assets.

### **Investing activities**

The Firm's investing activities predominantly include originating held-for-investment loans, investing in the investment securities portfolio and other short-term instruments.

- In 2023, cash provided resulted from net proceeds from investment securities, proceeds from sales and securitizations of loans held-for-investment and lower securities purchased under resale agreements, largely offset by net originations of loans and net cash used in the First Republic Bank acquisition.
- In 2022, cash used resulted from net originations of loans and higher securities purchased under resale agreements, partially offset by net proceeds from investment securities.

# **Financing activities**

The Firm's financing activities include acquiring customer deposits and issuing long-term debt and preferred stock.

- In 2023, cash used reflected lower deposits, which included the impact of the repayment of the deposits provided to First Republic Bank by the consortium of large U.S. banks that the Firm assumed as part of the First Republic acquisition, partially offset by higher securities loaned under repurchase agreements and net proceeds from long- and short-term borrowings.
- In 2022, cash used reflected lower deposits, partially offset by net proceeds from long- and short-term borrowings.
- For both periods, cash was used for repurchases of common stock and cash dividends on common and preferred stock.

\* \* \*

Refer to Consolidated Balance Sheets Analysis on pages 58-60, Capital Risk Management on pages 91-101, and Liquidity Risk Management on pages 102-109, and the Consolidated Statements of Cash Flows on page 170 for a further discussion of the activities affecting the Firm's cash flows.

# Non-GAAP financial measures

The Firm prepares its Consolidated Financial Statements in accordance with U.S. GAAP; these financial statements appear on pages 166-170. That presentation, which is referred to as "reported" basis, provides the reader with an understanding of the Firm's results that can be tracked consistently from year-to-year and enables a comparison of the Firm's performance with the U.S. GAAP financial statements of other companies.

In addition to analyzing the Firm's results on a reported basis, management reviews Firmwide results, including the overhead ratio, on a "managed" basis; these Firmwide managed basis results are non-GAAP financial measures. The Firm also reviews the results of the LOBs on a managed basis. The Firm's definition of managed basis starts, in each case, with the reported U.S. GAAP results and includes certain reclassifications to present total net revenue for the Firm (and each of the reportable business segments) on an FTE basis. Accordingly, revenue from investments that receive tax credits and tax-exempt securities is presented in the managed results on a basis comparable to taxable investments and securities. These financial measures allow management to assess the comparability of revenue from year-to-year arising from both taxable and tax-exempt sources. The corresponding income tax impact related to tax-exempt items is recorded within income tax expense. These adjustments have no impact on net income as reported by the Firm as a whole or by the LOBs.

Management also uses certain non-GAAP financial measures at the Firm and business-segment level because these other non-GAAP financial measures provide information to investors about the underlying operational performance and trends of the Firm or of the particular business segment, as the case may be, and therefore facilitate a comparison of the Firm or the business segment with the performance of its relevant competitors. Refer to Business Segment Results on pages 65–85 for additional information on these non-GAAP measures. Non-GAAP financial measures used by the Firm may not be comparable to similarly named non-GAAP financial measures used by other companies.

The following summary table	provides a reconciliation fr	om the Firm's reported U.S.	GAAP results to managed basis.
The following summary table	provides a reconciliation in	on the ranning reported d.g.	and results to managed basis.

		2023			20	)22		2021			
Year ended December 31, (in millions, except ratios)	Reported	Fully taxable- equivalent adjustments <sup>(a)</sup>	Managed basis	Reported	equiv	axable- valent ments <sup>(a)</sup>	Managed basis	Reported	Fully taxable- equivalent adjustments <sup>(a)</sup>	Managed basis	
Other income	\$ 5,609	\$ 3,782	\$ 9,391	\$ 4,322	\$	3,148	\$ 7,470	\$ 4,830	\$ 3,225	\$ 8,055	
Total noninterest revenue	68,837	3,782	72,619	61,985		3,148	65,133	69,338	3,225	72,563	
Net interest income	89,267	480	89,747	66,710		434	67,144	52,311	430	52,741	
Total net revenue	158,104	4,262	162,366	128,695		3,582	132,277	121,649	3,655	125,304	
Total noninterest expense	87,172	NA	87,172	76,140		NA	76,140	71,343	NA	71,343	
Pre-provision profit	70,932	4,262	75,194	52,555		3,582	56,137	50,306	3,655	53,961	
Provision for credit losses	9,320	NA	9,320	6,389		NA	6,389	(9,256)	NA	(9,256)	
Income before income tax expense	61,612	4,262	65,874	46,166		3,582	49,748	59,562	3,655	63,217	
Income tax expense	12,060	4,262	16,322	8,490		3,582	12,072	11,228	3,655	14,883	
Net income	\$49,552	NA	\$49,552	\$37,676		NA	\$37,676	\$48,334	NA	\$48,334	
Overhead ratio	55 %	NM	54 %	59 %		NM	58 %	59 %	NM	57 %	

(a) Predominantly recognized in CIB, CB and Corporate.

# Net interest income, net yield, and noninterest revenue excluding Markets

In addition to reviewing net interest income, net yield, and noninterest revenue on a managed basis, management also reviews these metrics excluding Markets, as shown below. Markets consists of CIB's Fixed Income Markets and Equity Markets. These metrics, which exclude Markets, are non-GAAP financial measures. Management reviews these metrics to assess the performance of the Firm's lending, investing (including asset-liability management) and deposit-raising activities, apart from any volatility associated with Markets activities. In addition, management also assesses Markets business performance on a total revenue basis as offsets may occur across revenue lines. Management believes that these measures provide investors and analysts with alternative measures to analyze the revenue trends of the Firm.

Year ended December 31, (in millions, except rates)		2023		2022	2021
Net interest income - reported	\$	89,267	\$	66,710	\$ 52,311
Fully taxable-equivalent adjustments		480		434	430
Net interest income - managed basis <sup>(a)</sup>	\$	89,747	\$	67,144	\$ 52,741
Less: Markets net interest income <sup>(b)</sup>		(294)		4,789	8,243
Net interest income excluding Markets <sup>(a)</sup>	\$	90,041	\$	62,355	\$ 44,498
Average interest-earning assets	\$3	,325,708	\$3	8,349,079	\$ 3,215,942
Less: Average Markets interest-earning assets <sup>(b)</sup>		985,777		953,195	888,238
Average interest-earning assets excluding Markets	\$2	,339,931	\$2	2,395,884	\$ 2,327,704
Net yield on average interest-earning assets - managed basis		2.70 %		2.00 %	1.64 %
Net yield on average Markets interest-earning assets <sup>(b)</sup>		(0.03)		0.50	0.93
Net yield on average interest-earning assets excluding Markets		3.85 %		2.60 %	1.91 %
Noninterest revenue - reported	\$	68,837	\$	61,985	\$ 69,338
Fully taxable-equivalent adjustments		3,782		3,148	3,225
Noninterest revenue - managed basis	\$	72,619	\$	65,133	\$ 72,563
Less: Markets noninterest revenue <sup>(b)</sup>		28,086		24,195	19,151
Noninterest revenue excluding Markets	\$	44,533	\$	40,938	\$ 53,412
Memo: Total Markets net revenue <sup>(b)</sup>	\$	27,792	\$	28,984	\$ 27,394

(a) Interest includes the effect of related hedges. Taxable-equivalent amounts are used where applicable.

(b) Refer to pages 75-76 for further information on Markets.

#### Calculation of certain U.S. GAAP and non-GAAP financial measures

Certain U.S. GAAP and non-GAAP financial measures are calculated as follows:

Book value per share ("BVPS") Common stockholders' equity at period-end / Common shares at period-end

Overhead ratio Total noninterest expense / Total net revenue ROA Reported net income / Total average assets ROE Net income\* / Average common stockholders' equity ROTCE Net income\* / Average tangible common equity TBVPS Tangible common equity at period-end / Common shares at period-end \* Represents net income applicable to common equity

In addition, the Firm reviews other non-GAAP measures such as:

- Adjusted expense, which represents noninterest expense excluding Firmwide legal expense, and
- Pre-provision profit, which represents total net revenue less total noninterest expense.

Management believes that these measures help investors understand the effect of these items on reported results and provide an alternative presentation of the Firm's performance.

The Firm also reviews the allowance for loan losses to period-end loans retained excluding trade finance and conduits, a non-GAAP financial measure, to provide a more meaningful assessment of CIB's allowance coverage ratio.

# TCE, ROTCE and TBVPS

TCE, ROTCE and TBVPS are each non-GAAP financial measures. TCE represents the Firm's common stockholders' equity (i.e., total stockholders' equity less preferred stock) less goodwill and identifiable intangible assets (other than MSRs), net of related deferred tax liabilities. ROTCE measures the Firm's net income applicable to common equity as a percentage of average TCE. TBVPS represents the Firm's TCE at period-end divided by common shares at period-end. TCE, ROTCE and TBVPS are utilized by the Firm, as well as investors and analysts, in assessing the Firm's use of equity.

The following summary table provides a reconciliation from the Firm's common stockholders' equity to TCE.

		Period-	end	Average				
		Dec 31,	Yea	Year ended December 31,				
(in millions, except per share and ratio data)		Dec 31, 2023	2022	2023	2022	2021		
Common stockholders' equity	\$	300,474 \$	264,928	\$ 282,056	\$ 253,068	\$ 250,968		
Less: Goodwill		52,634	51,662	52,258	50,952	49,584		
Less: Other intangible assets		3,225	1,224	2,572	1,112	876		
Add: Certain deferred tax liabilities <sup>(a)</sup>		2,996	2,510	2,883	2,505	2,474		
Tangible common equity	\$	247,611 \$	214,552	\$ 230,109	\$ 203,509	\$ 202,982		
Return on tangible common equity		NA	NA	21 %	6 18 %	6 23 %		
Tangible book value per share	\$	86.08 \$	73.12	NA	NA	NA		

(a) Represents deferred tax liabilities related to tax-deductible goodwill and to identifiable intangibles created in nontaxable transactions, which are netted against goodwill and other intangibles when calculating TCE.

# **BUSINESS SEGMENT RESULTS**

The Firm is managed on an LOB basis. There are four major reportable business segments – Consumer & Community Banking, Corporate & Investment Bank, Commercial Banking and Asset & Wealth Management. In addition, there is a Corporate segment.

The business segments are determined based on the products and services provided, or the type of customer served, and they reflect the manner in which financial information is evaluated by the Firm's Operating Committee. Segment results are presented on a managed basis. Refer to Explanation and Reconciliation of the Firm's use of Non-GAAP Financial Measures, on pages 62-64 for a definition of managed basis.

	JPMorgan Chase <sup>(a)</sup>												
Cor	nsumer Businesse	25	Wholesale Businesses										
Consum	er & Community Ba	anking	Corporato & Investment Bank		Commercial Banking	Asset & Wealth Management							
Banking & Wealth Management • Consumer Banking • J.P. Morgan Wealth Management • Business Banking	Home Lending - Home Lending Production - Home Lending Servicing - Real Estate Portfolios	Card Services & Auto • Card Services • Auto	Banking • Investment Banking • Payments • Lending	Markets & Securities Services  • Fixed Income Markets • Equity Markets • Securities Services • Credit Adjustments & Other	<ul> <li>Middle Market Banking</li> <li>Corporate Client Banking</li> <li>Commercial Real Estate Banking</li> </ul>	<ul> <li>Asset Management</li> <li>Global Private Bank</li> </ul>							

(a) As a result of the organizational changes that were announced on January 25, 2024, the Firm will be reorganizing its business segments to reflect the manner in which the segments will be managed. The reorganization of the business segments is expected to be effective in the second quarter of 2024. Refer to Recent events on page 52 for additional information.

### Description of business segment reporting methodology

Results of the business segments are intended to present each segment as if it were a stand-alone business. The management reporting process that derives business segment results includes the allocation of certain income and expense items. The Firm periodically assesses the assumptions, methodologies and reporting classifications used for segment reporting, and therefore further refinements may be implemented in future periods. The Firm also assesses the level of capital required for each LOB on at least an annual basis. The Firm's LOBs also provide various business metrics which are utilized by the Firm and its investors and analysts in assessing performance.

#### Revenue sharing

When business segments join efforts to sell products and services to the Firm's clients and customers, the participating business segments may agree to share revenue from those transactions. Revenue is generally recognized in the segment responsible for the related product or service, with allocations to the other segment(s) involved in the transaction. The segment results reflect these revenue-sharing agreements.

#### Expense allocation

Where business segments use services provided by corporate support units, or another business segment, the costs of those services are allocated to the respective business segments. The expense is generally allocated based on the actual cost and use of services provided. In contrast, certain costs and investments related to corporate support units, technology and operations that are not currently utilized by any LOB are not allocated to the business segments and are retained in Corporate. Expense retained in Corporate generally includes costs that would not be incurred if the segments were stand-alone businesses, and other items not solely aligned with a particular business segment.

#### Funds transfer pricing

Funds transfer pricing ("FTP") is the process by which the Firm allocates interest income and expense to the LOBs and Other Corporate and transfers the primary interest rate risk and liquidity risk to Treasury and CIO.

The funds transfer pricing process considers the interest rate and liquidity risk characteristics of assets and liabilities and off-balance sheet products. Periodically, the methodology and assumptions utilized in the FTP process are adjusted to reflect economic conditions and other factors, which may impact the allocation of net interest income to the segments.

As a result of the higher interest rate environment, the cost of funds for assets and the credits earned for liabilities have generally increased, impacting the business segments' net interest income. During the period ended December 31, 2023, this has resulted in higher cost of funds for loans and Markets activities, and contributed to margin expansion on deposits.

### Foreign exchange risk

Foreign exchange risk is transferred from the LOBs and Other Corporate to Treasury and CIO for certain revenues and expenses. Treasury and CIO manages these risks centrally and reports the impact of foreign exchange rate movements related to the transferred risk in its results. Refer to Market Risk Management on page 143 for additional information.

Debt expense and preferred stock dividend allocation As part of the funds transfer pricing process, almost all of the cost of the credit spread component of outstanding unsecured long-term debt and preferred stock dividends is allocated to the reportable business segments, while the balance of the cost is retained in Corporate. The methodology to allocate the cost of unsecured long-term debt and preferred stock dividends to the business segments is aligned with the relevant regulatory capital requirements and funding needs of the LOBs, as applicable.

159

5,227

The allocated cost of unsecured long-term debt is included in a business segment's net interest income, and net income is reduced by preferred stock dividends, to arrive at a business segment's net income applicable to common equity.

Refer to Capital Risk Management on pages 91-101 for additional information.

### Capital allocation

The amount of capital assigned to each business segment is referred to as equity. The Firm's current allocation methodology incorporates Basel III Standardized riskweighted assets ("RWA") and the global systemically important banks ("GSIB") surcharge, both under rules currently in effect, as well as a simulation of capital in a severe stress environment. At least annually, the assumptions, judgments and methodologies used to allocate capital are reassessed and, as a result, the capital allocated to the LOBs may change.

Refer to Line of business equity on page 98 for additional information on capital allocation.

# Segment Results - Managed Basis

Provision for credit losses

Net income/(loss)

The following tables summarize the Firm's results by segment for the periods indicated.

128

4,365

Year ended December 31,	Consum	er & Commur	ity Ba	anking		Corpora	orate & Investment Bank				Сог	Commercial Banking		
(in millions, except ratios)	2023	2022		2021		2023	2022	2	2021		2023	2022	2021	
Total net revenue	\$ 70,148	\$ 54,814	(a) 9	\$49,879	(a)	\$48,807	\$ 48,102	(a)	\$51,943	(a)	\$ 15,546	\$ 11,533	\$ 10,008	
Total noninterest expense	34,819	31,208	(a)	29,028	(a)	28,594	27,350	) <sup>(a)</sup>	25,553	(a)	5,378	4,719	4,041	
Pre-provision profit/(loss)	35,329	23,606		20,851		20,213	20,752	2	26,390		10,168	6,814	5,967	
Provision for credit losses	6,899	3,813		(6,989)		121	1,158	3	(1,174)		1,970	1,268	(947)	
Net income/(loss)	21,232	14,916	(a)	20,957	(a)	14,129	14,925	6 <sup>(a)</sup>	21,107	(a)	6,143	4,213	5,246	
Return on equity ("ROE")	38 %	29 %		41 %		13 %	14	%	25 %	ò	20 %	16 %	21 %	
Year ended December 31,	/	Asset & Wealt	h Mar	nagement			Corp	orate				Total		
(in millions, except ratios)		2023	2022	20	)21	2023	3 2	2022	202	1	2023	2022	2021	
Total net revenue	\$ 19,8	<b>327</b> \$ 17	7,748	\$ 16,9	957	\$ 8,038	\$	80	\$ (3,483	3)	\$162,366	\$132,277	\$125,304	
Total noninterest expense	12,7	<b>780</b> 11	1,829	10,9	919	5,601	. 1	,034	1,80	2	87,172	76,140	71,343	
Pre-provision profit/(loss)	7,0	<b>)47</b>	5,919	6,0	)38	2,437	· (	954)	(5,285	5)	75,194	56,137	53,961	

171

2,821

22

(743)

81

(3,713)

9.320

49,552

6.389

37.676

(9.256)

48.334

19 %

 Return on equity ("ROE")
 31
 %
 25
 %
 33
 %
 NM
 NM
 17
 %
 14
 %

 (a) In the first quarter of 2023, the allocations of revenue and expense to CCB associated with a Merchant Services revenue sharing agreement were discontinued and are now retained in Payments in CIB. Prior-period amounts have been revised to conform with the current presentation.
 14
 %

(227)

4.737

#### **Selected Firmwide Metrics**

The following tables present key metrics for Wealth Management, which consists of the Global Private Bank in AWM and J.P. Morgan Wealth Management in CCB; and total revenue and key metrics for J.P. Morgan Payments, which consists of payments activities in CIB and CB. This presentation is intended to provide investors with additional information concerning Wealth Management and J.P. Morgan Payments, each of which consists of similar business activities conducted across LOBs to serve different types of clients and customers.

#### **Selected metrics - Wealth Management**

Year ended December 31,	2023	2022	2021
Client assets (in billions) <sup>(a)</sup>	\$ <b>3,177</b> <sup>(b)</sup>	\$ 2,438	\$ 2,456
Number of client advisors	8,971	8,166	7,463

(a) Consists of Global Private Bank in AWM and client investment assets in J.P. Morgan Wealth Management in CCB.

(b) At December 31, 2023, included \$144.6 billion of client investment assets associated with First Republic.

#### Selected metrics - J.P. Morgan Payments

(in millions, except where otherwise noted	)		
Year ended December 31,	2023	2022	2021
Total net revenue <sup>(a)</sup>	\$18,248	\$13,909	\$ 9,861
Merchant processing volume (in billions)	2,408	2,158	1,887
Average deposits (in billions)	715	779	800

(a) Includes certain revenues that are reported as investment banking product revenue in CB, and excludes the net impact of equity investments.

#### Segment information related to First Republic

The following table presents selected impacts to CCB, CB, AWM and Corporate associated with First Republic from the acquisition date of May 1, 2023.

	As of or for the year ended December 31, 2023								
(in millions)	Consumer & Community Banking		Commercial Banking		Asset & Wealth Management			Corporate	Total
Selected Income Statement Data									
Revenue									
Asset management fees	\$	387	\$	-	\$	-	\$	- \$	387
All other income		489		201		503		2,862 <sup>(b)</sup>	4,055
Noninterest revenue		876		201		503		2,862	4,442
Net interest income		2,401		704		668		(55)	3,718
Total net revenue		3,277		905		1,171		2,807	8,160
Provision for credit losses		421		731		128		_	1,280
Noninterest expense		1,219		45		50		1,033 <sup>(c)</sup>	2,347
Net income		1,244		98		753		2,015	4,110
Selected Balance Sheet Data (period-end)									
Loans	\$	94,671	\$	38,495	\$	11,436	\$	- \$	144,602 <sup>(d)</sup>
_Deposits <sup>(a)</sup>		42,710		6,163		12,098		_	60,971 <sup>(d)</sup>

(a) In the fourth quarter of 2023, CCB transferred certain deposits associated with First Republic to AWM, CB and CIB.

(b) Included the preliminary estimated bargain purchase gain of \$2.7 billion recorded in other income. For the year ended December 31, 2023, reflects measurement period adjustments of \$63 million, resulting in an estimated bargain purchase gain of \$2.8 billion for the year ended December 31, 2023. Refer to Note 34 for additional information.

(c) Included \$360 million of restructuring and integration costs.

(d) Excluded \$1.9 billion of loans and \$508 million of deposits allocated to CIB.

The following sections provide a comparative discussion of the Firm's results by segment as of or for the years ended December 31, 2023 and 2022, unless otherwise specified.

**Consumer & Community Banking offers products and** services to consumers and small businesses through bank branches, ATMs, digital (including mobile and online) and telephone banking. CCB is organized into **Banking & Wealth Management (including Consumer** Banking, J.P. Morgan Wealth Management and Business Banking), Home Lending (including Home Lending Production, Home Lending Servicing and Real Estate Portfolios) and Card Services & Auto. Banking & Wealth Management offers deposit, investment and lending products, cash management, payments and services. Home Lending includes mortgage origination and servicing activities, as well as portfolios consisting of residential mortgages and home equity loans. Card Services issues credit cards and offers travel services. Auto originates and services auto loans and leases.

Selected income statement	data								
Year ended December 31,									
(in millions, except ratios)	2023		2022		2021				
Revenue									
Lending- and deposit- related fees	\$ 3,356		\$ 3,316		\$ 3,034				
Asset management fees	3,282	(d)	2,734		2,794				
Mortgage fees and related income	1,175		1,236		2,159				
Card income	2,532		2,469	(f)	3,364	(f)			
All other income <sup>(a)</sup>	4,773	(d)	5,131	(f)	5,741	(f)			
Noninterest revenue	15,118		14,886		17,092				
Net interest income	55,030	(d)	39,928		32,787				
Total net revenue	70,148		54,814		49,879				
Provision for credit losses	6,899	(d)	3,813		(6,989)				
Noninterest expense									
Compensation expense	15,171		13,092		12,142				
Noncompensation expense <sup>(b)</sup>	19,648		18,116	(f)	16,886	(f)			
Total noninterest expense	34,819	(d)	31,208		29,028				
Income before income tax expense	28,430		19,793		27,840				
Income tax expense	7,198		4,877	(f)	6,883	(f)			
Net income	\$21,232		\$14,916		\$20,957				
Revenue by line of business									
Banking & Wealth Management	\$43,199	(e)	\$30,059	(f)	\$23,786	(f)			
Home Lending	4,140	(e)	3,674		5,291				
Card Services & Auto	22,809		21,081		20,802				
Mortgage fees and related income details:									
Production revenue	421		497		2,215				
Net mortgage servicing revenue <sup>(c)</sup>	754		739		(56)				
Mortgage fees and related income	\$ 1,175		\$ 1,236		\$ 2,159				
Financial ratios									
Return on equity	38	%	29	%	41	%			
Overhead ratio	50		57		58				
(a) Primarily includes operating lease income and commissions and othe									

(a) Primarily includes operating lease income and commissions and other fees. Operating lease income was \$2.8 billion, \$3.6 billion and \$4.8 billion for the years ended December 31, 2023, 2022 and 2021, respectively.

(b) Included depreciation expense on leased assets of \$1.7 billion, \$2.4 billion and \$3.3 billion for the years ended December 31, 2023, 2022 and 2021, respectively.

(c) Included MSR risk management results of \$131 million, \$93 million and \$(525) million for the years ended December 31, 2023, 2022 and 2021, respectively.

(d) Includes First Republic. Refer to page 67 for additional information.

- (e) Banking & Wealth Management and Home Lending included revenue associated with First Republic of \$2.3 billion and \$932 million, respectively, for the year ended December 31, 2023.
- (f) In the first quarter of 2023, the allocations of revenue and expense to CCB associated with a Merchant Services revenue sharing agreement were discontinued and are now retained in Payments in CIB. Priorperiod amounts have been revised to conform with the current presentation.

### 2023 compared with 2022

Net income was \$21.2 billion, up 42%.

Net revenue was \$70.1 billion, up 28%.

Net interest income was \$55.0 billion, up 38%, driven by:

- deposit margin expansion on higher rates, partially offset by lower average deposits and the impact of lower PPP loan forgiveness in Banking & Wealth Management ("BWM"),
- higher Card Services NII, reflecting an increase in revolving balances, and
- the impact of First Republic in Home Lending.

Noninterest revenue was \$15.1 billion, up 2%, driven by:

- higher asset management fees due to the impact of First Republic as well as higher market levels and strong net inflows, higher commissions on annuity sales in BWM and higher other service fees associated with First Republic,
- higher net interchange income on increased debit and credit card sales volume, and
- In Card Services, higher annual fees and the higher net interchange income were more than offset by an increase in amortization related to new account origination costs, reflecting continued growth. Net interchange income in Card Services also reflected the impact of a reduction in rewards costs and partner payments in the first quarter of 2023 related to a periodic tax refund on airline miles redeemed and an increase to the rewards liability due to adjustments to certain reward program terms in the second quarter of 2023;
- higher travel-related commissions in Card Services,

predominantly offset by

- lower auto operating lease income as a result of a decline in volume, and
- lower mortgage fees and related income in Home Lending.

Refer to Note 6 for additional information on card income, asset management fees, and commissions and other fees; and Critical Accounting Estimates on pages 155-158 for credit card rewards liability.

Refer to Note 15 for further information regarding changes in the value of the MSR asset and related hedges, and mortgage fees and related income.

Refer to Note 34 for additional information on the First Republic acquisition.

Noninterest expense was \$34.8 billion, up 12%, reflecting:

- higher compensation expense, driven by an increase in employees, including the impact of First Republic in the second half of 2023 and additions primarily in bankers, advisors and technology, wage inflation and higher revenue-related compensation, as well as
- higher noncompensation expense, driven by the impact of First Republic, investments in marketing and technology, the increase in the FDIC assessment announced in the prior year as well as higher legal expense, partially offset by lower auto lease depreciation on lower auto lease assets.

The provision for credit losses was \$6.9 billion, reflecting:

- net charge-offs of \$5.3 billion, up \$2.6 billion, predominantly driven by Card Services, as the portfolio continued to normalize to pre-pandemic levels,
- a \$1.2 billion net addition to the allowance for credit losses, which included \$1.4 billion in Card Services, partially offset by a net reduction of \$200 million in Home Lending. The net addition in Card Services was driven by loan growth, including an increase in revolving balances, partially offset by reduced borrower uncertainty. The net reduction in Home Lending was driven by improvements in the outlook for home prices; and
- \$408 million to establish the allowance for the First Republic loans and lending-related commitments in the second quarter of 2023.

The provision in the prior year was \$3.8 billion, driven by net charge-offs of \$2.7 billion and a \$1.1 billion net addition to the allowance for credit losses across CCB.

Refer to Credit and Investment Risk Management on pages 111-134 and Allowance for Credit Losses on pages 131-133 for a further discussion of the credit portfolios and the allowance for credit losses.

Selected metrics						
As of or for the year ended December 31,						
(in millions, except employees)	2023		2022	2021		
Selected balance sheet data (period-end)						
Total assets	\$642,951		\$514,085	\$ 500,370		
Loans:						
Banking & Wealth Management <sup>(a)</sup>	31,142	(d)	29,008	35,095		
Home Lending <sup>(b)</sup>	259,181	(d)	172,554	180,529		
Card Services	211,175		185,175	154,296		
Auto	77,705		68,191	69,138		
Total loans	579,203		454,928	439,058		
Deposits	1,094,738	(e)	1,131,611	1,148,110		
Equity	55,500		50,000	50,000		
Selected balance sheet data (average)						
Total assets	\$ 584,367		\$497,263	\$ 489,771		
Loans:						
Banking & Wealth Management	30,142	(f)	31,545	44,906		
Home Lending <sup>(c)</sup>	232,115	(f)	176,285	181,049		
Card Services	191,424		163,335	140,405		
Auto	72,674		68,098	67,624		
Total loans	526,355		439,263	433,984		
Deposits	1,126,552	(g)	1,162,680	1,054,956		
Equity	54,349		50,000	50,000		
Employees	141,640		135,347	128,863		

(a) At December 31, 2023, 2022 and 2021, included \$94 million, \$350 million and \$5.4 billion of loans, respectively, in Business Banking under the PPP.

(b) At December 31, 2023, 2022 and 2021, Home Lending loans heldfor-sale and loans at fair value were \$3.4 billion, \$3.0 billion and \$14.9 billion, respectively.

(c) Average Home Lending loans held-for sale and loans at fair value were \$4.8 billion, \$7.3 billion and \$15.4 billion for the years ended December 31, 2023, 2022 and 2021, respectively.

- (d) At December 31, 2023, included \$4.0 billion and \$90.7 billion for Banking & Wealth Management and Home Lending, respectively, associated with First Republic.
- (e) Includes First Republic. In the fourth quarter of 2023, CCB transferred certain deposits associated with First Republic to AWM, CB, and CIB. Refer to page 67 for additional information.
- (f) Average Banking & Wealth Management and Home Lending loans associated with First Republic were \$2.4 billion and \$60.2 billion, respectively, for the year ended December 31, 2023.
- (g) Included \$39.4 billion associated with First Republic for the year ended December 31, 2023.

Selected metrics									
As of or for the year ended December 31,									
(in millions, except ratio data)	202	3			2022			2021	
Credit data and quality statistics									
Nonaccrual loans <sup>(a)(b)</sup>	\$ 3,74	0		\$3	,899		\$4	4,875	
Net charge-offs/(recoveries)									
Banking & Wealth Management	34	0			370			289	
Home Lending	(5	6)			(229)			(275)	
Card Services	4,69	9		2	,403			2,712	
Auto	35	7			144			35	
Total net charge-offs/ (recoveries)	\$ 5,34	0		\$2	,688		\$ 2	2,761	
Net charge-off/(recovery) rate									
Banking & Wealth Management <sup>(c)</sup>	1.1	3	%		1.17	%		0.64	%
Home Lending	(0.0	2)		(	0.14)			(0.17)	
Card Services	2.4	5			1.47			1.94	
Auto	0.4	9			0.21			0.05	
Total net charge-off/ (recovery) rate	1.0	2	%		0.62	%		0.66	%
30+ day delinquency rate									
Home Lending <sup>(d)(e)</sup>	0.6	6	%		0.83	%		1.25	%
Card Services	2.1	4			1.45			1.04	
Auto	1.1	9			1.01			0.64	
90+ day delinquency rate - Card Services	1.0	5	%		0.68	%		0.50	%
Allowance for loan losses									
Banking & Wealth Management	\$68	5		\$	722		\$	697	
Home Lending	57	8	(f)		867			660	
Card Services	12,453		11,200		10,250				
Auto	74	2			715			733	
Total allowance for loan losses	\$14,45	58	(g)	\$13	3,504		\$1	.2,340	

(a) At December 31, 2023, 2022 and 2021, nonaccrual loans excluded mortgage loans 90 or more days past due and insured by U.S. government agencies of \$123 million, \$187 million and \$342 million, respectively. These amounts have been excluded based upon the government guarantee. In addition, the Firm's policy is generally to exempt credit card loans from being placed on nonaccrual status as permitted by regulatory guidance.

- (b) At December 31, 2023, 2022 and 2021, generally excludes loans that were under payment deferral programs offered in response to the COVID-19 pandemic.
- (c) At December 31, 2023, 2022 and 2021, included \$94 million, \$350 million and \$5.4 billion of loans, respectively, in Business Banking under the PPP. The Firm does not expect to realize material credit losses on PPP loans because the loans are guaranteed by the SBA.
- (d) At December 31, 2023, 2022 and 2021, the principal balance of loans under payment deferral programs offered in response to the COVID-19 pandemic was \$29 million, \$449 million and \$1.1 billion in Home Lending, respectively. Loans that are performing according to their modified terms are generally not considered delinquent.
- (e) At December 31, 2023, 2022 and 2021, excluded mortgage loans insured by U.S. government agencies of \$176 million, \$258 million and \$405 million, respectively, that are 30 or more days past due. These amounts have been excluded based upon the government guarantee.
  (f) Includes First Republic.
- (g) On January 1, 2023, the Firm adopted changes to the TDR accounting guidance. The adoption of this guidance resulted in a net decrease in the allowance for Ioan Iosses of \$591 million, driven by residential real estate and credit card. Refer to Note 1 for further information.

Selected metrics									
As of or for the year ended December 31,									
(in billions, except ratios									
and where otherwise noted)		2023			2022			2021	
Business Metrics									
CCB Consumer customers (in millions) <sup>(a)</sup>		82.1	(g)		79.2			76.5	
CCB Small business customers (in millions) <sup>(a)</sup>		6.4	(g)		5.7			5.3	
Number of branches		4,897			4,787			4,790	
Active digital customers (in thousands) <sup>(b)</sup>		66,983	(g)	e	63,136		!	58,857	
Active mobile customers (in thousands) <sup>(c)</sup>	!	53,828	(g)	2	49,710			45,452	
Debit and credit card sales volume	\$1	L,678.6		\$1	,555.4		\$1	1,360.7	
Total payments transaction volume (in trillions) <sup>(d)</sup>		5.9	(g)		5.6	5.0			
Banking & Wealth Managem	ent								
Average deposits	\$1	l,111.7	(h)	\$1	,145.7		\$1	1,035.4	
Deposit margin		2.84	%		1.71	%		1.27	%
Business Banking average Ioans	\$	19.6		\$	22.3		\$	37.5	
Business Banking origination volume		4.8			4.3			13.9	(j)
Client investment assets <sup>(e)</sup>		951.1			647.1			718.1	
Number of client advisors		5,456			5,029			4,725	
Home Lending									
Mortgage origination volume by channel									
Retail	\$	22.4	(i)	\$	38.5		\$	91.8	
Correspondent		12.7			26.9			70.9	
Total mortgage origination volume <sup>(f)</sup>	\$	35.1		\$	65.4		\$	162.7	
Third-party mortgage loans	Ψ	55.1		Ψ	0011		Ψ	102.7	•
serviced (period-end) MSR carrying value	\$	631.2		\$	584.3		\$	519.2	
(period-end)		8.5			8.0			5.5	
Card Services									
Sales volume, excluding commercial card	\$1	L,163.6		\$1	,064.7		\$	893.5	
Net revenue rate		9.72	%		9.87	%		10.51	%
Net yield on average loans New credit card accounts		9.61			9.77			9.88	
opened (in millions)		10.0			9.6			8.0	
Auto									
Loan and lease origination volume	\$	41.3		\$	30.4		\$	43.6	
Average auto operating lease assets		10.9			14.3			19.1	

(a) The Consumer and Small business customers metrics include unique individuals, and businesses and legal entities, respectively, that have financial ownership or decision-making power with respect to accounts; these metrics exclude customers under the age of 18. Where a customer uses the same unique identifier as both a Consumer and a Small business, the customer is included in both metrics. For information concerning the Households metric previously disclosed, refer to the Glossary of terms and acronyms on pages 315-321.

- (b) Users of all web and/or mobile platforms who have logged in within the past 90 days.
- (c) Users of all mobile platforms who have logged in within the past 90 days.
- (d) Total payments transaction volume includes debit and credit card sales volume and gross outflows of ACH, ATM, teller, wires, BillPay, PayChase, Zelle, person-to-person and checks.

- (e) Includes assets invested in managed accounts and J.P. Morgan mutual funds where AWM is the investment manager. Refer to AWM segment results on pages 81-83 for additional information. At December 31, 2023, included \$144.6 billion of client investment assets associated with First Republic.
- (f) Firmwide mortgage origination volume was \$41.4 billion, \$81.8 billion and \$182.4 billion for the years ended December 31, 2023, 2022 and 2021, respectively.
- (g) Excludes First Republic.
- (h) Included \$39.4 billion for the year ended December 31, 2023, associated with First Republic.
- Included \$2.3 billion for the year ended December 31, 2023, associated with First Republic.
- (j) Included origination volume under the PPP of \$10.6 billion for the year ended December 31, 2021. The program ended on May 31, 2021 for new applications.

The Corporate & Investment Bank, which consists of Banking and Markets & Securities Services, offers a broad suite of investment banking, market-making, prime brokerage, lending, and treasury and securities products and services to a global client base of corporations, investors, financial institutions, merchants, government and municipal entities. Banking offers a full range of investment banking products and services in all major capital markets, including advising on corporate strategy and structure, capital-raising in equity and debt markets, as well as loan origination and syndication. Banking also includes Payments, which provides services, that enable clients to manage payments globally across liquidity and account solutions, commerce solutions, clearing, trade and working capital. Markets & Securities Services includes Markets, a global market-maker across products, including cash and derivative instruments, which also offers sophisticated risk management solutions, prime brokerage, clearing and research. Markets & Securities Services also includes Securities Services, a leading global custodian which provides custody, fund accounting and administration, and securities lending products principally for asset managers, insurance companies and public and private investment funds.

# Selected income statement data

Selected income statem	ent uata				
Year ended December 31,					
(in millions)	2023	2022		2021	
Revenue					
Investment banking fees <sup>(a)</sup>	\$ 6,582	\$ 6,929		\$13,359	
Principal transactions	23,671	19,926		15,764	
Lending- and deposit-related fees	2,213	2,419		2,514	
Commissions and other fees	4,821	5,058		4,995	
Card income	1,450	1,249	(c)	1,108	(c)
All other income	1,578	621	(c)	663	(c)
Noninterest revenue	40,315	36,202		38,403	
Net interest income	8,492	11,900		13,540	
Total net revenue <sup>(b)</sup>	48,807	48,102		51,943	
Provision for credit losses	121	1,158		(1,174)	
Noninterest expense					
Compensation expense	14,345	13,918		13,096	
Noncompensation expense	14,249	13,432	(c)	12,457	(c)
Total noninterest expense	28,594	27,350		25,553	
Income before income tax expense	20,092	19,594		27,564	
Income tax expense	5,963	4,669	(c)	6,457	(c)
Net income	\$14,129	\$14,925		\$21,107	

(a) Includes CB's share of revenue from investment banking products sold to CB clients through the CIB that is subject to a revenue sharing arrangement which is reported as a reduction in All other income.

(b) Includes tax-equivalent adjustments, predominantly due to income tax credits and other tax benefits related to alternative energy investments; income tax credits and amortization of the cost of investments in affordable housing projects; and tax-exempt income from municipal bonds of \$3.6 billion, \$3.0 billion and \$3.0 billion for the years ended December 31, 2023, 2022 and 2021, respectively.

(c) In the first quarter of 2023, the allocations of revenue and expense to CCB associated with a Merchant Services revenue sharing agreement were discontinued and are now retained in Payments in CIB. Priorperiod amounts have been revised to conform with the current presentation.

#### Selected income statement data

Selected income statem	ent uata		
Year ended December 31,			
(in millions, except ratios)	2023	2022	2021
Financial ratios			
Return on equity	13 %	14 %	25 %
Overhead ratio	59	57	49
Compensation expense as percentage of total net revenue	29	29	25
Revenue by business			
Investment Banking	\$ 6,243	\$ 6,510	\$12,506
Payments	9,273	7,579	<sup>(b)</sup> 6,464 <sup>(b)</sup>
Lending	1,007	1,377	1,001
Total Banking	16,523	15,466	19,971
Fixed Income Markets	18,813	18,617	16,865
Equity Markets	8,979	10,367	10,529
Securities Services	4,772	4,488	4,328
Credit Adjustments & Other <sup>(a)</sup>	(280)	(836)	250
Total Markets & Securities Services	32,284	32,636	31,972
Total net revenue	\$48,807	\$48,102	\$51,943

(a) Consists primarily of centrally managed credit valuation adjustments ("CVA"), funding valuation adjustments ("FVA") on derivatives, other valuation adjustments, and certain components of fair value option elected liabilities, which are primarily reported in principal transactions revenue. Results are presented net of associated hedging activities and net of CVA and FVA amounts allocated to Fixed Income Markets and Equity Markets. Refer to Notes 2, 3 and 24 for additional information.

<sup>(</sup>b) In the first quarter of 2023, the allocations of revenue and expense to CCB associated with a Merchant Services revenue sharing agreement were discontinued and are now retained in Payments in CIB. Priorperiod amounts have been revised to conform with the current presentation.

#### 2023 compared with 2022

Net income was \$14.1 billion, down 5%.

Net revenue was \$48.8 billion, up 1%.

Banking revenue was \$16.5 billion, up 7%.

- Investment Banking revenue was \$6.2 billion, down 4%. Excluding \$257 million of markdowns on held-for-sale positions, primarily unfunded commitments, in the bridge financing portfolio recorded in the second quarter of 2022, Investment Banking revenue was down 8%. Investment Banking fees were down 5%, driven by lower advisory and debt underwriting fees, partially offset by higher equity underwriting fees. The Firm ranked #1 for Global Investment Banking fees, according to Dealogic.
  - Advisory fees were \$2.8 billion, down 8%, due to a lower number of completed transactions, reflecting the lower level of announced deals in the current and the prior year amid a challenging environment.
  - Debt underwriting fees were \$2.6 billion, down 8%, as challenging market conditions, primarily in the first half of the year, resulted in lower issuance activity across leveraged loans, investment-grade loans, and high-grade bonds. This was largely offset by higher issuance activity in high-yield bonds driven by higher industry-wide issuance.
  - Equity underwriting fees were \$1.2 billion, up 11%, driven by a higher level of follow-on offerings due to lower equity market volatility and a higher level of convertible securities offerings which benefited from higher rates, partially offset by lower activity in private placements amid a challenging environment.
- Payments revenue was \$9.3 billion, up 22%, driven by deposit margin expansion on higher rates and fees, partially offset by the higher level of client credits that reduce such fees and lower average deposits. The net impact of equity investments was flat reflecting net markdowns in both periods, including the impact of an impairment in the current year.
- Lending revenue was \$1.0 billion, down 27%, driven by \$494 million of fair value losses on hedges of retained loans which included an increase in hedging activity, compared to \$27 million of gains in the prior year, partially offset by higher net interest income.

Markets & Securities Services revenue was \$32.3 billion, down 1%. Markets revenue was \$27.8 billion, down 4%.

- Fixed Income Markets revenue was \$18.8 billion, up 1%, driven by an increase in finance and trading activity in the Securitized Products Group and improved performance in Credit Trading, predominantly offset by lower revenue in Currencies & Emerging Markets as the business substantially normalized from the prior year's elevated levels of volatility and client activity.
- Equity Markets revenue was \$9.0 billion, down 13%, driven by lower revenue in Equity Derivatives and Cash Equities, compared with a stronger performance in the prior year.
- Securities Services revenue was \$4.8 billion, up 6%, driven by deposit margin expansion on higher rates, largely offset by lower average deposits and fees.
- Credit Adjustments & Other was a loss of \$280 million, compared with a loss of \$836 million in the prior year.

Noninterest expense was \$28.6 billion, up 5%, driven by higher legal expense, compensation expense, including the impact of wage inflation, and higher indirect tax expense.

The provision for credit losses was \$121 million, driven by net charge-offs of \$272 million, up \$190 million, driven by single name exposures, largely offset by a \$151 million net reduction in the allowance for credit losses.

The net reduction in the allowance was driven by the impact of changes in the loan and lending-related commitment portfolios and the net effect of changes in the Firm's weighted average macroeconomic outlook, predominantly offset by an addition for certain accounts receivable and net downgrade activity.

The provision in the prior year was \$1.2 billion, predominantly driven by a net addition to the allowance for credit losses.

# **Selected metrics**

(a) Loans retained includes credit portfolio loans, loans held by consolidated Firm-administered multi-seller conduits, trade finance loans, other held-for-investment loans and overdrafts.

(b) Loans held-for-sale and loans at fair value primarily reflect lending related positions originated and purchased in CIB Markets, including loans held for securitization.

#### **Selected metrics**

Selected metrics			
As of or for the year ended December 31, (in millions, except ratios)	2023	2022	2021
Credit data and quality statistics			
Net charge-offs/ (recoveries)	\$ 272	\$ 82	\$ 6
Nonperforming assets:			
Nonaccrual loans:			
Nonaccrual loans retained <sup>(a)</sup>	866	718	584
Nonaccrual loans held- for-sale and loans at fair value <sup>(b)</sup>	828	848	844
Total nonaccrual loans	1,694	1,566	1,428
Derivative receivables	364	296	316
Assets acquired in loan satisfactions	115	87	91
Total nonperforming assets	2,173	1,949	1,835
Allowance for credit losses:			
Allowance for Ioan Iosses	2,321	2,292	1,348
Allowance for lending- related commitments	1,048	1,448	1,372
Total allowance for credit losses	3,369	3,740	2,720
Net charge-off/(recovery) rate <sup>(c)</sup>	0.14 %	0.05 %	- %
Allowance for loan losses to period-end loans retained	1.18	1.22	0.84
Allowance for loan losses to period-end loans retained, excluding trade finance and conduits <sup>(d)</sup>	1.64	1.67	1.12
Allowance for loan losses to nonaccrual loans retained <sup>(a)</sup>	268	319	231
Nonaccrual loans to total period-end loans	0.72	0.68	0.68

 (a) Allowance for loan losses of \$95 million, \$104 million and \$58 million were held against these nonaccrual loans at December 31, 2023, 2022 and 2021, respectively.

(b) At December 31, 2023, 2022 and 2021, nonaccrual loans excluded mortgage loans 90 or more days past due and insured by U.S. government agencies of \$59 million, \$115 million and \$281 million, respectively. These amounts have been excluded based upon the government guarantee.

(c) Loans held-for-sale and loans at fair value were excluded when calculating the net charge-off/(recovery) rate.

(d) Management uses allowance for loan losses to period-end loans retained, excluding trade finance and conduits, a non-GAAP financial measure, to provide a more meaningful assessment of CIB's allowance coverage ratio. Refer to Explanation and Reconciliation of the Firm's Use of Non-GAAP Financial Measures on pages 62-64.

#### Investment banking fees

	 Year ended December 31,					
(in millions)	2023	2022	2021			
Advisory	\$ 2,814 \$	3,051 \$	4,381			
Equity underwriting	1,151	1,034	3,953			
Debt underwriting <sup>(a)</sup>	2,617	2,844	5,025			
Total investment banking fees	\$ 6,582 \$	6,929 \$	13,359			

(a) Represents long-term debt and loan syndications.

#### League table results - wallet share

		202	23	20	22	2021		
Year ended December 31,	Ra	ınk	Share	Rank	Share	Rank	Share	
Based on fees <sup>(a)</sup>								
M&A <sup>(b)</sup>								
Global	#	2	9.3 %	# 2	7.9 %	# 2	9.6 %	
U.S.		2	11.2	2	9.0	2	10.7	
Equity and equity-related <sup>(c)</sup>								
Global		1	7.8	2	5.7	3	8.8	
U.S.		1	14.1	1	13.9	2	11.8	
Long-term debt <sup>(d)</sup>								
Global		1	7.2	1	6.9	1	8.4	
U.S.		1	10.9	1	12.2	1	12.1	
Loan syndications								
Global		1	12.1	1	11.0	1	10.9	
U.S.		1	15.1	1	12.8	1	12.6	
Global investment banking fees <sup>(e)</sup>	#	1	8.8 %	# 1	7.8 %	# 1	9.3 %	

(a) Source: Dealogic as of January 2, 2024. Reflects the ranking of revenue wallet and market share.

(b) Global M&A excludes any withdrawn transactions. U.S. M&A revenue wallet represents wallet from client parents based in the U.S.

(c) Global equity and equity-related ranking includes rights offerings and Chinese A-Shares.

(d) Long-term debt rankings include investment-grade, high-yield, supranationals, sovereigns, agencies, covered bonds, asset-backed securities ("ABS") and mortgage-backed securities ("MBS"); and exclude money market, short-term debt, and U.S. municipal securities.

(e) Global investment banking fees exclude money market, short-term debt and shelf securities.

#### **Markets revenue**

The following table summarizes selected income statement data for the Markets businesses. Markets includes both Fixed Income Markets and Equity Markets. Markets revenue consists of principal transactions, fees, commissions and other income, as well as net interest income. The Firm assesses its Markets business performance on a total revenue basis, as offsets generally occur across revenue line items. For example, securities that generate net interest income may be risk-managed by derivatives that are reflected at fair value in principal transactions revenue. Refer to Notes 6 and 7 for a description of the composition of these income statement line items.

Principal transactions reflects revenue on financial instruments and commodities transactions that arise from client-driven market-making activity. Principal transactions revenue includes amounts recognized upon executing new transactions with market participants, as well as "inventoryrelated revenue", which is revenue recognized from gains and losses on derivatives and other instruments that the Firm has been holding in anticipation of, or in response to, client demand, and changes in the fair value of instruments used by the Firm to actively manage the risk exposure arising from such inventory. Principal transactions revenue recognized upon executing new transactions with market participants is affected by many factors including the level of client activity, the bid-offer spread (which is the difference between the price at which a market participant is willing and able to sell an instrument to the Firm and the price at which another market participant is willing and able to buy it from the Firm, and vice versa), market liquidity and volatility. These factors are interrelated and sensitive to the same factors that drive inventory-related revenue, which include general market conditions, such as interest rates, foreign exchange rates, credit spreads, and equity and commodity prices, as well as other macroeconomic conditions. For the periods presented below, the primary source of principal transactions revenue was the amount recognized upon executing new transactions.

		2023		2022					2021						
Year ended December 31, (in millions, except where otherwise noted)	Fixed Income Markets	Equity Markets	Total Markets		Fixed Income Markets		Equity Markets	ļ	Total Markets	1	Fixed Income Markets		Equity Markets	I	Total Markets
Principal transactions	\$ 12,064	\$ 11,514	\$ 23,578	\$	11,682	\$	8,846	\$	20,528	\$	7,911	\$	7,519	\$	15,430
Lending- and deposit-related fees	307	40	347		303		22		325		321		17		338
Commissions and other fees	596	1,908	2,504		550		1,975		2,525		545		1,948		2,493
All other income	1,744	(87)	1,657		916		(99)		817		972		(82)		890
Noninterest revenue	14,711	13,375	28,086		13,451		10,744		24,195		9,749		9,402		19,151
Net interest income <sup>(a)</sup>	4,102	(4,396)	(294)		5,166		(377)		4,789		7,116		1,127		8,243
Total net revenue	\$ 18,813	\$ 8,979	\$ 27,792	\$	18,617	\$	10,367	\$	28,984	\$	16,865	\$	10,529	\$	27,394
Loss days <sup>(b)</sup>			3						7						4

(a) The decline in Markets net interest income was driven by higher funding costs.

(b) Loss days represent the number of days for which Markets, which consists of Fixed Income Markets and Equity Markets, posted losses to total net revenue. The loss days determined under this measure differ from the measure used to determine backtesting gains and losses. Daily backtesting gains and losses include positions in the Firm's Risk Management value-at-risk ("VaR") measure and exclude certain components of total net revenue, which may more than offset backtesting gains or losses on a particular day. For more information on daily backtesting gains and losses, refer to the VaR discussion on pages 137-139.

#### **Selected metrics**

As of or for the year ended December 31, (in millions, except where otherwise noted)	2023	2022	2021
Assets under custody ("AUC") by asset class (period-end) (in billions):			
Fixed Income	\$ 15,543	\$ 14,361	\$ 16,098
Equity	12,927	10,748	12,962
Other <sup>(a)</sup>	3,922	3,526	4,161
Total AUC	\$ 32,392	\$ 28,635	\$ 33,221
Merchant processing volume (in billions) <sup>(b)</sup>	\$ 2,408	\$ 2,158	\$ 1,887
Client deposits and other third party liabilities (average) <sup>(c)</sup>	\$ 645,074	\$ 687,391	\$ 714,910

(a) Consists of mutual funds, unit investment trusts, currencies, annuities, insurance contracts, options and other contracts.

(b) Represents Firmwide merchant processing volume.

(c) Client deposits and other third-party liabilities pertain to the Payments and Securities Services businesses.

As of or for the year ended December 31,				
(in millions, except where otherwise noted)	2023	2022		2021
Total net revenue <sup>(a)</sup>				
Europe/Middle East/Africa	\$ 13,725	\$ 15,303	\$	13,954
Asia-Pacific	7,607	7,846		7,555
Latin America/Caribbean	2,094	2,239		1,833
Total international net revenue	23,426	25,388		23,342
North America	25,381	22,714 (	c)	28,601 <sup>(c</sup>
Total net revenue	\$ 48,807	\$ 48,102	\$	51,943
Loans retained (period-end) <sup>(a)</sup>				
Europe/Middle East/Africa	\$ 42,792	\$ 39,424	\$	33,084
Asia-Pacific	14,333	15,571		14,471
Latin America/Caribbean	8,341	8,599		7,006
Total international loans	65,466	63,594		54,561
North America	132,057	124,048		105,225
Total loans retained	\$ 197,523	\$ 187,642	\$	159,786
Client deposits and other third-party liabilities (average) <sup>(b)</sup>				
Europe/Middle East/Africa	\$ 230,225	\$ 247,203	\$	243,867
Asia-Pacific	126,918	129,134		132,241
Latin America/Caribbean	39,134	39,917		46,045
Total international	\$ 396,277	\$ 416,254	\$	422,153
North America	248,797	271,137		292,757
Total client deposits and other third-party liabilities	\$ 645,074	\$ 687,391	\$	714,910
AUC (period-end) <sup>(b)</sup> (in billions)				
North America	\$ 21,792	\$ 19,219	\$	21,655
All other regions	10,600	9,416		11,566
Total AUC	\$ 32,392	\$ 28,635	\$	33,221

(a) Total net revenue and loans retained (excluding loans held-for-sale and loans at fair value) are based on the location of the trading desk, booking location, or domicile of the client, as applicable.

(b) Client deposits and other third-party liabilities pertaining to the Payments and Securities Services businesses, and AUC, are based on the domicile of the client.

(c) In the first quarter of 2023, the allocations of revenue and expense to CCB associated with a Merchant Services revenue sharing agreement were discontinued and are now retained in Payments in CIB. Prior-period amounts have been revised to conform with the current presentation.

# COMMERCIAL BANKING

Commercial Banking provides comprehensive financial solutions, including lending, payments, investment banking and asset management products across three primary client segments: Middle Market Banking, Corporate Client Banking and Commercial Real Estate Banking. Other includes amounts not aligned with a primary client segment.

Middle Market Banking covers small and midsized companies, local governments and nonprofit clients.

**Corporate Client Banking covers large corporations.** 

Commercial Real Estate Banking covers investors, developers, and owners of multifamily, office, retail, industrial and affordable housing properties.

#### Selected income statement data

Year ended December 31, (in millions)	2023		2022	2021
Revenue				
Lending- and deposit-related fees	\$ 1,210	(b)	\$ 1,243	\$ 1,392
Card income	763		685	624
All other income	1,521		1,408	1,913
Noninterest revenue	3,494		3,336	3,929
Net interest income	12,052	(b)	8,197	6,079
Total net revenue <sup>(a)</sup>	15,546		11,533	10,008
Provision for credit losses	1,970	(b)	1,268	(947)
Noninterest expense				
Compensation expense	2,760	(b)	2,296	1,973
Noncompensation expense	2,618		2,423	2,068
Total noninterest expense	5,378		4,719	4,041
Income before income tax expense	8,198		5,546	6,914
Income tax expense	2,055		1,333	1,668
Net income	\$ 6,143		\$ 4,213	\$ 5,246

(a) Total net revenue included tax-equivalent adjustments from income tax credits related to equity investments in designated community development entities and in entities established for rehabilitation of historic properties, as well as tax-exempt income related to municipal financing activities of \$382 million, \$322 million and \$330 million for the years ended December 31, 2023, 2022 and 2021, respectively.

(b) Includes First Republic. Refer to page 67 for additional information.

#### 2023 compared with 2022

Net income was \$6.1 billion, up 46%.

Net revenue was \$15.5 billion, up 35%.

Net interest income was \$12.1 billion, up 47%, driven by:

- deposit margin expansion on higher rates, partially offset by lower average deposits, and
- higher average loans, including the impact from First Republic.

Noninterest revenue was \$3.5 billion, up 5%, driven by:

- higher lending-related revenue predominantly driven by the amortization of the purchase discount on certain acquired lending-related commitments associated with First Republic,
- net markups on held-for-sale positions, primarily unfunded commitments, in the bridge financing portfolio, compared with net markdowns in the prior year, and
- higher investment banking revenue and card income,

predominantly offset by

- lower deposit-related fees due to the higher level of client credits that reduce such fees, and
- the absence of a gain on an equity-method investment received in partial satisfaction of a loan.

Noninterest expense was \$5.4 billion, up 14%, driven by higher compensation expense, reflecting an increase in employees including front office and technology, as well as higher volume-related expense, including the impact of new client acquisitions.

The provision for credit losses was \$2.0 billion, reflecting:

- a \$1.0 billion net addition to the allowance for credit losses, driven by the net effect of changes in the Firm's weighted average macroeconomic outlook, including a deterioration in the outlook for commercial real estate and net downgrade activity, partially offset by the impact of changes in the loan and lending-related commitment portfolios,
- \$608 million to establish the allowance for the First Republic loans and lending-related commitments in the second quarter of 2023; and
- net charge-offs of \$316 million, up \$232 million, primarily driven by Real Estate, predominantly concentrated in Office.

The provision in the prior year was \$1.3 billion, reflecting a net addition to the allowance for credit losses.

#### CB product revenue consists of the following:

**Lending** includes a variety of financing alternatives, which are primarily provided on a secured basis; collateral includes receivables, inventory, equipment, real estate or other assets. Products include term loans, revolving lines of credit, bridge financing, asset-based structures, leases, and standby letters of credit.

**Payments** includes services that enable CB clients to manage payments globally across liquidity and account solutions, commerce solutions, clearing, trade and working capital.

**Investment banking** includes revenue from a range of products providing CB clients with sophisticated capitalraising alternatives, as well as balance sheet and risk management tools through advisory, equity underwriting, and loan syndications. Revenue from fixed income and equity markets products used by CB clients is also included.

**Other** revenue primarily includes tax-equivalent adjustments generated from Community Development Banking and activity derived from principal transactions.

#### Selected income statement data (continued)

		(	
Year ended December 31, (in millions, except ratios)	2023	2022	2021
Revenue by product			
Lending	\$ 5,993	<sup>(d)</sup> \$ 4,524	\$ 4,629
Payments <sup>(a)</sup>	8,250	5,691	3,653
Investment banking <sup>(a)(b)</sup>	1,167	1,064	1,611
Other	136	254	115
Total net revenue	\$15,546	\$11,533	\$10,008
Investment Banking and Markets revenue, gross <sup>(c)</sup>	\$ 3,393	\$ 2,978	\$ 5,092
Revenue by client segment			
Middle Market Banking	\$ 7,371	<sup>(e)</sup> \$ 5,134	\$ 4,004
Corporate Client Banking	4,777	3,918	3,508
Commercial Real Estate Banking	3,308	<sup>(e)</sup> 2,461	2,419
Other	90	20	77
Total net revenue	\$15,546	\$11,533	\$10,008
Financial ratios	20.1	<b>1</b> 6 0	21.04

Return on equity	20 %	16 %	21 %
Overhead ratio	35	41	40

(a) In the third quarter of 2023, certain revenue from CIB Markets products was reclassified from payments to investment banking. Priorperiod amounts have been revised to conform with the current presentation.

- (b) Includes CB's share of revenue from Investment Banking and Markets' products sold to CB clients through the CIB which is reported in All other income.
- (c) Includes gross revenues earned by the Firm that are subject to a revenue sharing arrangement between CB and the CIB for Investment Banking and Markets' products sold to CB clients. This includes revenues related to fixed income and equity markets products. Refer to Business Segment Results on page 65 for a discussion of revenue sharing.
- (d) Includes First Republic. Refer to page 67 for additional information.
- (e) Middle Market Banking and Commercial Real Estate Banking included \$216 million and \$687 million, respectively, for the year ended December 31, 2023, associated with First Republic.

#### Selected metrics

Selected methods							
As of or for the year ended December 31, (in							
millions, except							
employees)	2023	2022	2021				
Selected balance sheet data (period-end)							
Total assets	\$ 300,325	\$ 257,106	\$ 230,776				
Loans:							
Loans retained	277,663	<sup>(b)</sup> 233,879	206,220				
Loans held-for-sale and loans at fair value	545	707	2,223				
Total loans	\$ 278,208	\$ 234,586	\$ 208,443				
Equity	30,000	25,000	24,000				
Period-end loans by client segment							
Middle Market Banking <sup>(a)</sup>	\$ 78,043	<sup>(c)</sup> \$ 72,625	\$ 61,159				
Corporate Client Banking	56,132	53,840	45,315				
Commercial Real Estate Banking	143,507	<sup>(c)</sup> 107,999	101,751				
Other	526	122	218				
Total loans <sup>(a)</sup>	\$ 278,208	\$ 234,586	\$ 208,443				
Selected balance sheet data (average)							
Total assets	\$ 287,851	\$ 243,108	\$ 225,548				
Loans:							
Loans retained	267,285	<sup>(d)</sup> 222,388	201,920				
Loans held-for-sale and loans at fair value	1,060	1,350	3,122				
Total loans	\$ 268,345	\$ 223,738	\$ 205,042				
Deposits	267,758	<sup>(e)</sup> 294,180	301,343				
Equity	29,507	25,000	24,000				
Average loans by client segment							
Middle Market Banking	\$ 77,130	<sup>(f)</sup> \$ 67,830	\$ 60,128				
Corporate Client Banking	58,770	50,281	44,361				
Commercial Real Estate Banking	132,114	<sup>(f)</sup> 105,459	100,331				
Other	331	168	222				
Total loans	\$ 268,345	\$ 223,738	\$ 205,042				
Employees	17,867	14,687	12,902				

(a) As of December 31, 2023, 2022 and 2021, total loans included \$36 million, \$132 million, and \$1.2 billion of loans, respectively, under the PPP, of which \$32 million, \$123 million and \$1.1 billion were in Middle Market Banking, respectively.

(b) Includes First Republic. Refer to page 67 for additional information.

- (c) As of December 31, 2023, included \$5.9 billion and \$32.6 billion for Middle Market Banking and Commercial Real Estate Banking, respectively, associated with First Republic.
- (d) Average loans retained associated with First Republic were \$26.8 billion for the year ended December 31, 2023.
- (e) In the fourth quarter of 2023, certain deposits associated with First Republic were transferred from CCB. Refer to page 67 for additional information.
- (f) Average Middle Market Banking and Commercial Real Estate Banking loans associated with First Republic were \$4.2 billion and \$22.5 billion, respectively, for the year ended December 31, 2023.

Selected metrics							
As of or for the year ended December 31, (in millions, except ratios)		2023			2022		2021
Credit data and quality statistics							
Net charge-offs/(recoveries)	\$	316		\$	84	\$	71
Nonperforming assets							
Nonaccrual loans:							
Nonaccrual loans retained <sup>(a)</sup>	\$	809		\$	766	\$	740
Nonaccrual loans held-for-sale and loans at fair value		_			_		_
Total nonaccrual loans	\$	809		\$	766	\$	740
Assets acquired in loan satisfactions		54			_		17
Total nonperforming assets	\$	863		\$	766	\$	757
Allowance for credit losses:							
Allowance for loan losses	\$	5,005		\$	3,324	\$	2,219
Allowance for lending-related commitments		801			830		749
Total allowance for credit losses	\$	5,806	(c)	\$	4,154	\$	2,968
Net charge-off/(recovery) rate <sup>(b)</sup>	(	0.12%		(	0.04%	(	0.04%
Allowance for loan losses to period-end loans retained		1.80			1.42		1.08
Allowance for loan losses to nonaccrual loans retained <sup>(a)</sup>		619			434		300
Nonaccrual loans to period-end total loans		0.29			0.33		0.36

(a) Allowance for loan losses of \$156 million, \$153 million and \$124  $\,$ million was held against nonaccrual loans retained at December 31, 2023, 2022 and 2021, respectively.

(b) Loans held-for-sale and loans at fair value were excluded when

calculating the net charge-off/(recovery) rate.(c) As of December 31, 2023, included a \$729 million allowance for First Republic.

# ASSET & WEALTH MANAGEMENT

Asset & Wealth Management, with client assets of \$5.0 trillion, is a global leader in investment and wealth management.

#### Asset Management

Offers multi-asset investment management solutions across equities, fixed income, alternatives and money market funds to institutional and retail investors providing for a broad range of clients' investment needs.

#### **Global Private Bank**

Provides retirement products and services, brokerage, custody, estate planning, lending, deposits and investment management to high net worth clients.

The majority of AWM's client assets are in actively managed portfolios.

# Selected income statement data

Sciected medine Statem	ente data			
Year ended December 31, (in millions, except ratios)	2023		2022	2021
Revenue				
Asset management fees	\$11,826		\$11,510	\$11,518
Commissions and other fees	697		662	\$ 815
All other income	1,037	(a)(b)	335	738
Noninterest revenue	13,560		12,507	13,071
Net interest income	6,267		5,241	3,886
Total net revenue	19,827		17,748	16,957
Provision for credit losses	159		128	(227)
Noninterest expense				
Compensation expense	7,115		6,336	5,692
Noncompensation expense	5,665		5,493	5,227
Total noninterest expense	12,780		11,829	10,919
Income before income tax expense	6,888		5,791	6,265
Income tax expense	1,661		1,426	1,528
Net income	\$ 5,227		\$ 4,365	\$ 4,737
Revenue by line of business				
Asset Management	\$ 9,129		\$ 8,818	\$ 9,246
Global Private Bank	10,698		8,930	7,711
Total net revenue	\$19,827		\$17,748	\$16,957
Financial ratios				
Return on equity	31 %		25 9	% 33 %
Overhead ratio	64		67	64
Pre-tax margin ratio:				
Asset Management	31		30	35
Global Private Bank	38		35	39
Asset & Wealth Management	35		33	37

(a) Includes the amortization of the purchase discount on certain acquired lending-related commitments associated with First Republic. The discount is deferred in other liabilities and recognized on a straightline basis over the commitment period and was largely recognized in the current year as the commitments are generally short term. Refer to Note 34 for additional information.

(b) Includes the gain on the original minority interest in CIFM upon the Firm's acquisition of the remaining 51% interest in the entity.

# 2023 compared with 2022

Net income was \$5.2 billion, up 20%.

Net revenue was \$19.8 billion, up 12%. Net interest income was \$6.3 billion, up 20%. Noninterest revenue was \$13.6 billion, up 8%.

Revenue from Asset Management was \$9.1 billion, up 4%, driven by:

- a gain of \$339 million on the original minority interest in CIFM upon the Firm's acquisition of the remaining 51% interest in the entity, and
- higher asset management fees driven by strong net inflows largely offset by the net impact of foreign exchange rate movements, as well as the removal of most money market fund fee waivers in the prior year,

# largely offset by

- · lower performance fees, and
- · lower NII due to higher funding costs.

Revenue from Global Private Bank was \$10.7 billion, up 20%, driven by:

- higher net interest income on higher average loans associated with First Republic, and from deposit margin expansion on higher rates, largely offset by lower average deposits, and
- higher noninterest revenue, predominantly driven by the amortization of the purchase discount on certain acquired lending-related commitments associated with First Republic, partially offset by net investment valuation losses.

Noninterest expense was \$12.8 billion, up 8%, predominantly driven by higher compensation, including continued growth in private banking advisor teams, revenue-related compensation and the impacts of closing the Global Shares and J.P. Morgan Asset Management China acquisitions.

The provision for credit losses was \$159 million, predominantly driven by a \$146 million addition to the allowance for credit losses to establish the allowance for the First Republic loans and lending-related commitments in the second quarter of 2023.

The provision in the prior year was \$128 million driven by a net addition to the allowance for credit losses.

Asset Management has two high-level measures of its overall fund performance.

- · Percentage of active mutual fund and active ETF assets under management in funds rated 4- or 5-star: Mutual fund rating services rank funds based on their risk adjusted performance over various periods. A 5-star rating is the best rating and represents the top 10% of industry-wide ranked funds. A 4-star rating represents the next 22.5% of industry-wide ranked funds. A 3-star rating represents the next 35% of industry-wide ranked funds. A 2-star rating represents the next 22.5% of industry-wide ranked funds. A 1-star rating is the worst rating and represents the bottom 10% of industrywide ranked funds. An overall Morningstar rating is derived from a weighted average of the performance associated with a fund's three-, five and ten- year (if applicable) Morningstar Rating metrics. For U.S.domiciled funds, separate star ratings are provided at the individual share class level. The Nomura "star rating" is based on three-year risk-adjusted performance only. Funds with fewer than three years of history are not rated and hence excluded from these rankings. All ratings, the assigned peer categories and the asset values used to derive these rankings are sourced from the applicable fund rating provider. Where applicable, the fund rating providers redenominate asset values into U.S. dollars. The percentage of AUM is based on star ratings at the share class level for U.S.-domiciled funds, and at a "primary share class" level to represent the star rating of all other funds, except for Japan, for which Nomura provides ratings at the fund level. The performance data may have been different if all share classes had been included. Past performance is not indicative of future results.
- Percentage of active mutual fund and active ETF assets under management in funds ranked in the 1st or 2nd quartile (one, three and five years):All quartile rankings, the assigned peer categories and the asset values used to derive these rankings are sourced from the fund rating providers. Quartile rankings are based on the net-of-fee absolute return of each fund. Where applicable, the fund rating providers redenominate asset values into U.S. dollars. The percentage of AUM is based on fund performance and associated peer rankings at the share class level for U.S.-domiciled funds, at a "primary share class" level to represent the quartile ranking for U.K., Luxembourg and Hong Kong SAR funds and at the fund level for all other funds. The performance data may have been different if all share classes had been included. Past performance is not indicative of future results.
- "Primary share class" means the C share class for European funds and Acc share class for Hong Kong SAR and Taiwan funds. If these share classes are not available, the oldest share class is used as the primary share class.

#### Selected metrics

Selected metrics								
As of or for the year ended December 31, (in millions, except ranking		2022			2022		2021	
data, ratios and employees)		2023			2022		2021	
% of JPM mutual fund assets and ETFs rated as 4- or 5- star <sup>(a)</sup>		69	%		73	%	69	%
% of JPM mutual fund assets and ETFs ranked in 1 <sup>st</sup> or 2 <sup>nd</sup> quartile: <sup>(b)</sup>								
1 year		40			68		54	
3 years		67			76		73	
5 years		71			81		80	
Selected balance sheet data (period-end) <sup>(c)</sup>								
Total assets	\$2	45,512		\$	232,037		\$234,425	5
Loans	2	27,929	(d)		214,006		218,271	
Deposits	2	33,232	(e)		233,130		282,052	
Equity		17,000			17,000		14,000	
Selected balance sheet data (average) <sup>(c)</sup>								
Total assets	\$2	40,222		\$	232,438		\$217,187	7
Loans	2	20,487	(f)	i	215,582		198,487	
Deposits	2	16,178	(e)		261,489		230,296	
Equity		16,671			17,000		14,000	
Employees		28,485			26,041		22,762	
Number of Global Private Bank client advisors		3,515			3,137		2,738	
Credit data and quality statistics <sup>(c)</sup>								
Net charge-offs/(recoveries)	\$	13		\$	(7)	)	\$ 26	
Nonaccrual loans		650			459		708	
Allowance for credit losses:								
Allowance for loan losses	\$	633		\$	494		\$ 365	
Allowance for lending- related commitments		28			20		18	
Total allowance for credit								
losses	\$	661	(g)	\$	514		\$ 383	
Net charge-off/(recovery) rate		0.01	%		-	%	0.01	%
Allowance for loan losses to period-end loans		0.28			0.23		0.17	
Allowance for loan losses to nonaccrual loans		97			108		52	
Nonaccrual loans to period- end loans		0.29			0.21		0.32	

(a) Represents the Morningstar Rating for all domiciled funds except for Japan domiciled funds which use Nomura. Includes only Asset Management retail active open-ended mutual funds and active ETFs that have a rating. Excludes money market funds, Undiscovered Managers Fund, and Brazil domiciled funds. This metric has been updated to include active ETFs, and prior period amounts have been revised to conform with the current presentation.

- (b) Quartile ranking sourced from Morningstar, Lipper and Nomura based on country of domicile. Includes only Asset Management retail active open-ended mutual funds and active ETFs that are ranked by the aforementioned sources. Excludes money market funds, Undiscovered Managers Fund, and Brazil domiciled funds. This metric has been updated to include active ETFs, and prior period numbers have been revised to conform with the current presentation.
- (c) Loans, deposits and related credit data and quality statistics relate to the Global Private Bank business.
- (d) Includes First Republic. Refer to page 67 for additional information.
- (e) In the fourth quarter of 2023, certain deposits associated with First Republic were transferred from CCB. Refer to page 67 for additional information.
- (f) Includes \$8.7 billion for the full year 2023, associated with First Republic.
- (g) Includes First Republic.

# **Client assets**

#### 2023 compared with 2022

Assets under management were \$3.4 trillion and client assets were \$5.0 trillion, each up 24%, driven by continued net inflows, higher market levels, and the impact of the acquisition of Global Shares.

# **Client assets**

December 31, (in billions)		2023		2022		2021
Assets by asset class						
Liquidity	\$	926	\$	654	\$	708
Fixed income		751		638		693
Equity		868		670		779
Multi-asset		680		603		732
Alternatives		197		201		201
Total assets under management		3,422		2,766		3,113
Custody/brokerage/ administration/deposits		1,590		1,282		1,182
Total client assets <sup>(a)</sup>	\$	5,012	\$	4,048	\$	4,295
Assets by client segment						
Private Banking	\$	974	\$	751	\$	805
Global Institutional		1,488		1,252		1,430
Global Funds		960		763		878
Total assets under management	\$	3,422	\$	2,766	\$	3,113
Private Banking	\$	2,452	\$	1,964	\$	1,931
Global Institutional	Ψ	1,594	Ψ	1,314	Ψ	1,479
Global Funds		966		770		885
	#		¢		¢	
Total client assets <sup>(a)</sup>	\$	5,012	\$	4,048	\$	4,295
(a) had a cop all at the set			I 3		I	

(a) Includes CCB client investment assets invested in managed accounts and J.P. Morgan mutual funds where AWM is the investment manager.

#### **Client assets (continued)**

chefit assets (continued)			
Year ended December 31, (in billions)	2023	2022	2021
Assets under management rollforward			
Beginning balance	\$ 2,766	\$ 3,113	\$ 2,716
Net asset flows:			
Liquidity	242	(55)	68
Fixed income	70	13	36
Equity	70	35	85
Multi-asset	1	(9)	17
Alternatives	(1)	8	26
Market/performance/other impacts	274	(339)	165
Ending balance, December 31	\$ 3,422	\$ 2,766	\$ 3,113
Client assets rollforward			
Beginning balance	\$ 4,048	\$ 4,295	\$ 3,652
Net asset flows	490	49	389
Market/performance/other impacts	474	(296)	254
Ending balance, December 31	\$ 5,012	\$ 4,048	\$ 4,295

# **International metrics**

Year ended December 31,			
(in billions, except where otherwise noted)	2023	2022	2021
Total net revenue (in millions) <sup>(a)</sup>		-	
Europe/Middle East/Africa	\$ 3,377	\$ 3,240	\$ 3,571
Asia-Pacific	1,876	1,836	2,017
Latin America/Caribbean	985	967	886
Total international net revenue	6,238	6,043	6,474
North America	13,589	11,705	10,483
Total net revenue	\$ 19,827	\$ 17,748	\$ 16,957
Assets under management			
Europe/Middle East/Africa	\$ 539	\$ 487	\$ 561
Asia-Pacific	263	218	254
Latin America/Caribbean	86	69	79
Total international assets under management	888	774	894
North America	2,534	1,992	2,219
Total assets under management	\$ 3,422	\$ 2,766	\$ 3,113
Client assets			
Europe/Middle East/Africa	\$ 740	\$ 610	\$ 687
Asia-Pacific	406	331	381
Latin America/Caribbean	232	189	195
Total international client assets	1,378	1,130	1,263
North America	3,634	2,918	3,032
Total client assets	\$ 5,012	\$ 4,048	\$ 4,295

(a) Regional revenue is based on the domicile of the client.

The Corporate segment consists of Treasury and Chief Investment Office ("CIO") and Other Corporate. Treasury and CIO is predominantly responsible for measuring, monitoring, reporting and managing the Firm's liquidity, funding, capital, structural interest rate and foreign exchange risks.

Other Corporate includes staff functions and expense that is centrally managed as well as certain Firm initiatives and activities not solely aligned to a specific LOB. The major Other Corporate functions include Real Estate, Technology, Legal, Corporate Finance, Human Resources, Internal Audit, Risk Management, Compliance, Control Management, Corporate Responsibility and various Other Corporate groups.

#### Selected income statement and balance sheet data

ettettet meonie se		un				 
31, (in millions, except employees)		2023			2022	2021
Revenue						
Principal transactions	\$	302		\$	(227)	\$ 187
Investment securities gains/(losses)		(3,180)			(2,380)	(345)
All other income		3,010	(c)		809	226
Noninterest revenue		132			(1,798)	68
Net interest income		7,906	(c)		1,878	(3,551)
Total net revenue <sup>(a)</sup>		8,038			80	(3,483)
Provision for credit losses		171			22	81
Noninterest expense		5,601	(c)(d)		1,034	1,802
Income/(loss) before income tax expense/ (benefit)		2,266			(976)	(5,366)
Income tax expense/ (benefit)		(555)	(e)		(233)	(1,653)
Net income/(loss)	\$	2,821		\$	(743)	\$ (3,713)
Total net revenue						
Treasury and CIO		6,072			(439)	(3,464)
Other Corporate		1,966	(c)		519	(19)
Total net revenue	\$	8,038		\$	80	\$ (3,483)
Net income/(loss)						
Treasury and CIO		4,206			(197)	(3,057)
Other Corporate		(1,385)	(c)(d)		(546)	(656)
Total net income/(loss)	\$	2,821		\$	(743)	\$ (3,713)
Total assets (period- end)	\$1	,348,437		\$1	,328,219	\$ 1,518,100
Loans (period-end)		1,924			2,181	1,770
Deposits <sup>(b)</sup>		21,826			14,203	396
Employees		47,530			44,196	38,952

(a) Included tax-equivalent adjustments, predominantly driven by taxexempt income from municipal bonds, of \$211 million, \$235 million and \$257 million for the years ended December 31, 2023, 2022 and 2021, respectively.

- (b) Predominantly relates to the Firm's international consumer initiatives.
- (c) Includes the impact of the First Republic acquisition. Refer to Notes 6 and 34 for additional information.
- (d) Includes the FDIC special assessment. Refer to Note 6 for additional information.
- (e) Income taxes associated with the First Republic acquisition are reflected in the estimated bargain purchase gain.

### 2023 compared with 2022

Net income was \$2.8 billion, compared with a net loss of \$743 million in the prior year.

Net revenue was \$8.0 billion, compared with \$80 million in the prior year, predominantly driven by higher net interest income due to higher rates, partially offset by the impact of lower Firmwide average deposit balances.

Noninterest revenue was \$132 million, compared with a loss of \$1.8 billion in the prior year, driven by:

- the \$2.8 billion estimated bargain purchase gain associated with the First Republic acquisition,
- higher losses in the prior year on certain revenues associated with foreign exchange rate movements that are risk-managed by Treasury and CIO, and
- the impact of higher short-term cash deployment activities as a result of the current interest rate environment,

partially offset by

- higher net investment securities losses related to the sales of U.S. Treasuries and U.S. GSE and government agency MBS, associated with repositioning the investment securities portfolio, and
- lower net gains related to certain other Corporate investments.

The prior year included a gain on the sale of Visa B shares and proceeds from an insurance settlement.

Noninterest expense was \$5.6 billion, up \$4.6 billion, predominantly driven by:

- the \$2.9 billion FDIC special assessment,
- \$1.0 billion associated with First Republic, predominantly driven by integration and restructuring costs as well as expenses recorded in the second quarter of 2023 with respect to individuals associated with First Republic who did not become employees of the Firm until July 2, 2023,
- a greater benefit in the prior year on certain expenses associated with foreign exchange rate movements that are risk-managed by Treasury and CIO,
- · higher legal expenses, and
- higher costs associated with the Firm's international consumer growth initiatives,

#### partially offset by

· lower benefits-related and real estate expenses.

The net impact of movements in foreign exchange rates associated with the foreign exchange risk that was transferred to Treasury and CIO on certain revenues and expenses was not material to net income. Refer to Foreign Exchange Risk on page 66 for additional information.

Refer to Note 10 and Note 13 for additional information on the investment securities portfolio and the allowance for credit losses. The provision for credit losses was \$171 million, reflecting a net addition to the allowance for credit losses related to a single name exposure, which was subsequently charged off upon the restructuring of a loan.

The current period income tax benefit was driven by:

• the finalization of certain income tax regulations, other tax adjustments and tax benefits associated with tax audit settlements,

partially offset by

• the impact from changes in the level and mix of income and expenses subject to U.S. federal, state and local taxes that also impacted the Firm's tax reserves.

The income taxes associated with the First Republic acquisition are reflected in the estimated bargain purchase gain.

The prior period income tax benefit was driven by benefits related to tax audit settlements as well as other tax adjustments, partially offset by a change in the level and mix of income and expenses subject to U.S. federal, state and local taxes that also impacted the Firm's tax reserves.

Other Corporate also reflects the Firm's international consumer initiatives, which includes Chase U.K., the Firm's digital retail bank in the U.K.; Nutmeg, a digital wealth manager in the U.K.; and a 46% ownership stake in C6 Bank, a digital bank in Brazil.

# **Treasury and CIO overview**

Treasury and CIO is predominantly responsible for measuring, monitoring, reporting and managing the Firm's liquidity, funding, capital, structural interest rate and foreign exchange risks. The risks managed by Treasury and CIO arise from the activities undertaken by the Firm's four major reportable business segments to serve their respective client bases, which generate both on- and offbalance sheet assets and liabilities.

Treasury and CIO seeks to achieve the Firm's asset-liability management objectives generally by investing in highquality securities that are managed for the longer-term as part of the Firm's investment securities portfolio. Treasury and CIO also uses derivatives to meet the Firm's assetliability management objectives. Refer to Note 5 for further information on derivatives. In addition, Treasury and CIO manages the Firm's cash position primarily through deposits at central banks and investments in short-term instruments. Refer to Liquidity Risk Management on pages 102-109 for further information on liquidity and funding risk. Refer to Market Risk Management on pages 135-143 for information on interest rate and foreign exchange risks.

The investment securities portfolio predominantly consists of U.S. and non-U.S. government securities, U.S. GSE and government agency and nonagency mortgage-backed securities, collateralized loan obligations, obligations of U.S. states and municipalities and other ABS. At December 31, 2023, the Treasury and CIO investment securities portfolio, net of the allowance for credit losses, was \$569.2 billion, and the average credit rating of the securities comprising the portfolio was AA+ (based upon external ratings where available and, where not available, based primarily upon internal risk ratings). Refer to Note 10 for further information on the Firm's investment securities portfolio and internal risk ratings.

### Selected income statement and balance sheet data

As of or for the year ended December 31, (in millions)	2023	2022	2021
Investment securities losses	\$ (3,180)	\$ (2,380)	\$ (345)
Available-for-sale securities (average)	\$ 200,708	\$ 239,924	\$ 306,827
Held-to-maturity securities (average) <sup>(a)</sup>	402,010	412,180	285,086
Investment securities portfolio (average)	\$ 602,718	\$652,104	\$ 591,913
Available-for-sale securities (period-end)	\$ 199,354	(c) \$ 203,981	\$ 306,352
Held-to-maturity securities (period-end) <sup>(a)</sup>	369,848	425,305	363,707
Investment securities portfolio, net of allowance for credit losses (period- end) <sup>(b)</sup>	\$ 569,202	\$ 629,286	\$ 670,059

(a) Effective January 1, 2023, the Firm adopted new hedge accounting guidance. As permitted by the guidance, the Firm elected to transfer \$7.1 billion of HTM securities to AFS. During 2022 and 2021, the Firm transferred \$78.3 billion and \$104.5 billion of investment securities, respectively, from AFS to HTM for capital management purposes. Refer to Note 1 and Note 10 for additional information on the new hedge accounting guidance.

- (b) As of December 31, 2023, 2022 and 2021, the allowance for credit losses on investment securities was \$94 million, \$67 million and \$42 million, respectively.
- (c) As of December 31, 2023, included \$24.2 billion of AFS securities associated with First Republic. Refer to Note 34 for additional information.

# FIRMWIDE RISK MANAGEMENT

Risk is an inherent part of JPMorgan Chase's business activities. When the Firm extends a consumer or wholesale loan, advises customers and clients on their investment decisions, makes markets in securities, or offers other products or services, the Firm takes on some degree of risk. The Firm's overall objective is to manage its business, and the associated risks, in a manner that balances serving the interests of its clients, customers and investors, and protecting the safety and soundness of the Firm.

The Firm believes that effective risk management requires, among other things:

- Acceptance of responsibility, including identification and escalation of risks by all individuals within the Firm;
- Ownership of risk identification, assessment, data and management within each of the LOBs and Corporate; and
- A Firmwide risk governance and oversight structure.

The Firm follows a disciplined and balanced compensation framework with strong internal governance and independent oversight by the Board of Directors (the "Board"). The impact of risk and control issues is carefully considered in the Firm's performance evaluation and incentive compensation processes.

# **Risk governance framework**

The Firm's risk governance framework involves understanding drivers of risks, types of risks, and impacts of risks.



Drivers of risks are factors that cause a risk to exist. Drivers of risks include, but are not limited to, the economic environment, regulatory or government policy, competitor or market evolution, business decisions, process or judgment error, deliberate wrongdoing, dysfunctional markets, and natural disasters.

*Types of risks* are categories by which risks manifest themselves. The Firm's risks are generally categorized in the following four risk types:

- Strategic risk is the risk to earnings, capital, liquidity, or reputation associated with poorly designed or failed business plans or an inadequate response to changes in the operating environment.
- Credit and investment risk is the risk associated with the default or change in credit profile of a client, counterparty or customer; or loss of principal or a reduction in expected returns on investments, including consumer credit risk, wholesale credit risk, and investment portfolio risk.

- Market risk is the risk associated with the effect of changes in market factors, such as interest and foreign exchange rates, equity and commodity prices, credit spreads or implied volatilities, on the value of assets and liabilities held for both the short and long term.
- Operational risk is the risk of an adverse outcome resulting from inadequate or failed internal processes or systems; human factors; or external events impacting the Firm's processes or systems. Operational risk includes cybersecurity, compliance, conduct, legal, and estimations and model risk.

*Impacts of risks* are consequences of risks, both quantitative and qualitative. There may be many consequences of risks manifesting, including quantitative impacts such as a reduction in earnings and capital, liquidity outflows, and fines or penalties, or qualitative impacts such as damage to the Firm's reputation, loss of clients and customers, and regulatory and enforcement actions.

The Firm's risk governance framework is managed on a Firmwide basis. The Firm has an Independent Risk Management ("IRM") function, which is comprised of Risk Management and Compliance. The Firm's Chief Executive Officer ("CEO") appoints, subject to approval by the Risk Committee of the Board of Directors (the "Board Risk Committee"), the Firm's Chief Risk Officer ("CRO") to lead the IRM function and maintain the risk governance framework of the Firm. The framework is subject to approval by the Board Risk Committee through its review and approval of the Risk Governance and Oversight Policy.

The Firm's CRO oversees and delegates authority to the Firmwide Risk Executives ("FREs"), the Chief Risk Officers of the LOBs and Corporate ("LOB CROs"), and the Firm's Chief Compliance Officer ("CCO"), who, in turn, establish Risk Management and Compliance organizations, develop the Firm's risk governance policies and standards, and define and oversee the implementation of the Firm's risk governance framework. The LOB CROs oversee risks that arise in their LOBs and Corporate, while FREs oversee risks that span across the LOBs and Corporate, as well as functions and regions. Each area of the Firm giving rise to risk is expected to operate within the parameters identified by the IRM function, and within the risk and control standards established by its own management.

# Three lines of defense

The Firm's "three lines of defense" are as follows:

The first line of defense consists of each LOB, Treasury and CIO, and certain Other Corporate initiatives, including their aligned Operations, Technology and Control Management. The first line of defense owns the identification of risks within their respective organizations and the design and execution of controls to manage those risks. Responsibilities also include adherence to applicable laws, rules and regulations and implementation of the risk governance framework established by IRM, which may include policies, standards, limits, thresholds and controls.

The second line of defense is the IRM function, which is separate from the first line of defense and is responsible for independently measuring risk, as well as assessing and challenging the risk management practices of the first line of defense. IRM is also responsible for the identification of risks within its respective organization, adherence to applicable laws, rules and regulations and for the development and implementation of policies and standards with respect to its own processes.

The third line of defense is Internal Audit, an independent function that provides objective assessment of the adequacy and effectiveness of Firmwide processes, controls, governance and risk management. The Internal Audit function is headed by the General Auditor, who reports to the Audit Committee and administratively to the CEO.

In addition, there are other functions that contribute to the Firmwide control environment but are not considered part of a particular line of defense, including Finance, Human Resources and Legal. These other functions are responsible for the identification of risks within their respective organizations, adherence to applicable laws, rules and regulations and implementation of the risk governance framework established by IRM.

#### **Risk identification and ownership**

The LOBs and Corporate own the identification of risks within their respective organizations, as well as the design and execution of controls, including IRM-specified controls, to manage those risks. To support this activity, the Firm has a risk identification framework designed to facilitate each LOB and Corporate's responsibility to identify material risks inherent to the Firm's businesses and operational activities, catalog them in a central repository and review material risks on a regular basis. The IRM function reviews and challenges the LOB and Corporate's identified risks, maintains the central repository and provides the consolidated Firmwide results to the Firmwide Risk Committee ("FRC") and the Board Risk Committee.

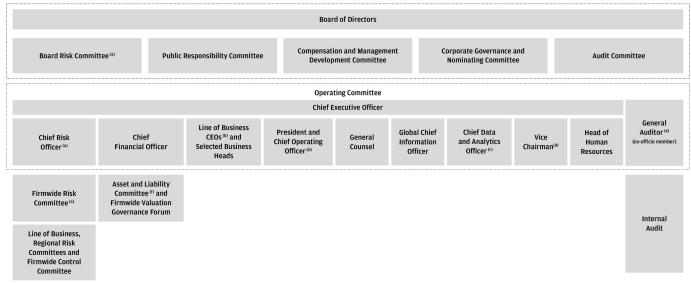
#### **Risk appetite**

The Firm's overall appetite for risk is governed by "Risk Appetite" frameworks for quantitative and qualitative risks. The Firm's risk appetite is periodically set and approved by senior management (including the CEO and CRO) and approved by the Board Risk Committee. Quantitative and qualitative risks are assessed to monitor and measure the Firm's capacity to take risk consistent with its stated risk appetite. Risk appetite results are reported to the Board Risk Committee.

# **Risk governance and oversight structure**

The independent status of the IRM function is supported by a risk governance and oversight structure that provides channels for the escalation of risks and issues to senior management, the FRC, and the Board of Directors, as appropriate.

The chart below illustrates the principal standing committees of the Board of Directors and key senior management-level committees in the Firm's risk governance and oversight structure. In addition, there are other committees, forums and channels of escalation that support the oversight of risk that are not shown in the chart below or described in this Form 10-K.



(a) The Firm's CRO may escalate directly to the Board Risk Committee. The Firmwide Risk Committee escalates to the Board Risk Committee, as appropriate

(b) As of December 31, 2023, the CEO of the Corporate & Investment Bank was also the Firm's President and Chief Operating Officer. Refer to Recent events on page 52 for further information.

(a) Effective February 12, 2024, the Global Head of Corporate Responsibility and Chairman of the Mid-Atlantic Region became a member of the Operating Committee, and the Vice Chairman

became an emeritus member of the Operating Committee. The General Auditor reports to the Audit Committee and administratively to the Firm's CEO

<sup>(f)</sup> The Asset and Liability Committee escalates to the Firm's CEO or the Board of Directors (including its committees)

The Firm's Operating Committee, which consists of the Firm's CEO, CRO, Chief Financial Officer ("CFO"), General Counsel, CEOs of the LOBs and other senior executives, is accountable to and may refer matters to the Firm's Board of Directors. The Operating Committee and certain other members of senior management are responsible for escalating to the Board the information necessary to facilitate the Board's exercise of its duties.

#### **Board oversight**

The Firm's Board of Directors actively oversees the business and affairs of the Firm. This includes monitoring the Firm's financial performance and condition and reviewing the strategic objectives and plans of the Firm. The Board carries out a significant portion of its oversight responsibilities through its principal standing committees, each of which consists solely of independent members of the Board. The Board Risk Committee is the principal committee that oversees risk matters. The Audit Committee oversees the control environment, and the Compensation & Management Development Committee oversees compensation and other management-related matters. Each committee of the Board oversees reputation risks, conduct risks, and environmental, social and governance ("ESG") matters within its scope of responsibility.

The JPMorgan Chase Bank, N.A. Board of Directors is responsible for the oversight of management of the bank. which it discharges both acting directly and through the principal standing committees of the Firm's Board of Directors. Risk and control oversight on behalf of JPMorgan Chase Bank N.A. is primarily the responsibility of the Board Risk Committee and the Audit Committee, respectively, and, with respect to compensation and other managementrelated matters, the Compensation & Management Development Committee.

The Board Risk Committee assists the Board in its oversight of management's responsibility to implement a global risk management framework reasonably designed to identify, assess and manage the Firm's risks. The Board Risk Committee's responsibilities include approval of applicable primary risk policies and review of certain associated frameworks, analysis and reporting established by management. Breaches in risk appetite and parameters, issues that may have a material adverse impact on the Firm, including capital and liquidity issues, and other significant risk-related matters are escalated to the Board Risk Committee, as appropriate.

The Audit Committee assists the Board in its oversight of management's responsibility to ensure that there is an effective system of controls reasonably designed to safeguard the Firm's assets and income, ensure the integrity of the Firm's financial statements, and maintain compliance with the Firm's ethical standards, policies, plans and procedures, and with laws, rules and regulations. It also assists the Board in its oversight of the qualifications. independence and performance of the Firm's independent registered public accounting firm, and of the performance of the Firm's Internal Audit function.

The Compensation & Management Development Committee ("CMDC") assists the Board in its oversight of the Firm's compensation principles and practices. The CMDC reviews and approves the Firm's compensation and qualified benefits programs. The Committee reviews the performance of Operating Committee members against their goals, and approves their compensation awards. In addition, the CEO's award is subject to ratification by the independent directors of the Board. The CMDC also reviews the development of and succession for key executives. As part of the Board's role of reinforcing, demonstrating and communicating the "tone at the top," the CMDC oversees the Firm's culture, including reviewing updates from management regarding significant conduct issues and any related actions with respect to employees, including compensation actions.

The Public Responsibility Committee oversees and reviews the Firm's positions and practices on public responsibility matters such as community investment, fair lending, sustainability, consumer practices and other public policy issues that reflect the Firm's values and character and could impact the Firm's reputation among its stakeholders. The Committee also provides guidance on these matters to management and the Board, as appropriate.

The Corporate Governance & Nominating Committee exercises general oversight with respect to the governance of the Board of Directors. It reviews the qualifications of and recommends to the Board proposed nominees for election to the Board. The Committee evaluates and recommends to the Board corporate governance practices applicable to the Firm. It also reviews the framework for assessing the Board's performance and self-evaluation.

# **Management oversight**

The Firm's senior management-level committees that are primarily responsible for key risk-related functions include:

The Firmwide Risk Committee ("FRC") is the Firm's highest management-level risk committee. It oversees the risks inherent in the Firm's business and provides a forum for discussion of topics and issues that are raised or escalated by its members and other committees.

The Firmwide Control Committee ("FCC") is an escalation committee for senior management to review and discuss the Firmwide compliance and operational risk environment including identified issues, compliance and operational risk metrics and significant events that have been escalated.

Line of Business and Regional Risk Committees are responsible for overseeing the governance, limits, and controls that have been established within the scope of their respective activities. These committees review the ways in which the particular LOB or the businesses operating in a particular region could be exposed to adverse outcomes, with a focus on identifying, accepting, escalating and/or requiring remediation of matters brought to these committees. Line of Business and Corporate Function Control Committees oversee the risk and control environment of their respective business or function, inclusive of Operational Risk, Compliance and Conduct Risks. As part of that mandate, they are responsible for reviewing indicators of elevated or emerging risks and other data that may impact the level of compliance and operational risk in a business or function, addressing key compliance and operational risk issues, with an emphasis on processes with control concerns and overseeing control remediation.

The Asset and Liability Committee ("ALCO") is responsible for overseeing the Firm's asset and liability management ("ALM"), including the activities and frameworks supporting management of the balance sheet, liquidity risk, interest rate risk, and capital risk.

The Firmwide Valuation Governance Forum ("VGF") is composed of senior finance and risk executives and is responsible for overseeing the management of risks arising from valuation activities conducted across the Firm.

# **Risk governance and oversight functions**

The Firm manages its risk through risk governance and oversight functions. The scope of a particular function or business activity may include one or more drivers, types and/or impacts of risk. For example, Country Risk Management oversees country risk which may be a driver of risk or an aggregation of exposures that could give rise to multiple risk types such as credit or market risk.

The following sections discuss the risk governance and oversight functions that have been established to manage the risks inherent in the Firm's business activities.

Risk governance and oversight functions	Page
Strategic Risk	90
Capital Risk	91-101
Liquidity Risk	102-109
Reputation Risk	110
Consumer Credit Risk	114-119
Wholesale Credit Risk	120-130
Investment Portfolio Risk	134
Market Risk	135-143
Country Risk	144-145
Climate Risk	146
Operational Risk	147-150
Compliance Risk	151
Conduct Risk	152
Legal Risk	153
Estimations and Model Risk	154

# STRATEGIC RISK MANAGEMENT

Strategic risk is the risk to earnings, capital, liquidity or reputation associated with poorly designed or failed business plans or an inadequate response to changes in the operating environment.

# Management and oversight

The Operating Committee, together with the senior leadership of each LOB and Corporate, are responsible for managing the Firm's most significant strategic risks. IRM engages regularly in strategic business discussions and decision-making, including participation in relevant business reviews and senior management meetings, risk and control committees and other relevant governance forums, and review of acquisitions and new business initiatives. The Board of Directors oversees management's strategic decisions, and the Board Risk Committee oversees IRM and the Firm's risk governance framework.

In the process of developing business plans and strategic initiatives, LOB and Corporate senior management identify the associated risks that are incorporated into the Firmwide Risk Identification framework and their impact on risk appetite.

In addition, IRM conducts a qualitative assessment of the LOB and Corporate strategic initiatives to assess their impact on the risk profile of the Firm.

The Firm's strategic planning process, which includes the development of the Firm's strategic plan and other strategic initiatives, is one component of managing the Firm's strategic risk. The strategic plan outlines the Firm's strategic framework and initiatives, and includes components such as budget, risk appetite, capital, earnings and asset-liability management objectives. Guided by the Firm's Business Principles, the Operating Committee and senior management teams in each LOB and Corporate review and update the strategic plan periodically, including evaluating the strategic framework and performance against prior-year initiatives, assessing the operating environment, refining existing strategies and developing new strategies.

The Firm's strategic plan, together with IRM's assessment, are provided to the Board as part of its review and approval of the Firm's strategic plan, and the plan is also reflected in the Firm's budget.

The Firm's balance sheet strategy, which focuses on riskadjusted returns, strong capital and robust liquidity, is also a component in the management of strategic risk. Refer to Capital Risk Management on pages 91-101 for further information on capital risk. Refer to Liquidity Risk Management on pages 102-109 for further information on liquidity risk. Refer to Reputation Risk Management on page 110 for further information on reputation risk.

# CAPITAL RISK MANAGEMENT

Capital risk is the risk that the Firm has an insufficient level or composition of capital to support the Firm's business activities and associated risks during normal economic environments and under stressed conditions.

A strong capital position is essential to the Firm's business strategy and competitive position. Maintaining a strong balance sheet to manage through economic volatility is a strategic imperative of the Firm's Board of Directors, CEO and Operating Committee. The Firm's "fortress balance sheet" philosophy focuses on risk-adjusted returns, strong capital and robust liquidity. The Firm's capital risk management strategy focuses on maintaining long-term stability to enable the Firm to build and invest in marketleading businesses, including in highly stressed environments. Senior management considers the implications on the Firm's capital prior to making significant decisions that could impact future business activities. In addition to considering the Firm's earnings outlook, senior management evaluates all sources and uses of capital with a view to ensuring the Firm's capital strength.

# Capital risk management

The Firm has a Capital Risk Management function whose primary objective is to provide independent oversight of capital risk across the Firm.

Capital Risk Management's responsibilities include:

- Defining, monitoring and reporting capital risk metrics;
- Establishing, calibrating and monitoring capital risk limits and indicators, including capital risk appetite;
- Developing processes to classify, monitor and report capital limit breaches;
- Performing assessments of the Firm's capital management activities, including changes made to the Contingency Capital Plan described below; and
- Conducting assessments of the Firm's regulatory capital framework intended to ensure compliance with applicable regulatory capital rules.

# **Capital management**

Treasury and CIO is responsible for capital management.

The primary objectives of the Firm's capital management are to:

- Maintain sufficient capital in order to continue to build and invest in the Firm's businesses through normal economic cycles and in stressed environments;
- Retain flexibility to take advantage of future investment opportunities;
- Promote the Parent Company's ability to serve as a source of strength to its subsidiaries;
- Ensure the Firm operates above the minimum regulatory capital ratios as well as maintain "well-capitalized" status for the Firm and its principal insured depository institution ("IDI") subsidiary, JPMorgan Chase Bank, N.A.

at all times under applicable regulatory capital requirements;

- · Meet capital distribution objectives; and
- Maintain sufficient capital resources to operate throughout a resolution period in accordance with the Firm's preferred resolution strategy.

The Firm addresses these objectives through:

- Establishing internal minimum capital requirements and maintaining a strong capital governance framework. The internal minimum capital levels consider the Firm's regulatory capital requirements as well as an internal assessment of capital adequacy, in normal economic cycles and in stress events;
- Retaining flexibility in order to react to a range of potential events; and
- Regularly monitoring the Firm's capital position and following prescribed escalation protocols, both at the Firm and material legal entity levels.

# Governance

Committees responsible for overseeing the Firm's capital management include the Capital Governance Committee, the Firmwide ALCO as well as regional ALCOs, and the CIO, Treasury and Corporate ("CTC") Risk Committee. In addition, the Board Risk Committee periodically reviews the Firm's capital risk tolerance. Refer to Firmwide Risk Management on pages 86-89 for additional discussion of the Firmwide ALCO and other risk-related committees.

# Capital planning and stress testing

Comprehensive Capital Analysis and Review The Federal Reserve requires the Firm, as a large Bank Holding Company ("BHC"), to submit at least annually a capital plan that has been reviewed and approved by the Board of Directors. The Federal Reserve uses Comprehensive Capital Analysis and Review ("CCAR") and other stress testing processes to assess whether large BHCs, such as the Firm, have sufficient capital during periods of economic and financial stress, and have robust, forwardlooking capital assessment and planning processes in place that address each BHC's unique risks to enable it to absorb losses under certain stress scenarios. Through CCAR, the Federal Reserve evaluates each BHC's capital adequacy and internal capital adequacy assessment processes ("ICAAP"), as well as its plans to make capital distributions, such as dividend payments or stock repurchases. The Federal Reserve uses results under the severely adverse scenario from its supervisory stress test to determine each firm's Stress Capital Buffer ("SCB") requirement for the coming year.

The Firm's current SCB requirement is 2.9%, and will remain in effect until September 30, 2024. The Firm's Standardized CET1 capital ratio requirement, including regulatory buffers, was 11.4% as of December 31, 2023.

Refer to Capital actions on page 99 for information on actions taken by the Firm's Board of Directors.

### Internal Capital Adequacy Assessment Process

Annually, the Firm prepares the ICAAP, which informs the Board of Directors of the ongoing assessment of the Firm's processes for managing the sources and uses of capital as well as compliance with supervisory expectations for capital planning and capital adequacy. The Firm's ICAAP integrates stress testing protocols with capital planning. The Firm's Audit Committee is responsible for reviewing and approving the capital planning framework.

Stress testing assesses the potential impact of alternative economic and business scenarios on the Firm's earnings and capital. Economic scenarios, and the parameters underlying those scenarios, are defined centrally and applied uniformly across the businesses. These scenarios are articulated in terms of macroeconomic factors, which are key drivers of business results; global market shocks, which generate short-term but severe trading losses; and idiosyncratic operational risk events. The scenarios are intended to capture and stress key vulnerabilities and idiosyncratic risks facing the Firm. In addition to CCAR and other periodic stress testing, management also considers tailored stress scenarios and sensitivity analyses, as necessary.

#### **Contingency Capital Plan**

The Firm's Contingency Capital Plan establishes the capital management framework for the Firm and specifies the principles underlying the Firm's approach towards capital management in normal economic conditions and in stressed environments. The Contingency Capital Plan defines how the Firm calibrates its targeted capital levels and meets minimum capital requirements, monitors the ongoing appropriateness of planned capital distributions, and sets out the capital contingency actions that are expected to be taken or considered at various levels of capital depletion during a period of stress.

# **Regulatory capital**

The Federal Reserve establishes capital requirements, including well-capitalized standards, for the Firm as a consolidated financial holding company. The Office of the Comptroller of the Currency ("OCC") establishes similar minimum capital requirements and standards for the Firm's principal IDI subsidiary, JPMorgan Chase Bank, N.A. The U.S. capital requirements generally follow the Capital Accord of the Basel Committee, as amended from time to time.

#### Basel III Overview

The capital rules under Basel III establish minimum capital ratios and overall capital adequacy standards for large and internationally active U.S. BHCs and banks, including the Firm and JPMorgan Chase Bank, N.A. The minimum amount of regulatory capital that must be held by BHCs and banks is determined by calculating RWA, which are on-balance sheet assets and off-balance sheet exposures, weighted according to risk. Under the rules currently in effect, two comprehensive approaches are prescribed for calculating RWA: a standardized approach ("Basel III Standardized"), and an advanced approach ("Basel III Advanced"). For each of these risk-based capital ratios, the capital adequacy of the Firm is evaluated against the lower of the Standardized or Advanced approaches compared to their respective regulatory capital ratio requirements.

In July 2023, the Federal Reserve, the OCC and the FDIC released a proposal to amend the risk-based capital framework, entitled "Regulatory capital rule: Amendments applicable to large banking organizations and to banking organizations with significant trading activity," which is referred to in this Form 10-K as "U.S. Basel III proposal". Under the proposal, changes to the framework would include replacement of the Advanced approach with an expanded risk-based approach, which would not permit the use of internal models for the calculation of RWA, other than for market risk. In addition, the stress capital buffer requirement would be applicable to both the expanded riskbased approach and the Standardized approach. The proposal would significantly revise risk-based capital requirements for all banks with assets of \$100 billion or more, including the Firm and other U.S. GSIBs. The proposed effective date is July 1, 2025, with a three-year transition period applicable to the expanded risk-based approach. Based on the Firm's understanding of the proposal, as applied to its Consolidated balance sheets as of June 30, 2023 (the reference date for a special data collection exercise conducted by the Federal Reserve), the estimated impact at the end of the transition period would increase RWA by approximately 30%, which would result in an approximately 25% increase to CET1 capital necessary to meet the Firm's CET1 ratio requirement, all else equal. These estimates do not reflect any actions that the Firm may take to mitigate the impact of the rule as currently proposed.

Pending the finalization of the U.S. Basel III proposal, the Firm expects that it will continue to build capital above the current levels, and therefore the CET1 target of 13.5% previously set by the Firm (which was with respect to the current Standardized RWA measure) is no longer meaningful. The Firm's quarterly capital ratios will vary dependent on market conditions and other factors. Under the requirements of the U.S. Basel III proposal, the new expanded risk-based approach, when fully phased-in, would be the Firm's binding constraint.

The current Basel III rules establish capital requirements for calculating credit risk RWA and market risk RWA, and in the case of Basel III Advanced, operational risk RWA. Key differences in the calculation of credit risk RWA between the Standardized and Advanced approaches are that for Basel III Advanced, credit risk RWA is based on risk-sensitive approaches which largely rely on the use of internal credit models and parameters, whereas for Basel III Standardized, credit risk RWA is generally based on supervisory riskweightings which vary primarily by counterparty type and asset class. Market risk RWA is generally calculated consistently between Basel III Standardized and Basel III Advanced. In addition to the RWA calculated under these approaches, the Firm may supplement such amounts to incorporate management judgment and feedback from its regulators.

As of December 31, 2023, the Advanced Total Capital ratio became the most binding constraint for the Firm's Basel III risk-based ratios, primarily reflecting the reduction in the Stress Capital Buffer requirement. However, as of December 31, 2023, with respect to the CET1 and Tier 1 risk-based ratios, the Standardized ratios are more binding than the Advanced ratios.

Basel III also includes a requirement for Advanced Approaches banking organizations, including the Firm, to calculate its SLR. As of the fourth quarter of 2023, the Firm's SLR became more binding than the Basel III riskbased ratios, primarily reflecting the reduction in the Stress Capital Buffer requirement. With the increase in the GSIB surcharge in the first quarter of 2024, the Firm expects the risk-based ratios to revert to being more binding than the SLR.

Refer to page 95 for additional information on GSIB surcharge and page 98 for additional information on SLR.

# *Other Key Regulatory Developments GSIB Surcharge*

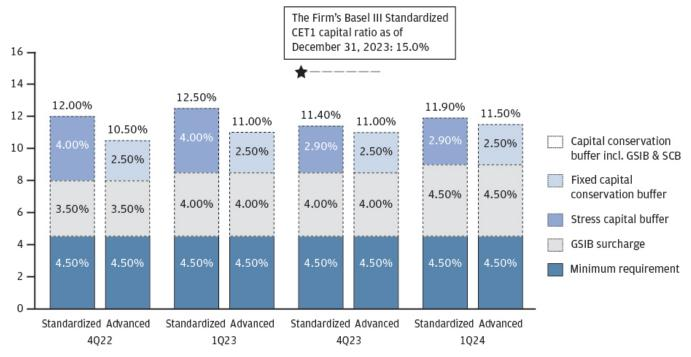
In July 2023, the Federal Reserve also released a proposal to amend the calculation of the GSIB surcharge. If adopted as proposed, these amendments would require the Firm to assess its GSIB surcharge on an annual basis, using the average of the quarterly surcharge calculations throughout the calendar year, with daily averaging required for certain measures within the surcharge calculation. Surcharge increments would be reduced from 50 bps to 10 bps and there would also be other technical amendments to the Method 2 calculation. The proposed amendments would revise risk-based capital requirements for the Firm and other U.S. GSIBs, and would become effective two calendar quarters after the adoption of the final rule. Refer to Risk-based Capital Regulatory Requirements on pages 94-95 for further information on the GSIB surcharge.

# TLAC and Eligible LTD Requirements

In August 2023, the Federal Reserve, the FDIC and the OCC released a proposal to expand the eligible long-term debt ("eligible LTD") and clean holding company requirements under the existing total loss-absorbing capacity ("TLAC") rule to apply to non-GSIB banks with \$100 billion or more in total consolidated assets. While U.S. GSIBs are already subject to these requirements, the proposal would reduce the amount of LTD with remaining maturities of less than two years that count towards a U.S. GSIB's TLAC requirement. The proposal would also expand the existing capital deduction framework for LTD issued by GSIBs to include LTD issued by non-GSIB banks subject to the LTD requirements.

### Risk-based Capital Regulatory Requirements

The following chart presents the Firm's Basel III CET1 capital ratio requirements under the Basel III rules currently in effect.



All banking institutions are currently required to have a minimum CET1 capital ratio of 4.5% of risk-weighted assets.

Certain banking organizations, including the Firm, are required to hold additional levels of capital to serve as a "capital conservation buffer". The capital conservation buffer incorporates a GSIB surcharge, a discretionary countercyclical capital buffer and a fixed capital conservation buffer of 2.5% for Advanced regulatory capital requirements, as well as a variable SCB requirement, floored at 2.5%, for Standardized regulatory capital requirements. Under the Federal Reserve's GSIB rule, the Firm is required to assess its GSIB surcharge on an annual basis under two separately prescribed methods based on data for the previous fiscal year-end, and is subject to the higher of the two. "Method 1" reflects the GSIB surcharge as prescribed by the Basel Committee's assessment methodology, and is calculated by the Financial Stability Board ("FSB") across five criteria: size, cross-jurisdictional activity, interconnectedness, complexity and substitutability. "Method 2", calculated by the Firm, modifies the Method 1 requirements to include a measure of short-term wholesale funding in place of substitutability, and introduces a GSIB score "multiplication factor". The following table presents the Firm's effective GSIB surcharge for the years ended December 31, 2024, 2023 and 2022.

	2024	2023	2022
Method 1	2.5 %	6	2.0 %
Method 2	4.5 %	6 4.0 %	3.5 %

On November 27, 2023, the FSB released its annual list of GSIBs based upon data as of December 31, 2022, which affirmed the Firm's Method 1 GSIB surcharge of 2.5%, which will be effective January 1, 2025, unless the Firm's Method 1 GSIB surcharge, as determined by the FSB, is lower based upon data as of December 31, 2023.

The Firm's Method 2 surcharge calculated using data as of December 31, 2021 is 4.5% (up from 4.0%), which became effective January 1, 2024. The Firm's estimated Method 2 surcharge calculated using data as of December 31, 2022 is 4.5%. Accordingly, based on the GSIB rule currently in effect, the Firm's effective GSIB surcharge increased to 4.5% on January 1, 2024.

The U.S. federal regulatory capital standards include a framework for setting a discretionary countercyclical capital buffer taking into account the macro financial environment in which large, internationally active banks function. As of December 31, 2023, the U.S. countercyclical capital buffer remained at 0%. The Federal Reserve will continue to review the buffer at least annually. The buffer can be increased if the Federal Reserve, FDIC and OCC determine that systemic risks are meaningfully above normal and can be calibrated up to an additional 2.5% of RWA subject to a 12-month implementation period.

Failure to maintain regulatory capital equal to or in excess of the risk-based regulatory capital minimum plus the capital conservation buffer (inclusive of the GSIB surcharge) and any countercyclical buffer will result in limitations to the amount of capital that the Firm may distribute, such as through dividends and common share repurchases, as well as on discretionary bonus payments for certain executive officers.

# Total Loss-Absorbing Capacity

The Federal Reserve's TLAC rule requires the U.S. GSIB toptier holding companies, including the Firm, to maintain minimum levels of external TLAC and eligible LTD. Refer to TLAC on page 100 for additional information.

# *Leverage-based Capital Regulatory Requirements Supplementary leverage ratio*

Banking organizations subject to the Basel III Advanced approach are currently required to have a minimum SLR of 3.0%. Certain banking organizations, including the Firm, are also required to hold an additional 2.0% leverage buffer. The SLR is defined as Tier 1 capital under Basel III divided by the Firm's total leverage exposure. Total leverage exposure is calculated by taking the Firm's total average on-balance sheet assets, less amounts permitted to be deducted for Tier 1 capital, and adding certain offbalance sheet exposures, as defined in regulatory capital rules. Refer to SLR on page 98 for additional information.

Failure to maintain an SLR equal to or greater than the regulatory requirement will result in limitations on the amount of capital that the Firm may distribute such as through dividends and common share repurchases, as well as on discretionary bonus payments for certain executive officers.

# Other regulatory capital

In addition to meeting the capital ratio requirements of Basel III, the Firm and its principal IDI subsidiary, JPMorgan Chase Bank, N.A. must also maintain minimum capital and leverage ratios in order to be "well-capitalized" under the regulations issued by the Federal Reserve and the Prompt Corrective Action requirements of the FDIC Improvement Act, respectively. Refer to Note 27 for additional information.

Additional information regarding the Firm's capital ratios, as well as the U.S. federal regulatory capital standards to which the Firm is subject, is presented in Note 27. Refer to the Firm's Pillar 3 Regulatory Capital Disclosures reports, which are available on the Firm's website, for further information on the Firm's current capital measures.

# Selected capital and RWA data

The following tables present the Firm's risk-based capital metrics under both the Basel III Standardized and Advanced approaches and leverage-based capital metrics. Refer to Note 27 for JPMorgan Chase Bank, N.A.'s risk-based and leverage-based capital metrics. First Republic Bank was not subject to Advanced approach regulatory capital requirements. As a result, for certain exposures associated with the First Republic acquisition, Advanced RWA and any impact on Advanced Total capital is calculated under the Standardized approach as permitted by the transition provisions in the U.S. capital rules. Refer to Note 34 for additional information on the First Republic acquisition.

		Standardized		Advanced					
(in millions, except ratios)	December 31, 2023	December 31, 2022	Capital ratio requirements <sup>(b)</sup>	December 31, 2023	December 31, 2022	Capital ratio requirements <sup>(b)</sup>			
Risk-based capital metrics: <sup>(a)</sup>									
CET1 capital	\$ 250,585	\$ 218,934		\$ 250,585	\$ 218,934				
Tier 1 capital	277,306	245,631		277,306	245,631				
Total capital	308,497	277,769		295,417 <sup>(c)</sup>	264,583				
Risk-weighted assets	1,671,995	1,653,538		1,669,156 <sup>(c)</sup>	1,609,773				
CET1 capital ratio	15.0 %	13.2 %	11.4 %	15.0 %	13.6 %	11.0 %			
Tier 1 capital ratio	16.6	14.9	12.9	16.6	15.3	12.5			
Total capital ratio	18.5	16.8	14.9	17.7	16.4	14.5			

(a) The capital metrics reflect the CECL capital transition provisions. Refer to Note 27 for additional information.

(b) Represents minimum requirements and regulatory buffers applicable to the Firm for the period ended December 31, 2023. For the period ended December 31, 2022, the Basel III Standardized CET1, Tier 1, and Total capital ratio requirements applicable to the Firm were 12.0%, 13.5%, and 15.5%, respectively; the Basel III Advanced CET1, Tier 1, and Total capital ratio requirements applicable to the Firm were 10.5%, 12.0%, and 14.0%, respectively. Refer to Note 27 for additional information.

(c) Includes the impacts of certain assets associated with First Republic to which the Standardized approach has been applied as permitted by the transition provisions in the U.S. capital rules.

Three months ended (in millions, except ratios)	Dece	mber 31, 2023	De	cember 31, 2022	Capital ratio requirements <sup>(c)</sup>
Leverage-based capital metrics: <sup>(a)</sup>					
Adjusted average assets <sup>(b)</sup>	\$	3,831,200	\$	3,703,873	
Tier 1 leverage ratio		7.2 %	ό	6.6 %	4.0 %
Total leverage exposure	\$	4,540,465	\$	4,367,092	
SLR		6.1 %	б	5.6 %	5.0 %

(a) The capital metrics reflect the CECL capital transition provisions. Refer to Note 27 for additional information.

(b) Adjusted average assets, for purposes of calculating the leverage ratios, includes quarterly average assets adjusted for on-balance sheet assets that are subject to deduction from Tier 1 capital, predominantly goodwill, inclusive of estimated equity method goodwill, and other intangible assets.
 (c) Descrete the subject to deduction from Tier 1 capital, predominantly goodwill, inclusive of estimated equity method goodwill, and other intangible assets.

(c) Represents minimum requirements and regulatory buffers applicable to the Firm. Refer to Note 27 for additional information.

# Capital components

The following table presents reconciliations of total stockholders' equity to Basel III CET1 capital, Tier 1 capital and Total capital as of December 31, 2023 and 2022.

2023 327,878 27,404 300,474 2,996 4,717	\$	2022 292,332 27,404 264,928
27,404 <b>300,474</b> 2,996	\$	27,404 264,928
<b>300,474</b> 2,996		264,928
2,996		- , -
, -		
, -		
4,717		2,510
		6,221
54,377		53,501
3,225		1,224
250,585		218,934
27,404		27,404
683		707
277,306	\$	245,631
11,779	\$	13,569
20,102		19,353
(690)		(784)
31,191	\$	32,138
308,497	\$	277,769
(13,080) <sup>(f)</sup>		(13,186)
18,111	\$	18,952
295,417	\$	264,583
	3,225 250,585 27,404 683 277,306 11,779 20,102 (690) 31,191 308,497 (13,080) <sup>(f)</sup> 18,111	3,225         250,585         27,404         683         277,306         \$         11,779         \$         20,102         (690)         31,191         \$         308,497         \$         (13,080)         \$

(a) Represents deferred tax liabilities related to tax-deductible goodwill and to identifiable intangibles created in nontaxable transactions, which are netted against goodwill and other intangibles when calculating CET1 capital.

- (b) As of December 31, 2023 and 2022, included a net benefit associated with cash flow hedges and debit valuation adjustments ("DVA") related to structured notes recorded in AOCI of \$4.3 billion and \$5.2 billion and the benefit from the CECL capital transition provisions of \$1.4 billion and \$2.2 billion, respectively.
- (c) Goodwill deducted from capital includes goodwill associated with equity method investments in nonconsolidated financial institutions based on regulatory requirements. Refer to page 134 for additional information on principal investment risk.
- (d) Represents the allowance for credit losses eligible for inclusion in Tier 2 capital up to 1.25% of credit risk RWA, including the impact of the CECL capital transition provision with any excess deducted from RWA. Refer to Note 27 for additional information on the CECL capital transition.
- (e) Represents an adjustment to qualifying allowance for credit losses for the excess of eligible credit reserves over expected credit losses up to 0.6% of credit risk RWA, including the impact of the CECL capital transition provision with any excess deducted from RWA.
- (f) Included an incremental \$655 million allowance for credit losses on certain assets associated with First Republic to which the Standardized approach has been applied, as permitted by the transition provisions in the U.S. capital rules.

# Capital rollforward

The following table presents the changes in Basel III CET1 capital, Tier 1 capital and Tier 2 capital for the year ended December 31, 2023.

Year ended December 31, (in millions)	2023
Standardized/Advanced CET1 capital at December 31, 2022	\$ 218,934
Net income applicable to common equity	48,051
Dividends declared on common stock	(12,055)
Net purchase of treasury stock	(8,881)
Changes in additional paid-in capital	1,084
Changes related to AOCI applicable to capital:	
Unrealized gains/(losses) on investment securities	5,381
Translation adjustments, net of hedges <sup>(a)</sup>	329
Fair value hedges	(101)
Defined benefit pension and other postretirement employee benefit ("OPEB") plans	373
Changes related to other CET1 capital adjustments <sup>(b)</sup>	(2,530)
Change in Standardized/Advanced CET1 capital	31,651
Standardized/Advanced CET1 capital at	
December 31, 2023	\$ 250,585
Standardized/Advanced Tier 1 capital at December 31, 2022	\$ 245,631
Change in CET1 capital <sup>(b)</sup>	31,651
Redemptions of noncumulative perpetual preferred stock	-
Other	24
Change in Standardized/Advanced Tier 1 capital	31,675
Standardized/Advanced Tier 1 capital at December 31, 2023	\$ 277,306
Standardized Tion 2 conital at December 21, 2022	¢ 22.120
Standardized Tier 2 capital at December 31, 2022 Change in long-term debt and other instruments qualifying	\$ 32,138
as Tier 2	(1,790)
Change in qualifying allowance for credit losses <sup>(b)</sup>	749
Other	94
Change in Standardized Tier 2 capital	(947)
Standardized Tier 2 capital at December 31, 2023	\$ 31,191
Standardized Total capital at December 31, 2023	\$ 308,497
Advanced Tier 2 capital at December 31, 2022	\$ 18,952
Change in long-term debt and other instruments qualifying as Tier 2	(1,790)
Change in qualifying allowance for credit losses $^{(b)(c)}$	855
Other	94
Change in Advanced Tier 2 capital	(841)
Advanced Tier 2 capital at December 31, 2023	\$ 18,111
Advanced Total capital at December 31, 2023	\$ 295,417

(a) Includes foreign currency translation adjustments and the impact of related derivatives.

(b) Includes the impact of the CECL capital transition provisions and the cumulative effect of changes in accounting principles. Refer to Note 27 for additional information on the CECL capital transition.

(c) Included an incremental \$655 million allowance for credit losses on certain assets associated with First Republic to which the Standardized approach has been applied, as permitted by the transition provisions in the U.S. capital rules.

# RWA rollforward

The following table presents changes in the components of RWA under Basel III Standardized and Advanced approaches for the year ended December 31, 2023. The amounts in the rollforward categories are estimates, based on the predominant driver of the change.

	 Standardized					Advanced							
Year ended December 31, 2023 (in millions)	 Credit risk RWA <sup>(c)</sup>	Ν	Market risk RWA		Total RWA		Credit risk RWA <sup>(c)(d)</sup>	М	arket risk RWA	Ope	erational risk RWA	т	otal RWA
December 31, 2022	\$ 1,568,536	\$	85,002	\$	1,653,538	\$	1,078,076	\$	85,432	\$	446,265 \$	\$	1,609,773
Model & data changes <sup>(a)</sup>	(11,024)		(4,883)		(15,907)		(11,313)		(4,883)		_		(16,196)
Movement in portfolio levels <sup>(b)</sup>	46,339		(11,975)		34,364		88,498		(11,946)		(973)		75,579
Changes in RWA	35,315		(16,858)		18,457		77,185		(16,829)		(973)		59,383
December 31, 2023	\$ 1,603,851	\$	68,144	\$	1,671,995	\$	1,155,261	\$	68,603	\$	445,292 \$	\$	1,669,156

(a) Model & data changes refer to material movements in levels of RWA as a result of revised methodologies and/or treatment per regulatory guidance (exclusive of rule changes).

(b) Movement in portfolio levels (inclusive of rule changes) refers to: for Credit risk RWA, changes in book size, impacts associated with the First Republic acquisition, including the benefit of the shared-loss agreements entered into with the FDIC, position roll-offs in legacy portfolios in Home Lending, changes in composition and credit quality, market movements, and deductions for excess eligible allowances for credit losses not eligible for inclusion in Tier 2 capital; for Market risk RWA, changes in position, market movements, and changes in the Firm's regulatory multiplier from Regulatory VaR backtesting exceptions; and for Operational risk RWA, updates to cumulative losses and macroeconomic model inputs.

(c) As of December 31, 2023 and 2022, the Basel III Standardized Credit risk RWA included wholesale and retail off balance-sheet RWA of \$208.5 billion and \$210.1 billion, respectively; and the Basel III Advanced Credit risk RWA included wholesale and retail off balance-sheet RWA of \$188.5 billion and \$180.8 billion, respectively.

(d) As of December 31, 2023, Credit risk RWA reflected approximately \$52.4 billion of RWA calculated under the Standardized approach for certain assets associated with First Republic as permitted by the transition provisions in the U.S. capital rules.

Refer to the Firm's Pillar 3 Regulatory Capital Disclosures reports, which are available on the Firm's website, for further information on Credit risk RWA, Market risk RWA and Operational risk RWA.

#### Supplementary leverage ratio

The following table presents the components of the Firm's SLR.

Three months ended (in millions, except ratio)	December 31 2023	· · ·
Tier 1 capital	\$ 277,306	\$ 245,631
Total average assets	3,885,632	3,755,271
Less: Regulatory capital adjustments <sup>(a)</sup>	54,432	51,398
Total adjusted average assets <sup>(b)</sup>	3,831,200	3,703,873
Add: Off-balance sheet exposures <sup>(c)</sup>	709,265	663,219
Total leverage exposure	\$4,540,465	\$4,367,092
SLR	6.1 %	<b>6</b> 5.6 %

(a) For purposes of calculating the SLR, includes quarterly average assets adjusted for on-balance sheet assets that are subject to deduction from Tier 1 capital, predominantly goodwill, inclusive of estimated equity method goodwill, other intangible assets and adjustments for the CECL capital transition provisions. Refer to Note 27 for additional information on the CECL capital transition.

- (b) Adjusted average assets used for the calculation of Tier 1 leverage ratio.
- (c) Off-balance sheet exposures are calculated as the average of the three month-end spot balances on applicable regulatory exposures during the reporting quarter. Refer to the Firm's Pillar 3 Regulatory Capital Disclosures reports for additional information.

# Line of business equity

Each business segment is allocated capital by taking into consideration a variety of factors including capital levels of similarly rated peers and applicable regulatory capital requirements. ROE is measured and internal targets for expected returns are established as key measures of a business segment's performance.

The Firm's current allocation methodology incorporates Basel III Standardized RWA and the GSIB surcharge, both under rules currently in effect, as well as a simulation of capital in a severe stress environment. At least annually, the assumptions, judgments and methodologies used to allocate capital are reassessed and, as a result, the capital allocated to the LOBs may change. As of January 1, 2024, changes to the Firm's line of business capital allocations are primarily a result of updates to the Firm's current capital requirements and changes in RWA for each LOB under rules currently in effect. In addition, the capital that the Firm has accumulated to meet the increased requirements of the U.S. Basel III proposal has generally been retained in Corporate.

The following table presents the capital allocated to each business segment.

# Line of business equity (Allocated capital)

			 Decem	ber	31,
(in billions)	Ja	nuary 1, 2024	2023 <sup>(a)</sup>		2022
Consumer & Community Banking	\$	54.5	\$ 55.5	\$	50.0
Corporate & Investment Bank		102.0	108.0		103.0
Commercial Banking		30.0	30.0		25.0
Asset & Wealth Management		15.5	17.0		17.0
Corporate		98.5	90.0		69.9
Total common stockholders' equity	\$	300.5	\$ 300.5	\$	264.9

(a) Includes the impact of the First Republic acquisition.

#### **Capital actions**

Common stock dividends

The Firm's common stock dividends are planned as part of the Capital Management governance framework in line with the Firm's capital management objectives.

The Firm's quarterly common stock dividend is currently \$1.05 per share. The Firm's dividends are subject to approval by the Board of Directors on a quarterly basis.

Refer to Note 21 and Note 26 for information regarding dividend restrictions.

The following table shows the common dividend payout ratio based on net income applicable to common equity.

Year ended December 31,	2023	2022	2021
Common dividend payout ratio	25 %	33 %	25 %

#### Common stock

Effective May 1, 2022, the Firm is authorized to purchase up to \$30 billion under its common share repurchase program previously approved by the Board of Directors, which was announced on April 13, 2022.

The following table sets forth the Firm's repurchases of common stock for the years ended December 31, 2023, 2022 and 2021.

Year ended December 31, (in millions)	2023	2022 <sup>(b)</sup>	2021 <sup>(c)</sup>
Total number of shares of common stock repurchased	69.5	23.1	119.7
Aggregate purchase price of common stock repurchases <sup>(a)</sup>	\$ 9,898	\$ 3,122	\$ 18,448

(a) Excludes excise tax and commissions. As part of the Inflation Reduction Act of 2022, a 1% excise tax was imposed on net share repurchases effective January 1, 2023.

(b) In the second half of 2022, the Firm temporarily suspended share repurchases, which it resumed under its current common share repurchase program in the first quarter of 2023.

(c) As directed by the Federal Reserve, total net repurchases and common stock dividends in the first and second quarter of 2021 were restricted and could not exceed the average of the Firm's net income for the four preceding calendar quarters. Effective July 1, 2021, the Firm became subject to the normal capital distribution restrictions provided under the regulatory capital framework. The Board of Directors' authorization to repurchase common shares is utilized at management's discretion, and the timing of purchases and the exact amount of common shares that may be repurchased is subject to various factors, including market conditions; legal and regulatory considerations affecting the amount and timing of repurchase activity; the Firm's capital position (taking into account goodwill and intangibles); internal capital generation; current and proposed future capital requirements; and alternative investment opportunities. The \$30 billion common share repurchase program approved by the Board does not establish specific price targets or timetables. The repurchase program may be suspended by management at any time; and may be executed through open market purchases or privately negotiated transactions, or utilizing Rule 10b5-1 plans, which are written trading plans that the Firm may enter into from time to time under Rule 10b5-1 of the Securities Exchange Act of 1934 and which allow the Firm to repurchase its common shares during periods when it may otherwise not be repurchasing common shares - for example, during internal trading blackout periods.

Refer to Part II, Item 5: Market for Registrant's Common Equity, Related Stockholder Matters and Issuer Purchases of Equity Securities on page 35 of the 2023 Form 10-K for additional information regarding repurchases of the Firm's equity securities.

Refer to capital planning and stress testing on page 91 for additional information.

# Preferred stock

Preferred stock dividends declared were \$1.5 billion for the year ended December 31, 2023, and \$1.6 billion for each of the years ended December 31, 2022 and 2021.

Refer to Note 21 for additional information on the Firm's preferred stock, including the issuance and redemption of preferred stock.

#### Subordinated Debt

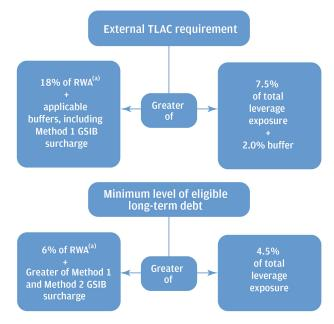
Refer to Long-term funding and issuance on page 108 and Note 20 for additional information on the Firm's subordinated debt.

# **Other capital requirements**

### Total Loss-Absorbing Capacity

The Federal Reserve's TLAC rule requires the U.S. GSIB toptier holding companies, including the Firm, to maintain minimum levels of external TLAC and eligible long-term debt.

The external TLAC requirements and the minimum level of eligible long-term debt requirements are shown below:



(a) RWA is the greater of Standardized and Advanced compared to their respective regulatory capital ratio requirements.

Failure to maintain TLAC equal to or in excess of the regulatory minimum plus applicable buffers will result in limitations on the amount of capital that the Firm may distribute, such as through dividends and common share repurchases, as well as on discretionary bonus payments for certain executive officers.

The following table presents the eligible external TLAC and eligible LTD amounts, as well as a representation of these amounts as a percentage of the Firm's total RWA and total leverage exposure applying the impact of the CECL capital transition provisions as of December 31, 2023 and 2022.

	 Decemb	er 31	, 2023		December 31, 2022				
(in billions, except ratio)	External TLAC		LTD		External TLAC		LTD		
Total eligible amount	\$ 513.8	\$	222.6	\$	486.0	\$	228.5		
% of RWA	30.7	%	13.3	%	29.4	%	13.8 %		
Regulatory requirements	23.0		10.0		22.5		9.5		
Surplus/ (shortfall)	\$ 129.2	\$	55.4	\$	114.0	\$	71.4		
% of total leverage exposure	11.3 (	%	4.9	%	11.1	%	5.2 %		
Regulatory requirements	9.5		4.5		9.5		4.5		
Surplus/ (shortfall)	\$ 82.5	\$	18.3	\$	71.2	\$	32.0		

Effective January 1, 2023, the Firm's regulatory requirements for TLAC to RWA and eligible LTD to RWA ratios increased by 50 bps to 23.0% and 10.0%, respectively, due to the increase in the Firm's GSIB requirements. Refer to Risk-based Capital Regulatory Requirements on pages 94-95 for further information on the GSIB surcharge.

Refer to Liquidity Risk Management on pages 102-109 for further information on long-term debt issued by the Parent Company.

Refer to Part I, Item 1A: Risk Factors on pages 9-33 of the 2023 Form 10-K for information on the financial consequences to holders of the Firm's debt and equity securities in a resolution scenario.

# U.S. broker-dealer regulatory capital

### J.P. Morgan Securities

JPMorgan Chase's principal U.S. broker-dealer subsidiary is J.P. Morgan Securities. J.P. Morgan Securities is subject to the regulatory capital requirements of Rule 15c3-1 under the Securities Exchange Act of 1934 (the "Net Capital Rule"). J.P. Morgan Securities is also registered as a futures commission merchant and is subject to regulatory capital requirements, including those imposed by the SEC, the Commodity Futures Trading Commission ("CFTC"), the Financial Industry Regulatory Authority ("FINRA") and the National Futures Association ("NFA").

J.P. Morgan Securities has elected to compute its minimum net capital requirements in accordance with the "Alternative Net Capital Requirements" of the Net Capital Rule.

The following table presents J.P. Morgan Securities' net capital:

December 31, 2023		
(in millions)	Actual	Minimum
Net Capital	\$ 27,865 \$	5,346

J.P. Morgan Securities is registered with the SEC as a security-based swap dealer and with the CFTC as a swap dealer. As a result of additional SEC and CFTC capital and financial reporting requirements for security-based swap dealers and swap dealers, J.P. Morgan Securities is subject to alternative minimum net capital requirements and required to hold "tentative net capital" in excess of \$5.0 billion. J.P. Morgan Securities is also required to notify the SEC and CFTC in the event that its tentative net capital is less than \$6.0 billion. Tentative net capital is net capital before deducting market and credit risk charges as defined by the Net Capital Rule. As of December 31, 2023, J.P. Morgan Securities maintained tentative net capital in excess of the minimum and notification requirements.

# Non-U.S. subsidiary regulatory capital

# J.P. Morgan Securities plc

J.P. Morgan Securities plc is a wholly-owned subsidiary of JPMorgan Chase Bank, N.A. and has authority to engage in banking, investment banking and broker-dealer activities. J.P. Morgan Securities plc is jointly regulated in the U.K. by the Prudential Regulation Authority ("PRA") and the Financial Conduct Authority ("FCA"). J.P. Morgan Securities plc is subject to the European Union ("EU") Capital Requirements Regulation ("CRR"), as adopted in the U.K., and the PRA capital rules, each of which have implemented Basel III and thereby subject J.P. Morgan Securities plc to its requirements.

The Bank of England requires that U.K. banks, including U.K. regulated subsidiaries of overseas groups, maintain minimum requirements for own funds and eligible liabilities ("MREL"). As of December 31, 2023, J.P. Morgan Securities plc was compliant with its MREL requirements. Effective January 1, 2023, J.P. Morgan Securities plc was required to meet the minimum Tier 1 leverage ratio requirement established by the PRA of 3.25%, plus regulatory buffers.

The following table presents J.P. Morgan Securities plc's risk-based and leverage-based capital metrics:

December 31, 2023		
(in millions, except ratios)	Actual	Regulatory Minimum ratios <sup>(a)</sup>
Total capital	\$ 52,522	
CET1 capital ratio	16.9 %	4.5 %
Tier 1 capital ratio	22.3	6.0
Total capital ratio	28.1	8.0
Tier 1 leverage ratio	7.3	<b>3.3</b> (b)

(a) Represents minimum Pillar 1 requirements specified by the PRA. J.P. Morgan Securities plc's capital ratios as of December 31, 2023 exceeded the minimum requirements, including the additional capital requirements specified by the PRA.

(b) At least 75% of the Tier 1 leverage ratio minimum must be met with CET1 capital.

# J.P. Morgan SE

JPMSE is a wholly-owned subsidiary of JPMorgan Chase Bank, N.A. and has authority to engage in banking, investment banking and markets activities. JPMSE is regulated by the European Central Bank as well as the local regulators in each of the countries in which it operates, and it is subject to EU capital requirements under Basel III.

JPMSE is required by the EU Single Resolution Board to maintain MREL. As of December 31, 2023, JPMSE was compliant with its MREL requirements.

The following table presents JPMSE's risk-based and leverage-based capital metrics:

December 31, 2023 (in millions, except ratios) Actual Minimum ratios <sup>(a)</sup>						
		Actual	MIIIIIIIIIIIIIIIIIIIIIIIIIIIIIIIIIIIIII			
Total capital	\$	44,158				
CET1 capital ratio		18.1 %	4.5 %			
Tier 1 capital ratio		18.1	6.0			
Total capital ratio		32.2	8.0			
Tier 1 leverage ratio		5.8	3.0			

(a) Represents minimum Pillar 1 requirements specified by the EU CRR. J.P. Morgan SE's capital and leverage ratios as of December 31, 2023 exceeded the minimum requirements, including the additional capital requirements specified by EU regulators.

# LIQUIDITY RISK MANAGEMENT

Liquidity risk is the risk that the Firm will be unable to meet its cash and collateral needs as they arise or that it does not have the appropriate amount, composition and tenor of funding and liquidity to support its assets and liabilities.

# Liquidity risk management

The Firm has a Liquidity Risk Management ("LRM") function whose primary objective is to provide independent oversight of liquidity risk across the Firm. Liquidity Risk Management's responsibilities include:

- Defining, monitoring and reporting liquidity risk metrics;
- Independently establishing and monitoring limits and indicators, including liquidity risk appetite;
- Developing a process to classify, monitor and report limit breaches;
- Performing an independent review of liquidity risk management processes to evaluate their adequacy and effectiveness;
- Monitoring and reporting internal Firmwide and legal entity liquidity stress tests, regulatory defined metrics, as well as liquidity positions, balance sheet variances and funding activities; and
- Approving or escalating for review new or updated liquidity stress assumptions.

# Liquidity management

Treasury and CIO is responsible for liquidity management.

The primary objectives of the Firm's liquidity management are to:

- Ensure that the Firm's core businesses and material legal entities are able to operate in support of client needs and meet contractual and contingent financial obligations through normal economic cycles as well as during stress events, and
- Manage an optimal funding mix and availability of liquidity sources.

The Firm addresses these objectives through:

- Analyzing and understanding the liquidity characteristics of the assets and liabilities of the Firm, LOBs, legal entities, as well as currencies, taking into account legal, regulatory, and operational restrictions;
- Developing internal liquidity stress testing assumptions;
- Defining and monitoring Firmwide and legal entityspecific liquidity strategies, policies, reporting and contingency funding plans;
- Managing liquidity within the Firm's approved liquidity risk appetite tolerances and limits;
- Managing compliance with regulatory requirements related to funding and liquidity risk; and
- Setting FTP in accordance with underlying liquidity characteristics of balance sheet assets and liabilities as well as certain off-balance sheet items.

As part of the Firm's overall liquidity management strategy, the Firm manages liquidity and funding using a centralized, global approach designed to:

- Optimize liquidity sources and uses;
- Monitor exposures;
- Identify constraints on the transfer of liquidity between the Firm's legal entities; and
- Maintain the appropriate amount of surplus liquidity at a Firmwide and legal entity level, where relevant.

# Governance

Committees responsible for liquidity governance include the Firmwide ALCO, as well as regional ALCOs, the Treasurer Committee, and the CTC Risk Committee. In addition, the Board Risk Committee reviews and recommends to the Board of Directors, for approval, the Firm's liquidity risk tolerances, liquidity strategy, and liquidity policy. Refer to Firmwide Risk Management on pages 86-89 for further discussion of ALCO and other risk-related committees.

# Internal stress testing

The Firm conducts internal liquidity stress testing that is intended to ensure that the Firm and its material legal entities have sufficient liquidity under a variety of adverse scenarios, including scenarios analyzed as part of the Firm's resolution and recovery planning. Internal stress tests are produced on a regular basis, and other stress tests are performed in response to specific market events or concerns. Liquidity stress tests assume all of the Firm's contractual financial obligations are met and take into consideration:

- Varying levels of access to unsecured and secured funding markets;
- Estimated non-contractual and contingent cash outflows;
- Credit rating downgrades;
- Collateral haircuts; and
- Potential impediments to the availability and transferability of liquidity between jurisdictions and material legal entities such as regulatory, legal or other restrictions.

Liquidity outflows are modeled across a range of time horizons and currency dimensions and contemplate both market and idiosyncratic stresses.

Results of stress tests are considered in the formulation of the Firm's funding plan and assessment of its liquidity position. The Parent Company acts as a source of funding for the Firm through equity and long-term debt issuances, and its intermediate holding company, JPMorgan Chase Holdings LLC (the "IHC"), provides funding to support the ongoing operations of the Parent Company and its subsidiaries. The Firm maintains liquidity at the Parent Company, the IHC, and operating subsidiaries at levels sufficient to comply with liquidity risk tolerances and minimum liquidity requirements, and to manage through periods of stress when access to normal funding sources may be disrupted.

## **Contingency funding plan**

The Firm's Contingency Funding Plan ("CFP") sets out the strategies for addressing and managing liquidity resource needs during a liquidity stress event and incorporates liquidity risk limits, indicators and risk appetite tolerances. The CFP also identifies the alternative contingent funding and liquidity resources available to the Firm and its legal entities in a period of stress.

### LCR and HQLA

The LCR rule requires that the Firm and JPMorgan Chase Bank, N.A. maintain an amount of eligible HQLA that is sufficient to meet their respective estimated total net cash outflows over a prospective 30 calendar-day period of significant stress. Eligible HQLA, for purposes of calculating the LCR, is the amount of unencumbered HQLA that satisfy certain operational considerations as defined in the LCR rule. HQLA primarily consist of cash and certain high-quality liquid securities as defined in the LCR rule.

Under the LCR rule, the amount of eligible HQLA held by JPMorgan Chase Bank, N.A. that is in excess of its standalone 100% minimum LCR requirement, and that is not transferable to non-bank affiliates, must be excluded from the Firm's reported eligible HQLA.

Estimated net cash outflows are based on standardized stress outflow and inflow rates prescribed in the LCR rule, which are applied to the balances of the Firm's assets, sources of funds, and obligations. The LCR for both the Firm and JPMorgan Chase Bank, N.A. is required to be a minimum of 100%. The following table summarizes the Firm and JPMorgan Chase Bank, N.A.'s average LCR for the three months ended December 31, 2023, September 30, 2023 and December 31, 2022 based on the Firm's interpretation of the LCR framework.

		Three months ended					
Average amount (in millions)	December 31, 2023		September 30, 2023		December 31 2022		
JPMorgan Chase & Co.:							
HQLA							
Eligible cash <sup>(a)</sup>	\$	485,263	\$	402,663	\$	542,847	
Eligible securities <sup>(b)(c)</sup>		313,365		378,702		190,201	
Total HQLA <sup>(d)</sup>	\$	798,628	\$	781,365	\$	733,048	
Net cash outflows	\$	704,857	\$	696,668	\$	652,580	
LCR		113 %		112 %		112 %	
Net excess eligible HQLA <sup>(d)</sup>	\$	93,771	\$	84,697	\$	80,468	

#### JPMorgan Chase Bank, N.A.:

LCR	129 9	123 %		151 %	
Net excess eligible HQLA	\$ 215,190	\$	167,096	\$	356,733

(a) Represents cash on deposit at central banks, primarily the Federal Reserve Banks.

(b) Eligible HQLA securities may be reported in securities borrowed or purchased under resale agreements, trading assets, or investment securities on the Firm's Consolidated balance sheets. For purposes of calculating the LCR, HQLA securities are included at fair value, which may differ from the accounting treatment under U.S. GAAP.

- (c) Predominantly U.S. Treasuries, U.S. GSE and government agency MBS, and sovereign bonds net of regulatory haircuts under the LCR rule.
- (d) Excludes average excess eligible HQLA at JPMorgan Chase Bank, N.A. that are not transferable to non-bank affiliates.

JPMorgan Chase Bank, N.A.'s average LCR increased during the three months ended December 31, 2023, compared with the three months ended September 30, 2023, driven by CIB market activities, partially offset by loan growth.

JPMorgan Chase Bank, N.A.'s average LCR for the three months ended December 31, 2023 decreased compared with the three months ended December 31, 2022, reflecting a decrease in JPMorgan Chase Bank, N.A.'s HQLA as a result of a reduction in cash due to a decline in average deposits and loan growth, as well as the impact of First Republic and lower market values of HQLA-eligible investment securities. These impacts were partially offset by CIB markets activities.

Refer to Note 10 and Note 34 for additional information on the Firm's investment securities portfolio and the First Republic acquisition.

Actions by the Federal Reserve have impacted depositor behavior, resulting in reductions to system-wide deposits, including those held by the Firm. Each of the Firm and JPMorgan Chase Bank, N.A.'s average LCR may fluctuate from period to period due to changes in their respective eligible HQLA and estimated net cash outflows as a result of ongoing business activity and from the continued impacts of Federal Reserve actions as well as other factors. Refer to the Firm's U.S. LCR Disclosure reports, which are available on the Firm's website, for a further discussion of the Firm's LCR.

# **Liquidity sources**

In addition to the assets reported in the Firm's eligible HQLA discussed above, the Firm had unencumbered marketable securities, such as equity and debt securities, that the Firm believes would be available to raise liquidity. This includes excess eligible HQLA securities at JPMorgan Chase Bank, N.A. that are not transferable to non-bank affiliates. The fair value of these securities was approximately \$649 billion and \$694 billion as of December 31, 2023 and 2022, respectively, although the amount of liquidity that could be raised at any particular time would be dependent on prevailing market conditions. The decrease compared to December 31, 2022, was driven by a reduction in excess eligible HQLA securities at JPMorgan Chase Bank, N.A., partially offset by an increase in unencumbered AFS securities.

As of December 31, 2023 and 2022, the Firm had approximately \$1.4 trillion of available cash and securities comprised of eligible end-of-period HQLA, excluding the impact of regulatory haircuts of \$798.0 billion and \$735.5 billion, respectively, and unencumbered marketable securities with a fair value of approximately \$649 billion and \$694 billion, respectively.

The Firm also had available borrowing capacity at the Federal Home Loan Banks ("FHLBs") and the discount window at the Federal Reserve Banks as a result of collateral pledged by the Firm to such banks of approximately \$340 billion and \$323 billion as of December 31, 2023 and 2022, respectively. This borrowing capacity excludes the benefit of cash and securities reported in the Firm's eligible HQLA or other unencumbered securities that are currently pledged at the Federal Reserve Banks discount window and other central banks. Available borrowing capacity increased from December 31, 2022 primarily due to a higher amount of wholesale loans pledged at the Federal Reserve Banks. Although available, the Firm does not view this borrowing capacity at the Federal Reserve Banks discount window and the other central banks as a primary source of liquidity.

# NSFR

The net stable funding ratio ("NSFR") is a liquidity requirement for large banking organizations that is intended to measure the adequacy of "available" stable funding that is sufficient to meet their "required" amounts of stable funding over a one-year horizon. For the three months ended December 31, 2023, both the Firm and JPMorgan Chase Bank, N.A. were compliant with the 100% minimum NSFR requirement, based on the Firm's interpretation of the final rule. Refer to the Firm's U.S. NSFR Disclosure report covering December 31, 2023 and September 30, 2023 on the Firm's website for additional information.

# Funding

# Sources of funds

Management believes that the Firm's unsecured and secured funding capacity is sufficient to meet its on- and off-balance sheet obligations, which includes both short- and long-term cash requirements.

The Firm funds its global balance sheet through diverse sources of funding including stable deposits, secured and unsecured funding in the capital markets and stockholders' equity. Deposits are the primary funding source for JPMorgan Chase Bank, N.A. Additionally, JPMorgan Chase Bank, N.A. may access funding through short- or long-term secured borrowings, the issuance of unsecured long-term debt, or from borrowings from the IHC. The Firm's non-bank subsidiaries are primarily funded from long-term unsecured borrowings and short-term secured borrowings which are primarily securities loaned or sold under repurchase agreements. Excess funding is invested by Treasury and CIO in the Firm's investment securities portfolio or deployed in cash or other short-term liquid investments based on their interest rate and liquidity risk characteristics.

Refer to Note 28 for additional information on off-balance sheet obligations.

# Deposits

The table below summarizes, by LOB and Corporate, the period-end and average deposit balances as of and for the years ended December 31, 2023 and 2022.

As of or for the year ended December 31,	Average			
(in millions)	<b>2023</b> 202	<b>2023</b> 2022		
Consumer & Community Banking	<b>\$ 1,094,738</b> \$ 1,131,61	1 <b>\$ 1,126,552</b> \$ 1,162,680		
Corporate & Investment Bank	<b>777,638</b> 689,89	3 <b>728,537</b> 739,700		
Commercial Banking	<b>273,254</b> 271,34	<b>2 267,758</b> 294,180		
Asset & Wealth Management	<b>233,232</b> 233,13	0 <b>216,178</b> 261,489		
Corporate	<b>21,826</b> 14,20	3 <b>20,042</b> 9,866		
Total Firm	<b>\$ 2,400,688</b> \$ 2,340,17	9 <b>\$ 2,359,067</b> \$ 2,467,915		

The Firm believes that deposits provide a stable source of funding and reduce the Firm's reliance on the wholesale funding markets. A significant portion of the Firm's deposits are consumer deposits and wholesale operating deposits, which are both considered to be stable sources of liquidity. Wholesale operating deposits are generally considered to be stable sources of liquidity because they are generated from customers that maintain operating service relationships with the Firm.

The Firm believes that average deposit balances are generally more representative of deposit trends than periodend deposit balances. However, during periods of market disruption, average deposit trends may be impacted.

Average deposits were lower for the year ended December 31, 2023 compared to the year ended December 31, 2022, reflecting the net impact of:

- lower balances in AWM due to continued migration into higher-yielding investments driven by the higher interest rate environment, partially offset by growth from new and existing customers as a result of new product offerings and the impact of First Republic,
- a decline in CCB reflecting higher customer spending, largely offset by the impact of First Republic,
- a decrease in CB due to continued deposit attrition as clients seek higher-yielding investments, partially offset by the retention of inflows associated with disruptions in the market in the first quarter of 2023,
- a decline in CIB due to deposit attrition, including actions taken to reduce certain deposits, predominantly offset by

net issuances of structured notes as a result of client demand, and

• growth in Corporate related to the Firm's international consumer initiatives.

**Period-end deposits** increased from December 31, 2022, reflecting the net impact of:

- higher balances in CIB due to net issuances of structured notes as a result of client demand, as well as deposit inflows from client-driven activities in Payments and Securities Services, partially offset by deposit attrition, including actions taken to reduce certain deposits,
- growth in Corporate related to the Firm's international consumer initiatives,
- lower balances in CCB reflecting higher customer spending,
- a decline in AWM due to continued migration into higheryielding investments driven by the higher interest rate environment, predominantly offset by growth from new and existing customers as a result of new product offerings, and
- a decrease in CB due to continued deposit attrition as clients seek higher-yielding investments, predominantly offset by the retention of inflows associated with disruptions in the market in the first quarter of 2023.

The net increase also included \$61 billion of deposits associated with First Republic, primarily reflected in CCB, AWM and CB.

Refer to Business Segment Results on pages 65-85 and Note 34 for additional information on the First Republic acquisition.

Refer to the Firm's Consolidated Balance Sheets Analysis and the Business Segment Results on pages 58-60 and pages 65-85, respectively, for further information on deposit and liability balance trends. Refer to Note 3 for further information on structured notes.

Certain deposits are covered by insurance protection that provides additional funding stability and results in a benefit to the LCR. Deposit insurance protection may be available to depositors in the countries in which the deposits are placed. For example, the Federal Deposit Insurance Corporation ("FDIC") provides deposit insurance protection for deposits placed in a U.S. depository institution. At December 31, 2023 and 2022, the Firmwide estimated uninsured deposits were \$1,331.9 billion and \$1,383.7 billion, respectively, primarily reflecting wholesale operating deposits. Total uninsured deposits include time deposits. The table below presents an estimate of uninsured U.S. and non-U.S. time deposits, and their remaining maturities. The Firm's estimates of its uninsured U.S. time deposits are based on data that the Firm calculates periodically under applicable FDIC regulations. For purposes of this presentation, all non-U.S. time deposits are deemed to be uninsured.

		1ber 31, 023	December 31, 2022		
(in millions)	U.S.	U.S. Non-U.S.		Non-U.S.	
Three months or less	\$ 82,719	\$ 77,466	\$ 43,513	\$ 68,765	
Over three months but within 6 months	17,736	5,358	8,670	3,658	
Over six months but within 12 months	10,294	4,820	7,035	2,850	
Over 12 months	710	2,543	787	2,634	
Total	\$111,459	\$ 90,187	\$ 60,005	\$ 77,907	

The table below shows the loan and deposit balances, the loans-to-deposits ratios, and deposits as a percentage of total liabilities, as of December 31, 2023 and 2022.

As of December 31, (in billions except ratios)	2023	2022		
Deposits	\$ 2,400.7	\$	2,340.2	
Deposits as a % of total liabilities	68 %	69 %		
Loans	\$ \$ 1,323.7 \$		1,135.6	
Loans-to-deposits ratio	55 %	49 %		

The following table provides a summary of the average balances and average interest rates of JPMorgan Chase's deposits for the years ended December 31, 2023, 2022, and 2021.

(Unaudited) Year ended December 31,	Average balances			Average interest rates			
(in millions, except interest rates)	2023	2022	2021	2023	2022	2021	
U.S. offices							
Noninterest-bearing	\$ 635,791	\$ 691,206	\$ 648,170	NA	NA	NA	
Interest-bearing							
Demand <sup>(a)</sup>	279,725	324,512	322,122	3.50 %	0.92 %	0.06 %	
Savings <sup>(b)</sup>	864,558	971,788	930,866	1.10	0.28	0.06	
Time	145,827	62,022	48,628	4.74	2.07	0.26	
Total interest-bearing deposits	1,290,110	1,358,322	1,301,616	2.03	0.52	0.07	
Total deposits in U.S. offices	1,925,901	2,049,528	1,949,786	1.36	0.34	0.05	
Non-U.S. offices							
Noninterest-bearing	24,747	28,043	26,315	NA	NA	NA	
Interest-bearing							
Demand	321,976	324,740	313,304	2.71	0.57	(0.10)	
Time	86,443	65,604	57,749	5.82	1.85	(0.09)	
Total interest-bearing deposits	408,419	390,344	371,053	3.37	0.78	(0.10)	
Total deposits in non-U.S. offices	433,166	418,387	397,368	3.18	0.73	(0.09)	
Total deposits	\$ 2,359,067	\$ 2,467,915	\$ 2,347,154	1.70 %	0.41 %	0.02 %	

(a) Includes Negotiable Order of Withdrawal accounts, and certain trust accounts.

(b) Includes Money Market Deposit Accounts.

Refer to Note 17 for additional information on deposits.

The following table summarizes short-term and long-term funding, excluding deposits, as of December 31, 2023 and 2022, and average balances for the years ended December 31, 2023 and 2022. Refer to the Consolidated Balance Sheets Analysis on pages 58-60 and Note 11 for additional information.

#### Sources of funds (excluding deposits)

As of or for the year ended December 31,				Ave	erage	
(in millions)	2023		2022	2023		2022
Commercial paper	\$ 14,737		\$ 12,557	\$ 12,675	\$	16,151
Other borrowed funds	8,200		8,418	9,712		12,250
Federal funds purchased	787		1,684	1,754		1,567
Total short-term unsecured funding	\$ 23,724		\$ 22,659	\$ 24,141	\$	29,968
Securities sold under agreements to repurchase <sup>(a)</sup>	\$ 212,804		\$ 198,382	\$ 249,661	\$	236,192
Securities loaned <sup>(a)</sup>	2,944		2,547	4,671		5,003
Other borrowed funds	21,775	(g)	23,052	22,010		25,211
Obligations of Firm-administered multi-seller conduits <sup>(b)</sup>	17,781		9,236	14,918		7,387
Total short-term secured funding	\$ 255,304		\$ 233,217	\$ 291,260	\$	273,793
Senior notes	\$ 191,202		\$ 188,025	\$ 181,803	\$	189,047
Subordinated debt	19,708		21,803	20,374		20,125
Structured notes <sup>(c)</sup>	86,056		70,839	76,574		68,656
Total long-term unsecured funding	\$ 296,966		\$ 280,667	\$ 278,751	\$	277,828
Credit card securitization <sup>(b)</sup>	\$ 2,998		\$ 1,999	\$ 1,634	\$	1,950
FHLB advances	41,246	(g)	11,093	28,865		11,103
Purchase Money Note <sup>(d)</sup>	48,989		NA	\$ 32,829		NA
Other long-term secured funding <sup>(e)</sup>	4,624		4,105	4,513		3,837
Total long-term secured funding	\$ 97,857		\$ 17,197	\$ 67,841	\$	16,890
Preferred stock <sup>(f)</sup>	\$ 27,404		\$ 27,404	\$ 27,404	\$	31,893
Common stockholders' equity <sup>(f)</sup>	\$ 300,474		\$ 264,928	\$ 282,056	\$	253,068

(a) Primarily consists of short-term securities loaned or sold under agreements to repurchase.

(b) Included in beneficial interests issued by consolidated variable interest entities on the Firm's Consolidated balance sheets.

(c) Includes certain TLAC-eligible long-term unsecured debt issued by the Parent Company.

(d) Reflects the Purchase Money Note associated with the First Republic acquisition on May 1, 2023. Refer to Note 34 for additional information.

(e) Includes long-term structured notes which are secured.

(f) Refer to Capital Risk Management on pages 91-101, Consolidated statements of changes in stockholders' equity on page 169, Note 21 and Note 22 for additional information on preferred stock and common stockholders' equity.

(g) As of December 31, 2023, included short-term and long-term FHLB advances of \$500 million and \$23.2 billion, respectively, associated with First Republic. Refer to Note 34 for additional information.

#### Short-term funding

The Firm's sources of short-term secured funding primarily consist of securities loaned or sold under agreements to repurchase. These instruments are secured predominantly by high-quality securities collateral, including governmentissued debt and U.S. GSE and government agency MBS. Securities sold under agreements to repurchase increased at December 31, 2023, compared with December 31, 2022, reflecting the impact of a lower level of netting on reduced repurchase activity.

The balances associated with securities loaned or sold under agreements to repurchase fluctuate over time due to investment and financing activities of clients, the Firm's demand for financing, the ongoing management of the mix of the Firm's liabilities, including its secured and unsecured financing (for both the investment securities and marketmaking portfolios), and other market and portfolio factors. The Firm's sources of short-term unsecured funding primarily consist of issuances of wholesale commercial paper and other borrowed funds.

The increase in period-end commercial paper and the decrease in average balances for the year ended December 31, 2023 compared to the respective prior year periods were due to changes in net issuance levels primarily for short-term liquidity management.

The decrease in average secured other borrowed funds for the year ended December 31, 2023 compared to the prior year period was primarily due to lower financing of Markets activities.

#### Long-term funding and issuance

Long-term funding provides an additional source of stable funding and liquidity for the Firm. The Firm's long-term funding plan is driven primarily by expected client activity, liquidity considerations and regulatory requirements, including TLAC. Long-term funding objectives include maintaining diversification, maximizing market access and optimizing funding costs. The Firm evaluates various funding markets, tenors and currencies in creating its optimal long-term funding plan.

The significant majority of the Firm's total outstanding long-term debt has been issued by the Parent Company to provide flexibility in support of the funding needs of both bank and non-bank subsidiaries. The Parent Company advances substantially all net funding proceeds to its subsidiary, the IHC. The IHC does not issue debt to external counterparties. For the year ended December 31, 2023, the increase in period-end structured notes compared to the prior year period was attributable to net issuances of structured notes in Markets due to client demand and an increase in fair value.

The following table summarizes long-term unsecured issuance and maturities or redemptions for the years ended December 31, 2023 and 2022. Refer to Note 20 for additional information on the IHC and long-term debt.

Long-term unsecured funding				
Year ended December 31,	 2023	2022	2023	2022
(Notional in millions)	Parent Comp	any	Subsidiarie	S
Issuance				
Senior notes issued in the U.S. market	\$ 14,256 \$	32,600	\$ 3,750 \$	-
Senior notes issued in non-U.S. markets	2,141	2,752	_	-
Total senior notes	16,397	35,352	3,750	-
Subordinated debt	-	3,500	_	-
Structured notes <sup>(a)</sup>	3,013	2,535	35,281	35,577
Total long-term unsecured funding – issuance	\$ 19,410 \$	41,387	\$ 39,031 \$	35,577
Maturities/redemptions				
Senior notes	\$ 21,483 \$	16,700	\$ 67 \$	65
Subordinated debt	2,090	_	-	-
Structured notes	1,532	1,594	28,777	25,481
Total long-term unsecured funding - maturities/redemptions	\$ 25,105 \$	18,294	\$ <b>28,844</b> \$	25,546

(a) Includes certain TLAC-eligible long-term unsecured debt issued by the Parent Company.

The Firm can also raise secured long-term funding through securitization of consumer credit card loans and FHLB advances. The following table summarizes the securitization issuance, the FHLB advances, and their respective maturities or redemptions, as applicable for the years ended December 31, 2023 and 2022. Additionally, the table includes the FHLB advances and Purchase Money Note associated with First Republic. Refer to Note 34 for additional information.

#### Long-term secured funding

Year ended December 31,	 Issu	lance		Maturities/	tions	
(in millions)	2023		2022	2023		2022
Credit card securitization	\$ 1,998	\$	999 <b>\$</b>	1,000	\$	1,400
FHLB advances	39,775		_	9,485		14
Purchase Money Note <sup>(a)</sup>	50,000		NA	_		NA
Other long-term secured funding <sup>(b)</sup>	991		476	432		268
Total long-term secured funding	\$ 92,764	\$	1,475 <b>\$</b>	10,917	\$	1,682

(a) Reflects the Purchase Money Note associated with the First Republic acquisition. Refer to Note 34 for additional information.

(b) Includes long-term structured notes that are secured.

The Firm's wholesale businesses also securitize loans for client-driven transactions; those client-driven loan securitizations are not considered to be a source of funding for the Firm and are not included in the table above. Refer to Note 14 for a further description of client-driven loan securitizations.

## **Credit ratings**

The cost and availability of financing are influenced by credit ratings. Reductions in these ratings could have an adverse effect on the Firm's access to liquidity sources, increase the cost of funds, trigger additional collateral or funding requirements and decrease the number of investors and counterparties willing to lend to the Firm. The nature and magnitude of the impact of ratings downgrades depends on numerous contractual and behavioral factors, which the Firm believes are incorporated in its liquidity risk and stress testing metrics. The Firm believes that it maintains sufficient liquidity to withstand a potential decrease in funding capacity due to ratings downgrades.

Additionally, the Firm's funding requirements for VIEs and other third-party commitments may be adversely affected by a decline in credit ratings. Refer to Note 5 and Note 14 for additional information.

The credit ratings of the Parent Company and the Firm's principal bank and non-bank subsidiaries as of December 31, 2023, were as follows:

	JPM	organ Chase &	Co.	JPMorg	an Chase Bank	x, N.A.	_		es LLC es plc	
December 31, 2023	Long-term issuer	Short-term issuer	Outlook	Long-term issuer	Short-term issuer	Outlook		Long-term issuer	Short-term issuer	Outlook
Moody's Investors Service	A1	P-1	Stable	Aa2	P-1	Negative	(b)	Aa3	P-1	Stable
Standard & Poor's <sup>(a)</sup>	A-	A-2	Stable	A+	A-1	Stable		A+	A-1	Stable
Fitch Ratings	AA-	F1+	Stable	AA	F1+	Stable		AA	F1+	Stable

(a) On March 31, 2023, Standard & Poor's affirmed the credit ratings of the Parent Company and the Firm's principal bank and non-bank subsidiaries, and revised the outlook from positive to stable.

(b) On November 13, 2023, Moody's revised the outlook of the Firm's principal bank subsidiary from stable to negative to reflect Moody's change to the U.S. sovereign outlook.

JPMorgan Chase's unsecured debt does not contain requirements that would call for an acceleration of payments, maturities or changes in the structure of the existing debt, provide any limitations on future borrowings or require additional collateral, based on unfavorable changes in the Firm's credit ratings, financial ratios, earnings, or stock price.

Critical factors in maintaining high credit ratings include a stable and diverse earnings stream, strong capital and liquidity ratios, strong credit quality and risk management controls, and diverse funding sources. Rating agencies continue to evaluate economic and geopolitical trends, regulatory developments, future profitability, risk management practices, and litigation matters, as well as their broader ratings methodologies. Changes in any of these factors could lead to changes in the Firm's credit ratings.

# **REPUTATION RISK MANAGEMENT**

Reputation risk is the risk that an action or inaction may negatively impact perception of the Firm's integrity and reduce confidence in the Firm's competence by various stakeholders, including clients, counterparties, customers, communities, investors, regulators, or employees.

The types of events that may result in reputation risk are wide-ranging and can be introduced by the Firm's employees, business strategies and activities, clients, customers and counterparties with which the Firm does business. These events could contribute to financial losses, litigation, regulatory enforcement actions, fines, penalties or other sanctions, as well as other harm to the Firm.

#### **Organization and management**

Reputation Risk Management is an independent risk management function that establishes the governance framework for managing reputation risk across the Firm's LOBs and Corporate. Reputation risk is inherently challenging to identify, manage, and quantify.

The Firm's reputation risk management function includes the following activities:

- Maintaining a Firmwide Reputation Risk Governance policy and a standard consistent with the reputation risk framework
- Providing oversight of the governance framework through processes and infrastructure to support consistent identification, escalation and monitoring of reputation risk issues Firmwide

#### Governance and oversight

The Reputation Risk Governance policy establishes the principles for managing reputation risk for the Firm. It is the responsibility of each LOB, Corporate and employees to consider the reputation of the Firm when deciding whether to offer a new product, engage in a transaction or client relationship, enter a new jurisdiction, initiate a business process or consider any other activity. Environmental impacts and social concerns are increasingly important considerations in assessing the Firm's reputation risk, and are a component of the Firm's reputation risk governance.

# CREDIT AND INVESTMENT RISK MANAGEMENT

Credit and investment risk is the risk associated with the default or change in credit profile of a client, counterparty or customer; or loss of principal or a reduction in expected returns on investments, including consumer credit risk, wholesale credit risk, and investment portfolio risk.

## Credit risk management

Credit risk is the risk associated with the default or change in credit profile of a client, counterparty or customer. The Firm provides credit to a variety of clients and customers, ranging from large corporate and institutional clients to individual consumers and small businesses. In its consumer businesses, the Firm is exposed to credit risk primarily through its home lending, credit card, auto, and business banking businesses. In its wholesale businesses, the Firm is exposed to credit risk through its underwriting, lending, market-making, and hedging activities with and for clients and counterparties, as well as through its operating services activities (such as cash management and clearing activities), and securities financing activities. The Firm is also exposed to credit risk through its investment securities portfolio and cash placed with banks.

Credit Risk Management monitors, measures and manages credit risk throughout the Firm and defines credit risk policies and procedures. The Firm's credit risk management governance includes the following activities:

- · Maintaining a credit risk policy framework
- Monitoring, measuring and managing credit risk across all portfolio segments, including transaction and exposure approval
- Setting industry and geographic concentration limits, as appropriate, and establishing underwriting guidelines
- Assigning and managing credit approval authorities in connection with the approval of credit exposure
- Managing criticized exposures and delinquent loans, and
- Estimating credit losses and supporting appropriate credit risk-based capital management

#### **Risk identification and measurement**

To measure credit risk, the Firm employs several methodologies for estimating the likelihood of obligor or counterparty default. Methodologies for measuring credit risk vary depending on several factors, including type of asset (e.g., consumer versus wholesale), risk measurement parameters (e.g., delinquency status and borrower's credit score versus wholesale risk-rating) and risk management and collection processes (e.g., retail collection center versus centrally managed workout groups). Credit risk measurement is based on the probability of default of an obligor or counterparty, the loss severity given a default event and the exposure at default.

Based on these factors and the methodology and estimates described in Note 13 and Note 10, the Firm estimates credit losses for its exposures. The allowance for loan losses reflects estimated credit losses related to the consumer and wholesale held-for-investment loan portfolios, the allowance for lending-related commitments reflects estimated credit losses related to the Firm's lending-related commitments and the allowance for investment securities reflects estimated credit losses related to the investment securities portfolio. Refer to Note 13, Note 10 and Critical Accounting Estimates used by the Firm on pages 155–158 for further information.

In addition, potential and unexpected credit losses are reflected in the allocation of credit risk capital and represent the potential volatility of actual losses relative to the established allowances for loan losses and lendingrelated commitments. The analyses for these losses include stress testing that considers alternative economic scenarios as described below.

#### **Stress testing**

Stress testing is important in measuring and managing credit risk in the Firm's credit portfolio. The stress testing process assesses the potential impact of alternative economic and business scenarios on estimated credit losses for the Firm. Economic scenarios and the underlying parameters are defined centrally, articulated in terms of macroeconomic factors and applied across the businesses. The stress test results may indicate credit migration. changes in delinquency trends and potential losses in the credit portfolio. In addition to the periodic stress testing processes, management also considers additional stresses outside these scenarios, including industry and countryspecific stress scenarios, as appropriate. The Firm uses stress testing to inform decisions on setting risk appetite both at a Firm and LOB level, as well as to assess the impact of stress on individual counterparties.

## **Risk monitoring and management**

The Firm has developed policies and practices that are designed to preserve the independence and integrity of the approval and decision-making process for extending credit so that credit risks are assessed accurately, approved properly, monitored regularly and managed actively at both the transaction and portfolio levels. The policy framework establishes credit approval authorities, concentration limits, risk-rating methodologies, portfolio review parameters and guidelines for management of distressed exposures. In addition, certain models, assumptions and inputs used in evaluating and monitoring credit risk are independently validated by groups that are separate from the LOBs.

Consumer credit risk is monitored for delinquency and other trends, including any concentrations at the portfolio level, as certain of these trends can be addressed through changes in underwriting policies and portfolio guidelines. Consumer Risk Management evaluates delinquency and other trends against business expectations, current and forecasted economic conditions, and industry benchmarks. Historical and forecasted economic performance and trends are incorporated into the modeling of estimated consumer credit losses and are part of the monitoring of the credit risk profile of the portfolio.

Wholesale credit risk is monitored regularly at an aggregate portfolio, industry, and individual client and counterparty level with established concentration limits that are reviewed and revised periodically as deemed appropriate by management. Industry and counterparty limits, as measured in terms of exposure and economic risk appetite, are subject to stress-based loss constraints.

Management of the Firm's wholesale credit risk exposure is accomplished through a number of means, including:

- · Loan underwriting and credit approval processes
- · Loan syndications and participations
- · Loan sales and securitizations
- Credit derivatives
- · Master netting agreements, and
- · Collateral and other risk-reduction techniques

In addition to Credit Risk Management, an independent Credit Review function is responsible for:

- Independently assessing risk grades assigned to exposures in the Firm's wholesale credit portfolio and the timeliness of risk grade changes initiated by responsible business units; and
- Evaluating the effectiveness of the credit management processes of the LOBs and Corporate, including the adequacy of credit analyses and risk grading/loss given default ("LGD") rationales, proper monitoring and management of credit exposures, and compliance with applicable grading policies and underwriting guidelines.

Refer to Note 12 for further discussion of consumer and wholesale loans.

#### **Risk reporting**

To enable monitoring of credit risk and effective decisionmaking, aggregate credit exposure, credit quality forecasts, concentration levels and risk profile changes are reported regularly to senior members of Credit Risk Management. Detailed portfolio reporting of industry, clients, counterparties and customers, product and geography are prepared, and the appropriateness of the allowance for credit losses is reviewed by senior management at least on a quarterly basis. Through the risk reporting and governance structure, credit risk trends and limit exceptions are provided regularly to, and discussed with, risk committees, senior management and the Board of Directors.

# **CREDIT PORTFOLIO**

Credit risk is the risk associated with the default or change in credit profile of a client, counterparty or customer.

In the following tables, total loans include loans retained (i.e., held-for-investment); loans held-for-sale; and certain loans accounted for at fair value. The following tables do not include loans which the Firm accounts for at fair value and classifies as trading assets; refer to Notes 2 and 3 for further information regarding these loans. Refer to Notes 12, 28, and 5 for additional information on the Firm's loans, lending-related commitments and derivative receivables, including the Firm's related accounting policies.

Refer to Note 10 for information regarding the credit risk inherent in the Firm's investment securities portfolio; and refer to Note 11 for information regarding credit risk inherent in the securities financing portfolio. Refer to Consumer Credit Portfolio on pages 114-119 and Note 12 for further discussions of the consumer credit environment and consumer loans. Refer to Wholesale Credit Portfolio on pages 120-130 and Note 12 for further discussions of the wholesale credit environment and wholesale loans.

On January 1, 2023, the Firm adopted changes to the TDR accounting guidance, which eliminated the accounting and disclosure requirements for TDRs including the requirement to assess whether a modification is reasonably expected or involves a concession. The new guidance requires disclosure of loan modifications to borrowers experiencing financial difficulty consisting of principal forgiveness, interest rate reduction, other-than-insignificant payment delay, term extension or a combination of these modifications. The Firm has defined these types of modifications as financial difficulty modifications ("FDMs"). As a result of the elimination of the requirement to assess whether a modification is reasonably expected or involves a concession, the population of loans considered FDMs differs from the population previously considered TDRs. Refer to Note 1 and Note 12 for further information.

#### Total credit portfolio

Total credit port					
December 31,	Credit exp	osure	Nonperfo	ormi	ng <sup>(d)</sup>
(in millions)	2023	2022	2023		2022
Loans retained	\$1,280,870	\$1,089,598	\$ 5,989	\$	5,837
Loans held-for-sale	3,985	3,970	184		54
Loans at fair value	38,851	42,079	744		829
Total loans	1,323,706	1,135,647	6,917		6,720
Derivative receivables	54,864	70,880	364		296
Receivables from customers <sup>(a)</sup>	47,625	49,257	-		-
Total credit-related assets	1,426,195	1,255,784	7,281		7,016
Assets acquired in loan satisfactions					
Real estate owned	NA	NA	274		203
Other	NA	NA	42		28
Total assets acquired in loan satisfactions	NA	NA	316		231
Lending-related commitments	1,497,847	1,326,782	464		455
Total credit portfolio	\$2,924,042 <sup>(c)</sup>	\$2,582,566	\$ 8,061	\$	7,702
Credit derivatives and credit-related notes used in credit portfolio management activities <sup>(b)</sup>	\$ (37,779)	\$ (19,330)	\$ _	\$	_
Liquid securities and other cash collateral held against derivatives	(22,461)	(23,014)	NA		NA

(a) Receivables from customers reflect held-for-investment margin loans to brokerage clients in CIB, CCB and AWM; these are reported within accrued interest and accounts receivable on the Consolidated balance sheets.

(b) Represents the net notional amount of protection purchased and sold through credit derivatives and credit-related notes used to manage credit exposures.

(c) Includes credit exposure associated with First Republic consisting of \$102.2 billion in the Consumer credit portfolio and \$90.6 billion in the Wholesale credit portfolio.

(d) At December 31, 2023 and 2022, nonperforming assets excluded mortgage loans 90 or more days past due and insured by U.S. government agencies of \$182 million and \$302 million, respectively. These amounts have been excluded based upon the government guarantee. In addition, the Firm's policy is generally to exempt credit card loans from being placed on nonaccrual status as permitted by regulatory guidance.

The following table provides information on Firmwide nonaccrual loans to total loans.

December 31, (in millions, except ratios)	2023	2022	
Total nonaccrual loans	\$ 6,917	\$	6,720
Total loans	1,323,706	1,135,647	
Firmwide nonaccrual loans to total loans outstanding	0.52 %	0.59 %	

The following table provides information about the Firm's net charge-offs and recoveries.

Year ended December 31, (in millions, except ratios)	2023		2022	
Net charge-offs	\$ 6,209	\$	2,853	
Average retained loans	1,202,348		1,044,765	
Net charge-off rates	0.52 %	0.27 %		

# CONSUMER CREDIT PORTFOLIO

The Firm's retained consumer portfolio consists primarily of loans and lending-related commitments for residential real estate, credit card, scored auto and business banking, including those associated with First Republic, primarily in residential real estate. The consumer credit portfolio also includes loans at fair value, predominantly in residential real estate. The Firm's focus is on serving primarily the prime segment of the consumer credit market. Originated mortgage loans are retained in the residential real estate portfolio, securitized or sold to U.S. government agencies and U.S. government-sponsored enterprises; other types of consumer loans are typically retained on the balance sheet. Refer to Note 12 for further information on the consumer loan portfolio. Refer to Note 28 for further information on lending-related commitments. The following tables present consumer credit-related information with respect to the scored credit portfolio held in CCB, AWM, CIB and Corporate.

#### **Consumer credit portfolio**

December 31.	 Credi	t exposur	e	Nonaccrual Ioans <sup>(j)(k)(I)</sup>			
(in millions)	 2023		2022	2023	2022		
Consumer, excluding credit card							
Residential real estate <sup>(a)</sup>	\$ 326,409	\$	237,561	\$ 3,466 \$	3,745		
Auto and other <sup>(b)(c)</sup>	70,866		63,192	177	129		
Total loans - retained	397,275		300,753	3,643	3,874		
Loans held-for-sale	487		618	95	28		
Loans at fair value <sup>(d)</sup>	12,331		10,004	465	423		
Total consumer, excluding credit card loans	410,093		311,375	4,203	4,325		
Lending-related commitments <sup>(e)</sup>	45,403		33,518				
Total consumer exposure, excluding credit card	455,496	(i)	344,893				
Credit card							
Loans retained <sup>(f)</sup>	211,123		185,175	NA	NA		
Total credit card loans	211,123		185,175	NA	NA		
Lending-related commitments <sup>(e)(g)</sup>	915,658		821,284				
Total credit card exposure	1,126,781		1,006,459				
Total consumer credit portfolio	\$ 1,582,277	\$	1,351,352	\$ 4,203 \$	4,325		
Credit-related notes used in credit portfolio management activities <sup>(h)</sup>	\$ (790)	\$	(1,187)				

		Year ended December 31,									
	1	Net charge-offs/(reco	charge-offs/(recoveries) Average loans - retained			Net charge-off/(recovery) rate <sup>(m)</sup>					
(in millions, except ratios)		2023	2022		2023	2022	2023	2022			
Consumer, excluding credit card											
Residential real estate	\$	(52) \$	(226)	\$	296,515 \$	233,454	(0.02)%	(0.10)%			
Auto and other		684	495		67,546	65,955	1.01	0.75			
Total consumer, excluding credit card - retained		632	269		364,061	299,409	0.17	0.09			
Credit card - retained		4,698	2,403		191,412	163,335	2.45	1.47			
Total consumer - retained	\$	5,330 \$	2,672	\$	555,473 \$	462,744	0.96 %	0.58 %			

(a) Includes scored mortgage and home equity loans held in CCB and AWM.

(b) At December 31, 2023 and 2022, excluded operating lease assets of \$10.4 billion and \$12.0 billion, respectively. These operating lease assets are included in other assets on the Firm's Consolidated balance sheets. Refer to Note 18 for further information.

(c) Includes scored auto and business banking loans, and overdrafts.

(d) Includes scored mortgage loans held in CCB and CIB, and other consumer unsecured loans in CIB.

(e) Credit card, home equity and certain business banking lending-related commitments represent the total available lines of credit for these products. The Firm has not experienced, and does not anticipate, that all available lines of credit would be used at the same time. For credit card commitments, and if certain conditions are met, home equity commitments and certain business banking commitments, the Firm can reduce or cancel these lines of credit by providing the borrower notice or, in some cases as permitted by law, without notice. Refer to Note 28 for further information.

(f) Includes billed interest and fees.

(g) Also includes commercial card lending-related commitments primarily in CB and CIB.

(h) Represents the notional amount of protection obtained through the issuance of credit-related notes that reference certain pools of residential real estate and auto loans in the retained consumer portfolio.

(i) At December 31, 2023, included credit exposure of \$102.2 billion associated with First Republic, consisting of \$99.6 billion in residential real estate and \$2.6 billion in auto and other.

(j) At December 31, 2023 and 2022, nonaccrual loans excluded mortgage loans 90 or more days past due and insured by U.S. government agencies of \$182 million and \$302 million, respectively. These amounts have been excluded from nonaccrual loans based upon the government guarantee. In addition, the Firm's policy is generally to exempt credit card loans from being placed on nonaccrual status, as permitted by regulatory guidance.

(k) Generally excludes loans under payment deferral programs offered in response to the COVID-19 pandemic.

(I) At December 31, 2023 and 2022, nonaccrual loans excluded \$15 million and \$101 million, respectively, of PPP loans 90 or more days past due and guaranteed by the SBA.

(m) Average consumer loans held-for-sale and loans at fair value were \$12.9 billion and \$17.4 billion for the years ended December 31, 2023 and 2022, respectively. These amounts were excluded when calculating net charge-off/(recovery) rates.

#### Maturities and sensitivity to changes in interest rates

The table below sets forth loan maturities by scheduled repayments, by class of loan and the distribution between fixed and floating interest rates based on the stated terms of the loan agreements. The Firm estimated the principal repayment amounts for both the residential real estate and auto and other loan classes by calculating the weighted-average loan balance and interest rates for loan pools based on remaining loan term. Refer to Note 12 for further information on loan classes.

December 31, 2023 (in millions)	Within 1 year <sup>(e)</sup>		1-5 years	5-15 years	After 15 years	Total
Consumer, excluding credit card						
Residential real estate	\$ 17,830	\$	27,447	\$ 110,504	\$ 181,593	\$ 337,374
Auto and other	20,191	(f)	47,315	5,209	4	72,719
Total consumer, excluding credit card loans <sup>(a)</sup>	\$ 38,021	\$	74,762	\$ 115,713	\$ 181,597	\$ 410,093
Total credit card loans	\$ 210,418	\$	700	\$ 5	\$ -	\$ 211,123
Total consumer loans	\$ 248,439	\$	75,462	\$ 115,718	\$ 181,597	\$ 621,216
Loans due after one year at fixed interest rates						
Residential real estate <sup>(b)</sup>		\$	20,337	\$ 59,603	\$ 89,044	
Auto and other			47,236	3,767	4	
Credit card			700	5	-	
Loans due after one year at variable interest rates <sup>(c)</sup>						
Residential real estate <sup>(d)</sup>		\$	7,110	\$ 50,901	\$ 92,549	
Auto and other			79	1,442	-	
Total consumer loans		\$	75,462	\$ 115,718	\$ 181,597	

(a) Included \$3.9 billion, \$4.6 billion, \$27.9 billion, and \$56.2 billion of loans within 1 year, 1-5 years, 5-15 years, and after 15 years, respectively, associated with First Republic.

(b) Included \$3.0 billion, \$8.9 billion, and \$15.1 billion in 1-5 years, 5-15 years, and after 15 years, respectively, associated with First Republic.

(c) Includes loans that have an initial fixed interest rate that resets to a variable rate as the variable rate will be the prevailing rate over the life of the loan.

(d) Included \$1.6 billion, \$19.1 billion, and \$41.0 billion in 1-5 years, 5-15 years, and after 15 years, respectively, associated with First Republic.

(e) Includes loans held-for-sale and loans at fair value.

(f) Includes overdrafts.

## Consumer, excluding credit card

#### **Portfolio analysis**

Loans increased from December 31, 2022 driven by residential real estate loans associated with First Republic and higher auto loans.

The following discussions provide information concerning individual loan products. Refer to Note 12 for further information about this portfolio, including information about delinquencies, loan modifications and other credit quality indicators.

**Residential real estate:** The residential real estate portfolio, including loans held-for-sale and loans at fair value, predominantly consists of prime mortgage loans and home equity lines of credit.

Retained loans increased compared to December 31, 2022 driven by residential real estate loans associated with First Republic. Retained nonaccrual loans decreased compared to December 31, 2022 predominantly driven by loan sales, partially offset by the net impact of paydowns and additions, including those associated with First Republic. Net recoveries were lower for the year ended December 31, 2023 compared to the prior year driven by lower prepayments due to higher interest rates.

Loans at fair value increased from December 31, 2022, driven by an increase in Home Lending as originations outpaced warehouse loan sales, and in CIB as purchases outpaced sales and paydowns.

At December 31, 2023 and 2022, the carrying values of interest-only residential mortgage loans were \$90.6 billion and \$36.3 billion, respectively. The increase was driven by First Republic. These loans have an interest-only payment period generally followed by an adjustable-rate or fixed-rate fully amortizing payment period to maturity and are typically originated as higher-balance loans to higher-income borrowers. The credit performance of this portfolio is comparable with the performance of the broader prime mortgage portfolio.

The carrying value of home equity lines of credit outstanding was \$16.1 billion at December 31, 2023, which included \$2.6 billion associated with First Republic. The carrying value of home equity lines of credit outstanding included \$4.2 billion of HELOCs that have recast from interest-only to fully amortizing payments or have been modified and \$4.3 billion of interest-only balloon HELOCs, which primarily mature after 2030. The Firm manages the risk of HELOCs during their revolving period by closing or reducing the undrawn line to the extent permitted by law when borrowers are exhibiting a material deterioration in their credit risk profile. The following table provides a summary of the Firm's residential mortgage portfolio insured and/or guaranteed by U.S. government agencies, predominantly loans held-forsale and loans at fair value. The Firm monitors its exposure to certain potential unrecoverable claim payments related to government-insured loans and considers this exposure in estimating the allowance for loan losses.

(in millions)	De	cember 31, 2023	De	ecember 31, 2022
Current	\$	446	\$	659
30-89 days past due		102		136
90 or more days past due		182		302
Total government guaranteed loans	\$	730	\$	1,097

## Geographic composition and current estimated loan-tovalue ratio of residential real estate loans

At December 31, 2023, \$228.4 billion, or 70% of the total retained residential real estate loan portfolio, was concentrated in California, New York, Florida, Texas and Massachusetts, compared with \$147.8 billion, or 62% at December 31, 2022.

Average current estimated loan-to-value ("LTV") ratios have improved, reflecting an increase in home prices.

Refer to Note 12 for information on the geographic composition and current estimated LTVs of the Firm's residential real estate loans.

#### Modified residential real estate loans

For the year ended December 31, 2023, residential real estate FDMs were \$136 million. In addition to FDMs, the Firm also had \$69 million of loans subject to trial modification where the terms of the loans have not been permanently modified, as well as \$9 million of loans subject to discharge under Chapter 7 bankruptcy proceedings ("Chapter 7 loans"). The changes to the TDR accounting guidance eliminated the TDR reasonably expected and concession assessment criteria. Accordingly, trial modifications and Chapter 7 loans were considered TDRs, but not FDMs. Refer to Note 1 and Note 12 for further information.

For the year ended December 31, 2022, residential real estate TDRs were \$362 million. Refer to Note 12 for further information on TDRs in prior periods.

Auto and other: The auto and other loan portfolio, including loans at fair value, generally consists of primequality scored auto and business banking loans, other consumer unsecured loans, and overdrafts. The portfolio increased when compared to December 31, 2022 due to originations of scored auto loans and an increase in other consumer unsecured fair value option loans in CIB associated with First Republic, largely offset by paydowns. Net charge-offs for the year ended December 31, 2023 increased compared to the prior year due to higher chargeoffs of scored auto loans driven by the decline in used vehicle valuations. The scored auto net charge-off rates were 0.56% and 0.24% for the years ended December 31, 2023 and 2022, respectively.

#### Nonperforming assets

The following table presents information as of December 31, 2023 and 2022, about consumer, excluding credit card, nonperforming assets.

## Nonperforming assets<sup>(a)</sup>

December 31, (in millions)	2023	2022
Nonaccrual loans		
Residential real estate <sup>(b)</sup>	\$ 4,015 \$	4,196
Auto and other <sup>(c)</sup>	188	129
Total nonaccrual loans	4,203	4,325
Assets acquired in loan satisfactions		
Real estate owned	120	129
Other	42	28
Total assets acquired in loan satisfactions	162	157
Total nonperforming assets	\$ 4,365 \$	4,482

(a) At December 31, 2023 and 2022, nonperforming assets excluded mortgage loans 90 or more days past due and insured by U.S. government agencies of \$182 million and \$302 million, respectively. These amounts have been excluded based upon the government guarantee.

- (b) Generally excludes loans under payment deferral programs offered in response to the COVID-19 pandemic.
- (c) At December 31, 2023 and 2022, nonaccrual loans excluded \$15 million and \$101 million, respectively, of PPP loans 90 or more days past due and guaranteed by the SBA.

#### **Nonaccrual loans**

The following table presents changes in consumer, excluding credit card, nonaccrual loans for the years ended December 31, 2023 and 2022.

#### Nonaccrual loan activity

Year ended December 31,		
(in millions)	2023	2022
Beginning balance	\$ 4,325 \$	5,350
Additions:	2,894	2,196
Reductions:		
Principal payments and other <sup>(a)</sup>	1,306	1,393
Charge-offs	472	255
Returned to performing status	1,052	1,405
Foreclosures and other liquidations	186	168
Total reductions	3,016	3,221
Net changes	(122)	(1,025)
Ending balance	\$ 4,203 \$	4,325

(a) Other reductions include loan sales.

Refer to Note 12 for further information about the consumer credit portfolio, including information about delinquencies, other credit quality indicators, loan modifications and loans that were in the process of active or suspended foreclosure.

# Credit card

Total credit card loans increased from December 31, 2022 reflecting growth from new accounts and revolving balances which continued to normalize to pre-pandemic levels. The December 31, 2023 30+ and 90+ day delinquency rates of 2.14% and 1.05%, respectively, increased compared to the December 31, 2022 30+ and 90+ day delinquency rates of 1.45% and 0.68%, respectively. Net charge-offs increased for the year ended December 31, 2023 compared to the prior year as delinquencies have normalized.

Consistent with the Firm's policy, all credit card loans typically remain on accrual status until charged off. However, the Firm's allowance for loan losses includes the estimated uncollectible portion of accrued and billed interest and fee income.

Geographic and FICO composition of credit card loans

At December 31, 2023, \$98.1 billion, or 46% of the total retained credit card loan portfolio, was concentrated in California, Texas, New York, Florida and Illinois, compared with \$85.4 billion, or 46%, at December 31, 2022.

## Modifications of credit card loans

For the year ended December 31, 2023, credit card FDMs were \$648 million. FDMs increased for the year ended December 31, 2023 compared to credit card TDRs in the prior year, as delinquencies have normalized. In addition to FDMs, the Firm also had \$27 million of loans subject to trial modification where the terms of the loans have not been permanently modified for the year ended December 31, 2023. The changes to the TDR accounting guidance eliminated the TDR reasonably expected and concession assessment criteria. Accordingly, trial modifications were considered TDRs, but not FDMs.

For the year ended December 31, 2022, credit card TDRs were \$418 million.

Refer to Note 1 and Note 12 for further information about this portfolio, including information about delinquencies, geographic and FICO composition, and modifications.

# WHOLESALE CREDIT PORTFOLIO

In its wholesale businesses, the Firm is exposed to credit risk primarily through its underwriting, lending, marketmaking, and hedging activities with and for clients and counterparties, as well as through various operating services (such as cash management and clearing activities). securities financing activities and cash placed with banks. A portion of the loans originated or acquired by the Firm's wholesale businesses is generally retained on the balance sheet. The Firm distributes a significant percentage of the loans that it originates into the market as part of its syndicated loan business and to manage portfolio concentrations and credit risk. The wholesale portfolio is actively managed, in part by conducting ongoing, in-depth reviews of client credit quality and transaction structure, inclusive of collateral where applicable, and of industry, product and client concentrations. Refer to the industry discussion on pages 122-125 for further information.

The Firm's wholesale credit portfolio includes exposure held in CIB, CB, AWM, and Corporate, and risk-rated exposure held in CCB, for which the wholesale methodology is applied when determining the allowance for loan losses. The Firm continues to convert certain operations, and to integrate clients, products and services, associated with First Republic. Accordingly, reporting classifications and internal risk rating profiles in the wholesale portfolio may change in future periods. Refer to Business Developments on page 53 for additional information.

As of December 31, 2023, retained loans increased \$68.8 billion predominantly driven by the impact of First Republic. Lending-related commitments increased \$64.8 billion, driven by the impact of First Republic, and net portfolio activity in CIB and CB.

As of December 31, 2023, nonperforming exposure increased \$476 million predominantly driven by nonperforming retained loans in Real Estate and Healthcare, reflecting downgrades, and Individuals largely driven by the impact of First Republic, partially offset by a single name upgrade in Civic Organizations.

For the year ended December 31, 2023, wholesale net charge-offs increased \$698 million, predominantly driven by the restructuring of a loan, increases in Real Estate (concentrated in Office) and Consumer & Retail.

## Wholesale credit pertfelie

Wholesale credit portfolio												
December 31,	Credit ex	oosure	Nonper	forming								
(in millions)	2023	2022	2023	2022								
Loans retained	\$ 672,472	\$ 603,670	\$ 2,346	\$1,963								
Loans held-for-sale	3,498	3,352	89	26								
Loans at fair value	26,520	32,075	279	406								
Loans	702,490	639,097	2,714	2,395								
Derivative receivables	54,864	70,880	364	296								
Receivables from customers <sup>(a)</sup>	47,625	49,257	_	_								
Total wholesale credit-related assets	804,979	759,234	3,078	2,691								
Assets acquired in loan satisfactions												
Real estate owned	NA	NA	154	74								
Other	NA	NA	-	-								
Total assets acquired in loan satisfactions	NA	NA	154	74								
Lending-related commitments	536,786	471,980	464	455								
Total wholesale credit portfolio	\$1,341,765 <sup>(c)</sup>	\$1,231,214	\$ 3,696	\$ 3,220								
Credit derivatives and credit-related notes used in credit portfolio management activities <sup>(b)</sup>	\$ (36,989)	\$ (18,143)	\$ -	\$ -								
Liquid securities and other cash collateral held against derivatives	(22,461)	(23,014)	NA	NA								

(a) Receivables from customers reflect held-for-investment margin loans to brokerage clients in CIB, CCB and AWM; these are reported within accrued interest and accounts receivable on the Consolidated balance sheets.

- (b) Represents the net notional amount of protection purchased and sold through credit derivatives and credit-related notes used to manage both performing and nonperforming wholesale credit exposures; these derivatives do not qualify for hedge accounting under U.S. GAAP. Refer to Credit derivatives on page 130 and Note 5 for additional information.
- Included credit exposure of \$90.6 billion associated with First (c)Republic.

#### Wholesale credit exposure - maturity and ratings profile

The following tables present the maturity and internal risk ratings profiles of the wholesale credit portfolio as of December 31, 2023 and 2022. The Firm generally considers internal ratings with qualitative characteristics equivalent to BBB-/Baa3 or higher as investment grade, and takes into consideration collateral and structural support when determining the internal risk rating for each credit facility. Refer to Note 12 for further information on internal risk ratings.

		Maturity	/ profile <sup>(d)</sup>		Rat	tings profile		
December 31, 2023 (in millions, except ratios)	1 year or less	After 1 year through 5 years	After 5 years	Total	Investment- grade	Noninvestment- grade	Total	Total % of IG
Loans retained	\$ 211,104	\$ 280,821	\$ 180,547	\$ 672,472	\$ 458,838	\$ 213,634	\$ 672,472	68 %
Derivative receivables				54,864			54,864	
Less: Liquid securities and other cash collateral held against derivatives				(22,461)			(22,461)	
Total derivative receivables, net of collateral	8,007	8,970	15,426	32,403	24,919	7,484	32,403	77
Lending-related commitments	143,337	368,646	24,803	536,786	341,611	195,175	536,786	64
Subtotal	362,448	658,437	220,776	1,241,661	825,368	416,293	1,241,661	66
Loans held-for-sale and loans at fair value <sup>(a)</sup>				30,018			30,018	
Receivables from customers				47,625			47,625	
Total exposure - net of liquid securities and other cash collateral held against derivatives				\$ 1,319,304			\$1,319,304	
Credit derivatives and credit-related notes used in credit portfolio management activities <sup>(b)(c)</sup>	\$ (3 311)	\$ (28.353)	\$ (5 3 2 5)	\$ (36.989)	\$ (28,869)	\$ (8.120)	\$ (36.989)	78 %

credit portfolio management activities<sup>(D)(C)</sup> \$ (3,311) \$ (28,353) \$ (5,325) \$ (36,989) \$ (28,869) \$ (8,120) \$ (36,989) 78 %

		Maturity profile <sup>(d)</sup>									Ratings p	orofi	le	
December 31, 2022 (in millions, except ratios)	1 year or less	A	fter 1 year through 5 years		After 5 years		Total	In	vestment- grade	No	ninvestment- grade		Total	Total % of IG
Loans retained	\$ 204,76	L\$	253,896	\$	145,013	\$	603,670	\$	425,412	\$	178,258	\$	603,670	70 %
Derivative receivables							70,880						70,880	
Less: Liquid securities and other cash collateral held against derivatives							(23,014)						(23,014)	
Total derivative receivables, net of collateral	13,508	3	14,880		19,478		47,866		36,231		11,635		47,866	76
Lending-related commitments	101,083	3	347,456		23,441		471,980		327,168		144,812		471,980	69
Subtotal	319,352	2	616,232		187,932		1,123,516		788,811		334,705	1	1,123,516	70
Loans held-for-sale and loans at fair value <sup>(a)</sup>							35,427						35,427	
Receivables from customers							49,257						49,257	
Total exposure - net of liquid securities and other cash collateral held against derivatives						\$ 3	1,208,200					\$1	1,208,200	
Credit derivatives and credit-related notes used in credit portfolio management activities <sup>(b)(c)</sup>	\$ (2,81	7)\$	(13,530)	\$	(1,796)	\$	(18,143)	\$	(15,115)	\$	(3,028)	\$	(18,143)	83 %

(a) Loans held-for-sale are primarily related to syndicated loans and loans transferred from the retained portfolio.

(b) These derivatives do not qualify for hedge accounting under U.S. GAAP.

(c) The notional amounts are presented on a net basis by underlying reference entity and the ratings profile shown is based on the ratings of the reference entity on which protection has been purchased. Predominantly all of the credit derivatives entered into by the Firm where it has purchased protection used in credit portfolio management activities are executed with investment-grade counterparties. In addition, the Firm obtains credit protection against certain loans in the retained loan portfolio through the issuance of credit-related notes.

(d) The maturity profile of retained loans, lending-related commitments and derivative receivables is generally based on remaining contractual maturity. Derivative contracts that are in a receivable position at December 31, 2023, may become payable prior to maturity based on their cash flow profile or changes in market conditions.

#### Wholesale credit exposure - industry exposures

The Firm focuses on the management and diversification of its industry exposures, and pays particular attention to industries with actual or potential credit concerns. Exposures that are deemed to be criticized align with the U.S. banking regulators' definition of criticized exposures, which consist of the special mention, substandard and doubtful categories. Total criticized exposure, excluding loans held-for-sale and loans at fair value, was \$41.4 billion at December 31, 2023 and \$31.3 billion at December 31, 2022, representing approximately 3.3% and 2.7% of total wholesale credit exposure, respectively; of the \$41.4 billion, \$38.3 billion was performing. The increase in criticized exposure was predominantly driven by Real Estate, Technology, Media & Telecommunications (predominantly Technology) and Healthcare, reflecting downgrades.

The table below summarizes by industry the Firm's exposures as of December 31, 2023 and 2022. The industry of risk category is generally based on the client or counterparty's primary business activity. Refer to Note 4 for additional information on industry concentrations.

## Wholesale credit exposure - industries<sup>(a)</sup>

						Selected metrics					
			Nc	oninvestment-gr	ade	_			Liquid securities		
As of or for the year ended December 31, 2023 (in millions)	Credit exposure	Investment- grade	Noncriticized	Criticized performing	Criticized nonperforming	30 days or more past due and accruing loans"	Net charge- offs/ (recoveries)	Credit derivative and credit- related notes <sup>(1)</sup>	and other cash collateral held against derivative receivables		
Real Estate	\$ 208,261	\$ 148,866	\$ 50,190	\$ 8,558	\$ 647	\$ 717	\$ 275	\$ (574)	\$ -		
Individuals and Individual Entities <sup>(b)</sup>	145,849	110,673	34,261	334	581	861	10	-	-		
Asset Managers	129,574	83,857	45,623	90	4	201	1	-	(7,209)		
Consumer & Retail	127,086	60,168	58,606	7,863	449	318	161	(4,204)	-		
Technology, Media & Telecommunications	77,296	40,468	27,094	9,388	346	36	81	(4,287)	-		
Industrials	75,092	40,951	30,586	3,419	136	213	31	(2,949)	-		
Healthcare	65,025	43,163	18,396	3,005	461	130	17	(3,070)	-		
Banks & Finance Companies	57,177	33,881	22,744	545	7	9	277	(511)	(412)		
Utilities	36,061	25,242	9,929	765	125	1	(3)	(2,373)	-		
State & Municipal Govt <sup>(c)</sup>	35,986	33,561	2,390	27	8	31	-	(4)	-		
Oil & Gas	34,475	18,276	16,076	111	12	45	11	(1,927)	(5)		
Automotive	33,977	23,152	10,060	640	125	59	-	(653)	-		
Chemicals & Plastics	20,773	11,353	8,352	916	152	106	2	(1,045)	-		
Insurance	20,501	14,503	5,700	298	-	2	-	(961)	(6,898)		
Central Govt	17,704	17,264	312	127	1	-	-	(3,490)	(2,085)		
Transportation	16,060	8,865	5,943	1,196	56	23	(26)	(574)	-		
Metals & Mining	15,508	8,403	6,514	536	55	12	44	(229)	-		
Securities Firms	8,689	4,570	4,118	1	-	-	-	(14)	(2,765)		
Financial Markets Infrastructure	4,251	4,052	199	-	-	-	-	-	-		
All other <sup>(d)</sup>	134,777	115,711	18,618	439	9	21	(2)	(10,124)	(3,087)		
Subtotal	\$ 1,264,122	\$ 846,979	\$ 375,711	\$ 38,258	\$ 3,174	\$ 2,785	\$ 879	\$ (36,989)	\$ (22,461)		
Loans held-for-sale and loans at fair value	30,018										
Receivables from customers	47,625										
Total <sup>(e)</sup>	\$ 1,341,765										

							Selecte	ed metrics	
As of or for the year ended December 31, 2022 (in millions)	Credit exposure <sup>(f)(g)</sup>	– Investment- grade	No Noncriticized	ninvestment-grad Criticized performing	Criticized	30 days or more past due and accruing loans	Net charge- offs/ (recoveries)	Credit derivative and credit- related notes	Liquid securities and other cash collateral held against derivative receivables
Real Estate	\$ 170,857	\$ 129,866	\$ 36,945	\$ 3,609	\$ 437	\$ 543	\$ 19	\$ (113)	\$ -
Individuals and Individual Entities <sup>(b)</sup>	130,815	112,006	18,104	360	345	1,038	1	_	-
Asset Managers	95,656	78,925	16,665	61	5	15	(1)	-	(8,278)
Consumer & Retail	120,555	60,781	51,871	7,295	608	321	49	(1,157)	_
Technology, Media & Telecommunications	72,286	39,199	25,689	7,096	302	62	39	(1,766)	_
Industrials	72,483	39,052	30,500	2,809	122	282	44	(1,258)	-
Healthcare	62,613	43,839	17,117	1,479	178	43	27	(1,055)	-
Banks & Finance Companies	51,816	27,811	22,994	961	50	36	-	(262)	(994)
Utilities	36,218	25,981	9,294	807	136	21	15	(607)	(1)
State & Municipal Govt <sup>(c)</sup>	33,847	33,191	529	126	1	36	-	(9)	(5)
Oil & Gas	38,668	20,547	17,616	474	31	57	(6)	(414)	_
Automotive	33,287	23,908	8,839	416	124	198	(2)	(513)	_
Chemicals & Plastics	20,030	12,134	7,103	744	49	10	3	(298)	_
Insurance	21,045	15,468	5,396	181	-	1	-	(273)	(7,296)
Central Govt	19,095	18,698	362	35	-	-	10	(4,591)	(677)
Transportation	15,009	6,497	6,862	1,574	76	24	2	(339)	_
Metals & Mining	15,915	8,825	6,863	222	5	7	(1)	(27)	(4)
Securities Firms	8,066	4,235	3,716	115	-	-	(13)	(26)	(2,811)
Financial Markets Infrastructure	4,962	4,525	437	-	-	-	-	-	-
All other <sup>(d)</sup>	123,307	105,284	17,555	223	245	4	(5)	(5,435)	(2,948)
Subtotal	\$ 1,146,530	\$ 810,772	\$ 304,457	\$ 28,587	\$ 2,714	\$ 2,698	\$ 181	\$ (18,143)	\$ (23,014)
Loans held-for-sale and loans at fair value	35,427								
Receivables from customers	49,257								

Total<sup>(e)</sup> \$ 1,231,214

(a) The industry rankings presented in the table as of December 31, 2022, are based on the industry rankings of the corresponding exposures at December 31, 2023, not actual rankings of such exposures at December 31, 2022.

(b) Individuals and Individual Entities predominantly consists of Global Private Bank clients within AWM and J.P. Morgan Wealth Management within CCB, and includes exposure to personal investment companies and personal and testamentary trusts.

(c) In addition to the credit risk exposure to states and municipal governments (both U.S. and non-U.S.) at December 31, 2023 and 2022, noted above, the Firm held: \$5.9 billion and \$6.6 billion, respectively, of trading assets; \$21.4 billion and \$6.8 billion, respectively, of AFS securities; and \$9.9 billion and \$19.7 billion, respectively, of HTM securities, issued by U.S. state and municipal governments. Refer to Note 2 and Note 10 for further information.

(d) All other includes: SPEs and Private education and civic organizations, representing approximately 94% and 6%, respectively, at December 31, 2023 and 95% and 5%, respectively, at December 31, 2022.

(e) Excludes cash placed with banks of \$614.1 billion and \$556.6 billion, at December 31, 2023 and 2022, respectively, which is predominantly placed with various central banks, primarily Federal Reserve Banks.

(f) Credit exposure is net of risk participations and excludes the benefit of credit derivatives and credit-related notes used in credit portfolio management activities held against derivative receivables or loans and liquid securities and other cash collateral held against derivative receivables.

(g) Credit exposure includes held-for-sale and fair value option elected lending-related commitments.

(h) Included credit exposure of \$90.6 billion associated with First Republic predominantly in Real Estate, Asset Managers, and Individuals and Individual Entities.

(i) Represents the net notional amounts of protection purchased and sold through credit derivatives and credit-related notes used to manage the credit exposures; these derivatives do not qualify for hedge accounting under U.S. GAAP. The All other category includes purchased credit protection on certain credit indices.

Presented below is additional detail on certain of the Firm's industry exposures.

#### **Real Estate**

Real Estate exposure was \$208.3 billion as of December 31, 2023. Criticized exposure increased by \$5.2 billion from \$4.0 billion at December 31, 2022 to \$9.2 billion at December 31, 2023, predominantly driven by client-specific downgrades, partially offset by client-specific upgrades.

				Decer	nber 3	1, 2023		
(in millions, except ratios)	Len	Loans and Lending-related Commitments		Derivative Receivables		Credit exposure	% Investment- grade	% Drawn <sup>(e)</sup>
Multifamily <sup>(a)</sup>	\$	121,946	\$	21	\$	121,967	79 %	90 %
Industrial		20,254		18		20,272	70	72
Office		16,462		32		16,494	51	81
Services and Non Income Producing		16,145		74		16,219	62	46
Other Income Producing Properties <sup>(b)</sup>		15,542		208		15,750	55	63
Retail		12,763		48		12,811	75	73
Lodging		4,729		19		4,748	30	48
Total Real Estate Exposure <sup>(c)</sup>	\$	207,841	\$	420	\$	208,261 <sup>(d)</sup>	71 %	80 %

				Decer	nber 3	1, 2022		
(in millions, except ratios)	Ler	Loans and nding-related ommitments	Derivative Receivables		Credit exposure		% Investment- grade	% Drawn <sup>(e)</sup>
Multifamily <sup>(a)</sup>	\$	99,555	\$	17	\$	99,572	82 %	87 %
Industrial		15,928		1		15,929	72	71
Office		14,917		25		14,942	74	73
Services and Non Income Producing		13,968		10		13,978	65	48
Other Income Producing Properties <sup>(b)</sup>		12,701		150		12,851	70	62
Retail		10,192		8		10,200	75	68
Lodging		3,347		38		3,385	6	37
Total Real Estate Exposure	\$	170,608	\$	249	\$	170,857	76 %	77 %

(a) Multifamily exposure is largely in California.

(b) Other Income Producing Properties consists of clients with diversified property types or other property types outside of categories listed in the table above.

(c) Real Estate exposure is approximately 82% secured; unsecured exposure is predominantly investment-grade largely to Real Estate Investment Trusts ("REITs") and Real Estate Operating Companies ("REOCS") whose underlying assets are generally diversified.

(d) Included \$33.4 billion of credit exposure associated with First Republic, largely in Multifamily.

(e) Represents drawn exposure as a percentage of credit exposure.

#### **Consumer & Retail**

Consumer & Retail exposure was \$127.1 billion as of December 31, 2023. Criticized exposure increased by \$409 million from \$7.9 billion at December 31, 2022 to \$8.3 billion at December 31, 2023, driven by client-specific downgrades predominantly offset by client-specific upgrades and net portfolio activity.

		December 31, 2023										
(in millions, except ratios)	Len	Loans and Lending-related Commitments		Derivative Receivables		Credit exposure	% Investment- grade	% Drawn <sup>(d)</sup>				
Retail <sup>(a)</sup>	\$	36,042	\$	334	\$	36,376	51 %	30 %				
Business and Consumer Services		34,822		392		35,214	42	42				
Food and Beverage		32,256		930		33,186	57	36				
Consumer Hard Goods		13,169		197		13,366	43	33				
Leisure <sup>(b)</sup>		8,784		160		8,944	25	47				
Total Consumer & Retail <sup>(c)</sup>	\$	125,073	\$	2,013	\$	127,086	47 %	36 %				

				Decer	nber 3	1,2022		
(in millions, except ratios)	Len	Loans and Lending-related Commitments		Derivative Receivables		Credit exposure	% Investment- grade	% Drawn <sup>(d)</sup>
Retail <sup>(a)</sup>	\$	33,891	\$	309	\$	34,200	50 %	33 %
Business and Consumer Services		31,256		384		31,640	50	40
Food and Beverage		31,706		736		32,442	59	39
Consumer Hard Goods		13,879		172		14,051	51	39
Leisure <sup>(b)</sup>		8,173		49		8,222	21	45
Total Consumer & Retail	\$	118,905	\$	1,650	\$	120,555	50 %	38 %

(a) Retail consists of Home Improvement & Specialty Retailers, Restaurants, Supermarkets, Discount & Drug Stores, Specialty Apparel and Department Stores.

(b) Leisure consists of Gaming, Arts & Culture, Travel Services and Sports & Recreation. As of December 31, 2023, approximately 90% of the noninvestmentgrade Leisure portfolio is secured.

(c) Consumer & Retail exposure is approximately 59% secured; unsecured exposure is approximately 79% investment-grade.

(d) Represents drawn exposure as a percent of credit exposure.

#### Oil & Gas

Oil & Gas exposure was \$34.5 billion as of December 31, 2023 of which \$123 million was considered criticized.

		December 31, 2023									
(in millions, except ratios)	Len	oans and ding-related mmitments		rivative eivables	e	Credit exposure	% Investment- grade	% Drawn <sup>(c)</sup>			
Exploration & Production ("E&P") and Oil field Services	\$	18,121	\$	536	\$	18,657	51 %	26 %			
Other Oil & Gas <sup>(a)</sup>		15,649		169		15,818	55	22			
Total Oil & Gas <sup>(b)</sup>	\$	33,770	\$	705	\$	34,475	53 %	25 %			

		December 31, 2022										
(in millions, except ratios)	Len	oans and ding-related mmitments		erivative ceivables	e	Credit exposure	% Investment- grade	% Drawn <sup>(c)</sup>				
Exploration & Production ("E&P") and Oil field Services	\$	17,729	\$	4,666	\$	22,395	50 %	25 %				
Other Oil & Gas <sup>(a)</sup>		15,818		455		16,273	57	25				
Total Oil & Gas	\$	33,547	\$	5,121	\$	38,668	53 %	25 %				

(a) Other Oil & Gas includes Integrated Oil & Gas companies, Midstream/Oil Pipeline companies and refineries.

(b) Oil & Gas exposure is approximately 35% secured, approximately half of which is reserve-based lending to the Exploration & Production sub-sector; unsecured exposure is approximately 61% investment-grade.

(c) Represents drawn exposure as a percent of credit exposure.

#### Loans

In its wholesale businesses, the Firm provides loans to a variety of clients, ranging from large corporate and institutional clients to high-net-worth individuals. Refer to Note 12 for a further discussion on loans, including information about delinquencies, loan modifications and other credit quality indicators.

The following table presents the change in the nonaccrual loan portfolio for the years ended December 31, 2023 and 2022. Since December 31, 2022, nonaccrual loan exposure increased by \$319 million driven by retained loans in Real Estate and Healthcare, reflecting downgrades, and Individuals largely driven by the impact of First Republic, partially offset by a single name upgrade in Civic Organizations.

#### Wholesale nonaccrual loan activity

Year ended December 31, (in millions)	2023	2022
Beginning balance	\$ 2,395 \$	2,445
Additions	3,543	2,119
Reductions:		
Paydowns and other	1,336	1,329
Gross charge-offs	965	213
Returned to performing status	616	594
Sales	307	33
Total reductions	3,224	2,169
Net changes	319	(50)
Ending balance	\$ 2,714 \$	2,395

The following table presents net charge-offs/recoveries, which are defined as gross charge-offs less recoveries, for the years ended December 31, 2023 and 2022. The amounts in the table below do not include gains or losses from sales of nonaccrual loans recognized in noninterest revenue.

#### Wholesale net charge-offs/(recoveries)

Year ended December 31, (in millions, except ratios)	2023	2022
Loans		
Average loans retained	\$ 646,875	\$ 582,021
Gross charge-offs	1,011	322
Gross recoveries collected	(132)	(141)
Net charge-offs/(recoveries)	879	181
Net charge-off/(recovery) rate	0.14 %	0.03 %

## Modified wholesale loans

The amortized cost of wholesale FDMs was \$2.1 billion for the year ended December 31, 2023. Refer to Note 1 and Note 12 for further information.

Wholesale TDRs were \$801 million for the year ended December 31, 2022.

As a result of the elimination of the requirement to assess whether a modification is reasonably expected or involves a concession, the population of loans considered FDMs is greater than the population previously considered TDRs. Refer to Note 12 for further information on TDRs in prior periods.

#### Maturities and sensitivity to changes in interest rates

The table below sets forth wholesale loan maturities and the distribution between fixed and floating interest rates based on the stated terms of the loan agreements by loan class. Refer to Note 12 for further information on loan classes.

		After 1	After 5		
December 31, 2023	1 year or	year through 5	years through	After 15	
(in millions, except ratios)	1 year or less <sup>(g)</sup>	years	15 years	years	Total
Wholesale loans:					
Secured by real estate <sup>(a)</sup>	\$ 16,144	\$ 61,764	\$ 48,972	\$ 42,417	\$ 169,297
Commercial and industrial	52,351	112,339	8,469	35	173,194
Other <sup>(b)</sup>	173,752	141,760	38,558	5,929	359,999
Total wholesale loans	\$ 242,247	\$ 315,863	\$ 95,999	\$ 48,381	\$ 702,490
Loans due after one year at fixed interest rates					
Secured by real estate <sup>(c)</sup>		\$ 15,871	\$ 11,185	\$ 720	
Commercial and industrial		5,004	1,376	34	
Other		25,264	17,656	3,910	
Loans due after one year at variable interest rates <sup>(d)</sup>					
Secured by real estate <sup>(e)</sup>		\$ 45,893	\$ 37,787	\$ 41,696	
Commercial and industrial		107,334	7,093	2	
Other <sup>(f)</sup>		116,497	20,902	2,019	
Total wholesale loans		\$ 315,863	\$ 95,999	\$ 48,381	

(a) Included \$6.6 billion, \$16.9 billion, and \$9.7 billion of loans in 1 year or less, after 1 year through 5 years, and after 5 years though 15, respectively, associated with First Republic.

(b) Included \$9.8 billion, and \$4.1 billion of loans in 1 year or less, and after 1 year through 5 years, respectively, associated with First Republic.

(c) Included \$9.7 billion, and \$5.7 billion in after 1 year through 5 years, and after 5 years though 15, respectively, associated with First Republic.

(d) Includes loans that have an initial fixed interest rate that resets to a variable rate as the variable rate will be the prevailing rate over the life of the loan.

(e) Included \$7.1 billion, and \$4.0 billion in after 1 year through 5 years, and after 5 years though 15, respectively, associated with First Republic.

(f) Included \$3.0 billion in after 1 year through 5 years associated with First Republic.

(g) Includes loans held-for-sale, demand loans and overdrafts.

The following table presents net charge-offs/recoveries, average retained loans and net charge-off/recovery rate by loan class for the year ended December 31, 2023 and 2022.

		Year ended December 31,														
	Secur	Secured by real estate					Commercial nd industrial			0	Other			Total		
(in millions, except ratios)	202	3	2	022		2023		2022		2023		2022		2023		2022
Net charge-offs/(recoveries)	\$ 17	78	\$	6	\$	370	\$	145	\$	331	\$	30	\$	879	\$	181
Average retained loans	151,2	L4	122,	904	17	0,503	16	60,611	32	5,158	298	3,506	64	46,875	58	32,021
Net charge-off/(recovery) rate	0.:	L <b>2</b> %	1	- %		0.22 %	6	0.09 %		0.10 %	6	0.01 9	6	0.14 %	b	0.03 %

#### Lending-related commitments

The Firm uses lending-related financial instruments, such as commitments (including revolving credit facilities) and guarantees, to address the financing needs of its clients. The contractual amounts of these financial instruments represent the maximum possible credit risk should the clients draw down on these commitments or when the Firm fulfills its obligations under these guarantees, and the clients subsequently fail to perform according to the terms of these contracts. Most of these commitments and guarantees have historically been refinanced, extended, cancelled, or expired without being drawn upon or a default occurring. As a result, the Firm does not believe that the total contractual amount of these wholesale lending-related commitments is representative of the Firm's expected future credit exposure or funding requirements. Refer to Note 28 for further information on wholesale lending-related commitments.

#### **Receivables from customers**

Receivables from customers reflect held-for-investment margin loans to brokerage clients in CIB, CCB and AWM that are collateralized by assets maintained in the clients' brokerage accounts (including cash on deposit, and primarily liquid and readily marketable debt or equity securities). To manage its credit risk, the Firm establishes margin requirements and monitors the required margin levels on an ongoing basis, and requires clients to deposit additional cash or other collateral, or to reduce positions, when appropriate. Credit risk arising from lending activities subject to collateral maintenance requirements is generally mitigated by factors such as the short-term nature of the activity, the fair value of collateral held and the Firm's right to call for, and the borrower's obligation to provide, additional margin when the fair value of the collateral declines. Because of these mitigating factors, these receivables generally do not require an allowance for credit losses. However, if in management's judgment, an allowance for credit losses is required, the Firm estimates expected credit losses based on the value of the collateral and probability of borrower default. These receivables are reported within accrued interest and accounts receivable on the Firm's Consolidated balance sheets.

Refer to Note 13 for further information on the Firm's accounting policies for the allowance for credit losses.

#### **Derivative contracts**

Derivatives enable clients and counterparties to manage risk, including credit risk and risks arising from fluctuations in interest rates, foreign exchange and equities and commodities prices. The Firm makes markets in derivatives in order to meet these needs and uses derivatives to manage certain risks associated with net open risk positions from its market-making activities, including the counterparty credit risk arising from derivative receivables. The Firm also uses derivative instruments to manage its own credit risk and other market risk exposure. The nature of the counterparty and the settlement mechanism of the derivative affect the credit risk to which the Firm is exposed. For OTC derivatives, the Firm is exposed to the credit risk of the derivative counterparty. For exchange-traded derivatives ("ETD"), such as futures and options, and cleared over-the-counter ("OTCcleared") derivatives, the Firm can also be exposed to the

credit risk of the relevant CCP. Where possible, the Firm seeks to mitigate its credit risk exposures arising from derivative contracts through the use of legally enforceable master netting arrangements and collateral agreements. The percentage of the Firm's OTC derivative transactions subject to collateral agreements – excluding foreign exchange spot trades, which are not typically covered by collateral agreements due to their short maturity and centrally cleared trades that are settled daily – was approximately 87% at both December 31, 2023 and 2022. Refer to Note 5 for additional information on the Firm's use of collateral agreements and further discussion of derivative contracts, counterparties and settlement types.

The fair value of derivative receivables reported on the Consolidated balance sheets was \$54.9 billion and \$70.9 billion at December 31, 2023 and 2022, respectively. The decrease was primarily as a result of market movements. Derivative receivables represent the fair value of the derivative contracts after giving effect to legally enforceable master netting agreements and the related cash collateral held by the Firm.

In addition, the Firm holds liquid securities and other cash collateral that may be used as security when the fair value of the client's exposure is in the Firm's favor. For these purposes, the definition of liquid securities is consistent with the definition of high quality liquid assets as defined in the LCR rule.

In management's view, the appropriate measure of current credit risk should also take into consideration other collateral, which generally represents securities that do not qualify as high quality liquid assets under the LCR rule. The benefits of these additional collateral amounts for each counterparty are subject to a legally enforceable master netting agreement and limited to the net amount of the derivative receivables for each counterparty.

The Firm also holds additional collateral (primarily cash, G7 government securities, other liquid government agency and guaranteed securities, and corporate debt and equity securities) delivered by clients at the initiation of transactions, as well as collateral related to contracts that have a non-daily call frequency and collateral that the Firm has agreed to return but has not yet settled as of the reporting date. Although this collateral does not reduce the receivables balances and is not included in the tables below, it is available as security against potential exposure that could arise should the fair value of the client's derivative contracts move in the Firm's favor. Refer to Note 5 for additional information on the Firm's use of collateral agreements for derivative transactions. The following tables summarize the net derivative receivables and the internal ratings profile for the periods presented.

#### **Derivative receivables**

December 31, (in millions)	2023	2022
Total, net of cash collateral	\$ 54,864 \$	70,880
Liquid securities and other cash collateral held against derivative receivables	(22,461)	(23,014)
Total, net of liquid securities and other cash collateral	\$ 32,403 \$	47,866
Other collateral held against derivative receivables	(993)	(1,261)
Total, net of collateral	\$ 31,410 \$	46,605

#### **Ratings profile of derivative receivables**

	 202	3	 202	22
December 31, (in millions, except ratios)	Exposure net of collateral	% of exposure net of collateral	 Exposure net of collateral	% of exposure net of collateral
Investment-grade	\$ 24,004	76 %	\$ 35,097	75 %
Noninvestment-grade	7,406	24	11,508	25
Total	\$ 31,410	100 %	\$ 46,605	100 %

While useful as a current view of credit exposure, the net fair value of the derivative receivables does not capture the potential future variability of that credit exposure. To capture this variability, the Firm calculates, on a client-byclient basis, three measures of potential derivatives-related credit loss: Peak, Derivative Risk Equivalent ("DRE"), and Average exposure ("AVG"). These measures all incorporate netting and collateral benefits, where applicable.

Peak represents a conservative measure of potential derivative exposure, including the benefit of collateral, to a counterparty calculated in a manner that is broadly equivalent to a 97.5% confidence level over the life of the transaction. Peak is the primary measure used by the Firm for setting credit limits for derivative contracts, senior management reporting and derivatives exposure management.

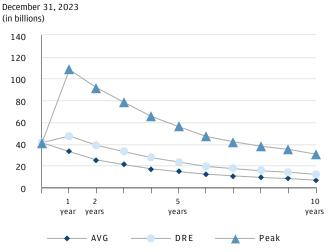
DRE exposure is a measure that expresses the risk of derivative exposure, including the benefit of collateral, on a basis intended to be equivalent to the risk of loan exposures. DRE is a less extreme measure of potential credit loss than Peak and is used as an input for aggregating derivative credit risk exposures with loans and other credit risk.

Finally, AVG is a measure of the expected fair value of the Firm's derivative exposures, including the benefit of collateral, at future time periods. AVG over the total life of the derivative contract is used as the primary metric for pricing purposes and is used to calculate credit risk capital and CVA, as further described below.

The fair value of the Firm's derivative receivables incorporates CVA to reflect the credit quality of counterparties. CVA is based on the Firm's AVG to a counterparty and the counterparty's credit spread in the credit derivatives market. The Firm believes that active risk management is essential to controlling the dynamic credit risk in the derivatives portfolio. In addition, the Firm's risk management process for derivatives exposures takes into consideration the potential impact of wrong-way risk, which is broadly defined as the risk that exposure to a counterparty is positively correlated with the impact of a default by the same counterparty, which could cause exposure to increase at the same time as the counterparty's capacity to meet its obligations is decreasing. Many factors may influence the nature and magnitude of these correlations over time. To the extent that these correlations are identified, the Firm may adjust the CVA associated with a particular counterparty's AVG. The Firm risk manages exposure to changes in CVA by entering into credit derivative contracts, as well as interest rate, foreign exchange, equity and commodity derivative contracts.

The below graph shows exposure profiles to the Firm's current derivatives portfolio over the next 10 years as calculated by the Peak, DRE and AVG metrics. The three measures generally show that exposure will decline after the first year, if no new trades are added to the portfolio.

#### Exposure profile of derivatives measures



#### **Credit derivatives**

The Firm uses credit derivatives for two primary purposes: first, in its capacity as a market-maker, and second, as an end-user to manage the Firm's own credit risk associated with various exposures.

#### Credit portfolio management activities

Included in the Firm's end-user activities are credit derivatives used to mitigate the credit risk associated with traditional lending activities (loans and lending-related commitments) and derivatives counterparty exposure in the Firm's wholesale businesses (collectively, "credit portfolio management activities"). Information on credit portfolio management activities is provided in the table below.

The Firm also uses credit derivatives as an end-user to manage other exposures, including credit risk arising from certain securities held in the Firm's market-making businesses. These credit derivatives are not included in credit portfolio management activities.

# Credit derivatives and credit-related notes used in credit portfolio management activities

	Notional amount of protection purchased and sold <sup>(a)</sup>					
December 31, (in millions)	2023		2022			
Credit derivatives and credit-related notes used to manage:						
Loans and lending-related commitments	\$ 24,157	\$	6,422			
Derivative receivables	12,832		11,721			
Credit derivatives and credit-related notes used in credit portfolio management activities	\$ 36,989	\$	18,143			

(a) Amounts are presented net, considering the Firm's net protection purchased or sold with respect to each underlying reference entity or index.

The credit derivatives used in credit portfolio management activities do not qualify for hedge accounting under U.S. GAAP; these derivatives are reported at fair value, with gains and losses recognized in principal transactions revenue. In contrast, the loans and lending-related commitments being risk-managed are accounted for on an accrual basis. This asymmetry in accounting treatment, between loans and lending-related commitments and the credit derivatives used in credit portfolio management activities, causes earnings volatility that is not representative, in the Firm's view, of the true changes in value of the Firm's overall credit exposure.

The effectiveness of credit default swaps ("CDS") as a hedge against the Firm's exposures may vary depending on a number of factors, including the named reference entity (i.e., the Firm may experience losses on specific exposures that are different than the named reference entities in the purchased CDS); the contractual terms of the CDS (which may have a defined credit event that does not align with an actual loss realized by the Firm); and the maturity of the Firm's CDS protection (which in some cases may be shorter than the Firm's exposures). However, the Firm generally seeks to purchase credit protection with a maturity date that is the same or similar to the maturity date of the exposure for which the protection was purchased, and remaining differences in maturity are actively monitored and managed by the Firm. Refer to Credit derivatives in Note 5 for further information on credit derivatives and derivatives used in credit portfolio management activities.

# ALLOWANCE FOR CREDIT LOSSES

The Firm's allowance for credit losses represents management's estimate of expected credit losses over the remaining expected life of the Firm's financial assets measured at amortized cost and certain off-balance sheet lending-related commitments. The Firm's allowance for credit losses generally consists of:

- the allowance for loan losses, which covers the Firm's retained loan portfolios (scored and risk-rated) and is presented separately on the Consolidated balance sheets,
- the allowance for lending-related commitments, which is reflected in accounts payable and other liabilities on the Consolidated balance sheets, and
- the allowance for credit losses on investment securities, which is reflected in investment securities on the Consolidated balance sheets.

Discussion of changes in the allowance

The allowance for credit losses as of December 31, 2023 was \$24.8 billion, reflecting a net addition of \$3.1 billion from December 31, 2022.

The net addition to the allowance for credit losses included \$1.9 billion, consisting of:

- \$1.3 billion in consumer, predominantly driven by CCB, comprised of \$1.4 billion in Card Services, partially offset by a net reduction of \$200 million in Home Lending. The net addition in Card Services was driven by loan growth, including an increase in revolving balances, partially offset by reduced borrower uncertainty. The net reduction in Home Lending was driven by improvements in the outlook for home prices, and
- \$675 million in wholesale, driven by net downgrade activity, the net effect of changes in the Firm's weighted average macroeconomic outlook, including deterioration in the outlook for commercial real estate in CB, and an addition for certain accounts receivable in CIB, partially offset by the impact of changes in the loan and lendingrelated commitment portfolios.

The net addition also included \$1.2 billion to establish the allowance for the First Republic loans and lending-related commitments in the second quarter of 2023.

The changes in the Firm's weighted average macroeconomic outlook also included updates to the central scenario in the third quarter of 2023 to reflect a lower forecasted unemployment rate consistent with a higher growth rate in GDP, and the impact of the additional weight placed on the adverse scenarios in the first quarter of 2023, reflecting elevated recession risks due to high inflation and tightening financial conditions.

The allowance for credit losses also reflected a reduction of \$587 million as a result of the adoption of changes to the TDR accounting guidance on January 1, 2023. Refer to Note 1 for further information. The Firm's allowance for credit losses is estimated using a weighted average of five internally developed macroeconomic scenarios. The adverse scenarios incorporate more punitive macroeconomic factors than the central case assumptions provided in the table below, resulting in a weighted average U.S. unemployment rate peaking at 5.5% in the fourth quarter of 2024, and a weighted average U.S. real GDP level that is 1.5% lower than the central case at the end of the second quarter of 2025.

The following table presents the Firm's central case assumptions for the periods presented:

	Central case assumptions at December 31, 2023								
	2Q24	4Q24	2Q25						
U.S. unemployment rate <sup>(a)</sup>	4.1 %	4.4 %	4.1 %						
YoY growth in U.S. real GDP <sup>(b)</sup>	1.8 %	0.7 %	1.0 %						
	Central case assumptions at December 31, 2022								
		, -							
-	2Q23	4Q23	2Q24						
U.S. unemployment rate <sup>(a)</sup>									

(a) Reflects quarterly average of forecasted U.S. unemployment rate.

(b) The year over year growth in U.S. real GDP in the forecast horizon of the central scenario is calculated as the percentage change in U.S. real GDP levels from the prior year.

Subsequent changes to this forecast and related estimates will be reflected in the provision for credit losses in future periods.

Refer to Critical Accounting Estimates Used by the Firm on pages 155-158 for further information on the allowance for credit losses and related management judgments. Refer to Consumer Credit Portfolio on pages 114-119, Wholesale Credit Portfolio on pages 120-130 for additional information on the consumer and wholesale credit portfolios.

#### Allowance for credit losses and related information

Allowance for credit losses and i	ciui				022							2	022			
		onsumer,		2	023					onsumer,		2	022			
Year ended December 31,	e	xcluding							e	excluding						
(in millions, except ratios)	Cr	edit card	Ci	redit card	N	/holesale		Total	CI	redit card	Cre	edit card	V	Vholesale		Total
Allowance for loan losses																
Beginning balance at January 1,	\$	2,040	\$	11,200	\$	6,486	\$	19,726	\$	1,765	\$ 1	10,250	\$	4,371	\$	16,386
Cumulative effect of a change in accounting principle <sup>(a)</sup>		(489)		(100)		2		(587)		NA		NA		NA		NA
Gross charge-offs		1,151		5,491		1,011		7,653		812		3,192		322		4,326
Gross recoveries collected		(519)		(793)		(132)		(1,444)		(543)		(789)		(141)		(1,473)
Net charge-offs		632		4,698		879		6,209		269		2,403		181		2,853
Provision for loan losses		936		6,048		2,484		9,468		543		3,353		2,293		6,189
Other		1		-		21		22		1		-		3		4
Ending balance at December 31,	\$	1,856	\$	12,450	\$	8,114	\$	22,420	\$	2,040	\$ 1	1,200	\$	6,486	\$	19,726
Allowance for lending-related commitments																
Beginning balance at January 1,	\$	76	\$	-	\$	2,306	\$	2,382	\$	113	\$	-	\$	2,148	\$	2,261
Provision for lending-related commitments		(1)		-		(407)		(408)		(37)		_		157		120
Other		-		-		-		-		-		-		1		1
Ending balance at December 31,	\$	75	\$	-	\$	1,899	\$	1,974	\$	76	\$	-	\$	2,306	\$	2,382
Impairment methodology																
Asset-specific <sup>(b)</sup>	\$	(876)	\$	_	\$	392	\$	(484)	\$	(624)	\$	223	\$	467	\$	66
Portfolio-based	7	2,732		12,450	7	7,722	7	22,904	4	2.664		L0,977	٣	6,019	Ψ	19,660
Total allowance for loan losses	\$	1,856		12,450	\$	8,114	\$	22,420	\$	2,001		1,200	\$	6,486	\$	19,726
	,	,	,	,		- /	,	1 -	,	,	,	,	,	-,	,	, -
Impairment methodology																
Asset-specific	\$	-	\$	-	\$	89	\$	89	\$	-	\$	-	\$	90	\$	90
Portfolio-based		75		-		1,810		1,885		76		-		2,216		2,292
Total allowance for lending-related commitments	\$	75	\$	_	\$	1,899	\$	1,974	\$	76	\$	_	\$	2,306	\$	2,382
Total allowance for investment securities		NA	۱.	NA		NA	\$ ۱	128		NA	1	NA	1	NA	\$	96
Total allowance for credit losses <sup>(c)(d)</sup>	\$	1,931	\$	12,450	\$	10,013	\$	24,522	\$	2,116	\$ 1	1,200	\$	8,792	\$	22,204
Memo:																
Retained loans, end of period	\$3	97,275	\$2	11,123	\$6	72,472	\$1	,280,870	\$3	00,753	\$18	35,175	\$6	603,670	\$1,	089,598
Retained loans, average	3	64,061	1	91,412	6	46,875	1,	,202,348	2	99,409	16	53,335	5	82,021	1,	044,765
Credit ratios																
Allowance for loan losses to retained loans		0.47 %	þ	5.90 %	)	1.21 %	þ	1.75 %		0.68 %	)	6.05 %	)	1.07 %		1.81 %
Allowance for loan losses to retained nonaccrual loans <sup>(e)</sup>		51		NA		346		374		53		NM		330		338
Allowance for loan losses to retained nonaccrual loans excluding credit card		51		NA		346		166		53		NM		330		146
Net charge-off rates		0.17		2.45		0.14		0.52		0.09		1.47		0.03		0.27

(a) Represents the impact to the allowance for loan losses upon the adoption of changes to the TDR accounting guidance on January 1, 2023. Refer to Note 1 for further information.

(b) Includes collateral-dependent loans, including those for which foreclosure is deemed probable, and nonaccrual risk-rated loans for all periods presented. Prior periods also include non collateral-dependent TDRs or reasonably expected TDRs and modified PCD loans.

(c) At December 31, 2023 and 2022, in addition to the allowance for credit losses in the table above, the Firm also had an allowance for credit losses of \$243 million and \$21 million, respectively, associated with certain accounts receivable in CIB.

(d) As of December 31, 2023, included the allowance for credit losses associated with First Republic.

(e) The Firm's policy is generally to exempt credit card loans from being placed on nonaccrual status as permitted by regulatory guidance.

# Allocation of allowance for loan losses

The table below presents a breakdown of the allowance for loan losses by loan class. Refer to Note 12 for further information on loan classes.

		20	23	20	22
December 31, (in millions, except ratios)	Allow	Allowance for loan losses to total retained loans		Allowance for loan losses	Percent of retained loans to total retained loans
Residential real estate	\$	817	25 %	\$ 1,070	22 %
Auto and other		1,039	6	970	6
Consumer, excluding credit card		1,856	31	2,040	28
Credit card		12,450	16	11,200	17
Total consumer		14,306	47	13,240	45
Secured by real estate		2,997	13	1,782	12
Commercial and industrial		3,519	13	3,507	15
Other		1,598	27	1,197	28
Total wholesale		8,114	53	6,486	55
Total <sup>(a)</sup>	\$	22,420	100 %	\$ 19,726	100 %

(a) As of December 31, 2023, included the allowance for loan losses associated with First Republic.

# INVESTMENT PORTFOLIO RISK MANAGEMENT

Investment portfolio risk is the risk associated with the loss of principal or a reduction in expected returns on investments arising from the investment securities portfolio or from principal investments. The investment securities portfolio is predominantly held by Treasury and CIO in connection with the Firm's balance sheet and asset-liability management objectives. Principal investments are predominantly privately-held financial instruments and are managed in the LOBs and Corporate. Investments are typically intended to be held over extended periods and, accordingly, the Firm has no expectation for short-term realized gains with respect to these investments.

## **Investment securities risk**

Investment securities risk includes the exposure associated with a default in the payment of principal and interest. This risk is mitigated given that the investment securities portfolio held by Treasury and CIO predominantly consists of high-quality securities. At December 31, 2023, the Treasury and CIO investment securities portfolio, net of the allowance for credit losses, was \$569.2 billion, and the average credit rating of the securities comprising the portfolio was AA+ (based upon external ratings where available, and where not available, based primarily upon internal risk ratings). Refer to Corporate segment results on pages 84-85 and Note 10 for further information on the investment securities portfolio and internal risk ratings. Refer to Liquidity Risk Management on pages 102-109 for further information on related liquidity risk. Refer to Market Risk Management on pages 135-143 for further information on the market risk inherent in the portfolio.

#### Governance and oversight

Investment securities risks are governed by the Firm's Risk Appetite framework, and reviewed at the CTC Risk Committee with regular updates provided to the Board Risk Committee.

The Firm's independent control functions are responsible for reviewing the appropriateness of the carrying value of investment securities in accordance with relevant policies. Approved levels for investment securities are established for each risk category, including capital and credit risks.

## Principal investment risk

Principal investments are typically privately-held financial instruments representing ownership interests or other forms of junior capital. In general, principal investments include tax-oriented investments and investments made to enhance or accelerate the Firm's business strategies and exclude those that are consolidated on the Firm's balance sheets. These investments are made by dedicated investing businesses or as part of a broader business strategy. The Firm's principal investments are managed by the LOBs and Corporate and are reflected within their respective financial results. The Firm's investments will continue to evolve based on market circumstances and in line with its strategic initiatives, including the Firm's environmental and social goals.

The table below presents the aggregate carrying values of the principal investment portfolios as of December 31, 2023 and 2022.

(in billions)	Dec	ember 31, 2023	De	cember 31, 2022
Tax-oriented investments, primarily in alternative energy and affordable housing <sup>(a)</sup>	\$	28.8	\$	26.2
Private equity, various debt and equity instruments, and real assets		10.5		10.8
Total carrying value	\$	39.3	\$	37.0

(a) As of December 31, 2023, included approximately \$1.0 billion in taxoriented investments in CIB associated with First Republic.

#### Governance and oversight

The Firm's approach to managing principal investment risk is consistent with the Firm's risk governance structure. The Firm has established a Firmwide risk policy framework for all principal investing activities that includes approval by executives who are independent from the investing businesses, as appropriate.

The Firm's independent control functions are responsible for reviewing the appropriateness of the carrying value of investments in accordance with relevant policies. As part of the risk governance structure, approved levels for investments are established and monitored for each relevant business or segment in order to manage the overall size of the portfolios. The Firm also conducts stress testing on these portfolios using specific scenarios that estimate losses based on significant market moves and/or other risk events.

## MARKET RISK MANAGEMENT

Market risk is the risk associated with the effect of changes in market factors such as interest and foreign exchange rates, equity and commodity prices, credit spreads or implied volatilities, on the value of assets and liabilities held for both the short and long term.

#### **Market Risk Management**

Market Risk Management monitors market risks throughout the Firm and defines market risk policies and procedures.

Market Risk Management seeks to manage risk, facilitate efficient risk/return decisions, reduce volatility in operating performance and provide transparency into the Firm's market risk profile for senior management, the Board of Directors and regulators. Market Risk Management is responsible for the following functions:

- · Maintaining a market risk policy framework
- Independently measuring, monitoring and controlling LOB, Corporate, and Firmwide market risk
- Defining, approving and monitoring limits
- Performing stress testing and qualitative risk assessments

## **Risk measurement**

## Measures used to capture market risk

There is no single measure to capture market risk and therefore Market Risk Management uses various metrics, both statistical and nonstatistical, to assess risk including:

- Value-at-risk
- Stress testing
- Profit and loss drawdowns
- Earnings-at-risk
- Economic Value Sensitivity
- Other sensitivity-based measures

#### **Risk monitoring and control**

Market risk exposure is managed primarily through a series of limits set in the context of the market environment and business strategy. In setting limits, Market Risk Management takes into consideration factors such as market volatility, product liquidity, accommodation of client business, and management judgment. Market Risk Management maintains different levels of limits. Firm level limits include VaR and stress limits. Similarly, LOB and Corporate limits include VaR and stress limits and may be supplemented by certain nonstatistical risk measures such as profit and loss drawdowns. Limits may also be set within the LOBs and Corporate, as well as at the legal entity level. Market Risk Management sets limits and regularly reviews and updates them as appropriate. Senior management is responsible for reviewing and approving certain of these risk limits on an ongoing basis. Limits that have not been reviewed within specified time periods by Market Risk Management are reported to senior management. The LOBs and Corporate are responsible for adhering to established limits against which exposures are monitored and reported.

Limit breaches are required to be reported in a timely manner to limit approvers, which include Market Risk Management and senior management. In the event of a breach, Market Risk Management consults with senior members of appropriate groups within the Firm to determine the suitable course of action required to return the applicable positions to compliance, which may include a reduction in risk in order to remedy the breach or granting a temporary increase in limits to accommodate an expected increase in client activity and/or market volatility. Firm, Corporate or LOB-level limit breaches are escalated as appropriate.

Models used to measure market risk are inherently imprecise and are limited in their ability to measure certain risks or to predict losses. This imprecision may be heightened when sudden or severe shifts in market conditions occur. For additional discussion on model uncertainty refer to Estimations and Model Risk Management on page 154.

Market Risk Management periodically reviews the Firm's existing market risk measures to identify opportunities for enhancement, and to the extent appropriate, will calibrate those measures accordingly over time.

The following table summarizes the predominant business activities and related market risks, as well as positions which give rise to market risk and certain measures used to capture those risks, for each LOB and Corporate.

In addition to the predominant business activities, each LOB and Corporate may engage in principal investing activities. To the extent principal investments are deemed market risk sensitive, they are reflected in relevant risk measures and captured in the table below. Refer to Investment Portfolio Risk Management on page 134 for additional discussion on principal investments.

LOBs and Corporate	Predominant business activities	Related market risks	Positions included in Risk Management VaR	Positions included in earnings-at-risk	Positions included in other sensitivity-based measures
ССВ	<ul> <li>Originates and services mortgage loans</li> <li>Originates loans and takes deposits</li> </ul>	<ul> <li>Risk from changes in the probability of newly originated mortgage commitments closing</li> <li>Interest rate risk and prepayment risk</li> </ul>	<ul> <li>Mortgage commitments, classified as derivatives</li> <li>Warehouse loans that are fair value option elected, classified as loans - debt instruments</li> <li>MSRs</li> <li>Hedges of mortgage commitments, warehouse loans and MSRs, classified as derivatives</li> <li>Interest-only and mortgage backed securities, classified as trading assets debt instruments, and related hedges, classified as derivatives</li> <li>Fair value option elected liabilities<sup>(a)</sup></li> </ul>		• Fair value option elected liabilities DVA <sup>(a)</sup>
CIB	<ul> <li>Makes markets and services clients across fixed income, foreign exchange, equities and commodities</li> <li>Originates loans and takes deposits</li> </ul>	<ul> <li>Risk of loss from adverse movements in market prices and implied volatilities across interest rate, foreign exchange, credit, commodity and equity instruments</li> <li>Basis and correlation risk from changes in the way asset values move relative to one another</li> <li>Interest rate risk and prepayment risk</li> </ul>	<ul> <li>Trading assets/liabilities - debt and marketable equity instruments, and</li> </ul>	<ul> <li>Retained loan portfolio</li> <li>Deposits</li> </ul>	<ul> <li>Privately held equity and other investments measured at fair value; and certain real estate-related fair value option elected loans</li> <li>Derivatives FVA and fair value option elected liabilities DVA<sup>(a)</sup></li> <li>Credit risk component of CVA and associated hedges for counterparties with credit spreads that have widened to elevated levels</li> </ul>
СВ	Originates loans and takes deposits	<ul> <li>Interest rate risk and prepayment risk</li> </ul>	<ul> <li>Marketable equity investments<sup>(b)</sup></li> </ul>	<ul><li> Retained loan portfolio</li><li> Deposits</li></ul>	
AWM	<ul> <li>Provides initial capital investments in products such as mutual funds and capital invested alongside third-party investors</li> <li>Originates loans and takes deposits</li> </ul>	<ul> <li>Risk from adverse movements in market factors (e.g., market prices, rates and credit spreads)</li> <li>Interest rate risk and prepayment risk</li> </ul>	<ul> <li>Debt securities held in advance of distribution to clients, classified as trading assets - debt instruments<sup>(b)</sup></li> <li>Trading assets/liabilities - derivatives that hedge the retained loan portfolio<sup>(b)</sup></li> </ul>	<ul> <li>Retained loan portfolio</li> <li>Deposits</li> </ul>	<ul> <li>Initial seed capital investments and related hedges, classified as derivatives</li> <li>Certain deferred compensation and related hedges, classified as derivatives</li> <li>Capital invested alongside third-party investors, typically in privately distributed collective vehicles managed by AWM (i.e., co-investments)</li> </ul>
Corporate	<ul> <li>Manages the Firm's liquidity, funding, capital, structural interest rate and foreign exchange risks</li> </ul>	<ul> <li>Structural interest rate risk from the Firm's traditional banking activities</li> <li>Structural non-USD foreign exchange risks</li> </ul>	<ul> <li>Derivative positions measured through noninterest revenue in earnings</li> <li>Marketable equity investments</li> </ul>	<ul> <li>Deposits with banks</li> <li>Investment securities portfolio and related interest rate hedges</li> <li>Long-term debt and related interest rate hedges</li> <li>Deposits</li> </ul>	<ul> <li>Privately held equity and other investments measured at fair value</li> <li>Foreign exchange exposure related to Firm-issued non- USD long-term debt ("LTD" and related hedges</li> </ul>

(a) Reflects structured notes in Risk Management VaR and the DVA on structured notes in other sensitivity-based measures.

(b) The AWM and CB contributions to Firmwide average VaR were not material for the years ended December 31, 2023 and 2022.

#### Value-at-risk

JPMorgan Chase utilizes value-at-risk ("VaR"), a statistical risk measure, to estimate the potential loss from adverse market moves in the current market environment. The Firm has a single VaR framework used as a basis for calculating Risk Management VaR and Regulatory VaR.

The framework is employed across the Firm using historical simulation based on data for the previous 12 months. The framework's approach assumes that historical changes in market values are representative of the distribution of potential outcomes in the immediate future. The Firm believes the use of Risk Management VaR provides a daily measure of risk that is closely aligned to risk management decisions made by the LOBs and Corporate and, along with other market risk measures, provides the appropriate information needed to respond to risk events.

The Firm's Risk Management VaR is calculated assuming a one-day holding period and an expected tail-loss methodology which approximates a 95% confidence level. Risk Management VaR provides a consistent framework to measure risk profiles and levels of diversification across product types and is used for aggregating risks and monitoring limits across businesses. VaR results are reported as appropriate to various groups including senior management, the Board Risk Committee and regulators.

Underlying the overall VaR model framework are individual VaR models that simulate historical market returns for individual risk factors and/or product types. To capture material market risks as part of the Firm's risk management framework, comprehensive VaR model calculations are performed daily for businesses whose activities give rise to market risk. These VaR models are granular and incorporate numerous risk factors and inputs to simulate daily changes in market values over the historical period; inputs are selected based on the risk profile of each portfolio, as sensitivities and historical time series used to generate daily market values may be different across product types or risk management systems. The VaR model results across all portfolios are aggregated at the Firm level.

As VaR is based on historical data, it is an imperfect measure of market risk exposure and potential future losses. In addition, based on their reliance on available historical data, limited time horizons, and other factors, VaR measures are inherently limited in their ability to measure certain risks and to predict losses, particularly those associated with market illiquidity and sudden or severe shifts in market conditions.

For certain products, specific risk parameters are not captured in VaR due to the lack of liquidity and availability of appropriate historical data. The Firm uses proxies to estimate the VaR for these and other products when daily time series are not available. It is likely that using an actual price-based time series for these products, if available, would affect the VaR results presented. The Firm therefore considers other nonstatistical measures such as stress testing, in addition to VaR, to capture and manage its market risk positions.

As VaR model calculations require daily data and a consistent source for valuation, the daily market data used may be different than the independent third-party data collected for VCG price testing in its monthly valuation process. For example, in cases where market prices are not observable, or where proxies are used in VaR historical time series, the data sources may differ. Refer to Valuation process in Note 2 for further information on the Firm's valuation process.

The Firm's VaR model calculations are periodically evaluated and enhanced in response to changes in the composition of the Firm's portfolios, changes in market conditions, improvements in the Firm's modeling techniques and measurements, and other factors. Such changes may affect historical comparisons of VaR results. Refer to Estimations and Model Risk Management on page 154 for information regarding model reviews and approvals.

The Firm calculates separately a daily aggregated VaR in accordance with regulatory rules ("Regulatory VaR"), which is used to derive the Firm's regulatory VaR-based capital requirements under Basel III capital rules. This Regulatory VaR model framework currently assumes a ten business-day holding period and an expected tail loss methodology which approximates a 99% confidence level. Regulatory VaR is applied to "covered" positions as defined by Basel III capital rules, which may be different than the positions included in the Firm's Risk Management VaR. For example, credit derivative hedges of accrual loans are included in the Firm's Risk Management VaR, while Regulatory VaR excludes these credit derivative hedges. In addition, in contrast to the Firm's Risk Management VaR, Regulatory VaR currently excludes the diversification benefit for certain VaR models.

Refer to JPMorgan Chase's Basel III Pillar 3 Regulatory Capital Disclosures reports, which are available on the Firm's website, for additional information on Regulatory VaR and the other components of market risk regulatory capital for the Firm (e.g., VaR-based measure, stressed VaR-based measure and the respective backtesting).

The table below shows the results of the Firm's Risk Management VaR measure using a 95% confidence level. VaR can vary significantly as positions change, market volatility fluctuates, and diversification benefits change.

As of or for the year ended December 31,	2023					2022		
(in millions)	Avg.	I	Min	Ν	lax	Avg.	Min	Мах
CIB trading VaR by risk type								
Fixed income	\$ 49	\$	31	\$	71	\$ 59	\$ 33	\$ 82
Foreign exchange	12		6		26	8	3	15
Equities	7		3		11	12	7	20
Commodities and other	11		6		19	15	10	28
Diversification benefit to CIB trading VaR $^{(a)}$	(42)		NM		NM	(43)	NM	NM
CIB trading VaR	37		24		55	51	34	69
Credit Portfolio VaR <sup>(b)</sup>	14		8		26	16	4	235 (
Diversification benefit to CIB VaR <sup>(a)</sup>	(11)		NM		NM	(10)	NM	NM
CIB VaR	40		23		58	57	35	240
CCB VaR	7		1		15	6	2	20
Corporate and other LOB VaR <sup>(c)</sup>	12		9		17	12	9	16
Diversification benefit to other VaR <sup>(a)</sup>	(5)		NM		NM	(4)	NM	NM
Other VaR	14		9		22	14	10	24
Diversification benefit to CIB and other VaR <sup>(a)</sup>	(11)		NM		NM	(13)	NM	NM
Total VaR	\$ 43	\$	26	\$	57	\$58	\$34	\$ 242

(a) Diversification benefit represents the difference between the portfolio VaR and the sum of its individual components. This reflects the non-additive nature of VaR due to imperfect correlation across LOBs, Corporate, and risk types. For maximum and minimum VaR, diversification benefit is not meaningful as the maximum and minimum VaR for each portfolio may have occurred on different trading days than the components.

(b) Credit Portfolio VaR includes the derivative CVA, hedges of the CVA and hedges of the retained loan portfolio, which are reported in principal transactions revenue. This VaR does not include the retained loan portfolio, which is not reported at fair value. In line with the Firm's internal model governance, the credit risk component of CVA related to certain counterparties was removed from Credit Portfolio VaR due to the widening of the credit spreads for those counterparties to elevated levels. The related hedges were also removed to maintain consistency. This exposure is now reflected in other sensitivity-based measures.

(c) Corporate and other LOB VaR includes a legacy private equity position in Corporate which is publicly traded.

(d) In March 2022, the effects of nickel price increases and the associated volatility in the nickel market resulted in elevated maximum Credit Portfolio VaR, as well as maximum Total VaR.

#### 2023 compared with 2022

Average Total VaR decreased by \$15 million for the year ended December 31, 2023 when compared with the prior year.

The decrease was driven by reduced market volatility and risk reductions predominantly impacting fixed income, commodities and equities.

The following graph presents daily Risk Management VaR for the four trailing quarters.

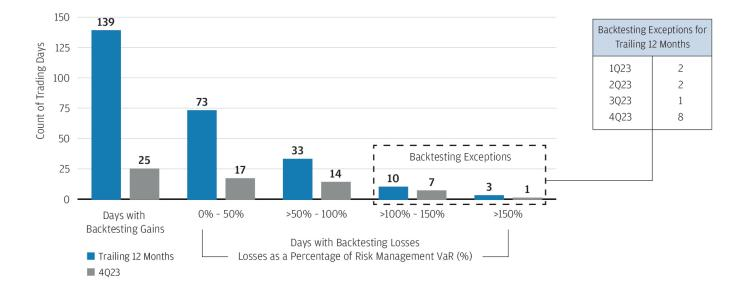


#### VaR backtesting

The Firm performs daily VaR model backtesting, which compares the daily Risk Management VaR results with the daily gains and losses that are utilized for VaR backtesting purposes. The gains and losses depicted in the chart below do not reflect the Firm's reported revenue as they exclude certain components of total net revenue, such as those associated with the execution of new transactions (i.e., intraday client-driven trading and intraday risk management activities), fees, commissions, other valuation adjustments and net interest income. These excluded components of total net revenue may more than offset the backtesting gain or loss on a particular day. The definition of backtesting gains and losses above is consistent with the requirements for backtesting under Basel III capital rules.

A backtesting exception occurs when the daily backtesting loss exceeds the daily Risk Management VaR for the prior day. Under the Firm's Risk Management VaR methodology, assuming current changes in market values are consistent with the historical changes used in the simulation, the Firm would expect to incur VaR backtesting exceptions five times every 100 trading days on average. The number of VaR backtesting exceptions observed can differ from the statistically expected number of backtesting exceptions if the current level of market volatility is materially different from the level of market volatility during the 12 months of historical data used in the VaR calculation. For the 12 months ended December 31, 2023, the Firm posted backtesting gains on 139 of the 258 days, and observed 13 VaR backtesting exceptions, of which eight were in the three months ended December 31, 2023. Firmwide backtesting loss days can differ from the loss days for which Fixed Income Markets and Equity Markets posted losses, as disclosed in CIB Markets revenue, as the population of positions which comprise each metric are different and due to the exclusion of certain components of total net revenue in backtesting gains and losses as described above.

The following chart presents the distribution of Firmwide daily backtesting gains and losses for the trailing 12 months and three months ended December 31, 2023. The daily backtesting losses are displayed as a percentage of the corresponding daily Risk Management VaR. The count of days with backtesting losses are shown in aggregate, in fifty percentage point intervals. Backtesting exceptions are displayed within the intervals that are greater than one hundred percent. The results in the chart below differ from the results of backtesting disclosed in the Market Risk section of the Firm's Basel III Pillar 3 Regulatory Capital Disclosures reports, which are based on Regulatory VaR applied to the Firm's covered positions.



#### Distribution of Daily Backtesting Gains and Losses

## Other risk measures

## Stress testing

Along with VaR, stress testing is an important tool used to assess risk. While VaR reflects the risk of loss due to adverse changes in markets using recent historical market behavior, stress testing reflects the risk of loss from hypothetical changes in the value of market risk sensitive positions applied simultaneously. Stress testing measures the Firm's vulnerability to losses under a range of stressed but possible economic and market scenarios. The results are used to understand the exposures responsible for those potential losses and are measured against limits.

The Firm's stress framework covers market risk sensitive positions in the LOBs and Corporate. The framework is used to calculate multiple magnitudes of potential stress for both market rallies and market sell-offs, assuming significant changes in market factors such as credit spreads, equity prices, interest rates, currency rates and commodity prices, and combines them in multiple ways to capture an array of hypothetical economic and market scenarios.

The Firm generates a number of scenarios that focus on tail events in specific asset classes and geographies, including how the event may impact multiple market factors simultaneously. Scenarios also incorporate specific idiosyncratic risks and stress basis risk between different products. The flexibility in the stress framework allows the Firm to construct new scenarios that can test the outcomes against possible future stress events. Stress testing results are reported periodically to senior management of the Firm, as appropriate.

Stress scenarios are governed by the overall stress framework, under the oversight of Market Risk Management, and the models to calculate the stress results are subject to the Firm's Estimations and Model Risk Management Policy. The Firmwide Market Risk Stress Methodology Committee reviews and approves changes to stress testing methodology and scenarios across the Firm. Significant changes to the framework are escalated to senior management, as appropriate.

The Firm's stress testing framework is utilized in calculating the Firm's CCAR and other stress test results, which are reported periodically to the Board of Directors. In addition, stress testing results are incorporated into the Firm's Risk Appetite framework, and are reported periodically to the Board Risk Committee.

## Profit and loss drawdowns

Profit and loss drawdowns are used to highlight trading losses above certain levels of risk tolerance. A profit and loss drawdown is a decline in revenue from its year-to-date peak level.

## Structural interest rate risk management

The effect of interest rate exposure on the Firm's reported net income is important as interest rate risk represents one of the Firm's significant market risks. Interest rate risk arises not only from trading activities which are included in VaR, but also from the Firm's traditional banking activities, which include extension of loans and credit facilities, taking deposits, issuing debt, as well as the investment securities portfolio, and associated derivative instruments. Refer to the table on page 136 for a summary by LOB and Corporate identifying positions included in earnings-at-risk.

## Governance

The CTC Risk Committee establishes the Firm's interest rate risk management policy and related limits, which are subject to approval by the Board Risk Committee. Treasury and CIO, working in partnership with the LOBs, calculates the Firm's structural interest rate risk profile and reviews it with senior management, including the CTC Risk Committee. In addition, oversight of structural interest rate risk is managed through a dedicated risk function reporting to the CTC CRO. This risk function is responsible for providing independent oversight and governance around assumptions and establishing and monitoring limits for structural interest rate risk, including limits related to Earnings-at-Risk and Economic Value Sensitivity. The Firm manages structural interest rate risk generally through its investment securities portfolio and interest rate derivatives.

## Key Risk Drivers and Risk Management Process

Structural interest rate risk can arise due to a variety of factors, including:

- Differences in timing among the maturity or repricing of assets, liabilities and off-balance sheet instruments
- Differences in the amounts of assets, liabilities and offbalance sheet instruments that are maturing or repricing at the same time
- Differences in the amounts by which short-term and longterm market interest rates change (for example, changes in the slope of the yield curve)
- The impact of changes in the maturity of various assets, liabilities or off-balance sheet instruments as interest rates change

The Firm manages interest rate exposure related to its assets and liabilities on a consolidated, Firmwide basis. Business units transfer their interest rate risk to Treasury and CIO through funds transfer pricing, which takes into account the elements of interest rate exposure that can be risk-managed in financial markets. These elements include asset and liability balances and contractual rates of interest, contractual principal payment schedules, expected prepayment experience, interest rate reset dates and maturities, rate indices used for repricing, and any interest rate ceilings or floors for adjustable rate products.

## Earnings-at-Risk

One way that the Firm evaluates its structural interest rate risk is through earnings-at-risk. Earnings-at-risk estimates the Firm's interest rate exposure for a given interest rate scenario. It is presented as a sensitivity to a baseline, which includes net interest income and certain interest rate sensitive fees. The baseline uses market interest rates and, in the case of deposits, pricing assumptions. The Firm conducts simulations of changes to this baseline for interest rate-sensitive assets and liabilities denominated in U.S. dollars and other currencies ("non-U.S. dollar" currencies). These simulations primarily include retained loans, deposits, deposits with banks, investment securities, longterm debt and any related interest rate hedges, and funds transfer pricing of other positions in risk management VaR and other sensitivity-based measures as described on page 136. These simulations exclude hedges of exposure from non-U.S. dollar foreign exchange risk arising from the Firm's capital investments. The inclusion of the hedges in these simulations would increase U.S. dollar sensitivities and decrease non-U.S. dollar sensitivities. Refer to non-U.S. dollar foreign exchange risk on page 145 for more information.

Earnings-at-risk scenarios estimate the potential change to a net interest income baseline over the following 12 months utilizing multiple assumptions. These scenarios include a parallel shift involving changes to both short-term and longterm rates by an equal amount; a steeper yield curve involving holding short-term rates constant and increasing long-term rates; and a flatter yield curve involving increasing short-term rates and holding long-term rates constant or holding short-term rates constant and decreasing long-term rates. These scenarios consider many different factors, including:

- The impact on exposures as a result of instantaneous changes in interest rates from baseline rates.
- · Forecasted balance sheet, as well as modeled prepayment and reinvestment behavior, but excluding assumptions about actions that could be taken by the Firm or its clients and customers in response to instantaneous rate changes. Mortgage prepayment assumptions are based on the interest rates used in the scenarios compared with underlying contractual rates, the time since origination, and other factors which are updated periodically based on historical experience. Deposit forecasts are a key assumption in the Firm's earnings-at-risk. The baseline reflects certain assumptions relating to the reversal of Quantitative Easing that are highly uncertain and require management judgment. Therefore, the actual amount of deposits held by the Firm at any particular time could be impacted by actions the Federal Reserve may take as part of monetary policy, including through the use of the Reverse Repurchase Facility. In addition, there are other factors that impact the amount of deposits held at the Firm such as the level of loans across the industry and competition for deposits.
- The pricing sensitivity of deposits, known as deposit betas, represent the amount by which deposit rates paid could change upon a given change in market interest rates. As part of the Firm's continuous evaluation and periodic enhancements to its earnings-at-risk calculations, the Firm updated its model in the second quarter of 2023 to incorporate deposit repricing lags

impacting both consumer and wholesale deposits. The model change incorporated observed pricing and customer behavior in both rising and falling interest rate environments. Actual deposit rates paid may differ from the modeled assumptions, primarily due to customer behavior and competition for deposits.

The Firm performs sensitivity analyses of the assumptions used in earnings-at-risk scenarios, including with respect to deposit betas and forecasts of deposit balances, both of which are especially significant in the case of consumer deposits. The results of these sensitivity analyses are reported to the CTC Risk Committee and the Board Risk Committee.

The Firm's earnings-at-risk scenarios are periodically evaluated and enhanced in response to changes in the composition of the Firm's balance sheet, changes in market conditions, improvements in the Firm's simulation and other factors. While a relevant measure of the Firm's interest rate exposure, the earnings-at-risk analysis does not represent a forecast of the Firm's net interest income (Refer to Outlook on page 52 for additional information).

The Firm's U.S. dollar and non-U.S. dollar sensitivities are presented in the table below.

December 31,			2022
(in billions)		2023	2022
U.S. dollar: <sup>(a)</sup>			
Parallel shift: <sup>(b)</sup>			
+100 bps shift in rates	\$	2.4	\$ (2.0)
-100 bps shift in rates		(2.1)	2.4
+200 bps shift in rates		4.8	(4.2)
-200 bps shift in rates		(4.6)	3.3
Steeper yield curve:			
+100 bps shift in long-term rates		0.6	0.8
-100 bps shift in short-term rates		(1.5)	3.2
Flatter yield curve:			
+100 bps shift in short-term rates		1.8	(2.8)
-100 bps shift in long-term rates		(0.5)	(0.9)
Non-U.S. dollar:			
Parallel shift: <sup>(b)</sup>			
+100 bps shift in rates	\$	0.7	\$ 0.7
-100 bps shift in rates		(0.7)	(0.6)

(a) Reflects the impact of the aforementioned model update to incorporate deposit repricing lags. Prior periods have not been revised.

(b) Reflects the simultaneous shift of U.S. dollar and non-U.S. dollar rates.

In the absence of the model update to incorporate deposit repricing lags in the second quarter of 2023, the Firm's U.S. dollar sensitivities as of December 31, 2023, would have been lower by \$4.1 billion to the +100 basis points shift in short-term and parallel rate scenarios and higher by \$3.7 billion to the -100 basis points shift in short-term and parallel rate scenarios.

The change in the Firm's U.S. dollar sensitivities as of December 31, 2023 compared to December 31, 2022 also reflected the impact of changes in the Firm's balance sheet including the impact of the First Republic acquisition.

As of December 31, 2023, the Firm's sensitivity to a parallel shift in rates is primarily the result of a greater impact from assets repricing compared to the impact of liabilities repricing.

## Economic Value Sensitivity

In addition to earnings-at-risk, which is measured as a sensitivity to a baseline of earnings over the next 12 months, the Firm also measures Economic Value Sensitivity ("EVS"). EVS stress tests the longer-term economic value of equity by measuring the sensitivity of the Firm's current balance sheet, primarily retained loans, deposits, debt and investment securities as well as related hedges, under various interest rate scenarios. In accordance with the CTC interest rate risk management policy, the Firm has established limits on EVS as a percentage of TCE. Additional information on long-term debt and held to maturity investment securities is disclosed on page 195 in Note 2 financial instruments that are not carried at fair value on the Consolidated balance sheets.

#### Non-U.S. dollar foreign exchange risk

Non-U.S. dollar FX risk is the risk that changes in foreign exchange rates affect the value of the Firm's assets or liabilities or future results. The Firm has structural non-U.S. dollar FX exposures arising from capital investments, forecasted expense and revenue, the investment securities portfolio and non-U.S. dollar-denominated debt issuance. Treasury and CIO, working in partnership with the LOBs, primarily manage these risks on behalf of the Firm. Treasury and CIO may hedge certain of these risks using derivatives. Refer to Business Segment Results on page 66 for additional information.

#### Other sensitivity-based measures

The Firm quantifies the market risk of certain debt and equity and credit and funding-related exposures by assessing the potential impact on net revenue, other comprehensive income ("OCI") and noninterest expense due to changes in relevant market variables. Refer to the predominant business activities that give rise to market risk on page 136 for additional information on the positions captured in other sensitivity-based measures.

The table below represents the potential impact to net revenue, OCI or noninterest expense for market risk sensitive instruments that are not included in VaR or earnings-at-risk. Where appropriate, instruments used for hedging purposes are reported net of the positions being hedged. The sensitivities disclosed in the table below may not be representative of the actual gain or loss that would have been realized at December 31, 2023 and 2022, as the movement in market parameters across maturities may vary and are not intended to imply management's expectation of future changes in these sensitivities.

Gain/(loss) (in millions)				
Activity	Description	Sensitivity measure	December 31, 2023	December 31, 2022
Debt and equity <sup>(a)</sup>				
Asset Management activities	Consists of seed capital and related hedges; fund co-investments <sup>(c)</sup> ; and certain deferred compensation and related hedges <sup>(d)</sup>	10% decline in market value	\$ (61) \$	(56)
Other debt and equity	Consists of certain real estate-related fair value option elected loans, privately held equity and other investments held at fair value <sup>(C)</sup>	10% decline in market value	(1,044)	(1,046)
Credit- and funding-related exposures				
Non-USD LTD cross-currency basis	Represents the basis risk on derivatives used to hedge the foreign exchange risk on the non-USD LTD <sup>(e)</sup>	1 basis point parallel tightening of cross currency basis	(12)	(12)
Non-USD LTD hedges foreign currency ("FX") exposure	Primarily represents the foreign exchange revaluation on the fair value of the derivative hedges <sup>(e)</sup>	10% depreciation of currency	16	3
Derivatives - funding spread risk	Impact of changes in the spread related to derivatives FVA <sup>(c)</sup>	1 basis point parallel increase in spread	(3)	(4)
CVA - counterparty credit risk <sup>(b)</sup>	Credit risk component of CVA and associated hedges	10% credit spread widening	-	(1)
Fair value option elected liabilities - funding spread risk	Impact of changes in the spread related to fair value option elected liabilities DVA <sup>(e)</sup>	1 basis point parallel increase in spread	46	43
Fair value option elected liabilities - interest rate sensitivity	Interest rate sensitivity on fair value option elected liabilities resulting from a change in the Firm's own credit spread <sup>(e)</sup>	1 basis point parallel increase in spread	_	_
	Interest rate sensitivity related to risk management of changes in the Firm's own credit spread on the fair value option elected liabilities noted above <sup>(c)</sup>	1 basis point parallel increase in spread	_	-

(a) Excludes equity securities without readily determinable fair values that are measured under the measurement alternative. Refer to Note 2 for additional information.

(b) In line with the Firm's internal model governance, the credit risk component of CVA related to certain counterparties was removed from Credit Portfolio VaR due to the widening of the credit spreads for those counterparties to elevated levels. The related hedges were also removed to maintain consistency. This exposure is now reflected in other sensitivity-based measures.

(c) Impact recognized through net revenue.

(d) Impact recognized through noninterest expense.

(e) Impact recognized through OCI.

### COUNTRY RISK MANAGEMENT

The Firm, through its LOBs and Corporate, may be exposed to country risk resulting from financial, economic, political or other significant developments which adversely affect the value of the Firm's exposures related to a particular country or set of countries. The Country Risk Management group actively monitors the various portfolios which may be impacted by these developments and measures the extent to which the Firm's exposures are diversified given the Firm's strategy and risk tolerance relative to a country.

### Organization and management

Country Risk Management is an independent risk management function that assesses, manages and monitors exposure to country risk across the Firm.

The Firm's country risk management function includes the following activities:

- Maintaining policies, procedures and standards consistent with a comprehensive country risk framework
- Assigning sovereign ratings, assessing country risks and establishing risk tolerance relative to a country
- Measuring and monitoring country risk exposure and stress across the Firm
- Managing and approving country limits and reporting trends and limit breaches to senior management
- Developing surveillance tools, such as signaling models and ratings indicators, for early identification of potential country risk concerns
- Providing country risk scenario analysis

### Sources and measurement

The Firm is exposed to country risk through its lending and deposits, investing, and market-making activities, whether cross-border or locally funded. Country exposure includes activity with both government and private-sector entities in a country.

Under the Firm's internal country risk management approach, attribution of exposure to an individual country is based on the country where the largest proportion of the assets of the counterparty, issuer, obligor or guarantor are located or where the largest proportion of its revenue is derived, which may be different than the domicile (i.e. legal residence) or country of incorporation.

Individual country exposures reflect an aggregation of the Firm's risk to an immediate default, with zero recovery, of the counterparties, issuers, obligors or guarantors attributed to that country. Activities which result in contingent or indirect exposure to a country are not included in the country exposure measure (for example, providing clearing services or secondary exposure to collateral on securities financing receivables).

Assumptions are sometimes required in determining the measurement and allocation of country exposure, particularly in the case of certain non-linear or index products, or where the nature of the counterparty, issuer, obligor or guarantor is not suitable for attribution to an individual country. The use of different measurement approaches or assumptions could affect the amount of reported country exposure.

Under the Firm's internal country risk measurement framework:

- Deposits with banks are measured as the cash balances placed with central banks, commercial banks, and other financial institutions
- Lending exposures are measured at the total committed amount (funded and unfunded), net of the allowance for credit losses and eligible cash and marketable securities collateral received
- Securities financing exposures are measured at their receivable balance, net of eligible collateral received
- Debt and equity securities are measured at the fair value of all positions, including both long and short positions
- Counterparty exposure on derivative receivables is measured at the derivative's fair value, net of the fair value of the eligible collateral received
- Credit derivatives exposure is measured at the net notional amount of protection purchased or sold for the same underlying reference entity, inclusive of the fair value of the derivative receivable or payable, reflecting the manner in which the Firm manages these exposures

The Firm's internal country risk reporting differs from the reporting provided under the FFIEC bank regulatory requirements.

### **Stress testing**

Stress testing is an important component of the Firm's country risk management framework, which aims to estimate and limit losses arising from a country crisis by measuring the impact of adverse asset price movements to a country based on market shocks combined with counterparty specific assumptions. Country Risk Management periodically designs and runs tailored stress scenarios to test vulnerabilities to individual countries or sets of countries in response to specific or potential market events, sector performance concerns, sovereign actions and geopolitical risks. These tailored stress results are used to inform potential risk reduction across the Firm, as necessary.

#### **Risk reporting**

Country exposure and stress are measured and reported regularly, and used by Country Risk Management to identify trends and monitor high usages and breaches against limits.

For country risk management purposes, the Firm may report exposure to jurisdictions that are not fully autonomous, including Special Administrative Regions ("SAR") and dependent territories, separately from the independent sovereign states with which they are associated.

The following table presents the Firm's top 20 exposures by country (excluding the U.S.) as of December 31, 2023, and their comparative exposures as of December 31, 2022. The top 20 country exposures represent the Firm's largest total exposures by individual country. Country exposures may fluctuate from period to period due to a variety of factors, including client activity, market flows and liquidity management activities undertaken by the Firm.

The decrease in exposure to Japan when compared to December 31, 2022, was driven by a reduction in cash placed with the central bank of Japan as a result of liquidity management activities undertaken by the Firm.

The decrease in exposure to Australia when compared to December 31, 2022, was predominantly driven by a reduction in cash placed with the central bank of Australia due to client-driven activities resulting from changes in interest rates.

The Firm continues to monitor its exposure to Russia which was approximately \$350 million as of December 31, 2023. This amount excludes certain deposits placed on behalf of clients at the Depository Insurance Agency of Russia.

### Top 20 country exposures (excluding the U.S.)<sup>(a)</sup>

December 31, (in billions)				2	023				2	022 <sup>(f)</sup>
	eposits with anks <sup>(b)</sup>	Le	nding <sup>(c)</sup>	TI	ading and esting <sup>(d)</sup>	Ot	her <sup>(e)</sup>	Total posure		Total posure
Germany	\$ 69.8	\$	12.1	\$	2.1	\$	0.8	\$ 84.8	\$	93.2
United Kingdom	36.4		25.5		13.5		1.7	77.1		70.1
Japan	29.4		2.4		3.9		0.3	36.0		55.8
Australia	9.7		6.9		1.7		-	18.3		25.7
Brazil	5.2		5.3		6.2		-	16.7		17.8
Canada	2.3		11.4		2.0		0.3	16.0		14.4
China	3.5		5.5		5.0		-	14.0		13.7
Switzerland	5.2		3.6		1.2		0.9	10.9		15.3
France	0.6		10.9		(2.2)		0.8	10.1		18.1
Singapore	1.9		3.8		3.8		0.3	9.8		9.9
India	1.2		3.8		4.3		0.4	9.7		9.0
Mexico	1.1		3.7		3.4		-	8.2		5.4
Belgium	5.6		2.1		0.3		-	8.0		9.2
South Korea	0.8		3.2		3.5		0.3	7.8		10.0
Saudi Arabia	0.6		5.2		1.9		_	7.7		7.9
Spain	0.3		5.2		0.8		-	6.3		3.4
Italy	0.1		5.9		(0.2)		0.2	6.0		5.8
Netherlands	0.1		6.4		(1.2)		0.3	5.6		7.1
Malaysia	3.5		0.2		0.4		0.1	4.2		5.3
Luxembourg	0.9		2.2		0.9		_	4.0		4.2

(a) Country exposures presented in the table reflect 88% of total Firmwide non-U.S. exposure, where exposure is attributed to an individual country based on the Firm's internal country risk management approach, at both December 31, 2023 and 2022.

(b) Predominantly represents cash placed with central banks.

(c) Includes loans and accrued interest receivable, lending-related commitments (net of eligible collateral and the allowance for credit losses). Excludes intra-day and operating exposures, such as those from settlement and clearing activities.

- (d) Includes market-making positions and hedging, investment securities, and counterparty exposure on derivative and securities financings net of eligible collateral. Market-making positions and hedging includes exposure from single reference entity ("single-name"), index and other multiple reference entity transactions for which one or more of the underlying reference entities is in a country listed in the above table.
- (e) Includes clearing house guarantee funds and physical commodities.
- (f) The country rankings presented in the table as of December 31, 2022, are based on the country rankings of the corresponding exposures at December 31, 2023, not actual rankings of such exposures at December 31, 2022.

### CLIMATE RISK MANAGEMENT

Climate risk is the risk associated with the impacts of climate change on the Firm's clients, customers, operations and business strategy. Climate change is viewed as a driver of risk that may impact existing types of risks managed by the Firm. Climate risk is categorized into physical risk and transition risk.

Physical risk refers to economic costs and financial loss associated with a changing climate. Acute physical risk drivers include the increased frequency or severity of climate and weather events, such as floods, wildfires and tropical cyclones. Chronic physical risk drivers include more gradual shifts in the climate, such as sea level rise, persistent changes in precipitation levels and increases in average ambient temperatures.

Transition risk refers to the financial and economic implications associated with a societal adjustment to a lowcarbon economy. Transition risk drivers include possible changes in public policy, adoption of new technologies and shifts in consumer preferences. Transition risks may also be influenced by changes in the physical climate.

### Organization and management

The Firm has a Climate Risk Management function that is responsible for establishing and maintaining the Firmwide framework and strategy for managing climate risks that may impact the Firm. The Climate Risk Management function engages across the Firm to help integrate climate risk considerations into existing risk management frameworks, as appropriate.

Other responsibilities of Climate Risk Management include:

- Setting policies, standards, procedures and processes to support identification, escalation, monitoring and management of climate risk across the Firm
- Developing metrics, scenarios and stress testing mechanisms designed to assess the range of potential climate-related financial and economic impacts to the Firm
- Establishing a Firmwide climate risk data strategy and the supporting climate risk technology infrastructure

The LOBs and Corporate are responsible for the identification, assessment and management of climate risks present in their business activities and for adherence to applicable climate-related laws, rules and regulations.

### Governance and oversight

The Firm's approach to managing climate risk is consistent with the Firm's risk governance structure. The LOBs and Corporate are responsible for integrating climate risk management into existing governance frameworks, or creating new governance frameworks, as appropriate.

The LOBs, Corporate and Climate Risk Management are responsible for providing the Board Risk Committee with information on significant climate risks and climate-related initiatives, as appropriate.

### OPERATIONAL RISK MANAGEMENT

Operational risk is the risk of an adverse outcome resulting from inadequate or failed internal processes or systems: human factors; or external events impacting the Firm's processes or systems. Operational Risk includes compliance, conduct, legal, and estimations and model risk. Operational risk is inherent in the Firm's activities and can manifest itself in various ways, including fraudulent acts, business disruptions (including those caused by extraordinary events beyond the Firm's control), cyber attacks, inappropriate employee behavior, failure to comply with applicable laws, rules and regulations or failure of vendors or other third party providers to perform in accordance with their agreements. Operational Risk Management attempts to manage operational risk at appropriate levels in light of the Firm's financial position. the characteristics of its businesses, and the markets and regulatory environments in which it operates.

### **Operational Risk Management Framework**

The Firm's Compliance, Conduct, and Operational Risk ("CCOR") Management Framework is designed to enable the Firm to govern, identify, measure, monitor and test, manage and report on the Firm's operational risk.

### Operational Risk Governance

The LOBs and Corporate are responsible for the management of operational risk. The Control Management Organization, which consists of control managers within each LOB and Corporate, is responsible for the day-to-day execution of the CCOR Framework.

The Firm's Global Chief Compliance Officer ("CCO") and FRE for Operational Risk and Qualitative Risk Appetite is responsible for defining the CCOR Management Framework and establishing the minimum standards for its execution. The LOB and Corporate aligned CCOR Lead Officers report to the Global CCO and FRE for Operational Risk and Qualitative Risk Appetite and are independent of the respective businesses or functions they oversee. The CCOR Management Framework is included in the Risk Governance and Oversight Policy that is reviewed and approved by the Board Risk Committee periodically.

### Operational Risk Identification

The Firm utilizes a structured risk and control selfassessment process that is executed by the LOBs and Corporate. As part of this process, the LOBs and Corporate evaluate the effectiveness of their respective control environment to assess circumstances in which controls have failed, and to determine where remediation efforts may be required. The Firm's Operational Risk and Compliance organization ("Operational Risk and Compliance") provides oversight of and challenge to these evaluations and may also perform independent assessments of significant operational risk events and areas of concentrated or emerging risk.

#### Operational Risk Measurement

Operational Risk and Compliance performs an independent assessment of the operational risks inherent within the LOBs and Corporate, which includes evaluating the effectiveness of the control environments and reporting the results to senior management.

In addition, Operational Risk and Compliance assesses operational risks through quantitative means, including operational risk-based capital and estimation of operational risk losses under both baseline and stressed conditions.

The primary component of the operational risk-based capital estimate is the Loss Distribution Approach ("LDA") statistical model, which simulates the projected frequency and severity of operational risk losses based on historical data. The LDA model is used to estimate an aggregate operational risk loss over a one-year time horizon, at a 99.9% confidence level. The LDA model incorporates actual internal operational risk losses in the quarter following the period in which those losses were realized, and the calculation generally continues to reflect such losses even after the issues or business activities giving rise to the losses have been remediated or reduced.

As required under the Basel III capital framework, the Firm's operational risk capital methodology, which uses the Advanced Measurement Approach ("AMA"), incorporates internal and external losses as well as management's view of tail risk captured through operational risk scenario analysis, and evaluation of key business environment and internal control metrics. The Firm does not reflect the impact of insurance in its AMA estimate of operational risk capital.

The Firm considers the impact of stressed economic conditions on operational risk losses and develops a forward looking view of material operational risk events that may occur in a stressed environment. The Firm's operational risk stress testing framework is utilized in calculating results for the Firm's CCAR and other stress testing processes.

Refer to Capital Risk Management on pages 91-101 for information related to operational risk RWA, and CCAR.

#### Operational Risk Monitoring and testing

The results of risk assessments performed by Operational Risk and Compliance are used in connection with their independent monitoring and testing compliance of the LOBs and Corporate with laws, rules and regulations. Through monitoring and testing, Operational Risk and Compliance independently identify areas of heightened operational risk and tests the effectiveness of controls within the LOBs and Corporate.

### Management's discussion and analysis

### Management of Operational Risk

The operational risk areas or issues identified through monitoring and testing are escalated to the LOBs and Corporate to be remediated through action plans, as needed, to mitigate operational risk. Operational Risk and Compliance may advise the LOBs and Corporate in the development and implementation of action plans.

### Operational Risk Reporting

All employees of the Firm are expected to escalate risks appropriately. Risks identified by Operational Risk and Compliance are escalated to the appropriate LOB and Corporate Control Committees, as needed. Operational Risk and Compliance has established standards designed to ensure that consistent operational risk reporting and operational risk reports are produced on a Firmwide basis as well as by the LOBs and Corporate. Reporting includes the evaluation of key risk and performance indicators against established thresholds as well as the assessment of different types of operational risk against stated risk appetite. The standards establish escalation protocols to senior management and to the Board of Directors.

### Insurance

One of the ways in which operational risk may be mitigated is through insurance maintained by the Firm. The Firm purchases insurance from commercial insurers and maintains a wholly-owned captive insurer, Park Assurance Company. Insurance may also be required by third parties with whom the Firm does business.

### Subcategories and examples of operational risks

Operational risk can manifest itself in various ways. Operational risk subcategories include Compliance risk, Conduct risk, Legal risk, and Estimations and Model risk. Refer to pages 151, 152, 153 and 154, respectively for more information on Compliance, Conduct, Legal, and Estimations and Model risk. Details on other select examples of operational risks such as business and technology resiliency, payment fraud and third-party outsourcing, as well as cybersecurity, are provided below.

### War in Ukraine and Sanctions

In response to the war in Ukraine, numerous financial and economic sanctions have been imposed on Russia and Russia-associated entities and individuals by various governments around the world, including the authorities in the U.S., U.K. and EU. These sanctions are complex and continue to evolve. The Firm continues to face increased operational and other risks associated with addressing these complex compliance-related matters. To manage this increased risk, the Firm has implemented controls reasonably designed to mitigate the risk of non-compliance and to prevent dealing with sanctioned persons or in property subject to sanctions, as well as to block or restrict payments as required by the applicable regulations.

Business and technology resiliency risk Disruptions can occur due to forces beyond the Firm's control such as the spread of infectious diseases or pandemics, severe weather, natural disasters, the effects of climate change, power or telecommunications loss, failure of a third party to provide expected services, cyberattacks, civil or political unrest or terrorism. The Firmwide Business Resiliency Program is designed to enable the Firm to prepare for, adapt to, withstand and recover from business disruptions including occurrence of extraordinary events beyond its control that may impact critical business functions and supporting assets including staff, technology, facilities and third parties. The program includes governance, awareness training, planning and testing of recovery strategies, as well as strategic and tactical initiatives to identify, assess, and manage business resiliency risks. The program is required to be managed in accordance with the Firm's overall approach to Operational Risk Management, including alignment with technology, cybersecurity, data, physical security, crisis management, real estate and outsourcing programs.

### Payment fraud risk

Payment fraud risk is the risk of external and internal parties unlawfully obtaining personal monetary benefit through misdirected or otherwise improper payment. The Firm employs various controls for managing payment fraud risk as well as providing employee and client education and awareness trainings.

### Third-party outsourcing risk

The Firm's Third-Party Oversight ("TPO") and Inter-affiliates Oversight ("IAO") frameworks assist the LOBs and Corporate in selecting, documenting, onboarding, monitoring and managing their supplier relationships including services provided by affiliates. The objectives of the TPO framework are to hold suppliers and other third parties to an appropriate standard of operational performance and to mitigate key risks, including data loss and business disruptions. The Corporate Third-Party Oversight group is responsible for Firmwide training, monitoring, reporting and standards with respect to thirdparty outsourcing risks.

### Cybersecurity risk

Cybersecurity risk is the risk of harm or loss resulting from misuse or abuse of technology or the unauthorized disclosure of data.

#### **Overview**

Cybersecurity risk is an important and continuously evolving focus for the Firm. Significant resources are devoted to protecting and enhancing the security of computer systems, software, networks, storage devices, and other technology. The Firm's security efforts are designed to protect against, among other things, cybersecurity attacks that can result in unauthorized access to confidential information, the destruction of data, disruptions to or degradations of service, the sabotaging of systems or other damage.

The Firm has experienced, and expects that it will continue to experience, a higher volume and complexity of cyber attacks against the backdrop of heightened geopolitical tensions. The Firm has implemented measures and controls reasonably designed to address this evolving environment, including enhanced threat monitoring. In addition, the Firm continues to review and enhance its capabilities to address associated risks, such as those relating to the management of administrative access to systems.

Third parties with which the Firm does business, that facilitate the Firm's business activities (e.g., vendors, supply chain, exchanges, clearing houses, central depositories, and financial intermediaries) or that the Firm has acquired are also sources of cybersecurity risk to the Firm. Third party incidents such as system breakdowns or failures, misconduct by the employees of such parties, or cyber attacks, including ransomware and supply-chain compromises, could have a material adverse effect on the Firm, including in circumstances in which an affected third party is unable to deliver a product or service to the Firm or where the incident delivers compromised software to the Firm or results in lost or compromised information of the Firm or its clients or customers.

Clients and customers are also sources of cybersecurity risk to the Firm and its information assets, particularly when their activities and systems are beyond the Firm's own security and control systems. The Firm engages in periodic discussions with its clients, customers and other external parties concerning cybersecurity risks including opportunities to improve cybersecurity.

Risks from cybersecurity threats, including any previous cybersecurity events, have not materially affected the Firm or its business strategy, results of operations or financial condition. Notwithstanding the comprehensive approach that the Firm takes to address cybersecurity risk, the Firm may not be successful in preventing or mitigating a future cybersecurity incident that could have a material adverse effect on the Firm or its business strategy, results of operations or financial condition.

### Organization and management

The Global Chief Information Security Officer ("CISO") reports to the Global Chief Information Officer, and is a member of key cybersecurity governance forums. The CISO leads the Global Cybersecurity and Technology Controls organization, which is responsible for identifying technology and cybersecurity risks and for implementing and maintaining controls to manage cybersecurity threats. The CISO is responsible for the Firm's Information Security Program, which is designed to prevent, detect and respond to cyber attacks in order to help safeguard the confidentiality, integrity and availability of the Firm's infrastructure, resources and information. The program includes managing the Firm's global cybersecurity operations centers, providing training, conducting cybersecurity event simulation exercises, implementing the Firm's policies and standards relating to technology risk and cybersecurity management, and enhancing, as needed, the Firm's cybersecurity capabilities.

The Firm's Information Security Program includes the following functions:

*Cyber Operations*, which is responsible for implementing and maintaining controls designed to detect and defend the Firm against cyber attacks, and includes a dedicated function for incident response and ongoing monitoring for cybersecurity threats and vulnerabilities, including those among the Firm's third-party suppliers.

Technology Governance, Risk & Controls, which is responsible for operationalizing technology risk and control frameworks, analyzing regulatory developments that may impact the Firm, and developing control catalogs and assessments of controls, as well as overseeing governance and reporting of technology and cybersecurity risk.

Security Awareness, which provides awareness and training that reinforces information risk and security management practices and compliance with the Firm's policies, standards and practices. The training is mandatory for all employees globally on a periodic basis, and it is supplemented by Firmwide testing initiatives, including periodic phishing tests. The Firm also provides specialized security training to employees in specific roles, such as application developers. The Firm's Global Privacy Program requires all employees to take periodic training on data privacy that focuses on confidentiality and security, as well as responding to unauthorized access to or use of information.

*Technology Resiliency*, which establishes control requirements for planning and testing the prioritized recovery of technology services in the event of degradation or outage, including incident response planning, data backup and retention, and recovery readiness in support of the Firmwide Business Resiliency Program and operational risk management practices.

### Management's discussion and analysis

The Firm has a cybersecurity incident response plan designed to enable the Firm to respond to attempted cybersecurity incidents, coordinate as appropriate with law enforcement and other government agencies, notify clients and customers, as applicable, and recover from such incidents. In addition, the Firm actively partners with appropriate government and law enforcement agencies and peer industry forums, participating in discussions and simulations to assist in understanding the full spectrum of cybersecurity risks and in enhancing defenses and improving resiliency in the Firm's operating environment.

#### Governance and oversight

The governance structure for the Global Cybersecurity and Technology Controls organization is designed to appropriately identify, escalate and mitigate cybersecurity risks. Cybersecurity risk management and its governance and oversight are integrated into the Firm's operational risk management framework, including through the escalation of key risk and control issues to management and the development of risk mitigation plans for heightened risk and control issues. IRM independently assesses and challenges the activities and risk management practices of the Global Cybersecurity and Technology Controls organization related to the identification, assessment, measurement and mitigation of cybersecurity risk. As needed, the Firm engages third-party assessors or auditing firms with industry-recognized expertise on cybersecurity matters to review specific aspects of the Firm's cybersecurity risk management framework, processes and controls.

The governance and oversight for cybersecurity risk management includes governance forums that inform management of key areas of concern regarding the prevention, detection, mitigation and remediation of cybersecurity risks. The Cybersecurity and Technology Controls Operating Committee ("CTOC") is the principal management committee that oversees the Firm's assessment and management of cybersecurity risk, including oversight of the implementation and maintenance of appropriate controls in support of the Firm's Information Security Program. The membership of the CTOC includes senior representatives from the Global Cybersecurity and Technology Controls organization and relevant corporate functions, including IRM and Internal Audit. CTOC members have extensive experience and qualifications in various technology and information security disciplines, including relevant experience at the Firm, at other financial services companies or in other highly-regulated industries.

The CTOC escalates key operational risk and control issues, as appropriate, to the Global Technology Operating Committee ("GTOC") or its business control committee or to the appropriate LOB and Corporate Control Committees. The GTOC is responsible for the governance of the Firmwide Global Technology organization, including oversight of Firmwide technology strategies, the delivery of technology and technology operations, the effective use of information technology resources, and monitoring and resolving key operational risk and control matters arising in the Global Technology organization.

As part of its oversight of management's implementation and maintenance of the Firm's risk management framework, the Firm's Board of Directors receives periodic updates from the CIO, the CISO and senior members of the CTOC concerning cybersecurity matters. These updates generally include information regarding cybersecurity and technology developments, the Firm's Information Security Program and recommended changes to that program, cybersecurity policies and practices, and ongoing initiatives to improve information security, as well as any significant cybersecurity incidents and the Firm's efforts to address those incidents. The Audit Committee and the Risk Committee assist the Board in this oversight.

### COMPLIANCE RISK MANAGEMENT

Compliance risk, a subcategory of operational risk, is the risk of failing to comply with laws, rules, regulations or codes of conduct and standards of self-regulatory organizations.

### **Overview**

Each of the LOBs and Corporate hold primary ownership of and accountability for managing their compliance risk. The Firm's Operational Risk and Compliance Organization ("Operational Risk and Compliance"), which is independent of the LOBs and Corporate, provides independent review, monitoring and oversight of business operations with a focus on compliance with the laws, rules, and regulations applicable to the delivery of the Firm's products and services to clients and customers.

These compliance risks relate to a wide variety of laws, rules and regulations across the LOBs and Corporate, and jurisdictions, and include risks related to financial products and services, relationships and interactions with clients and customers, and employee activities. For example, compliance risks include those associated with anti-money laundering compliance, trading activities, market conduct, and complying with the laws, rules, and regulations related to the offering of products and services across jurisdictional borders. Compliance risk is also inherent in the Firm's fiduciary activities, including the failure to exercise the applicable standard of care to act in the best interest of fiduciary clients and customers or to treat fiduciary clients and customers fairly.

Other functions provide oversight of significant regulatory obligations that are specific to their respective areas of responsibility.

Operational Risk and Compliance implements policies and standards designed to govern, identify, measure, monitor and test, manage, and report on compliance risk.

### Governance and oversight

Operational Risk and Compliance is led by the Firm's Global CCO and FRE for Operational Risk and Qualitative Risk Appetite.

The Firm maintains oversight and coordination of its compliance risk through the CCOR Management Framework. The Firm's Global CCO and FRE for Operational Risk and Qualitative Risk Appetite also provides regular updates to the Board Risk Committee and the Audit Committee on significant compliance risk issues, as appropriate.

### Code of Conduct

The Firm has a Code of Conduct (the "Code") that sets forth the Firm's expectation that employees will conduct themselves with integrity, at all times. The Code provides the principles that help govern employee conduct with clients, customers, suppliers, vendors, shareholders, regulators, other employees, as well as with the markets and communities in which the Firm operates. The Code requires employees to promptly report any potential or actual violation of the Code, any Firm policy, or any law or regulation applicable to the Firm's business. It also requires employees to report any illegal or unethical conduct, or conduct that violates the underlying principles of the Code, by any of the Firm's employees, consultants, clients, customers, suppliers, contract or temporary workers, or business partners or agents. Training is assigned to newly hired employees upon joining the Firm, and to current employees periodically thereafter. Employees are required to affirm their compliance with the Code annually.

Employees can report any potential or actual violations of the Code through the Firm's Conduct Hotline (the "Hotline") by phone or the internet. The Hotline is anonymous, where permitted by law, and is available at all times globally, with translation services and is administered by an outside service provider. The Code prohibits retaliation against anyone who raises an issue or concern in good faith or assists with an inquiry or investigation. Periodically, the Audit Committee receives reports on the Code of Conduct program.

### CONDUCT RISK MANAGEMENT

Conduct risk, a subcategory of operational risk, is the risk that any action or misconduct by an employee could lead to unfair client or customer outcomes, impact the integrity of the markets in which the Firm operates, harm employees or the Firm, or compromise the Firm's reputation.

### **Overview**

Each LOB and Corporate is accountable for identifying and managing its conduct risk to provide appropriate engagement, ownership and sustainability of a culture consistent with the Firm's Business Principles. The Business Principles serve as a guide for how employees are expected to conduct themselves. With the Business Principles serving as a guide, the Firm's Code sets out the Firm's expectations for each employee and provides information and resources to help employees conduct business ethically and in compliance with applicable laws, rules and regulations everywhere the Firm operates. Refer to Compliance Risk Management on page 151 for further discussion of the Code.

### Governance and oversight

The Firm maintains oversight and coordination of its conduct risk through the CCOR Management Framework.

The Firm has a senior forum that provides oversight of the Firm's conduct initiatives to develop a more holistic view of conduct risks and to connect key programs across the Firm in order to identify opportunities and emerging areas of focus. This forum is responsible for setting overall program direction for strategic enhancements to the Firm's employee conduct framework and reviewing the consolidated Firmwide Conduct Risk Appetite Assessment.

Conduct risk management encompasses various aspects of people management practices throughout the employee life cycle, including recruiting, onboarding, training and development, performance management, promotion and compensation processes. Each LOB, Treasury and CIO, and each designated corporate function completes an assessment of conduct risk periodically, reviews metrics and issues which may involve conduct risk, and provides conduct education as appropriate.

### LEGAL RISK MANAGEMENT

Legal risk, a subcategory of operational risk, is the risk of loss primarily caused by the actual or alleged failure to meet legal obligations that arise from the rule of law in jurisdictions in which the Firm operates, agreements with clients and customers, and products and services offered by the Firm.

### Overview

The global Legal function ("Legal") provides legal services and advice to the Firm. Legal is responsible for managing the Firm's exposure to legal risk by:

- managing actual and potential litigation and enforcement matters, including internal reviews and investigations related to such matters
- advising on products and services, including contract negotiation and documentation
- advising on offering and marketing documents and new business initiatives
- managing dispute resolution
- interpreting existing laws, rules and regulations, and advising on changes to them
- advising on advocacy in connection with contemplated and proposed laws, rules and regulations, and
- providing legal advice to the LOBs, Corporate and the Board.

Legal selects, engages and manages outside counsel for the Firm on all matters in which outside counsel is engaged. In addition, Legal advises the Firm's Conflicts Office which reviews the Firm's wholesale transactions that may have the potential to create conflicts of interest for the Firm.

### Governance and oversight

The Firm's General Counsel reports to the CEO and is a member of the Operating Committee, the Firmwide Risk Committee and the Firmwide Control Committee. The Firm's General Counsel and other members of Legal report on significant legal matters to the Firm's Board of Directors and to the Audit Committee.

Legal serves on and advises various committees and advises the Firm's LOBs and Corporate on potential reputation risk issues.

### ESTIMATIONS AND MODEL RISK MANAGEMENT

Estimations and Model risk, a subcategory of operational risk, is the potential for adverse consequences from decisions based on incorrect or misused estimation outputs.

The Firm uses models and other analytical and judgmentbased estimations across various businesses and functions. The estimation methods are of varying levels of sophistication and are used for many purposes, such as the valuation of positions and measurement of risk, assessing regulatory capital requirements, conducting stress testing, evaluating the allowance for credit losses and making business decisions. A dedicated independent function, Model Risk Governance and Review ("MRGR"), defines and governs the Firm's policies relating to the management of model risk and risks associated with certain analytical and judgment-based estimations, such as those used in risk management, budget forecasting and capital planning and analysis.

The governance of analytical and judgment-based estimations within MRGR's scope follows a consistent approach which is used for models, as described in detail below.

Model risks are owned by the users of the models within the LOBs and Corporate based on the specific purposes of such models. Users and developers of models are responsible for developing, implementing and testing their models, as well as referring models to MRGR for review and approval. Once models have been approved, model users and developers are responsible for maintaining a robust operating environment, and must monitor and evaluate the performance of the models on an ongoing basis. Model users and developers may seek to enhance models in response to changes in the relevant portfolios and in product and market developments, as well as to capture improvements in available modeling techniques and systems capabilities. Models are tiered based on an internal standard according to their complexity, the exposure associated with the model and the Firm's reliance on the model. This tiering is subject to the approval of MRGR. In its review of a model, MRGR considers whether the model is suitable for the specific purposes for which it will be used. When reviewing a model, MRGR analyzes and challenges the model methodology and the reasonableness of model assumptions, and may perform or require additional testing, including back-testing of model outcomes. Model reviews are approved by the appropriate level of management within MRGR based on the relevant model tier.

Under the Firm's Estimations and Model Risk Management Policy, MRGR reviews and approves new models, as well as material changes to existing models, prior to their use. In certain circumstances, exceptions may be granted to the Firm's policy to allow a model to be used prior to review or approval. MRGR may also require the user to take appropriate actions to mitigate the model risk if it is to be used in the interim. These actions will depend on the model and may include, for example, limitation of trading activity.

While models are inherently imprecise, the degree of imprecision or uncertainty can be heightened by the market or economic environment. This is particularly true when the current and forecasted environments are significantly different from the historical environments upon which the models were developed. This increased uncertainty may necessitate a greater degree of judgment and analytics to inform any adjustments that the Firm may make to model outputs than would otherwise be the case. In addition, the Firm may experience increased uncertainty in its estimates if assets acquired differ from those used to develop the models.

Refer to Critical Accounting Estimates Used by the Firm on pages 155-158 and Note 2 for a summary of model-based valuations and other valuation techniques.

### CRITICAL ACCOUNTING ESTIMATES USED BY THE FIRM

JPMorgan Chase's accounting policies and use of estimates are integral to understanding its reported results. The Firm's most complex accounting estimates require management's judgment to ascertain the appropriate carrying value of assets and liabilities. The Firm has established policies and control procedures intended to ensure that estimation methods, including any judgments made as part of such methods, are well-controlled, independently reviewed and applied consistently from period to period. The methods used and judgments made reflect, among other factors, the nature of the assets or liabilities and the related business and risk management strategies, which may vary across the Firm's businesses and portfolios. In addition, the policies and procedures are intended to ensure that the process for changing methodologies occurs in an appropriate manner. The Firm believes its estimates for determining the carrying value of its assets and liabilities are appropriate. The following is a brief description of the Firm's critical accounting estimates involving significant judgments.

### Allowance for credit losses

The Firm's allowance for credit losses represents management's estimate of expected credit losses over the remaining expected life of the Firm's financial assets measured at amortized cost and certain off-balance sheet lending-related commitments. The allowance for credit losses generally comprises:

- The allowance for loan losses, which covers the Firm's retained loan portfolios (scored and risk-rated),
- The allowance for lending-related commitments and
- The allowance for credit losses on investment securities.

The allowance for credit losses involves significant judgment on a number of matters including development and weighting of macroeconomic forecasts, incorporation of historical loss experience, assessment of risk characteristics, assignment of risk ratings, valuation of collateral, and the determination of remaining expected life. Refer to Note 10 and Note 13 for further information on these judgments as well as the Firm's policies and methodologies used to determine the Firm's allowance for credit losses.

One of the most significant judgments involved in estimating the Firm's allowance for credit losses relates to the macroeconomic forecasts used to estimate credit losses over the eight-quarter forecast period within the Firm's methodology. The eight-quarter forecast incorporates hundreds of macroeconomic variables ("MEVs") that are relevant for exposures across the Firm, with modeled credit losses being driven primarily by a subset of less than twenty variables. The specific variables that have the greatest effect on the modeled losses of each portfolio vary by portfolio and geography.

• Key MEVs for the consumer portfolio include regional U.S. unemployment rates and U.S. HPI.

• Key MEVs for the wholesale portfolio include U.S. unemployment, U.S. real GDP, U.S. equity prices, U.S. interest rates, U.S. corporate credit spreads, oil prices, U.S. commercial real estate prices and U.S. HPI.

Changes in the Firm's assumptions and forecasts of economic conditions could significantly affect its estimate of expected credit losses in the portfolio at the balance sheet date or lead to significant changes in the estimate from one reporting period to the next.

As a result of the First Republic acquisition, the Firm recorded an allowance for credit losses for the loans acquired and lending-related commitments assumed as of May 1, 2023. Given the differences in risk rating methodologies for the First Republic portfolio, and the ongoing integration of products and systems, the allowance for credit losses for the acquired wholesale portfolio was measured based on other facilities underwritten by the Firm with similar risk characteristics and not based on modeled estimates. As such, the First Republic wholesale portfolio is excluded from the modeled estimates sensitivity analysis below. The allowance for credit losses for predominantly all of the consumer portfolio was measured using the Firm's modeled approach, as the consumer portfolio is predominantly residential real estate that has more commonly defined risk characteristics including loan to value ratio and credit score, and therefore is reflected in the sensitivity analysis below. Refer to Note 34 for additional information on the First Republic acquisition.

It is difficult to estimate how potential changes in any one factor or input might affect the overall allowance for credit losses because management considers a wide variety of factors and inputs in estimating the allowance for credit losses. Changes in the factors and inputs considered may not occur at the same rate and may not be consistent across all geographies or product types, and changes in factors and inputs may be directionally inconsistent, such that improvement in one factor or input may offset deterioration in others.

To consider the impact of a hypothetical alternate macroeconomic forecast, the Firm compared the modeled credit losses determined using its central and relative adverse macroeconomic scenarios, which are two of the five scenarios considered in estimating the allowances for loan losses and lending-related commitments. The central and relative adverse scenarios each included a full suite of MEVs, but differed in the levels, paths and peaks/troughs of those variables over the eight-quarter forecast period.

For example, compared to the Firm's central scenario shown on page 131 and in Note 13, the Firm's relative adverse scenario assumes an elevated U.S. unemployment rate, averaging approximately 2.1% higher over the eightquarter forecast, with a peak difference of approximately 2.7% in the fourth quarter of 2024; lower U.S. real GDP with a slower recovery, remaining nearly 3.3% lower at the end of the eight-quarter forecast, with a peak difference of

### Management's discussion and analysis

approximately 3.9% in the fourth quarter of 2024; and lower HPI with a peak difference of approximately 17.9% in the third quarter of 2025.

This analysis is not intended to estimate expected future changes in the allowance for credit losses, for a number of reasons, including:

- The allowance as of December 31, 2023, reflects credit losses beyond those estimated under the central scenario due to the weight placed on the adverse scenarios.
- The impacts of changes in many MEVs are both interrelated and nonlinear, so the results of this analysis cannot be simply extrapolated for more severe changes in macroeconomic variables.
- Expectations of future changes in portfolio composition and borrower behavior can significantly affect the allowance for credit losses.

To demonstrate the sensitivity of credit loss estimates to macroeconomic forecasts as of December 31, 2023, the Firm compared the modeled estimates under its relative adverse scenario to its central scenario. Without considering offsetting or correlated effects in other qualitative components of the Firm's allowance for credit losses, the comparison between these two scenarios for the exposures below reflect the following differences:

- An increase of approximately \$850 million for residential real estate loans and lending-related commitments
- An increase of approximately \$3.1 billion for credit card loans
- An increase of approximately \$3.9 billion for wholesale loans and lending-related commitments

This analysis relates only to the modeled credit loss estimates and is not intended to estimate changes in the overall allowance for credit losses as it does not reflect any potential changes in other adjustments to the quantitative calculation, which would also be influenced by the judgment management applies to the modeled lifetime loss estimates to reflect the uncertainty and imprecision of these modeled lifetime loss estimates based on then-current circumstances and conditions.

Recognizing that forecasts of macroeconomic conditions are inherently uncertain, the Firm believes that its process to consider the available information and associated risks and uncertainties is appropriately governed and that its estimates of expected credit losses were reasonable and appropriate for the period ended December 31, 2023.

### Fair value

JPMorgan Chase carries a portion of its assets and liabilities at fair value. The majority of such assets and liabilities are measured at fair value on a recurring basis, including derivatives, structured note products and certain securities financing agreements. Certain assets and liabilities are measured at fair value on a nonrecurring basis, including certain mortgage, home equity and other loans, where the carrying value is based on the fair value of the underlying collateral.

#### Assets measured at fair value

The following table includes the Firm's assets measured at fair value and the portion of such assets that are classified within level 3 of the fair value hierarchy. Refer to Note 2 for further information.

December 31, 2023 (in millions, except ratios)	Total assets at fair value	Total level 3 assets
Federal funds sold and securities purchased under resale agreements	\$ 259,813	\$ -
Securities borrowed	70,086	_
Trading assets:		
Trading-debt and equity instruments	485,701	2,373
Derivative receivables <sup>(a)</sup>	54,864	8,924
Total trading assets	540,565	11,297
AFS securities	201,704	-
Loans	38,851	3,079
MSRs	8,522	8,522
Other	11,322	758
Total assets measured at fair value on a recurring basis	1,130,863	23,656
Total assets measured at fair value on a nonrecurring basis	3,141	2,490
Total assets measured at fair value	\$1,134,004	\$ 26,146
Total Firm assets	\$3,875,393	
Level 3 assets at fair value as a percentage of total Firm assets <sup>(a)</sup>		1%
Level 3 assets at fair value as a percentage of total Firm assets at fair value <sup>(a)</sup>		2%

(a) For purposes of the table above, the derivative receivables total reflects the impact of netting adjustments; however, the \$8.9 billion of derivative receivables classified as level 3 does not reflect the netting adjustment as such netting is not relevant to a presentation based on the transparency of inputs to the valuation of an asset. The level 3 balances would be reduced if netting were applied, including the netting benefit associated with cash collateral.

### Valuation

Details of the Firm's processes for determining fair value are set out in Note 2. Estimating fair value requires the application of judgment. The type and level of judgment required is largely dependent on the amount of observable market information available to the Firm. For instruments valued using internally developed valuation models and other valuation techniques that use significant unobservable inputs and are therefore classified within level 3 of the fair value hierarchy, judgments used to estimate fair value are more significant than those required when estimating the fair value of instruments classified within levels 1 and 2.

In arriving at an estimate of fair value for an instrument within level 3, management must first determine the appropriate valuation model or other valuation technique to use. Second, the lack of observability of certain significant inputs requires management to assess relevant empirical data in deriving valuation inputs including, for example, transaction details, yield curves, interest rates, prepayment speeds, default rates, volatilities, correlations, prices (such as commodity, equity or debt prices), valuations of comparable instruments, foreign exchange rates and credit curves. Refer to Note 2 for a further discussion of the valuation of level 3 instruments, including unobservable inputs used.

For instruments classified in levels 2 and 3, management judgment must be applied to assess the appropriate level of valuation adjustments to reflect counterparty credit quality, the Firm's creditworthiness, market funding rates, liquidity considerations, unobservable parameters, and for portfolios that meet specified criteria, the size of the net open risk position. The judgments made are typically affected by the type of product and its specific contractual terms, and the level of liquidity for the product or within the market as a whole. In periods of heightened market volatility and uncertainty judgments are further affected by the wider variation of reasonable valuation estimates, particularly for positions that are less liquid. Refer to Note 2 for a further discussion of valuation adjustments applied by the Firm.

Imprecision in estimating unobservable market inputs or other factors can affect the amount of gain or loss recorded for a particular position. Furthermore, while the Firm believes its valuation methods are appropriate and consistent with those of other market participants, the methods and assumptions used reflect management judgment and may vary across the Firm's businesses and portfolios.

The Firm uses various methodologies and assumptions in the determination of fair value. The use of methodologies or assumptions different than those used by the Firm could result in a different estimate of fair value at the reporting date. Refer to Note 2 for a detailed discussion of the Firm's valuation process and hierarchy, and its determination of fair value for individual financial instruments.

#### **Goodwill impairment**

Under U.S. GAAP, goodwill must be allocated to reporting units and tested for impairment at least annually. The Firm's process and methodology used to conduct goodwill impairment testing is described in Note 15.

Management applies significant judgment when testing goodwill for impairment. The goodwill associated with each business combination is allocated to the related reporting units for goodwill impairment testing.

For the year ended December 31, 2023, the Firm reviewed current economic conditions, estimated market cost of equity, as well as actual business results and projections of business performance. Based on such reviews, the Firm has concluded that goodwill was not impaired as of December 31, 2023. For each of the reporting units, fair value exceeded carrying value by at least 9% and there was no indication of a significant risk of goodwill impairment based on current projections and valuations.

The projections for the Firm's reporting units are consistent with management's current business outlook assumptions in the short term, and the Firm's best estimates of longterm growth and return on equity in the longer term. Where possible, the Firm uses third-party and peer data to benchmark its assumptions and estimates.

Refer to Note 15 for additional information on goodwill, including the goodwill impairment assessment as of December 31, 2023.

#### Credit card rewards liability

JPMorgan Chase offers credit cards with various rewards programs which allow cardholders to earn rewards points based on their account activity and the terms and conditions of the rewards program. Generally, there are no limits on the points that an eligible cardholder can earn, nor do the points expire, and the points can be redeemed for a variety of rewards, including cash (predominantly in the form of account credits), gift cards and travel. The Firm maintains a rewards liability which represents the estimated cost of rewards points earned and expected to be redeemed by cardholders. The liability is accrued as the cardholder earns the benefit and is reduced when the cardholder redeems points. This liability was \$13.2 billion and \$11.3 billion at December 31, 2023 and 2022, respectively, and is recorded in accounts payable and other liabilities on the Consolidated balance sheets. The increase in the liability was predominantly driven by continued growth in rewards points earned on higher spend and promotional offers outpacing redemptions throughout 2023, and, to a lesser extent, adjustments to certain reward program terms in the second quarter of 2023.

The rewards liability is sensitive to redemption rate ("RR") and cost per point ("CPP") assumptions. The RR assumption is used to estimate the number of points earned by customers that will be redeemed over the life of the account. The CPP assumption is used to estimate the cost of future point redemptions. These assumptions are evaluated periodically considering historical actuals, cardholder

### Management's discussion and analysis

redemption behavior and management judgment. Updates to these assumptions will impact the rewards liability. As of December 31, 2023, a combined increase of 25 basis points in RR and 1 basis point in CPP would increase the rewards liability by approximately \$376 million.

### **Income taxes**

JPMorgan Chase is subject to the income tax laws of the various jurisdictions in which it operates, including U.S. federal, state and local, and non-U.S. jurisdictions. These laws are often complex and may be subject to different interpretations. To determine the financial statement impact of accounting for income taxes, including the provision for income tax expense and unrecognized tax benefits, JPMorgan Chase must make assumptions and judgments about how to interpret and apply these complex tax laws to numerous transactions and business events, as well as make judgments regarding the timing of when certain items may affect taxable income in the U.S. and non-U.S. tax jurisdictions.

JPMorgan Chase's interpretations of tax laws around the world are subject to review and examination by the various taxing authorities in the jurisdictions where the Firm operates, and disputes may occur regarding its view on a tax position. These disputes over interpretations with the various taxing authorities may be settled by audit, administrative appeals or adjudication in the court systems of the tax jurisdictions in which the Firm operates. JPMorgan Chase regularly reviews whether it may be assessed additional income taxes as a result of the resolution of these matters, and the Firm records additional unrecognized tax benefits, as appropriate. In addition, the Firm may revise its estimate of income taxes due to changes in income tax laws, legal interpretations, and business strategies. It is possible that revisions in the Firm's estimate of income taxes may materially affect the Firm's results of operations in any reporting period.

Deferred taxes arise from differences between assets and liabilities measured for financial reporting versus income tax return purposes. Deferred tax assets are recognized if, in management's judgment, their realizability is determined to be more likely than not. Deferred taxes are measured using enacted tax rates expected to apply to taxable income in the years in which those temporary differences are expected to be recovered or settled. The effect on deferred taxes of a change in tax rates is recognized within the provision for income taxes in the period enacted.

The Firm has also recognized deferred tax assets in connection with certain tax attributes, including net operating loss ("NOL") carryforwards and foreign tax credit ("FTC") carryforwards. The Firm performs regular reviews to ascertain whether its deferred tax assets are realizable. These reviews include management's estimates and assumptions regarding future taxable income, including foreign source income, and may incorporate various tax planning strategies, including strategies that may be available to utilize NOLs and FTCs before they expire. In connection with these reviews, if it is determined that a deferred tax asset is not realizable, a valuation allowance is established. The valuation allowance may be reversed in a subsequent reporting period if the Firm determines that, based on revised estimates of future taxable income or changes in tax planning strategies, it is more likely than not that all or part of the deferred tax asset will become realizable. As of December 31, 2023, management has determined it is more likely than not that the Firm will realize its deferred tax assets, net of the existing valuation allowance.

The Firm adjusts its unrecognized tax benefits as necessary when new information becomes available, including changes in tax law and regulations, and interactions with taxing authorities. Uncertain tax positions that meet the more-likely-than-not recognition threshold are measured to determine the amount of benefit to recognize. An uncertain tax position is measured at the largest amount of benefit that management believes is more likely than not to be realized upon settlement. It is possible that the reassessment of JPMorgan Chase's unrecognized tax benefits may have a material impact on its effective income tax rate in the period in which the reassessment occurs. Although the Firm believes that its estimates are reasonable, the final tax amount could be different from the amounts reflected in the Firm's income tax provisions and accruals. To the extent that the final outcome of these amounts is different than the amounts recorded, such differences will generally impact the Firm's provision for income taxes in the period in which such a determination is made.

The Firm's provision for income taxes is composed of current and deferred taxes. The current and deferred tax provisions are calculated based on estimates and assumptions that could differ from the actual results reflected in income tax returns filed during the subsequent year. Adjustments based on filed returns are generally recorded in the period when the tax returns are filed and the global tax implications are known, which could impact the Firm's effective tax rate.

Refer to Note 25 for additional information on income taxes.

#### **Litigation reserves**

Refer to Note 30 for a description of the significant estimates and judgments associated with establishing litigation reserves.

### ACCOUNTING AND REPORTING DEVELOPMENTS

Thankia Accounting Standards Board (TASB / Standards Adopted Since Sandary 1, EOL1								
Standard	Summary of guidance	Effects on financial statements						
Reference Rate Reform	<ul> <li>Provides optional expedients and exceptions to current accounting guidance when financial instruments, hedge accounting relationships, and</li> </ul>	<ul> <li>Issued and effective March 12, 2020. The January 7, 2021 and December 21, 2022 updates were effective when issued.</li> </ul>						
<i>Issued March 2020 and updated January 2021 and December 2022</i>	other transactions are amended due to reference rate reform.							

### Financial Accounting Standards Board ("FASB") Standards Adopted since January 1, 2021

FASB Standards Adopte	d since January 1, 2023	
Standard	Summary of guidance	Effects on financial statements
Derivatives and Hedging: Fair Value Hedging - Portfolio Layer Method	• Expands the ability to hedge a portfolio of fixed- rate assets to allow more types of assets to be included in the portfolio, and to allow more of the portfolio to be hedged.	<ul><li>Adopted prospectively on January 1, 2023.</li><li>Refer to Note 1 for further information.</li></ul>
Issued March 2022	• Clarifies the types of derivatives that can be used as hedges, and the balance sheet presentation and disclosure requirements for the hedge accounting adjustments.	
	• Allows a one-time reclassification from HTM to AFS upon adoption.	
Financial Instruments - Credit Losses: Troubled Debt Restructurings and Vintage Disclosures Issued March 2022	<ul> <li>Eliminates existing accounting and disclosure requirements for Troubled Debt Restructurings, including the requirement to measure the allowance using a discounted cash flow methodology.</li> <li>Requires disclosure of loan modifications for borrowers experiencing financial difficulty involving principal forgiveness, interest rate reduction, other-than-insignificant payment delay, term extension or a combination of these modifications.</li> <li>Requires disclosure of current period loan charge-off information by origination year.</li> <li>May be adopted prospectively, or by using a modified retrospective method wherein the effect of adoption is reflected as an adjustment to retained earnings at the effective date.</li> </ul>	<ul> <li>Adopted under the modified retrospective method on January 1, 2023.</li> <li>Refer to Note 1 for further information.</li> </ul>

## Management's discussion and analysis

	but not yet Adopted as of December 31, 2023	
Standard	Summary of guidance	Effects on financial statements
Investments - Equity Method and Joint Ventures: Accounting for Investments in Tax Credit Structures Using the Proportional Amortization Method Issued March 2023	<ul> <li>Expands the ability to elect proportional amortization for more types of tax-oriented investments (beyond low income housing tax credit investments) on a program-by-program basis.</li> <li>May be adopted using a full retrospective method, or a modified retrospective method wherein the effect of adoption is reflected as an adjustment to retained earnings at the effective date.</li> </ul>	<ul> <li>Adopted under the modified retrospective method on January 1, 2024, which resulted in a decrease to retained earnings of approximately \$200 million.</li> </ul>
Segment Reporting: Improvements to Reportable Segment Disclosures	• Requires disclosure of significant segment expenses that are readily provided to the chief operating decision maker ("CODM") and included in segment profit or loss.	• Required effective date: Annual financial statements for the year ending December 31, 2024 and interim financial statements for the year ending December 31, 2025. <sup>(a)</sup>
Issued November 2023	• Requires disclosure of the composition and aggregate amount of other segment items, which represent the difference between profit or loss and segment revenues less significant segment expenses.	<ul> <li>The Firm is currently assessing the potential impact on its segment disclosures.</li> </ul>
	• Requires disclosure of the title and position of the CODM and an explanation of how the CODM uses the reported segment measures in assessing segment performance and deciding how to allocate resources.	
Income Taxes: Improvements to Income Tax Disclosures	<ul> <li>Requires disclosure of income taxes paid disaggregated by 1) federal, state, and foreign taxes and 2) individual jurisdiction on the basis of</li> </ul>	<ul> <li>Required effective date: Annual financial statements for the year ending December 31, 2025.<sup>(a)</sup></li> </ul>
Issued December 2023	a quantitative threshold of equal to or greater than 5 percent of total income taxes paid (net of refunds received).	<ul> <li>The guidance can be applied on a prospective basis with the option to apply the standard retrospectively.</li> </ul>
	<ul> <li>Requires disclosure of the effective tax rate reconciliation by specific categories, at a minimum, with accompanying qualitative disclosures, and separate disclosure of reconciling items based on quantitative thresholds.</li> </ul>	• The Firm is evaluating the potential impact on the Consolidated Financial Statements disclosures, as well as the Firm's planned date of adoption.
	<ul> <li>Requires categories within the effective tax rate reconciliation to be further disaggregated if quantitative thresholds are met.</li> </ul>	

### FASB Standards Issued but not yet Adopted as of December 31, 2023

(a) Early adoption is permitted.

### FORWARD-LOOKING STATEMENTS

From time to time, the Firm has made and will make forward-looking statements. These statements can be identified by the fact that they do not relate strictly to historical or current facts. Forward-looking statements often use words such as "anticipate," "target," "expect," "estimate," "intend," "plan," "goal," "believe," or other words of similar meaning. Forward-looking statements provide JPMorgan Chase's current expectations or forecasts of future events, circumstances, results or aspirations. JPMorgan Chase's disclosures in this 2023 Form 10-K contain forward-looking statements within the meaning of the Private Securities Litigation Reform Act of 1995. The Firm also may make forward-looking statements in its other documents filed or furnished with the SEC. In addition, the Firm's senior management may make forward-looking statements orally to investors, analysts, representatives of the media and others.

All forward-looking statements are, by their nature, subject to risks and uncertainties, many of which are beyond the Firm's control. JPMorgan Chase's actual future results may differ materially from those set forth in its forward-looking statements. While there is no assurance that any list of risks and uncertainties or risk factors is complete, below are certain factors which could cause actual results to differ from those in the forward-looking statements:

- Local, regional and global business, economic and political conditions and geopolitical events, including geopolitical tensions and hostilities;
- Changes in laws, rules and regulatory requirements, including capital and liquidity requirements affecting the Firm's businesses, and the ability of the Firm to address those requirements;
- Heightened regulatory and governmental oversight and scrutiny of JPMorgan Chase's business practices, including dealings with retail customers;
- Changes in trade, monetary and fiscal policies and laws;
- Changes in the level of inflation;
- Changes in income tax laws, rules, and regulations;
- Changes in FDIC assessments;
- Securities and capital markets behavior, including changes in market liquidity and volatility;
- Changes in investor sentiment or consumer spending or savings behavior;
- Ability of the Firm to manage effectively its capital and liquidity;
- Changes in credit ratings assigned to the Firm or its subsidiaries;
- Damage to the Firm's reputation;
- Ability of the Firm to appropriately address social, environmental and sustainability concerns that may arise, including from its business activities;
- Ability of the Firm to deal effectively with an economic slowdown or other economic or market disruption,

including, but not limited to, in the interest rate environment;

- Technology changes instituted by the Firm, its counterparties or competitors;
- The effectiveness of the Firm's control agenda;
- Ability of the Firm to develop or discontinue products and services, and the extent to which products or services previously sold by the Firm require the Firm to incur liabilities or absorb losses not contemplated at their initiation or origination;
- Acceptance of the Firm's new and existing products and services by the marketplace and the ability of the Firm to innovate and to increase market share;
- Ability of the Firm to attract and retain qualified and diverse employees;
- Ability of the Firm to control expenses;
- Competitive pressures;
- Changes in the credit quality of the Firm's clients, customers and counterparties;
- Adequacy of the Firm's risk management framework, disclosure controls and procedures and internal control over financial reporting;
- Adverse judicial or regulatory proceedings;
- Ability of the Firm to determine accurate values of certain assets and liabilities;
- Occurrence of natural or man-made disasters or calamities, including health emergencies, the spread of infectious diseases, epidemics or pandemics, an outbreak or escalation of hostilities or other geopolitical instabilities, the effects of climate change or extraordinary events beyond the Firm's control, and the Firm's ability to deal effectively with disruptions caused by the foregoing;
- Ability of the Firm to maintain the security of its financial, accounting, technology, data processing and other operational systems and facilities;
- Ability of the Firm to withstand disruptions that may be caused by any failure of its operational systems or those of third parties;
- Ability of the Firm to effectively defend itself against cyber attacks and other attempts by unauthorized parties to access information of the Firm or its customers or to disrupt the Firm's systems; and
- The other risks and uncertainties detailed in Part I, Item 1A: Risk Factors in JPMorgan Chase's 2023 Form 10-K.

Any forward-looking statements made by or on behalf of the Firm speak only as of the date they are made, and JPMorgan Chase does not undertake to update any forward-looking statements. The reader should, however, consult any further disclosures of a forward-looking nature the Firm may make in any subsequent Annual Reports on Form 10-Ks, Quarterly Reports on Form 10-Qs, or Current Reports on Form 8-K.

### Management's report on internal control over financial reporting

Management of JPMorgan Chase & Co. ("JPMorgan Chase" or the "Firm") is responsible for establishing and maintaining adequate internal control over financial reporting. Internal control over financial reporting is a process designed by, or under the supervision of, the Firm's principal executive and principal financial officers, or persons performing similar functions, and effected by JPMorgan Chase's Board of Directors, management and other personnel, to provide reasonable assurance regarding the reliability of financial reporting and the preparation of financial statements for external purposes in accordance with accounting principles generally accepted in the United States of America ("U.S. GAAP").

JPMorgan Chase's internal control over financial reporting includes those policies and procedures that (1) pertain to the maintenance of records, that, in reasonable detail, accurately and fairly reflect the transactions and dispositions of the Firm's assets; (2) provide reasonable assurance that transactions are recorded as necessary to permit preparation of financial statements in accordance with U.S. GAAP, and that receipts and expenditures of the Firm are being made only in accordance with authorizations of JPMorgan Chase's management and directors; and (3) provide reasonable assurance regarding prevention or timely detection of unauthorized acquisition, use or disposition of the Firm's assets that could have a material effect on the financial statements.

Because of its inherent limitations, internal control over financial reporting may not prevent or detect misstatements. Also, projections of any evaluation of effectiveness to future periods are subject to the risk that controls may become inadequate because of changes in conditions, or that the degree of compliance with the policies or procedures may deteriorate. Management has completed an assessment of the effectiveness of the Firm's internal control over financial reporting as of December 31, 2023. In making the assessment, management used the "Internal Control – Integrated Framework" ("COSO 2013") promulgated by the Committee of Sponsoring Organizations of the Treadway Commission ("COSO"). Based upon the assessment performed, management concluded that as of December 31, 2023, JPMorgan Chase's internal control over financial reporting was effective based upon the COSO 2013 framework. Additionally, based upon management's assessment, the Firm determined that there were no material weaknesses in its internal control over financial reporting as of December 31, 2023.

The effectiveness of the Firm's internal control over financial reporting as of December 31, 2023, has been audited by PricewaterhouseCoopers LLP, an independent registered public accounting firm, as stated in their report which appears herein.

James Dimon Chairman and Chief Executive Officer

Jeremy Barnum Executive Vice President and Chief Financial Officer

February 16, 2024

### **Report of Independent Registered Public Accounting Firm**



# To the Board of Directors and Shareholders of JPMorgan Chase & Co.:

## Opinions on the Financial Statements and Internal Control over Financial Reporting

We have audited the accompanying consolidated balance sheets of JPMorgan Chase & Co. and its subsidiaries (the "Firm") as of December 31, 2023 and 2022, and the related consolidated statements of income, comprehensive income, changes in stockholders' equity and cash flows for each of the three years in the period ended December 31, 2023, including the related notes (collectively referred to as the "consolidated financial statements"). We also have audited the Firm's internal control over financial reporting as of December 31, 2023, based on criteria established in *Internal Control - Integrated Framework* (2013) issued by the Committee of Sponsoring Organizations of the Treadway Commission (COSO).

In our opinion, the consolidated financial statements referred to above present fairly, in all material respects, the financial position of the Firm as of December 31, 2023 and 2022, and the results of its operations and its cash flows for each of the three years in the period ended December 31, 2023 in conformity with accounting principles generally accepted in the United States of America. Also in our opinion, the Firm maintained, in all material respects, effective internal control over financial reporting as of December 31, 2023, based on criteria established in *Internal Control – Integrated Framework* (2013) issued by the COSO.

### **Basis for Opinions**

The Firm's management is responsible for these consolidated financial statements, for maintaining effective internal control over financial reporting, and for its assessment of the effectiveness of internal control over financial reporting, included in the accompanying Management's report on internal control over financial reporting. Our responsibility is to express opinions on the Firm's consolidated financial statements and on the Firm's internal control over financial reporting based on our audits. We are a public accounting firm registered with the Public Company Accounting Oversight Board (United States) (PCAOB) and are required to be independent with respect to the Firm in accordance with the U.S. federal securities laws and the applicable rules and regulations of the Securities and Exchange Commission and the PCAOB.

We conducted our audits in accordance with the standards of the PCAOB. Those standards require that we plan and perform the audits to obtain reasonable assurance about whether the consolidated financial statements are free of material misstatement, whether due to error or fraud, and whether effective internal control over financial reporting was maintained in all material respects.

Our audits of the consolidated financial statements included performing procedures to assess the risks of material misstatement of the consolidated financial statements, whether due to error or fraud, and performing procedures that respond to those risks. Such procedures included examining, on a test basis, evidence regarding the amounts and disclosures in the consolidated financial statements. Our audits also included evaluating the accounting principles used and significant estimates made by management, as well as evaluating the overall presentation of the consolidated financial statements. Our audit of internal control over financial reporting included obtaining an understanding of internal control over financial reporting. assessing the risk that a material weakness exists, and testing and evaluating the design and operating effectiveness of internal control based on the assessed risk. Our audits also included performing such other procedures as we considered necessary in the circumstances. We believe that our audits provide a reasonable basis for our opinions.

### Definition and Limitations of Internal Control over Financial Reporting

A company's internal control over financial reporting is a process designed to provide reasonable assurance regarding the reliability of financial reporting and the preparation of financial statements for external purposes in accordance with generally accepted accounting principles. A company's internal control over financial reporting includes those policies and procedures that (i) pertain to the maintenance of records that, in reasonable detail, accurately and fairly reflect the transactions and dispositions of the assets of the company: (ii) provide reasonable assurance that transactions are recorded as necessary to permit preparation of financial statements in accordance with generally accepted accounting principles, and that receipts and expenditures of the company are being made only in accordance with authorizations of management and directors of the company: and (iii) provide reasonable assurance regarding prevention or timely detection of unauthorized acquisition, use, or disposition of the company's assets that could have a material effect on the financial statements.

Because of its inherent limitations, internal control over financial reporting may not prevent or detect misstatements. Also, projections of any evaluation of effectiveness to future periods are subject to the risk that controls may become inadequate because of changes in conditions, or that the degree of compliance with the policies or procedures may deteriorate.

PricewaterhouseCoopers LLP • 300 Madison Avenue • New York, NY 10017

### **Report of Independent Registered Public Accounting Firm**

### **Critical Audit Matters**

The critical audit matters communicated below are matters arising from the current period audit of the consolidated financial statements that were communicated or required to be communicated to the audit committee and that (i) relate to accounts or disclosures that are material to the consolidated financial statements and (ii) involved our especially challenging, subjective, or complex judgments. The communication of critical audit matters does not alter in any way our opinion on the consolidated financial statements, taken as a whole, and we are not, by communicating the critical audit matters below, providing separate opinions on the critical audit matters or on the accounts or disclosures to which they relate.

### Allowance for Loan Losses - Portfolio-based component of Wholesale Loan and Credit Card Loan Portfolios

As described in Note 13 to the consolidated financial statements, the allowance for loan losses for the portfoliobased component of the wholesale and credit card loan portfolios was \$20.2 billion on total portfolio-based retained loans of \$881.3 billion at December 31, 2023. The Firm's allowance for loan losses represents management's estimate of expected credit losses over the remaining expected life of the Firm's loan portfolios and considers expected future changes in macroeconomic conditions. The portfolio-based component of the Firm's allowance for loan losses for the wholesale and credit card retained loan portfolios begins with a quantitative calculation of expected credit losses over the expected life of the loan by applying credit loss factors to the estimated exposure at default. The credit loss factors applied are determined based on the weighted average of five internally developed macroeconomic scenarios that take into consideration the Firm's economic outlook as derived through forecast macroeconomic variables, the most significant of which are U.S. unemployment and U.S. real gross domestic product. This quantitative calculation is further adjusted to take into consideration model imprecision, emerging risk assessments, trends and other subjective factors that are not yet otherwise reflected in the credit loss estimate.

The principal considerations for our determination that performing procedures relating to the allowance for loan losses for the portfolio-based component of the wholesale and credit card loan portfolios is a critical audit matter are (i) the significant judgment and estimation by management in the forecast of macroeconomic variables, specifically U.S. unemployment and U.S. real gross domestic product, as the Firm's forecasts of economic conditions significantly affect its estimate of expected credit losses at the balance sheet date, (ii) the significant judgment and estimation by management in determining the quantitative calculation utilized in their credit loss estimates and the adjustments to take into consideration model imprecision, emerging risk assessments, trends and other subjective factors that are not yet otherwise reflected in the credit loss estimate, which both in turn led to a high degree of auditor judgment, subjectivity, and effort in performing procedures and in

evaluating audit evidence obtained relating to the credit loss estimates and the appropriateness of the adjustments to the credit loss estimates, and (iii) the audit effort involved the use of professionals with specialized skill and knowledge.

Addressing the matter involved performing procedures and evaluating audit evidence in connection with forming our overall opinion on the consolidated financial statements. These procedures included testing the effectiveness of controls relating to the Firm's allowance for loan losses, including controls over model validation and generation of macroeconomic scenarios. These procedures also included, among others, testing management's process for estimating the allowance for loan losses, which involved (i) evaluating the appropriateness of the models and methodologies used in quantitative calculations; (ii) evaluating the reasonableness of forecasts of U.S. unemployment and U.S. real gross domestic product; (iii) testing the completeness and accuracy of data used in the estimate; and (iv) evaluating the reasonableness of management's adjustments to the quantitative output for the impacts of model imprecision, emerging risk assessments, trends and other subjective factors that are not yet otherwise reflected in the credit loss estimate. These procedures also included the use of professionals with specialized skill and knowledge to assist in evaluating the appropriateness of certain models, methodologies and macroeconomic variables.

### Fair Value of Certain Level 3 Financial Instruments

As described in Notes 2 and 3 to the consolidated financial statements, the Firm carries \$1.1 trillion of its assets and \$541.4 billion of its liabilities at fair value on a recurring basis. Included in these balances are \$11.3 billion of trading assets and \$42.2 billion of liabilities measured at fair value on a recurring basis, collectively financial instruments, which are classified as level 3 as they contain one or more inputs to valuation which are unobservable and significant to their fair value measurement. The Firm utilized internally developed valuation models and unobservable inputs to estimate fair value of the level 3 financial instruments. The unobservable inputs used by management to estimate the fair value of certain of these financial instruments include interest rate volatility, interest rate spread volatility, Bermudan switch value, and correlation relating to interest rates, interest rate-toforeign exchange, equity prices, equity-to-foreign exchange, equity-to-interest rate and credit.

The principal considerations for our determination that performing procedures relating to the fair value of certain level 3 financial instruments is a critical audit matter are (i) the significant judgment and estimation by management in determining the inputs to estimate fair value, which in turn led to a high degree of auditor judgment, subjectivity, and effort in performing procedures and in evaluating audit evidence obtained related to the fair value of these financial instruments, and (ii) the audit effort involved the use of professionals with specialized skill and knowledge.

### **Report of Independent Registered Public Accounting Firm**

Addressing the matter involved performing procedures and evaluating audit evidence in connection with forming our overall opinion on the consolidated financial statements. These procedures included testing the effectiveness of controls relating to the Firm's determination of the fair value, including controls over models, inputs, and data. These procedures also included, among others, the involvement of professionals with specialized skill and knowledge to assist in developing an independent estimate of fair value for a sample of these financial instruments and comparing management's estimate to the independently developed estimate of fair value. Developing the independent estimate involved testing the completeness and accuracy of data provided by management, developing independent inputs and, as appropriate, evaluating and utilizing management's aforementioned unobservable inputs.

Fricewatuliouse Coopers LLP

February 16, 2024

We have served as the Firm's auditor since 1965.

### JPMorgan Chase & Co. Consolidated statements of income

Year ended December 31, (in millions, except per share data)	2023	2022	2021
Revenue			
Investment banking fees	\$ 6,519	\$ 6,686	\$ 13,216
Principal transactions	24,460	19,912	16,304
Lending- and deposit-related fees	7,413	7,098	7,032
Asset management fees	15,220	14,096	14,405
Commissions and other fees	6,836	6,581	6,624
Investment securities losses	(3,180)	(2,380)	(345)
Mortgage fees and related income	1,176	1,250	2,170
Card income	4,784	4,420	5,102
Other income	5,609	4,322	4,830
Noninterest revenue	68,837	61,985	69,338
Interest income	170,588	92,807	57,864
Interest expense	81,321	26,097	5,553
Net interest income	89,267	66,710	52,311
Total net revenue	158,104	128,695	121,649
Provision for credit losses	9,320	6,389	(9,256)
Noninterest expense			
Compensation expense	46,465	41,636	38,567
Occupancy expense	4,590	4,696	4,516
Technology, communications and equipment expense	9,246	9,358	9,941
Professional and outside services	10,235	10,174	9,814
Marketing	4,591	3,911	3,036
Other expense	12,045	6,365	5,469
Total noninterest expense	87,172	76,140	71,343
Income before income tax expense	61,612	46,166	59,562
Income tax expense	12,060	8,490	11,228
Net income	\$ 49,552	\$ 37,676	\$ 48,334
Net income applicable to common stockholders	\$ 47,760	\$ 35,892	\$ 46,503
Net income per common share data			
Basic earnings per share	\$ 16.25	\$ 12.10	\$ 15.39
Diluted earnings per share	16.23	12.09	15.36
Weighted-average basic shares	2,938.6	2,965.8	3,021.5
Weighted-average diluted shares	2,943.1	2,970.0	3,026.6

### JPMorgan Chase & Co. Consolidated statements of comprehensive income

Year ended December 31, (in millions)	2023	2022	2021
Net income	\$ 49,552	\$ 37,676	\$ 48,334
Other comprehensive income/(loss), after-tax			
Unrealized gains/(losses) on investment securities	5,381	(11,764)	(5,540)
Translation adjustments, net of hedges	329	(611)	(461)
Fair value hedges	(101)	98	(19)
Cash flow hedges	1,724	(5,360)	(2,679)
Defined benefit pension and OPEB plans	373	(1,241)	922
DVA on fair value option elected liabilities	(808)	1,621	(293)
Total other comprehensive income/(loss), after-tax	6,898	(17,257)	(8,070)
Comprehensive income	\$ 56,450	\$ 20,419	\$ 40,264

### JPMorgan Chase & Co. Consolidated balance sheets

December 31, (in millions, except share data)	2023	2022
Assets		
Cash and due from banks	\$ 29,066	\$ 27,697
Deposits with banks	595,085	539,537
Federal funds sold and securities purchased under resale agreements (included <b>\$259,813</b> and \$311,883 at fair value)	276,152	315,592
Securities borrowed (included <b>\$70,086</b> and \$70,041 at fair value)	200,436	185,369
Trading assets (included assets pledged of <b>\$128,994</b> and \$93,687)	540,607	453,799
Available-for-sale securities (amortized cost of \$205,456 and \$216,188; included assets pledged of \$9,219 and \$9,158)	201,704	205,857
Held-to-maturity securities	369,848	425,305
Investment securities, net of allowance for credit losses	571,552	631,162
Loans (included <b>\$38,851</b> and \$42,079 at fair value)	1,323,706	1,135,647
Allowance for loan losses	(22,420)	(19,726
Loans, net of allowance for loan losses	1,301,286	1,115,921
Accrued interest and accounts receivable	107,363	125,189
Premises and equipment	30,157	27,734
Goodwill, MSRs and other intangible assets	64,381	60,859
Other assets (included <b>\$12,306</b> and \$14,921 at fair value and assets pledged of <b>\$6,764</b> and \$7,998)	159,308	182,884
Total assets <sup>(a)</sup>	\$ 3,875,393	\$ 3,665,743
Liabilities		
Deposits (included <b>\$78,384</b> and \$28,620 at fair value)	\$ 2,400,688	\$ 2,340,179
Federal funds purchased and securities loaned or sold under repurchase agreements (included <b>\$169,003</b> and \$151,999 at fair value)	216,535	202,613
Short-term borrowings (included <b>\$20,042</b> and \$15,792 at fair value)	44,712	44,027
Trading liabilities	180,428	177,976
Accounts payable and other liabilities (included <b>\$5,637</b> and \$7,038 at fair value)	290,307	300,141
Beneficial interests issued by consolidated VIEs (included <b>\$1</b> and \$5 at fair value)	23,020	12,610
Long-term debt (included <b>\$87,924</b> and \$72,281 at fair value)	391,825	295,865
Total liabilities <sup>(a)</sup>	3,547,515	3,373,411
Commitments and contingencies (refer to Notes 28, 29 and 30)		
Stockholders' equity		
Preferred stock (\$1 par value; authorized 200,000,000 shares: issued <b>2,740,375</b> and 2,740,375 shares)	27,404	27,404
Common stock (\$1 par value; authorized 9,000,000,000 shares; issued 4,104,933,895 shares)	4,105	4,105
Additional paid-in capital	90,128	89,044
Retained earnings	332,901	296,456
Accumulated other comprehensive losses	(10,443)	(17,341
Treasury stock, at cost ( <b>1,228,275,301</b> and 1,170,676,094 shares)	(116,217)	(107,336
Total stockholders' equity	327,878	292,332
Total liabilities and stockholders' equity	\$ 3,875,393	\$ 3,665,743

(a) The following table presents information on assets and liabilities related to VIEs that are consolidated by the Firm at December 31, 2023 and 2022. The assets of the consolidated VIEs are used to settle the liabilities of those entities. The holders of the beneficial interests do not have recourse to the general credit of JPMorgan Chase. The assets and liabilities in the table below include third-party assets and liabilities of consolidated VIEs and exclude intercompany balances that eliminate in consolidation. Refer to Note 14 for a further discussion.

December 31, (in millions)	2023	2022
Assets		
Trading assets	\$ 2,170	\$ 2,151
Loans	37,611	34,411
All other assets	591	550
Total assets	\$ 40,372	\$ 37,112
Liabilities		
Beneficial interests issued by consolidated VIEs	\$ 23,020	\$ 12,610
All other liabilities	263	279
Total liabilities	\$ 23,283	\$ 12,889

### JPMorgan Chase & Co. Consolidated statements of changes in stockholders' equity

Year ended December 31, (in millions, except per share data)	2023	2022	2021
Preferred stock			
Balance at January 1	\$ 27,404	\$ 34,838	\$ 30,063
Issuance	-	-	7,350
Redemption	-	(7,434)	(2,575)
Balance at December 31	27,404	27,404	34,838
Common stock			
Balance at January 1 and December 31	4,105	4,105	4,105
Additional paid-in capital			
Balance at January 1	89,044	88,415	88,394
Shares issued and commitments to issue common stock for employee share-based compensation awards, and related tax effects	1,084	629	152
Other	_	-	(131)
Balance at December 31	90,128	89,044	88,415
Retained earnings			
Balance at January 1	296,456	272,268	236,990
Cumulative effect of change in accounting principles	449	-	-
Net income	49,552	37,676	48,334
Dividends declared:			
Preferred stock	(1,501)	(1,595)	(1,600)
Common stock ( <b>\$4.10</b> , \$4.00 and \$3.80 per share for 2023, 2022 and 2021, respectively)	(12,055)	(11,893)	(11,456)
Balance at December 31	332,901	296,456	272,268
Accumulated other comprehensive income/(loss)			
Balance at January 1	(17,341)	(84)	7,986
Other comprehensive income/(loss), after-tax	6,898	(17,257)	(8,070)
Balance at December 31	(10,443)	(17,341)	(84)
Treasury stock, at cost			
Balance at January 1	(107,336)	(105,415)	(88,184)
Repurchase	(9,980)	(3,122)	(18,448)
Reissuance	1,099	1,201	1,217
Balance at December 31	(116,217)	(107,336)	(105,415)
Total stockholders' equity	\$ 327,878	\$ 292,332	\$ 294,127

Effective January 1, 2023, the Firm adopted the Financial Instruments - Credit Losses: Troubled Debt Restructurings and Derivatives and Hedging: Fair Value Hedging - Portfolio Layer Method accounting guidance. Refer to Note 1 for further information.

### JPMorgan Chase & Co. Consolidated statements of cash flows

Year ended December 31, (in millions)	2023	2022	2021
Operating activities			
Net income	\$ 49,552	\$ 37,676	\$ 48,334
Adjustments to reconcile net income to net cash provided by operating activities:			
Provision for credit losses	9,320	6,389	(9,256
Depreciation and amortization	7,512	7,051	7,932
Deferred tax (benefit)/expense	(4,534)	(2,738)	3,748
Bargain purchase gain associated with the First Republic acquisition	(2,775)	_	_
Other	4,301	5,174	3,274
Originations and purchases of loans held-for-sale	(115,245)	(149,167)	(347,864
Proceeds from sales, securitizations and paydowns of loans held-for-sale	116,430	167,709	336,413
Net change in:	,		,
Trading assets	(74,091)	(31,449)	85,710
Securities borrowed	(14,902)	20,203	(45,635
Accrued interest and accounts receivable	19,928	(22,970)	(12,401
Other assets	32,970		(12,401)
		(2,882)	
Trading liabilities	5,315	11,170	(23,190
Accounts payable and other liabilities	(25,388)	58,614	43,162
Other operating adjustments	4,581	2,339	(398
Net cash provided by operating activities	12,974	107,119	78,084
Investing activities			
Net change in:			
Federal funds sold and securities purchased under resale agreements	39,740	(54,278)	34,473
Held-to-maturity securities:			
Proceeds from paydowns and maturities	53,056	48,626	50,897
Purchases	(4,141)	(33,676)	(111,756
Available-for-sale securities:			
Proceeds from paydowns and maturities	53,744	39,159	50,075
Proceeds from sales	108,434	84,616	162,748
Purchases	(115,499)	(126,258)	(248,785
Proceeds from sales and securitizations of loans held-for-investment	47,312	44,892	35,845
Other changes in loans, net	(88,343)	(128,968)	(91,797
Net cash used in First Republic Acquisition	(9,920)	-	-
All other investing activities, net	(16,740)	(11,932)	(11,044
Net cash provided by/(used in) investing activities	67,643	(137,819)	(129,344
Financing activities			
Net change in:			
Deposits	(32,196)	(136,895)	293,764
Federal funds purchased and securities loaned or sold under repurchase agreements	13,801	8,455	(20,799
Short-term borrowings	(1,934)	(8,984)	7,773
Beneficial interests issued by consolidated VIEs	9,029	2,205	(4,254
Proceeds from long-term borrowings	75,417	78,442	82,409
Payments of long-term borrowings	(64,880)	(45,556)	(54,932
Proceeds from issuance of preferred stock		(45,550)	7,350
	-		(2,575
Redemption of preferred stock	-	(7,434)	
Treasury stock repurchased	(9,824)	(3,162)	(18,408
Dividends paid	(13,463)	(13,562)	(12,858
All other financing activities, net	(1,521)	234	(1,477
Net cash provided by/(used in) financing activities	(25,571)	(126,257)	275,993
Effect of exchange rate changes on cash and due from banks and deposits with banks	1,871	(16,643)	(11,508
Net increase/(decrease) in cash and due from banks and deposits with banks	56,917	(173,600)	213,225
Cash and due from banks and deposits with banks at the beginning of the period	567,234	740,834	527,609
Cash and due from banks and deposits with banks at the end of the period	\$ 624,151	\$ 567,234	\$ 740,834
Cash interest paid	\$ 77,114	\$ 23,143	\$ 5,142
Cash income taxes paid, net	9,908	4,355	18,737

### Note 1 - Basis of presentation

JPMorgan Chase & Co. ("JPMorgan Chase" or the "Firm"), a financial holding company incorporated under Delaware law in 1968, is a leading financial services firm based in the U.S., with operations worldwide. The Firm is a leader in investment banking, financial services for consumers and small businesses, commercial banking, financial transaction processing and asset management. On May 1, 2023, JPMorgan Chase acquired certain assets and assumed certain liabilities of First Republic Bank (the "First Republic acquisition") from the Federal Deposit Insurance Corporation ("FDIC"). The Firm continues to convert certain operations, and to integrate clients, products and services associated with the First Republic acquisition, to align with the Firm's businesses and operations. Accordingly, reporting classification and internal risk rating profiles in the wholesale portfolio may change in future periods. Refer to Note 34 for additional information on the First Republic acquisition.

The accounting and financial reporting policies of JPMorgan Chase and its subsidiaries conform to U.S. GAAP. Additionally, where applicable, the policies conform to the accounting and reporting guidelines prescribed by regulatory authorities.

#### Consolidation

The Consolidated Financial Statements include the accounts of JPMorgan Chase and other entities in which the Firm has a controlling financial interest. All material intercompany balances and transactions have been eliminated.

Assets held for clients in an agency or fiduciary capacity by the Firm are not assets of JPMorgan Chase and are not included on the Consolidated balance sheets.

The Firm determines whether it has a controlling financial interest in an entity by first evaluating whether the entity is a voting interest entity or a variable interest entity.

### Voting interest entities

Voting interest entities are entities that have sufficient equity and provide the equity investors voting rights that enable them to make significant decisions relating to the entity's operations. For these types of entities, the Firm's determination of whether it has a controlling interest is primarily based on the amount of voting equity interests held. Entities in which the Firm has a controlling financial interest, through ownership of the majority of the entities' voting equity interests, or through other contractual rights that give the Firm control, are consolidated by the Firm.

Investments in companies in which the Firm has significant influence over operating and financing decisions (but does not own a majority of the voting equity interests) are accounted for (i) in accordance with the equity method of accounting, or (ii) at fair value if the fair value option was elected. These investments are generally included in other assets, with income or loss included in noninterest revenue. Certain Firm-sponsored asset management funds are structured as limited partnerships or limited liability companies. For many of these entities, the Firm is the general partner or managing member, but the nonaffiliated partners or members have the ability to remove the Firm as the general partner or managing member without cause (i.e., kick-out rights), based on a simple majority vote, or the non-affiliated partners or members have rights to participate in important decisions. Accordingly, the Firm does not consolidate these voting interest entities. However, in the limited cases where the non-managing partners or members do not have substantive kick-out or participating rights, the Firm evaluates the funds as VIEs and consolidates the funds if the Firm is the general partner or managing member and has both power and a potentially significant interest.

The Firm's investment companies and asset management funds have investments in both publicly-held and privatelyheld entities, including investments in buyouts, growth equity and venture opportunities. These investments are accounted for under investment company guidelines and, accordingly, irrespective of the percentage of equity ownership interests held, are carried on the Consolidated balance sheets at fair value, and are recorded in other assets, with income or loss included in noninterest revenue. If consolidated, the Firm retains the accounting under such specialized investment company guidelines.

#### Variable interest entities

VIEs are entities that, by design, either (1) lack sufficient equity to permit the entity to finance its activities without additional subordinated financial support from other parties, or (2) have equity investors that do not have the ability to make significant decisions relating to the entity's operations through voting rights, or do not have the obligation to absorb the expected losses, or do not have the right to receive the residual returns of the entity.

The most common type of VIE is an SPE. SPEs are commonly used in securitization transactions in order to isolate certain assets and distribute the cash flows from those assets to investors. The basic SPE structure involves a company selling assets to the SPE; the SPE funds the purchase of those assets by issuing securities to investors. The legal documents that govern the transaction specify how the cash earned on the assets must be allocated to the SPE's investors and other parties that have rights to those cash flows. SPEs are generally structured to insulate investors from claims on the SPE's assets by creditors of other entities, including the creditors of the seller of the assets.

The primary beneficiary of a VIE (i.e., the party that has a controlling financial interest) is required to consolidate the assets and liabilities of the VIE. The primary beneficiary is the party that has both (1) the power to direct the activities of the VIE that most significantly impact the VIE's economic performance; and (2) through its interests in the VIE, the

### Notes to consolidated financial statements

obligation to absorb losses or the right to receive benefits from the VIE that could potentially be significant to the VIE.

To assess whether the Firm has the power to direct the activities of a VIE that most significantly impact the VIE's economic performance, the Firm considers all the facts and circumstances, including its role in establishing the VIE and its ongoing rights and responsibilities. This assessment includes, first, identifying the activities that most significantly impact the VIE's economic performance; and second, identifying which party, if any, has power over those activities. In general, the parties that make the most significant decisions affecting the VIE (such as asset managers, collateral managers, servicers, or owners of call options or liquidation rights over the VIE's assets) or have the right to unilaterally remove those decision-makers are deemed to have the power to direct the activities of a VIE.

To assess whether the Firm has the obligation to absorb losses of the VIE or the right to receive benefits from the VIE that could potentially be significant to the VIE, the Firm considers all of its economic interests, including debt and equity investments, servicing fees, and derivatives or other arrangements deemed to be variable interests in the VIE. This assessment requires that the Firm apply judgment in determining whether these interests, in the aggregate, are considered potentially significant to the VIE. Factors considered in assessing significance include: the design of the VIE, including its capitalization structure; subordination of interests; payment priority; relative share of interests held across various classes within the VIE's capital structure; and the reasons why the interests are held by the Firm.

The Firm performs on-going reassessments of: (1) whether entities previously evaluated under the majority votinginterest framework have become VIEs, based on certain events, and are therefore subject to the VIE consolidation framework; and (2) whether changes in the facts and circumstances regarding the Firm's involvement with a VIE cause the Firm's consolidation conclusion to change.

Refer to Note 14 for further discussion of Firm-sponsored VIEs.

### **Revenue recognition**

#### Interest income

The Firm recognizes interest income on loans, debt securities, and other debt instruments, generally on a levelyield basis, based on the underlying contractual rate. Refer to Note 7 for further information.

### Revenue from contracts with customers

JPMorgan Chase recognizes noninterest revenue from certain contracts with customers, in investment banking fees, deposit-related fees, asset management fees, commissions and other fees, and components of card income, when the Firm's related performance obligations are satisfied. Refer to Note 6 for further discussion of the Firm's revenue from contracts with customers.

### Principal transactions revenue

JPMorgan Chase carries a portion of its assets and liabilities at fair value. Changes in fair value are reported primarily in principal transactions revenue. Refer to Notes 2 and 3 for further discussion of fair value measurement. Refer to Note 6 for further discussion of principal transactions revenue.

## Use of estimates in the preparation of consolidated financial statements

The preparation of the Consolidated Financial Statements requires management to make estimates and assumptions that affect the reported amounts of assets and liabilities, revenue and expense, and disclosures of contingent assets and liabilities. Actual results could be different from these estimates.

### Foreign currency translation

JPMorgan Chase revalues assets, liabilities, revenue and expense denominated in non-U.S. currencies into U.S. dollars using applicable exchange rates.

Gains and losses relating to translating functional currency financial statements for U.S. reporting are included in the Consolidated statements of comprehensive income. Gains and losses relating to nonfunctional currency transactions, including non-U.S. operations where the functional currency is the U.S. dollar, are reported in the Consolidated statements of income.

### Offsetting assets and liabilities

U.S. GAAP permits entities to present derivative receivables and derivative payables with the same counterparty and the related cash collateral receivables and payables on a net basis on the Consolidated balance sheets when a legally enforceable master netting agreement exists. U.S. GAAP also permits securities sold and purchased under repurchase agreements and securities borrowed or loaned under securities loan agreements to be presented net when specified conditions are met, including the existence of a legally enforceable master netting agreement. The Firm has elected to net such balances where it has determined that the specified conditions are met.

The Firm uses master netting agreements to mitigate counterparty credit risk in certain transactions, including derivative contracts, resale, repurchase, securities borrowed and securities loaned agreements. A master netting agreement is a single agreement with a counterparty that permits multiple transactions governed by that agreement to be terminated or accelerated and settled through a single payment in a single currency in the event of a default (e.g., bankruptcy, failure to make a required payment or securities transfer or deliver collateral or margin when due). Upon the exercise of derivatives termination rights by the non-defaulting party (i) all transactions are terminated, (ii) all transactions are valued and the positive values of "in the money" transactions are netted against the negative values of "out of the money" transactions and (iii) the only remaining payment obligation is of one of the parties to pay the netted termination amount. Upon exercise of default rights under repurchase

agreements and securities loan agreements in general (i) all transactions are terminated and accelerated, (ii) all values of securities or cash held or to be delivered are calculated, and all such sums are netted against each other and (iii) the only remaining payment obligation is of one of the parties to pay the netted termination amount.

Typical master netting agreements for these types of transactions also often contain a collateral/margin agreement that provides for a security interest in, or title transfer of, securities or cash collateral/margin to the party that has the right to demand margin (the "demanding party"). The collateral/margin agreement typically requires a party to transfer collateral/margin to the demanding party with a value equal to the amount of the margin deficit on a net basis across all transactions governed by the master netting agreement, less any threshold. The collateral/margin agreement grants to the demanding party, upon default by the counterparty, the right to set-off any amounts payable by the counterparty against any posted collateral or the cash equivalent of any posted collateral/margin. It also grants to the demanding party the right to liquidate collateral/margin and to apply the proceeds to an amount payable by the counterparty.

Refer to Note 5 for further discussion of the Firm's derivative instruments. Refer to Note 11 for further discussion of the Firm's securities financing agreements.

#### Statements of cash flows

For JPMorgan Chase's Consolidated statements of cash flows, cash is defined as those amounts included in cash and due from banks and deposits with banks on the Consolidated balance sheets.

### Accounting standards adopted January 1, 2023 Derivatives and Hedging: Fair Value Hedging - Portfolio Layer Method

The adoption of this guidance expanded the ability to hedge a portfolio of fixed-rate assets to allow more types of assets to be included in the portfolio, and to allow more of the portfolio to be hedged. This guidance also clarified the types of derivatives that could be used as hedges, and the balance sheet presentation and disclosure requirements for the hedge accounting adjustments. As permitted by the guidance, the Firm elected to transfer HTM securities to AFS and designated those securities in a portfolio layer method hedge upon adoption. The adoption impact of the transfer on retained earnings was not material.

Refer to Note 5 and Note 10 for additional information.

### Financial Instruments - Credit Losses: Troubled Debt Restructurings ("TDRs")

The adoption of this guidance eliminated the accounting and disclosure requirements for TDRs, including the requirement to measure the allowance using a discounted cash flow ("DCF") methodology, and allowed the option of a non-DCF portfolio-based approach for modified loans to troubled borrowers. If a DCF methodology is still applied for these modified loans, the discount rate must be the postmodification effective interest rate, instead of the premodification effective interest rate.

The Firm elected to apply its non-DCF, portfolio-based allowance approach for modified loans to troubled borrowers for all portfolios except collateral-dependent loans and nonaccrual risk-rated loans which the Firm elected to continue applying a DCF methodology. Refer to Note 13 for a description of the portfolio-based allowance approach and the asset-specific allowance approach.

This guidance was adopted on January 1, 2023 under the modified retrospective method which resulted in a net decrease to the allowance for credit losses of \$587 million and an increase to retained earnings of \$446 million, after-tax, predominantly driven by residential real estate and credit card.

The adoption of this guidance eliminated the disclosure requirements for TDRs including the requirement to assess whether a modification is reasonably expected or involves a concession. The new guidance requires disclosure for loan modifications to borrowers experiencing financial difficulty consisting of principal forgiveness, interest rate reduction, other-than-insignificant payment delay, term extension or a combination of these modifications. The Firm has defined these types of modifications as financial difficulty modifications ("FDMs"). As a result of the elimination of the requirement to assess whether a modification is reasonably expected or involves a concession, the population of loans considered FDMs differs from those previously considered TDRs. This guidance also requires disclosure of current period gross charge-offs by vintage origination year.

Refer to Note 12 for further information.

### Notes to consolidated financial statements

**Significant accounting policies** The following table identifies JPMorgan Chase's other significant accounting policies and the Note and page where a detailed description of each policy can be found.

Fair value measurement	Note 2	page 175
Fair value option	Note 3	page 197
Derivative instruments	Note 5	page 203
Noninterest revenue and noninterest expense	Note 6	page 217
Interest income and Interest expense	Note 7	page 221
Pension and other postretirement employee benefit plans	Note 8	page 222
Employee share-based incentives	Note 9	page 225
Investment securities	Note 10	page 227
Securities financing activities	Note 11	page 232
Loans	Note 12	page 235
Allowance for credit losses	Note 13	page 255
Variable interest entities	Note 14	page 261
Goodwill, mortgage servicing rights, and other intangible assets	Note 15	page 269
Premises and equipment	Note 16	page 274
Leases	Note 18	page 275
Accounts payable & other liabilities	Note 19	page 277
Long-term debt	Note 20	page 278
Earnings per share	Note 23	page 283
Income taxes	Note 25	page 285
Off-balance sheet lending-related financial instruments, guarantees and other commitments	Note 28	page 291
Litigation	Note 30	page 298

### Note 2 - Fair value measurement

JPMorgan Chase carries a portion of its assets and liabilities at fair value. These assets and liabilities are predominantly carried at fair value on a recurring basis (i.e., assets and liabilities that are measured and reported at fair value on the Firm's Consolidated balance sheets). Certain assets, liabilities and unfunded lending-related commitments are measured at fair value on a nonrecurring basis; that is, they are not measured at fair value on an ongoing basis but are subject to fair value adjustments only in certain circumstances (for example, when there is evidence of impairment).

Fair value is defined as the price that would be received to sell an asset or paid to transfer a liability in an orderly transaction between market participants at the measurement date. Fair value is based on quoted market prices or inputs, where available. If prices or quotes are not available, fair value is based on valuation models and other valuation techniques that consider relevant transaction characteristics (such as maturity) and use, as inputs, observable or unobservable market parameters, including yield curves, interest rates, volatilities, prices (such as commodity, equity or debt prices), correlations, foreign exchange rates and credit curves. Fair value may also incorporate valuation adjustments.

The level of precision in estimating unobservable market inputs or other factors can affect the amount of gain or loss recorded for a particular position. Furthermore, while the Firm believes its valuation methods are appropriate and consistent with those of other market participants, the methods and assumptions used reflect management judgment and may vary across the Firm's businesses and portfolios.

The Firm uses various methodologies and assumptions in the determination of fair value. The use of different methodologies or assumptions by other market participants compared with those used by the Firm could result in the Firm deriving a different estimate of fair value at the reporting date.

### **Valuation process**

Risk-taking functions are responsible for providing fair value estimates for assets and liabilities carried on the Consolidated balance sheets at fair value. The Firm's Valuation Control Group ("VCG"), which is part of the Firm's Finance function and independent of the risk-taking functions, is responsible for verifying these estimates and determining any fair value adjustments that may be required to ensure that the Firm's positions are recorded at fair value. In addition, the Firm's Valuation Governance Forum ("VGF"), which is composed of senior finance and risk executives, is responsible for overseeing the management of risks arising from valuation activities conducted across the Firm. The Firmwide VGF is chaired by the Firmwide head of the VCG (under the direction of the Firm's Controller), and includes sub-forums covering the CIB, CCB, CB, AWM and certain corporate functions including Treasury and CIO.

### Price verification process

The VCG verifies fair value estimates provided by the risktaking functions by leveraging independently derived prices, valuation inputs and other market data, where available. Where independent prices or inputs are not available, the VCG performs additional review to ensure the reasonableness of the estimates. The additional review may include evaluating the limited market activity including client unwinds, benchmarking valuation inputs to those used for similar instruments, decomposing the valuation of structured instruments into individual components, comparing expected to actual cash flows, reviewing profit and loss trends, and reviewing trends in collateral valuation. There are also additional levels of management review for more significant or complex positions.

The VCG determines any valuation adjustments that may be required to the estimates provided by the risk-taking functions. No adjustments to quoted prices are applied for instruments classified within level 1 of the fair value hierarchy (refer to the discussion below for further information on the fair value hierarchy). For other positions, judgment is required to assess the need for valuation adjustments to appropriately reflect liquidity considerations, unobservable parameters, and, for certain portfolios that meet specified criteria, the size of the net open risk position. The determination of such adjustments follows a consistent framework across the Firm:

- Liquidity valuation adjustments are considered where an observable external price or valuation parameter exists but is of lower reliability, potentially due to lower market activity. Liquidity valuation adjustments are made based on current market conditions. Factors that may be considered in determining the liquidity adjustment include analysis of: (1) the estimated bid-offer spread for the instrument being traded; (2) alternative pricing points for similar instruments in active markets; and (3) the range of reasonable values that the price or parameter could take.
- The Firm manages certain portfolios of financial instruments on the basis of net open risk exposure and, as permitted by U.S. GAAP, has elected to estimate the fair value of such portfolios on the basis of a transfer of the entire net open risk position in an orderly transaction. Where this is the case, valuation adjustments may be necessary to reflect the cost of exiting a larger-than-normal market-size net open risk position. Where applied, such adjustments are based on factors that a relevant market participant would consider in the transfer of the net open risk position, including the size of the adverse market move that is likely to occur during the period required to sufficiently reduce the net open risk position.
- Uncertainty adjustments related to unobservable parameters may be made when positions are valued using prices or input parameters to valuation models that are unobservable due to a lack of market activity or

### Notes to consolidated financial statements

because they cannot be implied from observable market data. Such prices or parameters must be estimated and are, therefore, subject to management judgment. Adjustments are made to reflect the uncertainty inherent in the resulting valuation estimate.

 Where appropriate, the Firm also applies adjustments to its estimates of fair value in order to appropriately reflect counterparty credit quality (CVA), the Firm's own creditworthiness (DVA) and the impact of funding (FVA), using a consistent framework across the Firm. Refer to Credit and funding adjustments on page 192 of this Note for more information on such adjustments.

### Valuation model review and approval

If prices or quotes are not available for an instrument or a similar instrument, fair value is generally determined using valuation models that consider relevant transaction terms such as maturity and use as inputs market-based or independently sourced parameters. Where this is the case the price verification process described above is applied to the inputs in those models.

Under the Firm's Estimations and Model Risk Management Policy, MRGR reviews and approves new models, as well as material changes to existing models, prior to implementation in the operating environment. In certain circumstances exceptions may be granted to the Firm's policy to allow a model to be used prior to review or approval. MRGR may also require the user to take appropriate actions to mitigate the model risk if it is to be used in the interim. These actions will depend on the model and may include, for example, limitation of trading activity.

### Fair value hierarchy

A three-level fair value hierarchy has been established under U.S. GAAP for disclosure of fair value measurements. The fair value hierarchy is based on the observability of inputs to the valuation of an asset or liability as of the measurement date. The three levels are defined as follows.

- Level 1 inputs to the valuation methodology are quoted prices (unadjusted) for identical assets or liabilities in active markets.
- Level 2 inputs to the valuation methodology include quoted prices for similar assets and liabilities in active markets, and inputs that are observable for the asset or liability, either directly or indirectly, for substantially the full term of the financial instrument.
- Level 3 one or more inputs to the valuation methodology are unobservable and significant to the fair value measurement.

A financial instrument's categorization within the fair value hierarchy is based on the lowest level of input that is significant to the fair value measurement. The following table describes the valuation methodologies generally used by the Firm to measure its significant products/ instruments at fair value, including the general classification of such instruments pursuant to the fair value hierarchy.

Product/instrument	Valuation methodology	Classifications in the fair value hierarchy
Securities financing agreements	Valuations are based on discounted cash flows, which consider:	Predominantly level 2
	<ul> <li>Derivative features: refer to the discussion of derivatives below for further information</li> </ul>	
	<ul> <li>Market rates for the respective maturity</li> </ul>	
	Collateral characteristics	
Loans and lending-related commitments — wholesale Loans carried at fair value (trading loans and non-trading loans) and associated lending-related commitments	Where observable market data is available, valuations are based on:	Level 2 or 3
	Observed market prices (circumstances are infrequent)	
	Relevant broker quotes	
	<ul> <li>Observed market prices for similar instruments</li> </ul>	
	Where observable market data is unavailable or limited, valuations are based on discounted cash flows, which consider the following:	
	<ul> <li>Credit spreads derived from the cost of CDS; or benchmark credit curves developed by the Firm, by industry and credit rating</li> </ul>	
	Prepayment speed	
	Collateral characteristics	
Loans – consumer	Fair value is based on observable market prices for mortgage-backed	Predominantly level 2
conforming residential	securities with similar collateral and incorporates adjustments to these prices to account for differences between the securities and the value of the underlying loans, which include credit characteristics, portfolio composition, and liquidity.	
Investment and trading securities	Quoted market prices	Level 1
	In the absence of quoted market prices, securities are valued based on:	Level 2 or 3
	Observable market prices for similar securities	
	Relevant broker quotes	
	Discounted cash flows	
	In addition, the following inputs to discounted cash flows are used for the following products:	
	Mortgage- and asset-backed securities specific inputs:	
	Collateral characteristics	
	<ul> <li>Deal-specific payment and loss allocations</li> </ul>	
	<ul> <li>Current market assumptions related to yield, prepayment speed, conditional default rates and loss severity</li> </ul>	
	Collateralized loan obligations ("CLOs") specific inputs:	
	Collateral characteristics	
	<ul> <li>Deal-specific payment and loss allocations</li> </ul>	
	<ul> <li>Expected prepayment speed, conditional default rates, loss severity</li> </ul>	
	Credit spreads	
	Credit rating data	
Physical commodities	Valued using observable market prices or data.	Level 1 or 2

Product/instrument	Valuation methodology	Classifications in the fair value hierarchy
Derivatives	Actively traded derivatives, e.g., exchange-traded derivatives, that are valued using quoted prices.	Level 1
	Derivatives that are valued using models such as the Black-Scholes option pricing model, simulation models, or a combination of models that may use observable or unobservable valuation inputs as well as considering the contractual terms.	Level 2 or 3
	The key valuation inputs used will depend on the type of derivative and the nature of the underlying instruments and may include equity prices, commodity prices, foreign exchange rates, volatilities, correlations, CDS spreads, recovery rates and prepayment speed.	
	In addition, specific inputs used for derivatives that are valued based on models with significant unobservable inputs are as follows:	
	Interest rate and FX exotic derivatives specific inputs include:	
	Interest rate curve	
	Interest rate volatility	
	Interest rate spread volatility	
	Bermudan switch value	
	Interest rate correlation	
	Interest rate-FX correlation	
	Foreign exchange correlation	
	Credit derivatives specific inputs include:	
	Credit correlation between the underlying debt instruments	
	Equity derivatives specific inputs include:	
	Forward equity price	
	Equity volatility	
	Equity correlation	
	Equity-FX correlation	
	• Equity-IR correlation	
	Commodity derivatives specific inputs include:	
	Forward commodity price	
	Commodity volatility	
	Commodity correlation	
	Additionally, adjustments are made to reflect counterparty credit quality (CVA) and the impact of funding (FVA). Refer to page 192 of this Note.	
Mortgage servicing rights	Refer to Mortgage servicing rights in Note 15.	Level 3
Private equity direct investments	Fair value is estimated using all available information; the range of potential inputs include:	Level 2 or 3
	Transaction prices	
	Trading multiples of comparable public companies	
	<ul> <li>Operating performance of the underlying portfolio company</li> </ul>	
	<ul> <li>Adjustments as required, since comparable public companies are not identical to the company being valued, and for company-specific issues including lack of liquidity</li> </ul>	
	<ul> <li>Additional available inputs relevant to the investment</li> </ul>	
Fund investments (e.g.,	Net asset value	
mutual/collective investment funds, private equity funds, hedge funds, and real estate funds)	<ul> <li>NAV is supported by the ability to redeem and purchase at the NAV level</li> </ul>	Level 1
	<ul> <li>Adjustments to the NAV as required, for restrictions on redemption (e.g., lock-up periods or withdrawal limitations) or where observable activity is limited</li> </ul>	Level 2 or 3 <sup>(a)</sup>
Beneficial interests issued by	Valued using observable market information, where available.	Level 2 or 3
consolidated VIEs	In the absence of observable market information, valuations are based on the fair value of the underlying assets held by the VIE.	

Product/instrument	Valuation methodology	Classification in the fair value hierarchy
Structured notes (included in deposits, short-term	Valuations are based on discounted cash flow analyses that consider the embedded derivative and the terms and payment structure of the note.	Level 2 or 3
borrowings and long-term debt)	The embedded derivative features are considered using models such as the Black-Scholes option pricing model, simulation models, or a combination of models that may use observable or unobservable valuation inputs, depending on the embedded derivative. The specific inputs used vary according to the nature of the embedded derivative features, as described in the discussion above regarding derivatives valuation. Adjustments are then made to this base valuation to reflect the Firm's own credit risk (DVA). Refer to page 192 of this Note.	

The following table presents the assets and liabilities reported at fair value as of December 31, 2023 and 2022, by major product category and fair value hierarchy.

## Assets and liabilities measured at fair value on a recurring basis

		F	air value hierarchy				
December 31, 2023 (in millions)	s       -       \$       259,813       \$       -       \$       -       \$         es <sup>60</sup> -       70,866       -	Total fair value					
Ederal funds sold and securities purchased under resale agreements							259,81
Securities borrowed	Ŧ	_ *		· .	- '		70,08
Trading assets:			.,				
Debt instruments:							
Mortgage-backed securities:							
U.S. GSEs and government agencies <sup>(a)</sup>		_	73.840	75	8	_	74,59
Residential – nonagency		_				_	1,92
Commercial - nonagency		_					1,92
Total mortgage-backed securities							77,89
U.S. Treasury, GSEs and government agencies <sup>(a)</sup>							143,99
Obligations of U.S. states and municipalities		133,997					5,86
Certificates of deposit, bankers' acceptances and commercial paper		_				_	75
		24.946				-	80,58
Non-U.S. government debt securities		24,640				-	
Corporate debt securities		-					33,33
Loans		-					8,55
Asset-backed securities							2,20
Total debt instruments							353,19
Equity securities							108,73
Physical commodities <sup>(b)</sup>		2,479				-	5,79
Other						-	17,98
Total debt and equity instruments <sup>(C)</sup>		269,248	214,080	2,37	3	-	485,70
Derivative receivables:							
Interest rate		2,815	243,578	4,29	8	(224,367)	26,32
Credit		-	8,644	1,01	D	(9,103)	55
Foreign exchange		149	204,737	88	Ð	(187,756)	18,01
Equity		-	55,167	2,52	2	(52,761)	4,92
Commodity		_					5,04
Total derivative receivables		2.964					54,86
Fotal trading assets <sup>(d)</sup>							540,56
Available-for-sale securities:		,	, -	,		( - , ,	,
Mortgage-backed securities:							
U.S. GSEs and government agencies <sup>(a)</sup>		_	85 170		_	_	85,17
Residential - nonagency		_			_	_	3,63
Commercial – nonagency		_			_	_	2,80
Total mortgage-backed securities					_		91,61
					-		
U.S. Treasury and government agencies					-	-	57,80
Obligations of U.S. states and municipalities					-	-	21,36
Non-U.S. government debt securities		13,095			-	-	21,28
Corporate debt securities		-	100		-	-	10
Asset-backed securities:							
Collateralized loan obligations		-			-	-	6,75
Other <sup>(a)</sup>		-			-	-	2,78
Total available-for-sale securities		70,778	130,926		-	-	201,70
.oans <sup>(e)</sup>		-	35,772	3,07	9	-	38,85
Nortgage servicing rights		-	-	8,52	2	-	8,52
Other assets <sup>(d)</sup>		6,635	3,929	75	8	-	11,32
Fotal assets measured at fair value on a recurring basis	\$	349,625 \$	1,241,966	\$ 23,65	5 \$	(484,384) \$	1,130,86
Deposits	\$	- \$	76,551	\$ 1,83	3 \$	- \$	78,38
ederal funds purchased and securities loaned or sold under repurchase agreements	,	_ '				_ '	169,00
Short-term borrowings		_		1 75	2	_	20,04
rading liabilities:			10,201	2,75			20,0
Debt and equity instruments <sup>(c)</sup>		107 202	32 252	2	7	_	139,58
Derivative payables:		107,272	52,252	J	, ,		159,50
				2 70		(220 50()	
Interest rate							11,89
Credit							1,08
Foreign exchange							12,62
Equity		-					9,36
Commodity		-					5,87
Total derivative payables		4,556	531,640	10,77	5	(506,125)	40,84
otal trading liabilities		111,848	563,892	10,81	3	(506,125)	180,42
Accounts payable and other liabilities		3,968	1,617	5	2	-	5,63
			1		-	_	
Beneficial interests issued by consolidated VIEs		-	-				
Beneficial interests issued by consolidated VIEs .ong-term debt		-	60,198	27,72		_	87,92

		F	air value hierarchy	1				
December 31 2022 (in millions)	borowed - 70,041 - 70,041 - 90		Derivative netting djustments <sup>(f)</sup>	Tot	Total fair value			
Federal funds sold and securities purchased under resale agreements					- \$	-	\$	311,88
Securities borrowed		_	70,041	-	-	-		70,04
rading assets:								
Debt instruments:								
Mortgage-backed securities:								
U.S. GSEs and government agencies <sup>(a)</sup>		-	68,162	759	)	-		68,92
Residential - nonagency		-	2,498		5	-		2,50
Commercial - nonagency		-	1,448	-	7	-		1,45
Total mortgage-backed securities		-	72,108	771	L	-		72,8
U.S. Treasury, GSEs and government agencies <sup>(a)</sup>		61,191	8,546	-	-	-		69,7
Obligations of U.S. states and municipalities		-	6,608	5	7	-		6,6
Certificates of deposit, bankers' acceptances and commercial paper		-	2,009	-	-	-		2,0
Non-U.S. government debt securities		18,213	48,429	155	5	-		66,7
Corporate debt securities		-	25,626	463	3	-		26,0
Loans		-	5,744	759	)	-		6,5
Asset-backed securities		-	2,536	23	3	-		2,5
Total debt instruments		79,404	171,606	2,178	3	-		253,1
Equity securities		82,483	2,060	665	5	-		85,2
Physical commodities <sup>(b)</sup>		9,595	16,673	ź	2	-		26,2
Other		-	18,146	64	ļ	-		18,2
Total debt and equity instruments <sup>(c)</sup>		171,482	208,485	2,909	)	-		382,8
Derivative receivables:								
Interest rate		3,390	292,956	4,069	)	(271,996)		28,4
Credit		-	9,722	607	,	(9,239)		1,0
Foreign exchange		169	240,207	1,203	3	(218,214)		23,3
Equity		-	57,485	4,428	3	(52,774)		9,1
Commodity		-	24,982	375	5	(16,490)		8,8
Total derivative receivables		3,559	625,352	10,682	2	(568,713)		70,8
otal trading assets <sup>(d)</sup>		175,041	833,837	13,591	L	(568,713)		453,7
vailable-for-sale securities:								
Mortgage-backed securities:								
U.S. GSEs and government agencies <sup>(a)</sup>		3	71,500	-	-	-		71,5
Residential - nonagency		-	4,620	-	-	-		4,6
Commercial - nonagency		-	1,958	-	-	-		1,9
Total mortgage-backed securities		3	78,078	-	-	-		78,0
U.S. Treasury and government agencies		92,060	-	-	-	_		92,0
Obligations of U.S. states and municipalities		-	6,786	-	-	-		6,7
Non-U.S. government debt securities		10,591		-	-	_		19,6
Corporate debt securities		_		239	)	_		3
Asset-backed securities:								
		_	5.792	-	-	_		5,7
Other		_		-	-	_		3,0
otal available-for-sale securities		102.654		239	)	_		205,8
oans <sup>(e)</sup>						-		42,0
Iortgage servicing rights		_				_		7,9
ther assets <sup>(d)</sup>		7 544	6 065			_		14.0
	\$					(568,713)	¢	1,105,6
eposits						(500,715)		28,6
	Ρ	— <i>φ</i>					Р	151,9
		_				_		151,5
rading liabilities:		-	14,591	1,401		-		15,7
-		00 710	20.022	0.				1244
		98,719	28,032	84	•	-		126,8
						(0= ( 00 ( )		
		2,643				(274,321)		15,9
		_				(9,217)		7
0 0						(232,665)		18,8
Equity						(53,657)	\$	8,8
Commodity						(16,512)	\$	6,7
Total derivative payables						(586,372)		51,1
otal trading liabilities						(586,372)		177,9
ccounts payable and other liabilities		5,702	1,283	53	3	-		7,0
eneficial interests issued by consolidated VIEs		-	5	-	-	-		
ong-term debt		-	48,189	24,092	2			72,2
				\$ 37,801	\$	(586,372)		453,7

(a) At December 31, 2023 and 2022, included total U.S. GSE obligations of \$78.5 billion and \$73.8 billion, respectively, which were mortgage-related.

(b) Physical commodities inventories are generally accounted for at the lower of cost or net realizable value. "Net realizable value" is a term defined in U.S. GAAP as not exceeding fair value less costs to sell ("transaction costs"). Transaction costs for the Firm's physical commodities inventories are either not applicable or immaterial to the value of the inventory. Therefore, net realizable value approximates fair value for the Firm's physical commodities inventories. When fair value hedging has been applied (or when net realizable value is below cost), the carrying value of physical commodities approximates fair value, because under fair value hedge accounting, the cost basis is adjusted for changes in fair value. Refer to Note 5 for a further discussion of the Firm's hedge accounting relationships. To provide consistent fair value disclosure information, all physical commodities inventories have been included in each period presented.

(c) Balances reflect the reduction of securities owned (long positions) by the amount of identical securities sold but not yet purchased (short positions).

- (d) Certain investments that are measured at fair value using the net asset value per share (or its equivalent) as a practical expedient are not required to be classified in the fair value hierarchy. At December 31, 2023 and 2022, the fair values of these investments, which include certain hedge funds, private equity funds, real estate and other funds, were \$1.0 billion and \$950 million, respectively. Included in these balances at December 31, 2023 and 2022, were trading assets of \$42 million and \$43 million, respectively, and other assets of \$984 million, respectively.
- (e) At December 31, 2023 and 2022, included \$10.2 billion and \$9.7 billion, respectively, of residential first-lien mortgages, and \$6.0 billion and \$6.8 billion, respectively, of commercial first-lien mortgages. Residential mortgage loans include conforming mortgage loans originated with the intent to sell to U.S. GSEs and government agencies of \$2.9 billion and \$2.4 billion, respectively.
- (f) As permitted under U.S. GAAP, the Firm has elected to net derivative receivables and derivative payables and the related cash collateral received and paid when a legally enforceable master netting agreement exists. The level 3 balances would be reduced if netting were applied, including the netting benefit associated with cash collateral.

#### **Level 3 valuations**

The Firm has established well-structured processes for determining fair value, including for instruments where fair value is estimated using significant unobservable inputs (level 3). Refer to pages 175-179 of this Note for further information on the Firm's valuation process and a detailed discussion of the determination of fair value for individual financial instruments.

Estimating fair value requires the application of judgment. The type and level of judgment required is largely dependent on the amount of observable market information available to the Firm. For instruments valued using internally developed valuation models and other valuation techniques that use significant unobservable inputs and are therefore classified within level 3 of the fair value hierarchy, judgments used to estimate fair value are more significant than those required when estimating the fair value of instruments classified within levels 1 and 2.

In arriving at an estimate of fair value for an instrument within level 3, management must first determine the appropriate valuation model or other valuation technique to use. Second, due to the lack of observability of significant inputs, management must assess relevant empirical data in deriving valuation inputs including transaction details, yield curves, interest rates, prepayment speed, default rates, volatilities, correlations, prices (such as commodity, equity or debt prices), valuations of comparable instruments, foreign exchange rates and credit curves.

The following table presents the Firm's primary level 3 financial instruments, the valuation techniques used to measure the fair value of those financial instruments, the significant unobservable inputs, the range of values for those inputs and the weighted or arithmetic averages of such inputs. While the determination to classify an instrument within level 3 is based on the significance of the unobservable inputs to the overall fair value measurement, level 3 financial instruments typically include observable components (that is, components that are actively quoted and can be validated to external sources) in addition to the unobservable components. The level 1 and/or level 2 inputs are not included in the table. In addition, the Firm manages the risk of the observable components of level 3 financial instruments using securities and derivative positions that are classified within levels 1 or 2 of the fair value hierarchy.

The range of values presented in the table is representative of the highest and lowest level input used to value the significant groups of instruments within a product/instrument classification. Where provided, the weighted averages of the input values presented in the table are calculated based on the fair value of the instruments that the input is being used to value. In the Firm's view, the input range, weighted and arithmetic average values do not reflect the degree of input uncertainty or an assessment of the reasonableness of the Firm's estimates and assumptions. Rather, they reflect the characteristics of the various instruments held by the Firm and the relative distribution of instruments within the range of characteristics. For example, two option contracts may have similar levels of market risk exposure and valuation uncertainty, but may have significantly different implied volatility levels because the option contracts have different underlyings, tenors, or strike prices. The input range and weighted and arithmetic average values will therefore vary from period-to-period and parameter-to-parameter based on the characteristics of the instruments held by the Firm at each balance sheet date.

Level 3 inputs<sup>(a)</sup>

December 31, 2023						
Product/Instrument	Fair value (in millions)	Principal valuation technique	Unobservable inputs <sup>(g)</sup>	Range of in	put values	Average <sup>(i)</sup>
Residential mortgage-backed securities and	\$ 1,743	Discounted cash flows	Yield	0%	72%	7%
loans <sup>(b)</sup>			Prepayment speed	3%	12%	9%
			Conditional default rate	0%	6%	0%
			Loss severity	0%	110%	3%
Commercial mortgage-backed securities and loans <sup>(c)</sup>	1,460	Market comparables	Price	\$0	\$90	\$80
Corporate debt securities	484	Market comparables	Price	\$0	\$242	\$98
Loans <sup>(d)</sup>	1,335	Market comparables	Price	\$0	\$108	\$79
Non-U.S. government debt securities	179	Market comparables	Price	\$2	\$109	\$91
Net interest rate derivatives	495	Option pricing	Interest rate volatility	25bps	420bps	117bps
			Interest rate spread volatility	37bps	77bps	64bps
			Bermudan switch value	0%	54%	19%
			Interest rate correlation	(82)%	90%	19%
			IR-FX correlation	(35)%	60%	5%
	7	Discounted cash flows	Prepayment speed	0%	20%	5%
Net credit derivatives	233	Discounted cash flows	Credit correlation	35%	70%	51%
			Credit spread	Obps	3,617bps	384bps
			Recovery rate	10%	90%	55%
	32	Market comparables	Price	\$0	\$115	\$73
Net foreign exchange derivatives	128	Option pricing	IR-FX correlation	(40)%	60%	20%
Net foreign exchange derivatives	(66)	Discounted cash flows	Prepayment speed		.%	11%
	(00)	Discounted cash nows	Interest rate curve	2%	17%	7%
Net equity derivatives	(2,402)	Option pricing	Forward equity price <sup>(h)</sup>	74%	148%	100%
	.,.,		Equity volatility	3%	145%	28%
			Equity correlation	15%	100%	57%
			Equity-FX correlation	(88)%	65%	(30)%
			Equity-IR correlation	(19)%	20%	12%
Net commodity derivatives	(279)	Option pricing	Oil commodity forward	\$84 / BBL	\$270 / BBL	\$177 / BBL
			Natural gas commodity forward	\$2 / MMBTU	\$6 / MMBTU	\$4 / MMBTU
			Commodity volatility	17%	20%	18%
			Commodity correlation	(35)%	98%	31%
MSRs	8,522	Discounted cash flows	Refer to Note 15	(33)/0	,0,0	5170
	30,078	Option pricing	Interest rate volatility	25bps	420bps	117bps
Long-term debt, short-term borrowings, and deposits <sup>(e)</sup>	50,070	option pricing	Bermudan switch value	0%	54%	19%
			Interest rate correlation	(82)%	90%	19%
			IR-FX correlation	(35)%	60%	5%
			Equity correlation	15%	100%	57%
			Equity-FX correlation	(88)%	65%	(30)%
			Equity-IR correlation	(19)%	20%	12%
	1 2 2 0	Discounted cash flows				
	1,239	Discounted cash flows	Credit correlation	35%	70%	51%
			Yield	5%	20%	12%
Other level 3 assets and liabilities, net <sup>(f)</sup>	920		Loss severity	0%	100%	50%

(a) The categories presented in the table have been aggregated based upon the product type, which may differ from their classification on the Consolidated balance sheets. Furthermore, the inputs presented for each valuation technique in the table are, in some cases, not applicable to every instrument valued using the technique as the characteristics of the instruments can differ.

(b) Comprises U.S. GSE and government agency securities of \$758 million, nonagency securities of \$5 million and non-trading loans of \$980 million.

(c) Comprises nonagency securities of \$12 million, trading loans of \$65 million and non-trading loans of \$1.4 billion.

(d) Comprises trading loans of \$619 million and non-trading loans of \$716 million.

(e) Long-term debt, short-term borrowings and deposits include structured notes issued by the Firm that are financial instruments that typically contain embedded derivatives. The estimation of the fair value of structured notes includes the derivative features embedded within the instrument. The significant unobservable inputs are broadly consistent with those presented for derivative receivables.

(f) Includes equity securities of \$671 million including \$544 million in Other assets, for which quoted prices are not readily available and the fair value is generally based on internal valuation techniques such as EBITDA multiples and comparable analysis. All other level 3 assets and liabilities are insignificant both individually and in aggregate.

(g) Price is a significant unobservable input for certain instruments. When quoted market prices are not readily available, reliance is generally placed on pricebased internal valuation techniques. The price input is expressed assuming a par value of \$100.

(h) Forward equity price is expressed as a percentage of the current equity price.

(i) Amounts represent weighted averages except for derivative related inputs where arithmetic averages are used.

#### Changes in and ranges of unobservable inputs

The following discussion provides a description of the impact on a fair value measurement of a change in each unobservable input in isolation, and the interrelationship between unobservable inputs, where relevant and significant. The impact of changes in inputs may not be independent, as a change in one unobservable input may give rise to a change in another unobservable input. Where relationships do exist between two unobservable inputs, those relationships are discussed below. Relationships may also exist between observable and unobservable inputs (for example, as observable interest rates rise, unobservable prepayment rates decline); such relationships have not been included in the discussion below. In addition, for each of the individual relationships described below, the inverse relationship would also generally apply.

The following discussion also provides a description of attributes of the underlying instruments and external market factors that affect the range of inputs used in the valuation of the Firm's positions.

Yield - The yield of an asset is the interest rate used to discount future cash flows in a discounted cash flow calculation. An increase in the yield, in isolation, would result in a decrease in a fair value measurement.

Credit spread – The credit spread is the amount of additional annualized return over the market interest rate that a market participant would demand for taking exposure to the credit risk of an instrument. The credit spread for an instrument forms part of the discount rate used in a discounted cash flow calculation. Generally, an increase in the credit spread would result in a decrease in a fair value measurement.

The yield and the credit spread of a particular mortgagebacked security primarily reflect the risk inherent in the instrument. The yield is also impacted by the absolute level of the coupon paid by the instrument (which may not correspond directly to the level of inherent risk). Therefore, the range of yield and credit spreads reflects the range of risk inherent in various instruments owned by the Firm. The risk inherent in mortgage-backed securities is driven by the subordination of the security being valued and the characteristics of the underlying mortgages within the collateralized pool, including borrower FICO scores, LTV ratios for residential mortgages and the nature of the property and/or any tenants for commercial mortgages. For corporate debt securities, obligations of U.S. states and municipalities and other similar instruments, credit spreads reflect the credit quality of the obligor and the tenor of the obligation.

Prepayment speed – The prepayment speed is a measure of the voluntary unscheduled principal repayments of a prepayable obligation in a collateralized pool. Prepayment speeds generally decline as borrower delinquencies rise. An increase in prepayment speeds, in isolation, would result in a decrease in a fair value measurement of assets valued at a premium to par and an increase in a fair value measurement of assets valued at a discount to par. Prepayment speeds may vary from collateral pool to collateral pool, and are driven by the type and location of the underlying borrower, and the remaining tenor of the obligation as well as the level and type (e.g., fixed or floating) of interest rate being paid by the borrower. Typically collateral pools with higher borrower credit quality have a higher prepayment rate than those with lower borrower credit quality, all other factors being equal.

Conditional default rate - The conditional default rate is a measure of the reduction in the outstanding collateral balance underlying a collateralized obligation as a result of defaults. While there is typically no direct relationship between conditional default rates and prepayment speeds, collateralized obligations for which the underlying collateral has high prepayment speeds will tend to have lower conditional default rates. An increase in conditional default rates would generally be accompanied by an increase in loss severity and an increase in credit spreads. An increase in the conditional default rate, in isolation, would result in a decrease in a fair value measurement. Conditional default rates reflect the quality of the collateral underlying a securitization and the structure of the securitization itself. Based on the types of securities owned in the Firm's marketmaking portfolios, conditional default rates are most typically at the lower end of the range presented.

Loss severity - The loss severity (the inverse concept is the recovery rate) is the expected amount of future realized losses resulting from the ultimate liquidation of a particular loan, expressed as the net amount of loss relative to the outstanding loan balance. An increase in loss severity is generally accompanied by an increase in conditional default rates. An increase in the loss severity, in isolation, would result in a decrease in a fair value measurement.

The loss severity applied in valuing a mortgage-backed security depends on factors relating to the underlying mortgages, including the LTV ratio, the nature of the lender's lien on the property and other instrument-specific factors.

Correlation - Correlation is a measure of the relationship between the movements of two variables. Correlation is a pricing input for a derivative product where the payoff is driven by one or more underlying risks. Correlation inputs are related to the type of derivative (e.g., interest rate, credit, equity, foreign exchange and commodity) due to the nature of the underlying risks. When parameters are positively correlated, an increase in one parameter will result in an increase in the other parameter. When parameters are negatively correlated, an increase in one parameter will result in a decrease in the other parameter. An increase in correlation can result in an increase or a decrease in a fair value measurement. Given a short correlation position, an increase in correlation, in isolation, would generally result in a decrease in a fair value measurement.

The level of correlation used in the valuation of derivatives with multiple underlying risks depends on a number of factors including the nature of those risks. For example, the correlation between two credit risk exposures would be different than that between two interest rate risk exposures. Similarly, the tenor of the transaction may also impact the correlation input, as the relationship between the underlying risks may be different over different time periods. Furthermore, correlation levels are very much dependent on market conditions and could have a relatively wide range of levels within or across asset classes over time, particularly in volatile market conditions.

Volatility - Volatility is a measure of the variability in possible returns for an instrument, parameter or market index given how much the particular instrument, parameter or index changes in value over time. Volatility is a pricing input for options, including equity options, commodity options, and interest rate options. Generally, the higher the volatility of the underlying, the riskier the instrument. Given a long position in an option, an increase in volatility, in isolation, would generally result in an increase in a fair value measurement.

The level of volatility used in the valuation of a particular option-based derivative depends on a number of factors, including the nature of the risk underlying the option (e.g., the volatility of a particular equity security may be significantly different from that of a particular commodity index), the tenor of the derivative as well as the strike price of the option. Bermudan switch value – The switch value is the difference between the overall value of a Bermudan swaption, which can be exercised at multiple points in time, and its most expensive European swaption and reflects the additional value that the multiple exercise dates provide the holder. Switch values are dependent on market conditions and can vary greatly depending on a number of factors, such as the tenor of the underlying swap as well as the strike price of the option. An increase in switch value, in isolation, would generally result in an increase in a fair value measurement.

Interest rate curve - The interest rate curve represents the relationship of interest rates over differing tenors. The interest rate curve is used to set interest rate and foreign exchange derivative cash flows and is also a pricing input used in the discounting of any derivative cash flow.

Forward price - The forward price is the price at which the buyer agrees to purchase the asset underlying a forward contract on the predetermined future delivery date, and is such that the value of the contract is zero at inception.

The forward price is used as an input in the valuation of certain derivatives and depends on a number of factors including interest rates, the current price of the underlying asset, and the expected income to be received and costs to be incurred by the seller as a result of holding that asset until the delivery date. An increase in the forward can result in an increase or a decrease in a fair value measurement.

### Changes in level 3 recurring fair value measurements

The following tables include a rollforward of the Consolidated balance sheets amounts (including changes in fair value) for financial instruments classified by the Firm within level 3 of the fair value hierarchy for the years ended December 31, 2023, 2022 and 2021. When a determination is made to classify a financial instrument within level 3, the determination is based on the significance of the unobservable inputs to the overall fair value measurement. However, level 3 financial instruments typically include, in addition to the unobservable or level 3 components, observable components (that is, components that are actively quoted and can be validated to external sources); accordingly, the gains and losses in the table below include changes in fair value due in part to observable factors that are part of the valuation methodology. The Firm riskmanages the observable components of level 3 financial instruments using securities and derivative positions that are classified within level 1 or 2 of the fair value hierarchy; as these level 1 and level 2 risk management instruments are not included below, the gains or losses in the following tables do not reflect the effect of the Firm's risk management activities related to such level 3 instruments.

Fair value measurements using significant unobservable inputs												
Year ended December 31, 2023 (in millions)	Fair value at January 1, 2023	Total realized/ unrealized gains/(losses)	Purchases <sup>(g)</sup>	Sales	Settlements <sup>(h)</sup>	Transfers into level 3	Transfers (out of) level 3	Fair value at Dec. 31, 2023	Change in unrealized gains/(losses) related to financial instruments held at Dec. 31, 2023			
Assets: <sup>(a)</sup>												
Federal funds sold and securities purchased under resale agreements	\$ -	\$ -	\$ - :	\$ -	\$ -	\$ –	\$ -	\$ –	\$ -			
Trading assets:												
Debt instruments:												
Mortgage-backed securities: U.S. GSEs and government agencies	759	4	249	(133)	(107)	-	(14)	758	1			
Residential - nonagency	5	6	-	(6)	(1)	1	-	5	1			
Commercial - nonagency	7	6	-	-	(1)	8	(8)	12	7			
Total mortgage-backed securities	771	16	249	(139)	(109)	9	(22)	775	9			
Obligations of U.S. states and municipalities	7	_	1	_	(1)	3	_	10	-			
Non-U.S. government debt securities	155	74	217	(254)	_	22	(35)	179	74			
Corporate debt securities	463	36	322	(172)	(41)	114	(238)	484	35			
Loans	759	(15)	1,027	(499)	(441)	382	(529)	684	30			
Asset-backed securities	23	-	7	(12)	(1)	5	(16)	6	-			
Total debt instruments	2,178	111	1,823	(1,076)	(593)	535	(840)	2,138	148			
Equity securities	665	(53)	164	(239)	(384)	192	(218)	127	(422)			
Physical commodities	2	-	7	-	(2)	-	-	7	-			
Other	64	(58)	141	-	(5)	1	(42)	101	(28)			
Total trading assets - debt and equity instruments	2,909	_	2,135	(1,315)	(984)	728	(1,100)	2,373	(302) <sup>(c)</sup>			
Net derivative receivables: <sup>(b)</sup>												
Interest rate	701	556	251	(255)	654	(1,117)	(288)	502	419			
Credit	13	304	(60)	(25)	47	15	(29)	265	230			
Foreign exchange	489	31	151	(144)	(187)	144	(422)	62	(80)			
Equity	(384)	191	928	(1,931)	(1,306)	700	(600)	(2,402)	(646)			
Commodity	(146)	(59)	59	(290)	(51)	(11)	219	(279)	(144)			
Total net derivative receivables	673	1,023 <sup>(c)</sup>	1,329	(2,645)	(843)	(269)	(1,120)	(1,852)	(221) <sup>(c)</sup>			
Available-for-sale securities:												
Corporate debt securities	239	24	-	(225)	-	-	(38)	-	-			
Total available-for-sale securities	239	24 <sup>(d)</sup>	-	(225)	-	-	(38)	-	-			
Loans	1,418	289 <sup>(c)</sup>	2,398	(120)	(1,147)	1,306	(1,065)	3,079	293 <sup>(c)</sup>			
Mortgage servicing rights	7,973	467 <sup>(e)</sup>	1,281	(188)	(1,011)	-	-	8,522	467 <sup>(e)</sup>			
Other assets	405	(36) <sup>(c)</sup>	525	(20)	(147)	45	(14)	758	(82) <sup>(c)</sup>			

			Fair value mea	asurements	using signi	ficant unobserva	ble inputs			_
Year ended December 31, 2023 (in millions)	Fair value at January 1, 2023		Purchases	Sales	Issuances	Settlements <sup>(h)</sup>	Transfers into level 3	Transfers (out of) level 3	Fair value at Dec. 31, 2023	Change in unrealized (gains)/losses related to financial instruments held at Dec. 31, 2023
Liabilities: <sup>(a)</sup>										
Deposits	\$ 2,162	\$ 95 <sup>(c)(f)</sup>	\$ -	\$ -	\$ 940	\$ (1,043)	\$ -	\$ (321)	\$ 1,833	\$ 73 <sup>(c)(f)</sup>
Short-term borrowings	1,401	201 <sup>(c)(f)</sup>	-	-	4,522	(4,345)	3	(24)	1,758	14 <sup>(c)(f)</sup>
Trading liabilities - debt and equity instruments	84	(21) <sup>(c)</sup>	(32)	9	-	(2)	19	(20)	37	_
Accounts payable and other liabilities	53	(4) <sup>(c)</sup>	(16)	24	-	-	8	(13)	52	(4) <sup>(c)</sup>
Long-term debt	24,092	<b>3,010</b> (c)(f)	-	-	12,679	(11,555)	229	(729)	27,726	<b>2,870</b> (c)(f)

			Fair value me	asurements	using significant unobservab	le inputs			
Year ended December 31, 2022 (in millions)	Fair value at January 1, 2022	Total realized/ unrealized gains/ (losses)	Purchases <sup>(g)</sup>	Sales	Settlements <sup>(h)</sup>	Transfers into level 3	Transfers (out of) level 3	Fair value at Dec. 31, 2022	Change in unrealized gains/(losses) related to financial instruments hel at Dec. 31, 202
Assets: <sup>(a)</sup>									
Federal funds sold and securities purchased under resale agreements	\$ -	\$ -	\$ 1	\$ (1)	\$ (1) \$	1	\$ -	\$ -	\$ —
Trading assets:									
Debt instruments:									
Mortgage-backed securities:									
U.S. GSEs and government agencies	265	31	673	(125)	(84)	4	(5)	759	29
Residential - nonagency	28	(1)	7	(5)	(12)	-	(12)	5	-
Commercial - nonagency	10	-	_	(1)	_	3	(5)	7	_
Total mortgage-backed securities	303	30	680	(131)	(96)	7	(22)	771	29
Obligations of U.S. states and municipalities	7	-	-	-	-	-	-	7	_
Non-U.S. government debt securities	81	(92)	494	(338)	(4)	84	(70)	155	(153)
Corporate debt securities	332	(30)	404	(178)	(100)	357	(322)	463	(48)
Loans	708	(51)	652	(605)	(230)	925	(640)	759	(26)
Asset-backed securities	26	5	19	(24)	(1)	5	(7)	23	1
Total debt instruments	1,457	(138)	2,249	(1,276)	(431)	1,378	(1,061)	2,178	(197)
Equity securities	662	(1,036)	473	(377)	(2)	1,066	(121)	665	(840)
Physical commodities	-	(1)	3	-	_	-	-	2	(1)
Other	160	93	37	-	(221)	1	(6)	64	46
Total trading assets - debt and equity instruments	2,279	(1,082) <sup>(c)</sup>	2,762	(1,653)	(654)	2,445	(1,188)	2,909	(992) <sup>(c)</sup>
Net derivative receivables: <sup>(b)</sup>									
Interest rate	(16)	187	325	(483)	329	732	(373)	701	332
Credit	74	226	17	(9)	(271)	5	(29)	13	170
Foreign exchange	(419)	726	215	(114)	83	3	(5)	489	459
Equity	(3,626)	5,016	1,226	(2,530)	96	(656)	90	(384)	3,435
Commodity	(907)	571	110	(331)	350	5	56	(146)	369
Total net derivative receivables	(4,894)	6,726 <sup>(c)</sup>	1,893	(3,467)	587	89	(261)	673	4,765 <sup>(c)</sup>
Available-for-sale securities:									
Corporate debt securities	161	5	88	-	(15)	-	-	239	5
Total available-for-sale securities	161	5 <sup>(d)</sup>	88	-	(15)	-	-	239	5 <sup>(d)</sup>
Loans	1,933	(158) <sup>(c)</sup>	568	(261)	(886)	1,053	(831)	1,418	(76) <sup>(c)</sup>
Mortgage servicing rights	5,494	2,039 <sup>(e)</sup>	2,198	(822)	(936)	-	-	7,973	2,039 <sup>(e)</sup>
Other assets	306	194 <sup>(c)</sup>	50	(38)	(103)	2	(6)	405	191 <sup>(c)</sup>

			Fair value me	easuremer	nts using sig	nificant unobserv	able inputs			
Year ended December 31, 2022 (in millions)	Fair value at January 1, 2022		Purchases	Sales	Issuances	Settlements <sup>(h)</sup>	Transfers into level 3	Transfers (out of) level 3	Fair value at Dec. 31, 2022	Change in unrealized (gains)/losses related to financial instruments held at Dec. 31, 2022
Liabilities: <sup>(a)</sup>										
Deposits	\$ 2,317	\$ (292) <sup>(c)(f)</sup>	\$ -	\$ -	\$ 531	\$ (114)	\$ -	\$ (280)	\$ 2,162	\$ (76) <sup>(c)(f)</sup>
Short-term borrowings	2,481	(358) <sup>(c)(f)</sup>	-	-	3,963	(4,685)	15	(15)	1,401	90 <sup>(c)(f)</sup>
Trading liabilities - debt and equity instruments	30	(31) <sup>(c)</sup>	(41)	77	-	-	57	(8)	84	101 <sup>(c)</sup>
Accounts payable and other liabilities	69	(16) <sup>(c)</sup>	(37)	42	-	-	1	(6)	53	(16) <sup>(c)</sup>
Long-term debt	24,374	(3,869) <sup>(c)(f)</sup>	-	-	12,714	(8,876)	793	(1,044)	24,092	(3,447) <sup>(c)(f)</sup>

			Fair value m	neasurements	using significant unobservable	e inputs			_
Year ended December 31, 2021 (in millions)	Fair value at January 1, 2021	Total realized/ unrealized gains/(losses)	Purchases <sup>(g)</sup>	Sales	Settlements <sup>(h)</sup>	Transfers into level 3	Transfers (out of) level 3	Fair value at Dec. 31, 2021	Change in unrealized gains/(losses) related to financial instruments held at Dec. 31, 2021
Assets: <sup>(a)</sup>									
Federal funds sold and securities purchased under resale agreements	\$ -	\$ -	\$ -	\$ -	\$ -	\$ -	\$ -	\$ -	\$ -
Trading assets:									
Debt instruments:									
Mortgage-backed securities:									
U.S. GSEs and government agencies	449	(28)	21	(67)	(110)	1	(1)	265	(31)
Residential - nonagency	28	-	26	(24)	(5)	4	(1)	28	(3)
Commercial - nonagency	3	5	12	(7)	(17)	14	-	10	(2)
Total mortgage-backed securities	480	(23)	59	(98)	(132)	19	(2)	303	(36)
Obligations of U.S. states and municipalities	8	-	_	_	(1)	_	_	7	_
Non-U.S. government debt securities	182	(14)	359	(332)	(7)	_	(107)	81	(10)
Corporate debt securities	507	(23)	404	(489)	(4)	162	(225)	332	(16)
Loans	893	2	994	(669)	(287)	648	(873)	708	(20)
Asset-backed securities	28	28	76	(99)	(2)	2	(7)	26	(2)
Total debt instruments	2,098	(30)	1,892	(1,687)	(433)	831	(1,214)	1,457	(84)
Equity securities	476	(77)	378	(168)	-	164	(111)	662	(335)
Physical commodities	-	-	-	-	-	-	-	-	-
Other	49	74	233	-	(98)	5	(103)	160	31
Total trading assets - debt and equity instruments	2,623	(33) <sup>(c)</sup>	2,503	(1,855)	(531)	1,000	(1,428)	2,279	(388) <sup>(c)</sup>
Net derivative receivables: <sup>(b)</sup>									
Interest rate	258	1,789	116	(192)	(2,011)	112	(88)	(16)	282
Credit	(224)	130	6	(12)	146	34	(6)	74	141
Foreign exchange	(434)	(209)	110	(110)	222	(12)	14	(419)	13
Equity	(3,862)	(480)	1,285	(2,813)	1,758	315	171	(3,626)	(155)
Commodity	(731)	(728)	145	(493)	916	(4)	(12)	(907)	(426)
Total net derivative receivables	(4,993)	502 <sup>(c)</sup>	1,662	(3,620)	1,031	445	79	(4,894)	(145) <sup>(c)</sup>
Available-for-sale securities:									
Corporate debt securities	-	(1)	162	-	-	-	-	161	(1)
Total available-for-sale securities	-	(1) <sup>(d)</sup>	162	-	-	_	_	161	(1) <sup>(d)</sup>
Loans	2,305	(87) <sup>(c)</sup>	612	(439)	(965)	1,301	(794)	1,933	(59) <sup>(c)</sup>
Mortgage servicing rights	3,276	98 <sup>(e)</sup>	3,022	(114)	(788)	-	-	5,494	98 <sup>(e)</sup>
Other assets	538	16 <sup>(c)</sup>	9	(17)	(239)	-	(1)	306	11 <sup>(c)</sup>

			Fair value n	neasuremer	nts using sigr	nificant unobservable	e inputs			
Year ended December 31, 2021 (in millions)	Fair value at January 1, 2021	Total realized/ unrealized (gains)/losses	Purchases	Sales	Issuances	Settlements <sup>(h)</sup>	Transfers into level 3	Transfers (out of) level 3	Fair value at Dec. 31, 2021	Change in unrealized (gains)/losses related to financial instruments held at Dec. 31, 2021
Liabilities: <sup>(a)</sup>										
Deposits	\$ 2,913	\$ (80) <sup>(c)(f)</sup>	\$ -	\$ -	\$ 431	\$ (467)	\$2	\$ (482)	\$ 2,317	\$ (77) <sup>(c)(f)</sup>
Short-term borrowings	2,420	(1,391) <sup>(c)(f)</sup>	-	-	6,823	(5,308)	9	(72)	2,481	(83) <sup>(c)(f)</sup>
Trading liabilities - debt and equity instruments	51	(8) <sup>(c)</sup>	(101)	38	-	_	64	(14)	30	(157) <sup>(c)</sup>
Accounts payable and other liabilities	68	8 <sup>(c)</sup>	-	1	-	_	-	(8)	69	8 <sup>(c)</sup>
Long-term debt	23,397	369 <sup>(c)(f)</sup>	-	-	13,505	(12,191)	103	(809)	24,374	87 <sup>(c)(f)</sup>

(a) Level 3 assets at fair value as a percentage of total Firm assets at fair value (including assets measured at fair value on a nonrecurring basis) were 2% at December 31, 2023, 2022 and 2021. Level 3 liabilities at fair value as a percentage of total Firm liabilities at fair value (including liabilities measured at fair value on a nonrecurring basis) were 8% at both December 31, 2023 and December 31, 2022 and 10% at December 31, 2021.

(b) All level 3 derivatives are presented on a net basis, irrespective of the underlying counterparty.

- (c) Predominantly reported in principal transactions revenue, except for changes in fair value for CCB mortgage loans and lending-related commitments originated with the intent to sell, and mortgage loan purchase commitments, which are reported in mortgage fees and related income.
- (d) Realized gains/(losses) on AFS securities are reported in investment securities gains/(losses). Unrealized gains/(losses) are reported in OCI. Realized and unrealized gains/(losses) recorded on level 3 AFS securities were not material for the years ended December 31, 2023, 2022 and 2021.
- (e) Changes in fair value for MSRs are reported in mortgage fees and related income.
- (f) Realized (gains)/losses due to DVA for fair value option elected liabilities are reported in principal transactions revenue, and were not material for the years ended December 31, 2023, 2022 and 2021. Unrealized (gains)/losses are reported in OCI, and were \$(158) million, \$(529) million and \$258 million for the years ended December 31, 2023, 2022 and 2021, respectively.
- (g) Loan originations are included in purchases.
- (h) Includes financial assets and liabilities that have matured, been partially or fully repaid, impacts of modifications, deconsolidations associated with beneficial interests in VIEs and other items.

## Level 3 analysis

## *Consolidated balance sheets changes*

The following describes significant changes to level 3 assets since December 31, 2022, for those items measured at fair value on a recurring basis. Refer to Assets and liabilities measured at fair value on a nonrecurring basis on page 193 for further information on changes impacting items measured at fair value on a nonrecurring basis.

## For the year ended December 31, 2023

Level 3 assets were \$23.7 billion at December 31, 2023, reflecting an increase of \$30 million from December 31, 2022.

The increase for the year ended December 31, 2023 was driven by:

- \$1.7 billion increase in non-trading loans largely due to \$1.1 billion of loans in CIB associated with First Republic.
- \$549 million increase in MSRs,

predominantly offset by:

• \$1.8 billion decrease in gross derivative receivables due to settlements and net transfers largely offset by gains and purchases.

Refer to Note 15 for information on MSRs.

Refer to the sections below for additional information.

# Transfers between levels for instruments carried at fair value on a recurring basis

During the year ended December 31, 2023, significant transfers from level 2 into level 3 included the following:

- \$951 million of gross interest rate derivative receivables as a result of a decrease in observability and an increase in the significance of unobservable inputs and \$2.1 billion of gross interest rate derivative payables as a result of transition to term SOFR for certain interest rate options.
- \$1.5 billion of gross equity derivative receivables and \$829 million of gross equity derivative payables as a result of a decrease in observability and an increase in the significance of unobservable inputs.
- \$1.3 billion of non-trading loans driven by a decrease in observability.

During the year ended December 31, 2023, significant transfers from level 3 into level 2 included the following:

• \$1.1 billion of total debt and equity instruments, partially due to trading loans, driven by an increase in observability.

- \$921 million of gross interest rate derivative receivables as a result of an increase in observability and a decrease in the significance of unobservable inputs.
- \$2.3 billion of gross equity derivative receivables and \$1.7 billion of gross equity derivative payables as a result of an increase in observability and a decrease in the significance of unobservable inputs.
- \$1.1 billion of non-trading loans as a result of an increase in observability and a decrease in the significance of unobservable inputs.

During the year ended December 31, 2022, significant transfers from level 2 into level 3 included the following:

- \$2.4 billion of total debt and equity instruments, predominantly due to equity securities of \$1.1 billion driven by a decrease in observability predominantly as a result of restricted access to certain markets and trading loans of \$925 million driven by a decrease in observability.
- \$1.6 billion of gross interest rate derivative receivables and \$878 million of gross interest rate derivative payables as a result of a decrease in observability and an increase in the significance of unobservable inputs.
- \$1.6 billion of gross equity derivative receivables and \$2.3 billion of gross equity derivative payables as a result of a decrease in observability and an increase in the significance of unobservable inputs.
- \$1.1 billion of non-trading loans driven by a decrease in observability.
- \$793 million of long-term debt driven by a decrease in observability and an increase in the significance of unobservable inputs for structured notes.

During the year ended December 31, 2022, significant transfers from level 3 into level 2 included the following:

- \$1.2 billion of total debt and equity instruments, largely due to trading loans, driven by an increase in observability.
- \$1.2 billion of gross interest rate derivative receivables and \$807 million of gross interest rate derivative payables as a result of an increase in observability and a decrease in the significance of unobservable inputs.
- \$2.2 billion of gross equity derivative receivables and \$2.3 billion of gross equity derivative payables as a result of an increase in observability and a decrease in the significance of unobservable inputs.
- \$831 million of non-trading loans driven by an increase in observability.
- \$1.0 billion of long-term debt driven by an increase in observability and a decrease in the significance of unobservable inputs for structured notes.

During the year ended December 31, 2021, significant transfers from level 2 into level 3 included the following:

- \$1.0 billion of total debt and equity instruments, largely due to trading loans, driven by a decrease in observability.
- \$1.5 billion of gross equity derivative receivables and \$1.2 billion of gross equity derivative payables as a result of a decrease in observability and an increase in the significance of unobservable inputs.
- \$1.3 billion of non-trading loans driven by a decrease in observability.

During the year ended December 31, 2021, significant transfers from level 3 into level 2 included the following:

- \$1.4 billion of total debt and equity instruments, largely due to trading loans, driven by an increase in observability.
- \$1.9 billion of gross equity derivative receivables and \$2.1 billion of gross equity derivative payables as a result of an increase in observability and a decrease in the significance of unobservable inputs.
- \$794 million of non-trading loans driven by an increase in observability.
- \$809 million of long-term debt driven by an increase in observability and a decrease in the significance of unobservable inputs for structured notes.

All transfers are based on changes in the observability and/or significance of the valuation inputs and are assumed to occur at the beginning of the quarterly reporting period in which they occur.

### Gains and losses

The following describes significant components of total realized/unrealized gains/(losses) for instruments measured at fair value on a recurring basis for the years ended December 31, 2023, 2022 and 2021. These amounts exclude any effects of the Firm's risk management activities where the financial instruments are classified as level 1 and 2 of the fair value hierarchy. Refer to Changes in level 3 recurring fair value measurements rollforward tables on pages 186-190 for further information on these instruments.

### 2023

- \$1.8 billion of net gains on assets, largely driven by gains in net interest rate derivative receivables due to market movements and gains in MSRs reflecting lower prepayment speeds on higher rates.
- \$3.3 billion of net losses on liabilities, predominantly driven by losses in long-term debt due to market movements.

## 2022

- \$7.7 billion of net gains on assets, predominantly driven by gains in net equity derivative receivables due to market movements and gains in MSRs reflecting lower prepayment speeds on higher rates.
- \$4.6 billion of net gains on liabilities, predominantly driven by a decline in the fair value of long-term debt due to market movements.

### 2021

- \$495 million of net gains on assets, driven by gains in net interest rate derivative receivables due to market movements, partially offset by losses in net equity derivative receivables and net commodity derivative receivables due to market movements.
- \$1.1 billion of net gains on liabilities, driven by gains in short-term borrowings due to market movements.

Refer to Note 15 for information on MSRs.

## Credit and funding adjustments - derivatives

Derivatives are generally valued using models that use as their basis observable market parameters. These market parameters generally do not consider factors such as counterparty nonperformance risk, the Firm's own credit quality, and funding costs. Therefore, it is generally necessary to make adjustments to the base estimate of fair value to reflect these factors.

CVA represents the adjustment, relative to the relevant benchmark interest rate, necessary to reflect counterparty nonperformance risk. The Firm estimates CVA using a scenario analysis to estimate the expected positive credit exposure across all of the Firm's existing positions with each counterparty, and then estimates losses based on the probability of default and estimated recovery rate as a result of a counterparty credit event considering contractual factors designed to mitigate the Firm's credit exposure, such as collateral and legal rights of offset. The key inputs to this methodology are (i) the probability of a default event occurring for each counterparty, as derived from observed or estimated CDS spreads; and (ii) estimated recovery rates implied by CDS spreads, adjusted to consider the differences in recovery rates as a derivative creditor relative to those reflected in CDS spreads, which generally reflect senior unsecured creditor risk.

FVA represents the adjustment to reflect the impact of funding and is recognized where there is evidence that a market participant in the principal market would incorporate it in a transfer of the instrument. The Firm's FVA framework, applied to uncollateralized (including partially collateralized) over-the-counter ("OTC") derivatives incorporates key inputs such as: (i) the expected funding requirements arising from the Firm's positions with each counterparty and collateral arrangements; and (ii) the estimated market funding cost in the principal market which, for derivative liabilities, considers the Firm's credit risk (DVA). For collateralized derivatives, the fair value is estimated by discounting expected future cash flows at the relevant overnight indexed swap rate given the underlying collateral agreement with the counterparty, and therefore a separate FVA is not necessary.

The following table provides the impact of credit and funding adjustments on principal transactions revenue in the respective periods, excluding the effect of any associated hedging activities. The FVA presented below includes the impact of the Firm's own credit quality on the inception value of liabilities as well as the impact of changes in the Firm's own credit quality over time.

Year ended December 31, (in millions)	2023	2022	2021
Credit and funding adjustments:			
Derivatives CVA	\$ 221	\$ 22	\$ 362
Derivatives FVA	114	42	47

## Valuation adjustments on fair value option elected liabilities

The valuation of the Firm's liabilities for which the fair value option has been elected requires consideration of the Firm's own credit risk. DVA on fair value option elected liabilities reflects changes (subsequent to the issuance of the liability) in the Firm's probability of default and LGD, which are estimated based on changes in the Firm's credit spread observed in the bond market. Realized (gains)/losses due to DVA for fair value option elected liabilities are reported in principal transactions revenue. Unrealized (gains)/losses are reported in OCI. Refer to page 190 in this Note and Note 24 for further information.

#### Assets and liabilities measured at fair value on a nonrecurring basis

The following tables present the assets and liabilities held as of December 31, 2023 and 2022, for which nonrecurring fair value adjustments were recorded during the years ended December 31, 2023 and 2022, by major product category and fair value hierarchy.

December 31, 2023								
(in millions)		Level 1	-       \$ 599       \$ 1,156       \$         -       52       1,334       \$         -       \$ 651       \$ 2,490       \$         -       \$ 651       \$ 2,490       \$         -       -       -       -         -       \$ -       \$ -       \$         -       \$ -       \$ -       \$         -       \$ -       \$ -       \$         -       \$ -       \$ -       \$         -       \$ -       \$ -       \$         -       \$ -       \$ -       \$         -       \$ 643       \$ 627       \$         -       36       1,352       \$	Tota	l fair value			
Loans	\$	-	\$	599	\$	1,156	\$	1,755
Other assets <sup>(a)</sup>		-		52		1,334		1,386
Total assets measured at fair value on a nonrecurring basis	\$	-	\$	651	\$	2,490	\$	3,141
Accounts payable and other liabilities		-		_		_		-
Total liabilities measured at fair value on a nonrecurring basis	\$	_	\$	_	\$	_	\$	-
December 31, 2022			Fair va	lue hierarchy				
(in millions)		Level 1		Level 2		Level 3	Tota	l fair value
Loans	\$	-	\$	643	\$	627	\$	1,270
Other assets		-		36		1,352		1,388
Total assets measured at fair value on a nonrecurring basis	\$	_	\$	679	\$	1,979	\$	2,658
Accounts payable and other liabilities		_		_		84		84
Total liabilities measured at fair value on a nonrecurring basis	\$	_	\$	_	\$	84	\$	84

(a) Included impairments on certain equity method investments, as well as equity securities without readily determinable fair values that were adjusted based on observable price changes in orderly transactions from an identical or similar investment of the same issuer (measurement alternative). Of the \$1.3 billion in level 3 assets measured at fair value on a nonrecurring basis as of December 31, 2023, \$412 million related to equity securities adjusted based on the measurement alternative. These equity securities are classified as level 3 due to the infrequency of the observable prices and/or the restrictions on the shares.

#### Nonrecurring fair value changes

The following table presents the total change in value of assets and liabilities for which fair value adjustments have been recognized for the years ended December 31, 2023, 2022 and 2021, related to assets and liabilities held at those dates.

December 31, (in millions)		2023	2022	2021
Loans	\$	(276)	\$ (55)	\$ (72)
Other assets <sup>(a)</sup>		(789)	(409)	344
Accounts payable and other liabilities		-	(83)	5
Total nonrecurring fair value gains/ (losses)	\$ (	(1,065)	\$ (547)	\$ 277

(a) Included \$(232) million, \$(338) million and \$379 million for the years ended December 31, 2023, 2022 and 2021, respectively, of net gains/(losses) as a result of the measurement alternative. The current period also included impairments on certain equity method investments.

Refer to Note 12 for further information about the measurement of collateral-dependent loans.

### Equity securities without readily determinable fair values

The Firm measures certain equity securities without readily determinable fair values at cost less impairment (if any), plus or minus observable price changes from an identical or similar investment of the same issuer (i.e., measurement alternative), with such changes recognized in other income.

In its determination of the new carrying values upon observable price changes, the Firm may adjust the prices if deemed necessary to arrive at the Firm's estimated fair values. Such adjustments may include adjustments to reflect the different rights and obligations of similar securities, and other adjustments that are consistent with the Firm's valuation techniques for private equity direct investments.

The following table presents the carrying value of equity securities without readily determinable fair values held as of December 31, 2023 and 2022, that are measured under the measurement alternative and the related adjustments recorded during the periods presented for those securities with observable price changes. These securities are included in the nonrecurring fair value tables when applicable price changes are observable.

As of or for the year ended December 31,		
(in millions)	2023	2022
Other assets		
Carrying value <sup>(a)</sup>	\$ 4,457	\$ 4,096
Upward carrying value changes <sup>(b)</sup>	93	488
Downward carrying value changes/impairment <sup>(c)</sup>	(325)	(826)

(a) The period-end carrying values reflect cumulative purchases and sales in addition to upward and downward carrying value changes.

(b) The cumulative upward carrying value changes between January 1, 2018 and December 31, 2023 were \$1.2 billion.

(c) The cumulative downward carrying value changes/impairment between January 1, 2018 and December 31, 2023 were \$(1.2) billion.

Included in other assets above is the Firm's interest in approximately 37 million Visa Class B common shares ("Visa B shares"). These shares are subject to certain transfer restrictions and are convertible into Visa Class A common shares ("Visa A shares") at a specified conversion rate upon final resolution of certain litigation matters involving Visa. The conversion rate of Visa B shares to Visa A shares was 1.5875 at December 31, 2023 and may be adjusted by Visa depending on developments related to the litigation matters. The outcome of those litigation matters, and the effect that the resolution of those matters may have on the conversion rate, is unknown. Accordingly, as of December 31, 2023, there is significant uncertainty regarding when the transfer restrictions on Visa B shares may be terminated and what the final conversion rate for the Visa B shares will be. As a result of these considerations, as well as differences in voting rights, Visa B shares are not considered to be similar to Visa A shares, and they continue to be held at their nominal carrying value.

In connection with prior sales of Visa B shares, the Firm has entered into derivative instruments with the purchasers of the shares under which the Firm retains the risk associated with changes in the conversion rate. Under the terms of the derivative instruments, the Firm will (a) make or receive payments based on subsequent changes in the conversion rate and (b) make periodic interest payments to the purchasers of the Visa B shares. The payments under the derivative instruments will continue as long as the Visa B shares remain subject to transfer restrictions. The derivative instruments are accounted for at fair value using a discounted cash flow methodology based upon the Firm's estimate of the timing and magnitude of final resolution of the litigation matters. The derivative instruments are recorded in trading liabilities, and changes in fair value are recognized in other income. As of December 31, 2023, the Firm held derivative instruments associated with 23 million Visa B shares that the Firm had previously sold, which are all subject to similar terms and conditions.

On January 24, 2024, Visa filed a Current Report on Form 8-K with the SEC announcing that Visa's stockholders approved amendments to its Certificate of Incorporation that redenominate the Visa B shares to Visa Class B-1 common shares ("Visa B-1 shares") and authorize Visa to conduct one or more exchange offers ("the Program") which, if conducted, would have the effect of releasing transfer restrictions on a portion of Visa's B-1 shares through an exchange for Visa Class C common shares ("Visa C shares"). The Program would entitle the Firm to exchange its Visa B-1 shares, for Visa Class B-2 common shares ("Visa B-2 shares") and Visa C shares, through an initial exchange offer if and when conducted by Visa. The Visa B-2 shares would continue to be subject to the transfer restrictions associated with the Visa B shares. The Firm is then entitled to sell the Visa C shares received after a brief lock-up period expires, and Visa is also authorized to extend offers for potential future exchanges, each enabling the release of additional Visa B shares if certain conditions are met. The timing and likelihood of any initial or future exchange offer is dependent upon actions taken by Visa and other factors that may be outside of the Firm's control.

#### Additional disclosures about the fair value of financial instruments that are not carried on the Consolidated balance sheets at fair value

U.S. GAAP requires disclosure of the estimated fair value of certain financial instruments, which are included in the following table. However, this table does not include other items, such as nonfinancial assets, intangible assets, certain financial instruments, and customer relationships. In the opinion of management, these items, in the aggregate, add significant value to JPMorgan Chase.

# Financial instruments for which carrying value approximates fair value

Certain financial instruments that are not carried at fair value on the Consolidated balance sheets are carried at

amounts that approximate fair value, due to their shortterm nature and generally negligible credit risk. These instruments include cash and due from banks, deposits with banks, federal funds sold, securities purchased under resale agreements and securities borrowed, short-term receivables and accrued interest receivable, short-term borrowings, federal funds purchased, securities loaned and sold under repurchase agreements, accounts payable, and accrued liabilities. In addition, U.S. GAAP requires that the fair value of deposit liabilities with no stated maturity (i.e., demand, savings and certain money market deposits) be equal to their carrying value; recognition of the inherent funding value of these instruments is not permitted.

The following table presents, by fair value hierarchy classification, the carrying values and estimated fair values at December 31, 2023 and 2022, of financial assets and liabilities, excluding financial instruments that are carried at fair value on a recurring basis, and their classification within the fair value hierarchy.

			[	Dec	ember 31, 2	2023			De	ecember 31, 2	1, 2022			
			Estima	ate	d fair value	hierarchy			Estimat	ed fair value	hierarchy			
(in billions)		rying alue	Level	1	Level 2	Level 3	Total estimated fair value	Carrying value	Level 1	Level 2	Level 3	Total estimated fair value		
Financial assets														
Cash and due from banks	\$	29.1	\$ 29	.1	\$ -	\$ -	\$ 29.1	\$ 27.7	\$ 27.7	\$ -	\$ -	\$ 27.7		
Deposits with banks	5	595.1	594	.6	0.5	-	595.1	539.5	539.3	0.2	-	539.5		
Accrued interest and accounts receivable	1	107.1		_	107.0	0.1	107.1	124.7	-	124.6	0.1	124.7		
Federal funds sold and securities purchased under resale agreements		16.3		_	16.3	_	16.3	3.7	_	3.7	_	3.7		
Securities borrowed		130.3		_	130.3	_	130.3	115.3	_	115.3		115.3		
	-	130.3		-	150.5	-	130.5	115.5	-	115.5	-	115.5		
Investment securities, held-to- maturity	3	369.8	160	.6	182.2	-	342.8	425.3	189.1	199.5	_	388.6		
Loans, net of allowance for loan losses <sup>(a)</sup>	1,2	262.5		_	285.6	964.6	1,250.2	1,073.9	-	194.0	853.9	1,047.9		
Other		76.1		-	74.9	1.4	76.3	101.2	-	99.6	1.7	101.3		
Financial liabilities														
Deposits	\$2,3	322.3	\$	-	\$2,322.6	\$ -	\$ 2,322.6	\$2,311.6	\$ -	\$2,311.5	\$ -	\$ 2,311.5		
Federal funds purchased and securities loaned or sold under														
repurchase agreements		47.5		-	47.5	-	47.5	50.6	-	50.6	-	50.6		
Short-term borrowings <sup>(b)</sup>		24.7		-	24.7	-	24.7	28.2	-	28.2	-	28.2		
Accounts payable and other liabilities	2	241.8		_	233.3	8.1	241.4	257.5	_	251.2	5.6	256.8		
Beneficial interests issued by consolidated VIEs		23.0		_	23.0	_	23.0	12.6	-	12.6	_	12.6		
Long-term debt <sup>(b)</sup>	3	303.9		_	252.2	51.3	303.5	223.6	-	216.5	2.8	219.3		

(a) Fair value is typically estimated using a discounted cash flow model that incorporates the characteristics of the underlying loans (including principal, contractual interest rate and contractual fees) and other key inputs, including expected lifetime credit losses, interest rates, prepayment rates, and primary origination or secondary market spreads. For certain loans, the fair value is measured based on the value of the underlying collateral. Carrying value of the loan takes into account the loan's allowance for loan losses, which represents the loan's expected credit losses over its remaining expected life. The difference between the estimated fair value and carrying value of a loan is generally attributable to changes in market interest rates, including credit spreads, market liquidity premiums and other factors that affect the fair value of a loan but do not affect its carrying value.

(b) Includes FHLB advances in level 2 of Long-term debt and Short-term borrowings and the Purchase Money Note in level 3 of Long-term debt associated with First Republic. Refer to Notes 20 and 34 for additional information.

The majority of the Firm's lending-related commitments are not carried at fair value on a recurring basis on the Consolidated balance sheets. The carrying value and the estimated fair value of these wholesale lending-related commitments were as follows for the periods indicated.

					Dec	ember 31	1, 2	023							De	cemt	oer 31	L, 2	022			
				Estin	nate	d fair val	ue ł	nierar	chy					Estin	nate	ed fa	ir valı	ue h	iiera	rchy		
(in billions)	Carr value	ying a)(b)(c)		Level 1	L	Level 2	2	Le	vel 3	es	Total timated ir value	Car valu	rying Ie <sup>(a)(b)</sup>	Level 1	L	L	evel 2	2	L	.evel 3	esti	otal mated value
Wholesale lending- related commitments	\$	3.0	\$		_	\$	_	\$	4.8	\$	4.8	\$	2.3	\$	_	\$		_	\$	3.2	\$	3.2

(a) Excludes the current carrying values of the guarantee liability and the offsetting asset, each of which is recognized at fair value at the inception of the guarantees.

(b) Includes the wholesale allowance for lending-related commitments.

(c) As of December 31, 2023, includes fair value adjustments associated with First Republic for other unfunded commitments to extend credit totaling \$1.1 billion recorded in accounts payable and other liabilities on the Consolidated balance sheets. Refer to Notes 28 and 34 for additional information.

The Firm does not estimate the fair value of consumer off-balance sheet lending-related commitments. In many cases, the Firm can reduce or cancel these commitments by providing the borrower notice or, in some cases as permitted by law, without notice. Refer to page 177 of this Note for a further discussion of the valuation of lending-related commitments.

## Note 3 - Fair value option

The fair value option provides an option to elect fair value for selected financial assets, financial liabilities, unrecognized firm commitments, and written loan commitments.

The Firm has elected to measure certain instruments at fair value for several reasons including to mitigate income statement volatility caused by the differences between the measurement basis of elected instruments (e.g., certain instruments that otherwise would be accounted for on an accrual basis) and the associated risk management arrangements that are accounted for on a fair value basis, as well as to better reflect those instruments that are managed on a fair value basis. The Firm's election of fair value includes the following instruments:

- Loans purchased or originated as part of securitization warehousing activity, subject to bifurcation accounting, or managed on a fair value basis, including lendingrelated commitments
- Certain securities financing agreements
- Owned beneficial interests in securitized financial assets that contain embedded credit derivatives, which would otherwise be required to be separately accounted for as a derivative instrument
- Structured notes and other hybrid instruments, which are predominantly financial instruments that contain embedded derivatives, that are issued or transacted as part of client-driven activities
- Certain long-term beneficial interests issued by CIB's consolidated securitization trusts where the underlying assets are carried at fair value

### Changes in fair value under the fair value option election

The following table presents the changes in fair value included in the Consolidated statements of income for the years ended December 31, 2023, 2022 and 2021, for items for which the fair value option was elected. The profit and loss information presented below only includes the financial instruments that were elected to be measured at fair value; related risk management instruments, which are required to be measured at fair value, are not included in the table.

		2023			2022		2021				
December 31, (in millions)	Principal transactions	All other income	Total changes in fair value recorded <sup>(e)</sup>	Principal transactions	All other income	Total changes in fair value recorded <sup>(e)</sup>	Principal transactions	All other income	Total changes in fair value recorded <sup>(e)</sup>		
Federal funds sold and securities purchased under resale agreements	\$ 300	\$ -	\$ 300	\$ (384)	\$ -	\$ (384)	\$ (112)	\$ —	\$ (112)		
Securities borrowed	164	-	164	(499)	-	(499)	(200)	_	(200)		
Trading assets: Debt and equity instruments, excluding loans	3,656	_	3,656	(1,703)	_	(1,703)	(2,171)	(1) <sup>(c)</sup>	(2,172)		
Loans reported as trading assets:											
Changes in instrument- specific credit risk	248	-	248	(136)	_	(136)	353	_	353		
Other changes in fair value	3	5 <sup>(c)</sup>	8	(59)	_	(59)	(8)	_	(8)		
Loans:											
Changes in instrument- specific credit risk	322	(4) <sup>(c)</sup>	318	(242)	21 <sup>(c)</sup>	(221)	589	(7) <sup>(c)</sup>	582		
Other changes in fair value	427	216 <sup>(c)</sup>	643	(1,421)	(794) <sup>(c)</sup>	(2,215)	(139)	2,056 <sup>(c)</sup>	1,917		
Other assets	282	(4) <sup>(d)</sup>	278	39	(6) <sup>(d)</sup>	33	12	(26) <sup>(d)</sup>	(14)		
Deposits <sup>(a)</sup>	(2,582)	-	(2,582)	901	-	901	(183)	_	(183)		
Federal funds purchased and securities loaned or sold under repurchase agreements	(121)	_	(121)	181	_	181	69	_	69		
Short-term borrowings <sup>(a)</sup>	(567)		(567)	473	_	473	(366)	_	(366)		
Trading liabilities	(24)	_	(24)	43	-	43	7	_	7		
Beneficial interests issued by consolidated VIEs	_	_	-	(1)	_	(1)	_	_	_		
Other liabilities	(16)	-	(16)	(11)	-	(11)	(17)	_	(17)		
Long-term debt <sup>(a)(b)</sup>	(5,875)	(78) <sup>(c)(d)</sup>	(5,953)	8,990	98 <sup>(c)(d)</sup>	9,088	(980)	4 <sup>(c)(d)</sup>	(976)		

(a) Unrealized gains/(losses) due to instrument-specific credit risk (DVA) for liabilities for which the fair value option has been elected are recorded in OCI, while realized gains/(losses) are recorded in principal transactions revenue. Realized gains/(losses) due to instrument-specific credit risk recorded in principal transactions revenue were not material for the years ended December 31, 2023, 2022 and 2021.

(b) Long-term debt measured at fair value predominantly relates to structured notes. Although the risk associated with the structured notes is actively managed, the gains/(losses) reported in this table do not include the income statement impact of the risk management instruments used to manage such risk.

(c) Reported in mortgage fees and related income.

(d) Reported in other income.

(e) Changes in fair value exclude contractual interest, which is included in interest income and interest expense for all instruments other than certain hybrid financial instruments in CIB. Refer to Note 7 for further information regarding interest income and interest expense.

## Determination of instrument-specific credit risk for items for which the fair value option was elected

The following describes how the gains and losses that are attributable to changes in instrument-specific credit risk, were determined.

 Loans and lending-related commitments: For floatingrate instruments, all changes in value are attributed to instrument-specific credit risk. For fixed-rate instruments, an allocation of the changes in value for the period is made between those changes in value that are interest rate-related and changes in value that are credit-related. Allocations are generally based on an analysis of borrower-specific credit spread and recovery information, where available, or benchmarking to similar entities or industries.

- Long-term debt: Changes in value attributable to instrument-specific credit risk were derived principally from observable changes in the Firm's credit spread as observed in the bond market.
- Securities financing agreements: Generally, for these types of agreements, there is a requirement that collateral be maintained with a market value equal to or in excess of the principal amount loaned; as a result, there would be no adjustment or an immaterial adjustment for instrument-specific credit risk related to these agreements.

#### Difference between aggregate fair value and aggregate remaining contractual principal balance outstanding

The following table reflects the difference between the aggregate fair value and the aggregate remaining contractual principal balance outstanding as of December 31, 2023 and 2022, for loans, long-term debt and long-term beneficial interests for which the fair value option has been elected.

				20	023						2	022		
December 31, (in millions)	р	ntractual rincipal tstanding		Fa	ir value	C	Fair value over/ (under) ontractual principal utstanding	F	ontractual orincipal itstanding		F	air value	co	air value over/ (under) ntractual rincipal tstanding
Loans														
Nonaccrual loans														
Loans reported as trading assets	\$	2,987		\$	588	\$	(2,399)	\$	2,517		\$	368	\$	(2,149)
Loans		838			732		(106)		967			829		(138)
Subtotal		3,825			1,320		(2,505)		3,484			1,197		(2,287)
90 or more days past due and government guaranteed														
Loans <sup>(a)</sup>		65			59		(6)		124			115		(9)
All other performing loans <sup>(b)</sup>														
Loans reported as trading assets		9,547			7,968		(1,579)		7,823			6,135		(1,688)
Loans		38,948			38,060		(888)		42,588			41,135		(1,453)
Subtotal		48,495			46,028		(2,467)		50,411			47,270		(3,141)
Total loans	\$	52,385		\$	47,407	\$	(4,978)	\$	54,019		\$	48,582	\$	(5,437)
Long-term debt														
Principal-protected debt	\$	47,768	(d)	\$	38,882	\$	(8,886)	\$	41,341	(d)	\$	31,105	\$	(10,236)
Nonprincipal-protected debt <sup>(c)</sup>		NA			49,042		NA		NA			41,176		NA
Total long-term debt		NA		\$	87,924		NA		NA		\$	72,281		NA
Long-term beneficial interests														
Nonprincipal-protected debt <sup>(c)</sup>		NA		\$	1		NA		NA		\$	5		NA
Total long-term beneficial interests		NA		\$	1		NA		NA		\$	5		NA

(a) These balances are excluded from nonaccrual loans as the loans are insured and/or guaranteed by U.S. government agencies.

(b) There were no performing loans that were ninety days or more past due as of December 31, 2023 and 2022.

(c) Remaining contractual principal is not applicable to nonprincipal-protected structured notes and long-term beneficial interests. Unlike principal-protected structured notes and long-term beneficial interests, for which the Firm is obligated to return a stated amount of principal at maturity, nonprincipal-protected structured notes and long-term beneficial interests do not obligate the Firm to return a stated amount of principal at maturity, but for structured notes to return an amount based on the performance of an underlying variable or derivative feature embedded in the note. However, investors are exposed to the credit risk of the Firm as issuer for both nonprincipal-protected and principal-protected notes.

(d) Where the Firm issues principal-protected zero-coupon or discount notes, the balance reflects the contractual principal payment at maturity or, if applicable, the contractual principal payment at the Firm's next call date.

At December 31, 2023 and 2022, the contractual amount of lending-related commitments for which the fair value option was elected was \$9.7 billion and \$7.6 billion, respectively, with a corresponding fair value of \$97 million and \$24 million, respectively. Refer to Note 28 for further information regarding off-balance sheet lending-related financial instruments.

## Structured note products by balance sheet classification and risk component

The following table presents the fair value of structured notes, by balance sheet classification and the primary risk type.

		Decembe	er 31, 2023			December 31, 2022							
(in millions)	Long-term debt	Short-term borrowings	Deposits	Total	Long-term debt	Short-term borrowings	Deposits	Total					
Risk exposure													
Interest rate	\$ 38,604	\$ 654	\$ 74,526	\$ 113,784	\$ 31,973	\$ 260	\$ 24,655	\$ 56,888					
Credit	5,444	350	-	5,794	4,105	170	-	4,275					
Foreign exchange	2,605	941	187	3,733	2,674	788	50	3,512					
Equity	38,685	5,483	2,905	47,073	30,864	4,272	3,545	38,681					
Commodity	1,862	11	1 (	<sup>a)</sup> 1,874	1,655	16	2 <sup>(a</sup>	<sup>.)</sup> 1,673					
Total structured notes	\$ 87,200	\$ 7,439	\$ 77,619	\$ 172,258	\$ 71,271	\$ 5,506	\$ 28,252	\$ 105,029					

(a) Excludes deposits linked to precious metals for which the fair value option has not been elected of \$627 million and \$602 million for the years ended December 31, 2023 and 2022, respectively.

## Note 4 - Credit risk concentrations

Concentrations of credit risk arise when a number of clients, counterparties or customers are engaged in similar business activities or activities in the same geographic region, or when they have similar economic features that would cause their ability to meet contractual obligations to be similarly affected by changes in economic conditions.

JPMorgan Chase regularly monitors various segments of its credit portfolios to assess potential credit risk concentrations and to obtain additional collateral when deemed necessary and permitted under the Firm's agreements. Senior management is significantly involved in the credit approval and review process, and risk levels are adjusted as needed to reflect the Firm's risk appetite.

In the Firm's consumer portfolio, concentrations are managed primarily by product and by U.S. geographic region, with a key focus on trends and concentrations at the portfolio level, where potential credit risk concentrations can be remedied through changes in underwriting policies and portfolio guidelines. Refer to Note 12 for additional information on the geographic composition of the Firm's consumer loan portfolios. In the wholesale portfolio, credit risk concentrations are evaluated primarily by industry and monitored regularly on both an aggregate portfolio level and on an individual client or counterparty basis. The Firm's wholesale exposure is managed through loan syndications and participations, loan sales, securitizations, credit derivatives, master netting agreements, collateral and other risk-reduction techniques. Refer to Note 12 for additional information on loans.

The Firm does not believe that its exposure to any particular loan product or industry segment results in a significant concentration of credit risk.

Terms of loan products and collateral coverage are included in the Firm's assessment when extending credit and establishing its allowance for credit losses. Refer to Note 13 for additional information on the allowance for credit losses.

The table below presents both on-balance sheet and off-balance sheet consumer and wholesale credit exposure by the Firm's three credit portfolio segments as of December 31, 2023 and 2022. The wholesale industry of risk category is generally based on the client or counterparty's primary business activity.

		20	23				2022	
	Credit	On-bala	nce sheet	Off-balance	Credit	On-bala	ance sheet	Off-balance
December 31, (in millions)	exposure <sup>(h)(i)</sup>	Loans	Derivatives	<ul> <li>Off-balance sheet<sup>(k)</sup></li> </ul>	exposure <sup>(h)</sup>	Loans	Derivatives	Off-balance sheet <sup>(k)</sup>
Consumer, excluding credit card	\$ 455,496	\$ 410,093	\$ -	\$ 45,403	\$ 344,893	\$ 311,375	<sup>(j)</sup> \$ -	\$ 33,518
Credit card <sup>(a)</sup>	1,126,781	211,123	-	915,658	1,006,459	185,175	-	821,284
Total consumer <sup>(a)</sup>	1,582,277	621,216	-	961,061	1,351,352	496,550	-	854,802
Wholesale <sup>(b)</sup>								
Real Estate	208,261	166,372	420	41,469	170,857	131,681	249	38,927
Individuals and Individual Entities <sup>(c)</sup>	145,849	126,339	725	18,785	130,815	120,424	434	9,957
Asset Managers	129,574	52,178	9,925	67,471	95,656	40,511	16,397	38,748
Consumer & Retail	127,086	46,274	2,013	78,799	120,555	45,867	1,650	73,038
Technology, Media & Telecommunications	77,296	22,450	2,451	52,395	72,286	21,622	2,950	47,714
Industrials	75,092	26,548	1,335	47,209	72,483	26,960	1,770	43,753
Healthcare	65,025	23,169	1,577	40,279	62,613	22,970	1,683	37,960
Banks & Finance Companies	57,177	33,941	2,898	20,338	51,816	32,172	3,246	16,398
Utilities	36,061	7,067	3,396	25,598	36,218	9,107	3,269	23,842
State & Municipal Govt <sup>(d)</sup>	35,986	20,019	442	15,525	33,847	18,147	585	15,115
Oil & Gas	34,475	8,480	705	25,290	38,668	9,632	5,121	23,915
Automotive	33,977	17,459	428	16,090	33,287	14,735	529	18,023
Chemicals & Plastics	20,773	6,458	441	13,874	20,030	5,771	407	13,852
Insurance	20,501	2,535	7,138	10,828	21,045	2,387	8,081	10,577
Central Govt	17,704	5,463	10,669	1,572	19,095	3,167	12,955	2,973
Transportation	16,060	5,080	555	10,425	15,009	5,005	567	9,437
Metals & Mining	15,508	4,655	274	10,579	15,915	5,398	475	10,042
Securities Firms	8,689	865	3,285	4,539	8,066	556	3,387	4,123
Financial Markets Infrastructure	4,251	86	2,155	2,010	4,962	13	3,050	1,899
All other <sup>(e)</sup>	134,777	97,034	4,032	33,711	123,307	87,545	4,075	31,687
Subtotal	1,264,122	672,472	54,864	536,786	1,146,530	603,670	70,880	471,980
Loans held-for-sale and loans at fair value	30,018	30,018	_	-	35,427	35,427	_	-
Receivables from customers <sup>(f)</sup>	47,625	-	-	-	49,257	-	_	_
Total wholesale	1,341,765	702,490	54,864	536,786	1,231,214	639,097	70,880	471,980
Total exposure <sup>(g)(h)</sup>	\$ 2,924,042	\$1,323,706	\$ 54,864	\$1,497,847	\$2,582,566	\$1,135,647	\$ 70,880	\$1,326,782

(a) Also includes commercial card lending-related commitments primarily in CB and CIB.

(b) The industry rankings presented in the table as of December 31, 2022, are based on the industry rankings of the corresponding exposures at December 31, 2023, not actual rankings of such exposures at December 31, 2022.

(c) Individuals and Individual Entities predominantly consists of Global Private Bank clients within AWM and J.P. Morgan Wealth Management within CCB, and includes exposure to personal investment companies and personal and testamentary trusts.

(d) In addition to the credit risk exposure to states and municipal governments (both U.S. and non-U.S.) at December 31, 2023 and 2022, noted above, the Firm held: \$5.9 billion and \$6.6 billion, respectively, of trading assets; \$21.4 billion and \$6.8 billion, respectively, of AFS securities; and \$9.9 billion and \$19.7 billion, respectively, of HTM securities, issued by U.S. state and municipal governments. Refer to Note 2 and Note 10 for further information.

(e) All other includes: SPEs and Private education and civic organizations, representing approximately 94% and 6%, respectively, at December 31, 2023 and 95% and 5%, respectively, at December 31, 2022. Refer to Note 14 for more information on exposures to SPEs.

(f) Receivables from customers reflect held-for-investment margin loans to brokerage clients in CIB, CCB and AWM that are collateralized by assets maintained in the clients' brokerage accounts (including cash on deposit, and primarily liquid and readily marketable debt or equity securities).

(g) Excludes cash placed with banks of \$614.1 billion and \$556.6 billion, at December 31, 2023 and 2022, respectively, which is predominantly placed with various central banks, primarily Federal Reserve Banks.

(h) Credit exposure is net of risk participations and excludes the benefit of credit derivatives used in credit portfolio management activities held against derivative receivables or loans and liquid securities and other cash collateral held against derivative receivables.

(i) Included credit exposure associated with First Republic consisting of \$102.2 billion in the Consumer, excluding credit card portfolio, and \$90.6 billion in the Wholesale portfolio predominantly in Real Estate, Asset Managers, and Individuals and Individual Entities.

(j) At December 31, 2023 and 2022, included \$94 million and \$350 million of loans in Business Banking under the PPP, respectively. PPP loans are guaranteed by the SBA. Other than in certain limited circumstances, the Firm typically does not recognize charge-offs, classify as nonaccrual nor record an allowance for loan losses on these loans.

(k) Represents lending-related financial instruments.

## Note 5 - Derivative instruments

Derivative contracts derive their value from underlying asset prices, indices, reference rates, other inputs or a combination of these factors and may expose counterparties to risks and rewards of an underlying asset or liability without having to initially invest in, own or exchange the asset or liability. JPMorgan Chase makes markets in derivatives for clients and also uses derivatives to hedge or manage its own risk exposures. Predominantly all of the Firm's derivatives are entered into for marketmaking or risk management purposes.

#### Market-making derivatives

The majority of the Firm's derivatives are entered into for market-making purposes. Clients use derivatives to mitigate or modify interest rate, credit, foreign exchange, equity and commodity risks. The Firm actively manages the risks from its exposure to these derivatives by entering into other derivative contracts or by purchasing or selling other financial instruments that partially or fully offset the exposure from client derivatives.

#### Risk management derivatives

The Firm manages certain market and credit risk exposures using derivative instruments, including derivatives in hedge accounting relationships and other derivatives that are used to manage risks associated with specified assets and liabilities.

The Firm generally uses interest rate derivatives to manage the risk associated with changes in interest rates. Fixed-rate assets and liabilities appreciate or depreciate in market value as interest rates change. Similarly, interest income and expense increase or decrease as a result of variablerate assets and liabilities resetting to current market rates, and as a result of the repayment and subsequent origination or issuance of fixed-rate assets and liabilities at current market rates. Gains and losses on the derivative instruments related to these assets and liabilities are expected to substantially offset this variability.

Foreign currency derivatives are used to manage the foreign exchange risk associated with certain foreign currency-denominated (i.e., non-U.S. dollar) assets and liabilities and forecasted transactions, as well as the Firm's net investments in certain non-U.S. subsidiaries or branches whose functional currencies are not the U.S. dollar. As a result of fluctuations in foreign currencies, the U.S. dollarequivalent values of the foreign currency-denominated assets and liabilities or the forecasted revenues or expenses increase or decrease. Gains or losses on the derivative instruments related to these foreign currency-denominated assets or liabilities, or forecasted transactions, are expected to substantially offset this variability. Commodities derivatives are used to manage the price risk of certain commodities inventories. Gains or losses on these derivative instruments are expected to substantially offset the depreciation or appreciation of the related inventory.

Credit derivatives are used to manage the counterparty credit risk associated with loans and lending-related commitments. Credit derivatives compensate the purchaser when the entity referenced in the contract experiences a credit event, such as bankruptcy or a failure to pay an obligation when due. Credit derivatives primarily consist of CDS. Refer to the Credit derivatives section on pages 214-216 of this Note for a further discussion of credit derivatives.

Refer to the risk management derivatives gains and losses table on page 214 and the hedge accounting gains and losses tables on pages 211-213 of this Note for more information about risk management derivatives.

#### *Derivative counterparties and settlement types*

The Firm enters into OTC derivatives, which are negotiated and settled bilaterally with the derivative counterparty. The Firm also enters into, as principal, certain ETD such as futures and options, and OTC-cleared derivative contracts with CCPs. ETD contracts are generally standardized contracts traded on an exchange and cleared by the CCP, which is the Firm's counterparty from the inception of the transactions. OTC-cleared derivatives are traded on a bilateral basis and then novated to the CCP for clearing.

#### Derivative clearing services

The Firm provides clearing services for clients in which the Firm acts as a clearing member at certain exchanges and clearing houses. The Firm does not reflect the clients' derivative contracts in its Consolidated Financial Statements. Refer to Note 28 for further information on the Firm's clearing services.

#### Accounting for derivatives

All free-standing derivatives that the Firm executes for its own account are required to be recorded on the Consolidated balance sheets at fair value.

As permitted under U.S. GAAP, the Firm nets derivative assets and liabilities, and the related cash collateral receivables and payables, when a legally enforceable master netting agreement exists between the Firm and the derivative counterparty. Refer to Note 1 for further discussion of the offsetting of assets and liabilities. The accounting for changes in value of a derivative depends on whether or not the transaction has been designated and qualifies for hedge accounting. Derivatives that are not designated as hedges are reported and measured at fair value through earnings. The tabular disclosures on pages 207-214 of this Note provide additional information on the amount of, and reporting for, derivative assets, liabilities, gains and losses. Refer to Notes 2 and 3 for a further discussion of derivatives embedded in structured notes.

### Derivatives designated as hedges

The Firm applies hedge accounting to certain derivatives executed for risk management purposes – generally interest rate, foreign exchange and commodity derivatives. However, JPMorgan Chase does not seek to apply hedge accounting to all of the derivatives associated with the Firm's risk management activities. For example, the Firm does not apply hedge accounting to purchased CDS used to manage the credit risk of loans and lending-related commitments, because of the difficulties in qualifying such contracts as hedges. For the same reason, the Firm does not apply hedge accounting to certain interest rate, foreign exchange, and commodity derivatives used for risk management purposes.

To qualify for hedge accounting, a derivative must be highly effective at reducing the risk associated with the exposure being hedged. In addition, for a derivative to be designated as a hedge, the risk management objective and strategy must be documented. Hedge documentation must identify the derivative hedging instrument, the asset or liability or forecasted transaction and type of risk to be hedged, and how the effectiveness of the derivative is assessed prospectively and retrospectively. To assess effectiveness, the Firm uses statistical methods such as regression analysis, nonstatistical methods such as dollar-value comparisons of the change in the fair value of the derivative to the change in the fair value or cash flows of the hedged item, and qualitative comparisons of critical terms and the evaluation of any changes in those terms. The extent to which a derivative has been, and is expected to continue to be, highly effective at offsetting changes in the fair value or cash flows of the hedged item must be assessed and documented at least quarterly. If it is determined that a derivative is not highly effective at hedging the designated exposure, hedge accounting is discontinued.

There are three types of hedge accounting designations: fair value hedges, cash flow hedges and net investment hedges. JPMorgan Chase uses fair value hedges primarily to hedge fixed-rate long-term debt, AFS securities and certain commodities inventories. For qualifying fair value hedges, the changes in the fair value of the derivative, and in the value of the hedged item for the risk being hedged, are recognized in earnings. Certain amounts excluded from the assessment of effectiveness are recorded in OCI and recognized in earnings over the life of the derivative. If the hedge relationship is terminated, then the adjustment to the hedged item continues to be reported as part of the basis of the hedged item and, for interest-bearing financial instruments, is amortized to earnings as a yield adjustment. Derivative amounts affecting earnings are recognized consistent with the classification of the hedged item primarily net interest income and principal transactions revenue.

Effective January 1, 2023, the Firm adopted the new portfolio layer method hedge accounting guidance which expanded the ability to hedge a portfolio of fixed-rate assets to allow more types of assets to be included in the portfolio, and to allow more of the portfolio to be hedged.

The Firm employs the Portfolio Layer Method to manage the interest rate risk of portfolios of fixed-rate assets. Throughout the life of the open hedge, basis adjustments are maintained at the portfolio level and are only allocated to individual assets under certain circumstances. These include instances where the portfolio amount falls below the hedged layer amounts, or in cases of voluntary dedesignation.

JPMorgan Chase uses cash flow hedges primarily to hedge the exposure to variability in forecasted cash flows from floating-rate assets and liabilities and foreign currencydenominated revenue and expense. For qualifying cash flow hedges, changes in the fair value of the derivative are recorded in OCI and recognized in earnings as the hedged item affects earnings. Derivative amounts affecting earnings are recognized consistent with the classification of the hedged item - primarily noninterest revenue, net interest income and compensation expense. If the hedge relationship is terminated, then the change in value of the derivative recorded in AOCI is recognized in earnings when the cash flows that were hedged affect earnings. For hedge relationships that are discontinued because a forecasted transaction is expected to not occur according to the original hedge forecast, any related derivative values recorded in AOCI are immediately recognized in earnings.

JPMorgan Chase uses net investment hedges to protect the value of the Firm's net investments in certain non-U.S. subsidiaries or branches whose functional currencies are not the U.S. dollar. For qualifying net investment hedges, changes in the fair value of the derivatives due to changes in spot foreign exchange rates are recorded in OCI as translation adjustments. Amounts excluded from the assessment of effectiveness are recorded directly in earnings. The following table outlines the Firm's primary uses of derivatives and the related hedge accounting designation or disclosure category.

Type of Derivative	Use of Derivative	Designation and disclosure	Affected segment or unit	Page reference
Manage specifically ider	tified risk exposures in qualifying hedge accounting relationships:			
<ul> <li>Interest rate</li> </ul>	Hedge fixed rate assets and liabilities	Fair value hedge	Corporate	211-212
<ul> <li>Interest rate</li> </ul>	Hedge floating-rate assets and liabilities	Cash flow hedge	Corporate	213
<ul> <li>Foreign exchange</li> </ul>	Hedge foreign currency-denominated assets and liabilities	Fair value hedge	Corporate	211-212
• Foreign exchange	Hedge foreign currency-denominated forecasted revenue and expense	Cash flow hedge	Corporate	213
• Foreign exchange	Hedge the value of the Firm's investments in non-U.S. dollar functional currency entities	Net investment hedge	Corporate	213
Commodity	Hedge commodity inventory	Fair value hedge	CIB, AWM	211-212
Manage specifically ider	tified risk exposures not designated in qualifying hedge accounting rela	itionships:		
Interest rate	Manage the risk associated with mortgage commitments, warehouse loans and MSRs	Specified risk management	CCB	214
• Credit	Manage the credit risk associated with wholesale lending exposures	Specified risk management	CIB, AWM	214
<ul> <li>Interest rate and foreign exchange</li> </ul>	Manage the risk associated with certain other specified assets and liabilities	Specified risk management	Corporate, CIB	214
Market-making derivativ	ves and other activities:			
• Various	Market-making and related risk management	Market-making and other	CIB	214
• Various	Other derivatives	Market-making and other	CIB, AWM, Corporate	214

Notional amount of derivative contracts

The following table summarizes the notional amount of free-standing derivative contracts outstanding as of December 31, 2023 and 2022.

	 Notional a	amou	nts <sup>(b)</sup>
December 31, (in billions)	2023		2022
Interest rate contracts			
Swaps	\$ 23,251	\$	24,491
Futures and forwards	2,690		2,636
Written options	3,370		3,047
Purchased options	3,362		2,992
Total interest rate contracts	32,673		33,166
Credit derivatives <sup>(a)</sup>	1,045		1,132
Foreign exchange contracts			
Cross-currency swaps	4,721		4,196
Spot, futures and forwards	6,957		7,017
Written options	830		775
Purchased options	798		759
Total foreign exchange contracts	13,306		12,747
Equity contracts			
Swaps	639		618
Futures and forwards	157		110
Written options	778		636
Purchased options	698		580
Total equity contracts	2,272		1,944
Commodity contracts			
Swaps	115		136
Spot, futures and forwards	157		136
Written options	130		117
Purchased options	115		98
Total commodity contracts	 517		487
Total derivative notional amounts	\$ 49,813	\$	49,476

(a) Refer to the Credit derivatives discussion on pages 214-216 for more information on volumes and types of credit derivative contracts.

(b) Represents the sum of gross long and gross short third-party notional derivative contracts.

While the notional amounts disclosed above give an indication of the volume of the Firm's derivatives activity, the notional amounts significantly exceed, in the Firm's view, the possible losses that could arise from such transactions. For most derivative contracts, the notional amount is not exchanged; it is simply a reference amount used to calculate payments.

## Impact of derivatives on the Consolidated balance sheets

The following table summarizes information on derivative receivables and payables (before and after netting adjustments) that are reflected on the Firm's Consolidated balance sheets as of December 31, 2023 and 2022, by accounting designation (e.g., whether the derivatives were designated in qualifying hedge accounting relationships or not) and contract type.

Free standing	daniurativa	"	and in a	$h = h = a^{(a)}$
Free-standing	uerivalive	receivables	dIIU Pa	vables

	 Gross	deriv	ative recei	vabl	es			 Gros	_					
December 31, 2023 (in millions)	Not lesignated as hedges		signated hedges		Total lerivative eceivables	Net derivative receivables <sup>(b)</sup>		Not designated as hedges		esignated s hedges	Total derivative payables		d pa	Net erivative ayables <sup>(b)</sup>
Trading assets and liabilities														
Interest rate	\$ 250,689	\$	2	\$	250,691	\$	26,324	\$ 240,482	\$	_	\$	240,482	\$	11,896
Credit	9,654		-		9,654		551	12,038		_		12,038		1,089
Foreign exchange	205,010		765		205,775		18,019	210,623		1,640		212,263		12,620
Equity	57,689		-		57,689		4,928	65,811		_		65,811		9,368
Commodity	15,228		211		15,439		5,042	16,286		92		16,378		5,874
Total fair value of trading assets and liabilities	\$ 538,270	\$	978	\$	539,248	\$	54,864	\$ 545,240	\$	1,732	\$	546,972	\$	40,847

	 Gross derivative receivables					Gross derivative payables							_		
December 31, 2022 (in millions)	Not lesignated as hedges	Total Designated derivative as hedges receivables		d rec	Net lerivative ceivables <sup>(b)</sup>		Not designated as hedges		esignated s hedges	Total derivative payables			Net lerivative ayables <sup>(b)</sup>		
Trading assets and liabilities															
Interest rate	\$ 300,411	\$	4	\$	300,415	\$	28,419	\$	290,291	\$	-	\$	290,291	\$	15,970
Credit	10,329		-		10,329		1,090		9,971		_		9,971		754
Foreign exchange	239,946		1,633		241,579		23,365		248,911		2,610		251,521		18,856
Equity	61,913		-		61,913		9,139		62,461		_		62,461		8,804
Commodity	23,652		1,705		25,357		8,867		20,758		2,511		23,269		6,757
Total fair value of trading assets and liabilities	\$ 636,251	\$	3,342	\$	639,593	\$	70,880	\$	632,392	\$	5,121	\$	637,513	\$	51,141

(a) Balances exclude structured notes for which the fair value option has been elected. Refer to Note 3 for further information.

(b) As permitted under U.S. GAAP, the Firm has elected to net derivative receivables and derivative payables and the related cash collateral receivables and payables when a legally enforceable master netting agreement exists.

### **Derivatives netting**

The following tables present, as of December 31, 2023 and 2022, gross and net derivative receivables and payables by contract and settlement type. Derivative receivables and payables, as well as the related cash collateral from the same counterparty, have been netted on the Consolidated balance sheets where the Firm has obtained an appropriate legal opinion with respect to the master netting agreement. Where such a legal opinion has not been either sought or obtained, amounts are not eligible for netting on the Consolidated balance sheets, and those derivative receivables and payables are shown separately in the tables below.

In addition to the cash collateral received and transferred that is presented on a net basis with derivative receivables and payables, the Firm receives and transfers additional collateral (financial instruments and cash). These amounts mitigate counterparty credit risk associated with the Firm's derivative instruments, but are not eligible for net presentation:

- collateral that consists of liquid securities and other cash collateral held at third-party custodians, which are shown separately as "Collateral not nettable on the Consolidated balance sheets" in the tables below, up to the fair value exposure amount. For the purpose of this disclosure, the definition of liquid securities is consistent with the definition of high quality liquid assets as defined in the LCR rule;
- the amount of collateral held or transferred that exceeds the fair value exposure at the individual counterparty level, as of the date presented, which is excluded from the tables below; and
- collateral held or transferred that relates to derivative receivables or payables where an appropriate legal opinion has not been either sought or obtained with respect to the master netting agreement, which is excluded from the tables below.

	2023						2022		
December 31. (in millions)	Gross derivative receivables	Amounts netted on the Consolidated balance sheets	Ne deriva receiv	ative	de	Gross erivative ceivables	Amounts net on the Consolidate balance shee	d	Net derivative receivables
U.S. GAAP nettable derivative receivables	receivables	bulance sheets	recent	abies		entables	bulunce shee	.15	receivables
Interest rate contracts:									
OTC	\$ 176.901	\$ (152,703)	\$ 24	4,198	\$	203.922	\$ (178,261)	\$	25.661
OTC-cleared	71,419	(71,275)		144		93,800	(93,424)		376
Exchange-traded <sup>(a)</sup>	402	(389)		13		559	(311)		248
Total interest rate contracts	248,722	(224,367)	24	4,355		298,281	(271,996)		26,285
Credit contracts:									
OTC	7,637	(7,226)		411		8,474	(7,535)		939
OTC-cleared	1,904	(1,877)		27		1,746	(1,704)		42
Total credit contracts	9,541	(9,103)		438		10,220	(9,239)		981
Foreign exchange contracts:									
OTC	203,624	(187,295)	16	6,329		237,941	(216,796)		21,145
OTC-cleared	469	(459)		10		1,461	(1,417)		44
Exchange-traded <sup>(a)</sup>	6	(2)		4		15	(1)		14
Total foreign exchange contracts	204,099	(187,756)	16	6,343		239,417	(218,214)		21,203
Equity contracts:									
OTC	25,001	(23,677)	1	1,324		30,323	(25,665)		4,658
Exchange-traded <sup>(a)</sup>	30,462	(29,084)	1	1,378		28,467	(27,109)		1,358
Total equity contracts	55,463	(52,761)	2	2,702		58,790	(52,774)		6,016
Commodity contracts:									
OTC	8,049	(5,084)	2	2,965		14,430	(7,633)		6,797
OTC-cleared	133	(123)		10		120	(112)		8
Exchange-traded <sup>(a)</sup>	5,214	(5,190)		24		9,103	(8,745)		358
Total commodity contracts	13,396	(10,397)	2	2,999		23,653	(16,490)		7,163
Derivative receivables with appropriate legal opinion	531,221	(484,384)	46	6,837	(d)	630,361	(568,713)		61,648 <sup>(d)</sup>
Derivative receivables where an appropriate legal opinion has not been either sought or obtained	8,027		8	8,027		9,232			9,232
Total derivative receivables recognized on the Consolidated balance sheets	\$ 539,248		\$ 54	4,864	\$	639,593		\$	70,880
Collateral not nettable on the Consolidated balance sheets $^{\rm (b)(c)}$			(22	2,461)					(23,014)
Net amounts			\$ 32	2,403				\$	47,866

		2023			2022					
December 31. (in millions)	Gross derivative payables	Amounts netted on the Consolidated balance sheets	۱ deri	Vet vative vables	Gross derivative pavables	Amounts netted on the Consolidated balance sheets		Net derivative payables		
U.S. GAAP nettable derivative payables	μαγαυτες	balance sheets	μαγ	ables	μαγαυτες	balance sheets		μαγαυτες		
Interest rate contracts:										
OTC	\$ 161.901	\$ (152,467)	\$	9,434	\$ 190,108	\$ (176,890)	\$	13,218		
OTC-cleared	76,007	(75,729)	Ψ	278	97.417	(97,126)	Ψ	291		
Exchange-traded <sup>(a)</sup>	436	(390)		46	327	(305)		22		
Total interest rate contracts	238.344	(228,586)		9.758	287.852	(274,321)		13,531		
Credit contracts:		(,		- ,		()				
OTC	10,332	(9,313)		1,019	8,054	(7,572)		482		
OTC-cleared	1,639	(1,636)		3	1,674	(1,645)		29		
Total credit contracts	11,971	(10,949)		1,022	9,728	(9,217)		511		
Foreign exchange contracts:										
OTC	209,386	(199,173)	1	10,213	246,457	(231,248)		15,209		
OTC-cleared	552	(470)		82	1,488	(1,417)		71		
Exchange-traded <sup>(a)</sup>	6	_		6	20	_		20		
Total foreign exchange contracts	209,944	(199,643)	1	10,301	247,965	(232,665)		15,300		
Equity contracts:										
OTC	29,999	(27,360)		2,639	29,833	(26,554)		3,279		
Exchange-traded <sup>(a)</sup>	33,137	(29,083)		4,054	28,291	(27,103)		1,188		
Total equity contracts	63,136	(56,443)		6,693	58,124	(53,657)		4,467		
Commodity contracts:										
OTC	8,788	(5,192)		3,596	11,954	(7,642)		4,312		
OTC-cleared	120	(120)		-	112	(112)		-		
Exchange-traded <sup>(a)</sup>	5,376	(5,192)		184	9,021	(8,758)		263		
Total commodity contracts	14,284	(10,504)		3,780	21,087	(16,512)		4,575		
Derivative payables with appropriate legal opinion	537,679	(506,125)	3	31,554 <sup>(d</sup>	624,756	(586,372)		38,384 <sup>(d)</sup>		
Derivative payables where an appropriate legal opinion has not been either sought or obtained	9,293			9,293	12,757			12,757		
Total derivative payables recognized on the Consolidated balance sheets	\$ 546,972		\$ <u>^</u>	40,847	\$ 637,513		\$	51,141		
Collateral not nettable on the Consolidated balance sheets $^{(\mathrm{b})(\mathrm{c})}$				(4,547)				(3,318)		
Net amounts			\$ 3	36,300			\$	47,823		

(a) Exchange-traded derivative balances that relate to futures contracts are settled daily.

(b) Includes liquid securities and other cash collateral held at third-party custodians related to derivative instruments where an appropriate legal opinion has been obtained. For some counterparties, the collateral amounts of financial instruments may exceed the derivative receivables and derivative payables balances. Where this is the case, the total amount reported is limited to the net derivative receivables and net derivative payables balances with that counterparty.

(c) Derivative collateral relates only to OTC and OTC-cleared derivative instruments.

(d) Net derivatives receivable included cash collateral netted of \$48.3 billion and \$51.5 billion at December 31, 2023 and 2022, respectively. Net derivatives payable included cash collateral netted of \$70.0 billion and \$69.2 billion at December 31, 2023 and 2022, respectively. Derivative cash collateral relates to OTC and OTC-cleared derivative instruments.

## Liquidity risk and credit-related contingent features

In addition to the specific market risks introduced by each derivative contract type, derivatives expose JPMorgan Chase to credit risk – the risk that derivative counterparties may fail to meet their payment obligations under the derivative contracts and the collateral, if any, held by the Firm proves to be of insufficient value to cover the payment obligation. It is the policy of JPMorgan Chase to actively pursue, where possible, the use of legally enforceable master netting arrangements and collateral agreements to mitigate derivative counterparty credit risk inherent in derivative receivables.

While derivative receivables expose the Firm to credit risk, derivative payables expose the Firm to liquidity risk, as the derivative contracts typically require the Firm to post cash or securities collateral with counterparties as the fair value of the contracts moves in the counterparties' favor or upon specified downgrades in the Firm's and its subsidiaries' respective credit ratings. Certain derivative contracts also provide for termination of the contract, generally upon a downgrade of either the Firm or the counterparty, at the fair value of the derivative contracts. The following table shows the aggregate fair value of net derivative payables related to OTC and OTC-cleared derivatives that contain contingent collateral or termination features that may be triggered upon a ratings downgrade, and the associated collateral the Firm has posted in the normal course of business, at December 31, 2023 and 2022.

#### OTC and OTC-cleared derivative payables containing downgrade triggers

(in millions)	December 31, 2023	December 31, 2022
Aggregate fair value of net derivative payables	\$ 14,655	\$ 16,023
Collateral posted	14,673	15,505

The following table shows the impact of a single-notch and two-notch downgrade of the long-term issuer ratings of JPMorgan Chase & Co. and its subsidiaries, predominantly JPMorgan Chase Bank, N.A., at December 31, 2023 and 2022, related to OTC and OTC-cleared derivative contracts with contingent collateral or termination features that may be triggered upon a ratings downgrade. Derivatives contracts generally require additional collateral to be posted or terminations to be triggered when the predefined rating threshold is breached. A downgrade by a single rating agency that does not result in a rating lower than a preexisting corresponding rating provided by another major rating agency will generally not result in additional collateral (except in certain instances in which additional initial margin may be required upon a ratings downgrade), nor in termination payment requirements. The liquidity impact in the table is calculated based upon a downgrade below the lowest current rating of the rating agencies referred to in the derivative contract.

## Liquidity impact of downgrade triggers on OTC and OTC-cleared derivatives

	December 31, 2023				December			, 2022
(in millions)		ingle-notch downgrade		Two-notch downgrade		Single-notch downgrade		Two-notch downgrade
Amount of additional collateral to be posted upon downgrade <sup>(a)</sup>	\$	75	\$	1,153	\$	128	\$	1,293
Amount required to settle contracts with termination triggers upon downgrade <sup>(b)</sup>		93		592		88		925

(a) Includes the additional collateral to be posted for initial margin.

(b) Amounts represent fair values of derivative payables, and do not reflect collateral posted.

#### Derivatives executed in contemplation of a sale of the underlying financial asset

In certain instances the Firm enters into transactions in which it transfers financial assets but maintains the economic exposure to the transferred assets by entering into a derivative with the same counterparty in contemplation of the initial transfer. The Firm generally accounts for such transfers as collateralized financing transactions as described in Note 11, but in limited circumstances they may qualify to be accounted for as a sale and a derivative under U.S. GAAP. The amount of such transfers accounted for as a sale where the associated derivative was outstanding was not material at both December 31, 2023 and 2022.

#### Impact of derivatives on the Consolidated statements of income

The following tables provide information related to gains and losses recorded on derivatives based on their hedge accounting designation or purpose.

#### Fair value hedge gains and losses

The following tables present derivative instruments, by contract type, used in fair value hedge accounting relationships, as well as pre-tax gains/(losses) recorded on such derivatives and the related hedged items for the years ended December 31, 2023, 2022 and 2021, respectively. The Firm includes gains/(losses) on the hedging derivative in the same line item in the Consolidated statements of income as the related hedged item.

		Gains/(lo	osses)	) recorded in i	ncome		Income staten excluded co	OCI impact	
Year ended December 31, 2023 (in millions)	Der	ivatives	Нес	lged items	Income statement impact	,	Amortization approach	Changes in fair value	Derivatives - Gains/(losses) ecorded in OCI <sup>(f)</sup>
Contract type									
Interest rate <sup>(a)(b)</sup>	\$	1,554	\$	(1,248) \$	306	\$	_	\$ 157	\$ _
Foreign exchange <sup>(c)</sup>		722		(483)	239		(601)	239	(134)
Commodity <sup>(d)</sup>		1,227		(706)	521		-	525	-
Total	\$	3,503	\$	(2,437) \$	1,066	\$	(601)	\$ 921	\$ (134)

		Gains/(losses) recorded in income					Income staten excluded co		OCI impact		
Year ended December 31, 2022 (in millions)	D	erivatives	Hedged items		Income statement impact		Amortization approach	Chai	nges in fair value	G	Derivatives - Gains/(losses) corded in OCI <sup>(f)</sup>
Contract type											
Interest rate <sup>(a)(b)</sup>	\$	(14,352)	\$ 14,047	\$	(305)	\$	_	\$	(262)	\$	-
Foreign exchange <sup>(c)</sup>		(1,317)	1,423		106		(528)		106		130
Commodity <sup>(d)</sup>		106	(70)		36		-		48		_
Total	\$	(15,563)	\$ 15,400	\$	(163)	\$	(528)	\$	(108)	\$	130

		Gains/(losses) recorded in income					Income statement impact of excluded components <sup>(e)</sup>					OCI impact	
Year ended December 31, 2021 (in millions)	De	rivatives	Hed	ged items		Income statement impact	ļ	Amortization approach	Ch	anges in fair value	(	Derivatives - Gains/(losses) corded in OCI <sup>(f)</sup>	
Contract type													
Interest rate <sup>(a)(b)</sup>	\$	(4,323)	\$	3,765	\$	(558)	\$	-	\$	(439)	\$	-	
Foreign exchange <sup>(c)</sup>		(1,317)		1,349		32		(286)		32		(26)	
Commodity <sup>(d)</sup>		(9,609)		9,710		101		-		72		-	
Total	\$	(15,249)	\$	14,824	\$	(425)	\$	(286)	\$	(335)	\$	(26)	

(a) Primarily consists of hedges of the benchmark (e.g., Secured Overnight Financing Rate ("SOFR")) interest rate risk of fixed-rate long-term debt and AFS securities. Gains and losses were recorded in net interest income.

(b) Includes the amortization of income/expense associated with the inception hedge accounting adjustment applied to the hedged item. Excludes the accrual of interest on interest rate swaps and the related hedged items.

(c) Primarily consists of hedges of the foreign currency risk of long-term debt and AFS securities for changes in spot foreign currency rates. Gains and losses related to the derivatives and the hedged items due to changes in foreign currency rates and the income statement impact of excluded components were recorded primarily in principal transactions revenue and net interest income.

(d) Consists of overall fair value hedges of physical commodities inventories that are generally carried at the lower of cost or net realizable value (net realizable value approximates fair value). Gains and losses were recorded in principal transactions revenue.

(e) The assessment of hedge effectiveness excludes certain components of the changes in fair values of the derivatives and hedged items such as forward points on foreign exchange forward contracts, time values and cross-currency basis spreads. Excluded components may impact earnings either through amortization of the initial amount over the life of the derivative or through fair value changes recognized in the current period.

(f) Represents the change in value of amounts excluded from the assessment of effectiveness under the amortization approach, predominantly crosscurrency basis spreads. The amount excluded at inception of the hedge is recognized in earnings over the life of the derivative.

As of December 31, 2023 and 2022, the following amounts were recorded on the Consolidated balance sheets related to certain cumulative fair value hedge basis adjustments that are expected to reverse through the income statement in future periods as an adjustment to yield.

	Car	Cumulative amount of fair value hedging a included in the carrying amount						
December 31, 2023 (in millions)	of	the hedged items <sup>(a)(b)</sup>	_	Active hedging relationships <sup>(d)</sup>	Discontinued hee relationships <sup>(d</sup>	Total		
Assets								
Investment securities - AFS	\$	151,752	(c) 💡	549	\$ (2	,010) \$	(1,461)	
Liabilities								
Long-term debt	\$	195,455	\$	5 (2,042)	\$ (9	,727) \$	(11,769)	

	C	arrying amount		Cumulative amount of fair value hedging adjustments included in the carrying amount of hedged items:						
December 31, 2022 (in millions)		of the hedged items <sup>(a)(b)</sup>		Active hedging relationships <sup>(d)</sup>	Discontinued hedging relationships <sup>(d)(e)</sup>	Total				
Assets										
Investment securities - AFS	\$	84,073	<sup>(c)</sup> \$	(4,149)	\$ (1,542) \$	(5,691)				
Liabilities										
Long-term debt	\$	175,257	\$	(11,879)	\$ (3,313) \$	(15,192)				

(a) Excludes physical commodities with a carrying value of \$5.6 billion and \$26.0 billion at December 31, 2023 and 2022, respectively, to which the Firm applies fair value hedge accounting. As a result of the application of hedge accounting, these inventories are carried at fair value, thus recognizing unrealized gains and losses in current periods. Since the Firm exits these positions at fair value, there is no incremental impact to net income in future periods.

(b) Excludes hedged items where only foreign currency risk is the designated hedged risk, as basis adjustments related to foreign currency hedges will not reverse through the income statement in future periods. At December 31, 2023 and 2022, the carrying amount excluded for AFS securities is \$19.3 billion and \$20.3 billion, respectively, and for long-term debt is zero and \$221 million, respectively.

(c) Carrying amount represents the amortized cost, net of allowance if applicable. Effective January 1, 2023, the Firm adopted the portfolio layer method hedge accounting guidance. At December 31, 2023, the amortized cost of the portfolio layer method closed portfolios was \$83.9 billion, of which \$68.0 billion was designated as hedged. The amount designated as hedged is the sum of the notional amounts of all outstanding layers in each portfolio, which includes both spot starting and forward starting layers. The cumulative amount of basis adjustments was \$(165) million, which is comprised of \$73 million and \$(238) million for active and discontinued hedging relationships, respectively. Refer to Note 1 and Note 10 for additional information.

(d) Positive (negative) amounts related to assets represent cumulative fair value hedge basis adjustments that will reduce (increase) net interest income in future periods. Positive (negative) amounts related to liabilities represent cumulative fair value hedge basis adjustments that will increase (reduce) net interest income in future periods.

(e) Represents basis adjustments existing on the balance sheet date associated with hedged items that have been de-designated from qualifying fair value hedging relationships.

#### Cash flow hedge gains and losses

The following tables present derivative instruments, by contract type, used in cash flow hedge accounting relationships, and the pre-tax gains/(losses) recorded on such derivatives, for the years ended December 31, 2023, 2022 and 2021, respectively. The Firm includes the gains/(losses) on the hedging derivative in the same line item in the Consolidated statements of income as the change in cash flows on the related hedged item.

	Derivative	es gains/(losses) r	ecorded in in	come and other co	omprehensiv	e income/(loss	
Year ended December 31, 2023 (in millions)		s reclassified OCI to income		nts recorded in OCI	Total change in OCI for period		
Contract type							
Interest rate <sup>(a)</sup>	\$	(1,839)	\$	274	\$	2,113	
Foreign exchange <sup>(b)</sup>		64		209		145	
Total	\$	(1,775)	\$	483	\$	2,258	
Year ended December 31, 2022 (in millions)	Amount	s reclassified OCI to income	Amoui	ts recorded in OCI	comprehensive income/(lo Total change in OCI for period		
Contract type							
					4	((	
	\$	(153)	\$	(7,131)	\$	(6,978)	
Interest rate <sup>(a)</sup> Foreign exchange <sup>(b)</sup>	\$	(153) (267)	\$	(7,131) (342)	\$	(6,978) (75)	

	Derivative	Derivatives gains/(losses) recorded in income and other comprehensive income/(loss)									
Year ended December 31, 2021 (in millions)		s reclassified OCI to income	Amounts recorded in OCI			al change I for period					
Contract type											
Interest rate <sup>(a)</sup>	\$	1,032	\$	(2,370)	\$	(3,402)					
Foreign exchange <sup>(b)</sup>		190		67		(123)					
Total	\$	1,222	\$	(2,303)	\$	(3,525)					

(a) Primarily consists of hedges of SOFR-indexed floating-rate assets. Gains and losses were recorded in net interest income.

(b) Primarily consists of hedges of the foreign currency risk of non-U.S. dollar-denominated revenue and expense. The income statement classification of gains and losses follows the hedged item - primarily noninterest revenue and compensation expense.

The Firm did not experience any forecasted transactions that failed to occur for the years ended 2023, 2022 and 2021.

Over the next 12 months, the Firm expects that approximately \$(1.6) billion (after-tax) of net losses recorded in AOCI at December 31, 2023, related to cash flow hedges will be recognized in income. For cash flow hedges that have been terminated, the maximum length of time over which the derivative results recorded in AOCI will be recognized in earnings is approximately six years, corresponding to the timing of the originally hedged forecasted cash flows. For open cash flow hedges, the maximum length of time over which forecasted transactions are hedged is approximately seven years. The Firm's longer-dated forecasted transactions relate to core lending and borrowing activities.

#### Net investment hedge gains and losses

The following table presents hedging instruments, by contract type, that were used in net investment hedge accounting relationships, and the pre-tax gains/(losses) recorded on such instruments for the years ended December 31, 2023, 2022 and 2021.

	20	2023		22	2021	
Year ended December 31, (in millions)	Amounts recorded in income <sup>(a)(b)</sup>	Amounts recorded in OCI	Amounts recorded in income <sup>(a)(b)</sup>	Amounts recorded in OCI	Amounts recorded in income <sup>(a)(b)</sup>	Amounts recorded in OCI
Foreign exchange derivatives	\$384	\$(1,732)	\$(123)	\$3,591	\$(228)	\$2,452

(a) Certain components of hedging derivatives are permitted to be excluded from the assessment of hedge effectiveness, such as forward points on foreign exchange forward contracts. The Firm elects to record changes in fair value of these amounts directly in other income.

(b) Excludes amounts reclassified from AOCI to income on the sale or liquidation of hedged entities. During the year ended December 31, 2023, the Firm reclassified a net pre-tax loss of \$(35) million to other revenue including the impact of the acquisition of CIFM. The Firm reclassified net pre-tax gains of \$38 million to other income/expense related to the liquidation of certain legal entities during the year ended December 31, 2022. The amount reclassified for the year ended December 31, 2021 was not material. Refer to Note 24 for further information.

## Gains and losses on derivatives used for specified risk management purposes

The following table presents pre-tax gains/(losses) recorded on a limited number of derivatives, not designated in hedge accounting relationships, that are used to manage risks associated with certain specified assets and liabilities, including certain risks arising from mortgage commitments, warehouse loans, MSRs, wholesale lending exposures, and foreign currency denominated assets and liabilities.

	Derivatives gains/(losses) recorded in income						
Year ended December 31, (in millions)		2023		2022		2021	
Contract type							
Interest rate <sup>(a)</sup>	\$	(135)	\$	(827)	\$	1,078	
Credit <sup>(b)</sup>		(441)		51		(94)	
Foreign exchange <sup>(c)</sup>		(2)		(48)		94	
Total	\$	(578)	\$	(824)	\$	1,078	

(a) Primarily represents interest rate derivatives used to hedge the interest rate risk inherent in mortgage commitments, warehouse loans and MSRs, as well as written commitments to originate warehouse loans. Gains and losses were recorded predominantly in mortgage fees and related income.

- (b) Relates to credit derivatives used to mitigate credit risk associated with lending exposures in the Firm's wholesale businesses. These derivatives do not include credit derivatives used to mitigate counterparty credit risk arising from derivative receivables, which is included in gains and losses on derivatives related to market-making activities and other derivatives. Gains and losses were recorded in principal transactions revenue.
- (c) Primarily relates to derivatives used to mitigate foreign exchange risk of specified foreign currency-denominated assets and liabilities. Gains and losses were recorded in principal transactions revenue.

## Gains and losses on derivatives related to market-making activities and other derivatives

The Firm makes markets in derivatives in order to meet the needs of customers and uses derivatives to manage certain risks associated with net open risk positions from its market-making activities, including the counterparty credit risk arising from derivative receivables. All derivatives not included in the hedge accounting or specified risk management categories above are included in this category. Gains and losses on these derivatives are primarily recorded in principal transactions revenue. Refer to Note 6 for information on principal transactions revenue.

## **Credit derivatives**

Credit derivatives are financial instruments whose value is derived from the credit risk associated with the debt of a third-party issuer (the reference entity) and which allow one party (the protection purchaser) to transfer that risk to another party (the protection seller). Credit derivatives expose the protection purchaser to the creditworthiness of the protection seller, as the protection seller is required to make payments under the contract when the reference entity experiences a credit event, such as a bankruptcy, a failure to pay its obligation or a restructuring. The seller of credit protection receives a premium for providing protection but has the risk that the underlying instrument referenced in the contract will be subject to a credit event.

The Firm is both a purchaser and seller of protection in the credit derivatives market and uses these derivatives for two primary purposes. First, in its capacity as a market-maker, the Firm actively manages a portfolio of credit derivatives by purchasing and selling credit protection, predominantly on corporate debt obligations, to meet the needs of customers. Second, as an end-user, the Firm uses credit derivatives to manage credit risk associated with lending exposures (loans and unfunded commitments) in its wholesale and consumer businesses and derivatives counterparty exposures in its wholesale businesses, and to manage the credit risk arising from certain financial instruments in the Firm's market-making businesses. Following is a summary of various types of credit derivatives.

## Credit default swaps

Credit derivatives may reference the credit of either a single reference entity ("single-name"), broad-based index or portfolio. The Firm purchases and sells protection on both single- name and index-reference obligations. Single-name CDS and index CDS contracts are either OTC or OTC-cleared derivative contracts. Single-name CDS are used to manage the default risk of a single reference entity, while index CDS contracts are used to manage the credit risk associated with the broader credit markets or credit market segments. Like the S&P 500 and other market indices, a CDS index consists of a portfolio of CDS across many reference entities. New series of CDS indices are periodically established with a new underlying portfolio of reference entities to reflect changes in the credit markets. If one of the reference entities in the index experiences a credit event, then the reference entity that defaulted is removed from the index. CDS can also be referenced against specific portfolios of reference names or against customized exposure levels: for example, to provide protection against the first \$1 million of realized credit losses in a \$10 million portfolio of exposure. Such structures are commonly known as tranche CDS.

For both single-name CDS contracts and index CDS contracts, upon the occurrence of a credit event, under the terms of a CDS contract neither party to the CDS contract has recourse to the reference entity. The protection purchaser has recourse to the protection seller for the difference between the face value of the CDS contract and the fair value of the reference obligation at settlement of the credit derivative contract, also known as the recovery value. The protection purchaser does not need to hold the debt instrument of the underlying reference entity in order to receive amounts due under the CDS contract when a credit event occurs.

## Credit-related notes

A credit-related note is a funded derivative with a credit risk component where the issuer of the credit-related note purchases from the note investor credit protection on a reference entity or an index. Under the contract, the investor pays the issuer the par value of the note at the inception of the transaction, and in return, the issuer makes periodic payments to the investor, based on the credit risk of the referenced entity. The issuer also repays the investor the par value of the note at maturity unless the reference entity (or one of the entities that makes up a reference index) experiences a specified credit event. If a credit event occurs, the issuer is not obligated to repay the par value of the note, but rather, the issuer pays the investor the difference between the par value of the note and the fair value of the defaulted reference obligation at the time of settlement. Neither party to the credit-related note has recourse to the defaulting reference entity.

The following tables present a summary of the notional amounts of credit derivatives and credit-related notes the Firm sold and purchased as of December 31, 2023 and 2022. Upon a credit event, the Firm as a seller of protection would typically pay out a percentage of the full notional amount of net protection sold, as the amount actually required to be paid on the contracts takes into account the recovery value of the reference obligation at the time of settlement. The Firm manages the credit risk on contracts to sell protection by purchasing protection with identical or similar underlying reference entities. Other purchased protection referenced in the following tables includes credit derivatives bought on related, but not identical, reference positions (including indices, portfolio coverage and other reference points) as well as protection purchased by CIB through credit-related notes. Other purchased protection also includes credit protection against certain loans in the retained lending portfolio through the issuance of credit derivatives and credit-related notes.

The Firm does not use notional amounts of credit derivatives as the primary measure of risk management for such derivatives, because the notional amount does not take into account the probability of the occurrence of a credit event, the recovery value of the reference obligation, or related cash instruments and economic hedges, each of which reduces, in the Firm's view, the risks associated with such derivatives.

Total credit derivatives and credit-related notes

			Ma	aximum payout/	'Notior	nal amount		
December 31, 2023 (in millions)	Pr	Protection sold		Protection purchased with identical underlyings <sup>(c)</sup>		rprotection (sold)/ Irchased <sup>(d)</sup>	) Other protec purchased	
Credit derivatives								
Credit default swaps	\$	(450,172)	\$	473,823	\$	23,651	\$	7,517
Other credit derivatives <sup>(a)</sup>		(38,846)		45,416		6,570		29,206
Total credit derivatives		(489,018)		519,239		30,221		36,723
Credit-related notes <sup>(b)</sup>		-		-		-		9,788
Total	\$	(489,018)	\$	519,239	\$	30,221	\$	46,511

		Maximum payout/Notional amount							
December 31, 2022 (in millions)	Pro	tection sold	wi	tion purchased th identical derlyings <sup>(c)</sup>		protection (sold)/ rchased <sup>(d)</sup>		r protection rchased <sup>(e)</sup>	
Credit derivatives									
Credit default swaps	\$	(495,557)	\$	509,846	\$	14,289	\$	2,917	
Other credit derivatives <sup>(a)</sup>		(47,165)		65,029		17,864		11,746	
Total credit derivatives		(542,722)		574,875		32,153		14,663	
Credit-related notes <sup>(b)</sup>		-		_		-		7,863	
Total	\$	(542,722)	\$	574,875	\$	32,153	\$	22,526	

(a) Other credit derivatives predominantly consist of credit swap options and total return swaps.

(b) Predominantly represents Other protection purchased by CIB.

(c) Represents the total notional amount of protection purchased where the underlying reference instrument is identical to the reference instrument on protection sold; the notional amount of protection purchased for each individual identical underlying reference instrument may be greater or lower than the notional amount of protection sold.

(d) Does not take into account the fair value of the reference obligation at the time of settlement, which would generally reduce the amount the seller of protection pays to the buyer of protection in determining settlement value.

(e) Represents protection purchased by the Firm on referenced instruments (single-name, portfolio or index) where the Firm has not sold any protection on the identical reference instrument.

The following tables summarize the notional amounts by the ratings, maturity profile, and total fair value, of credit derivatives as of December 31, 2023 and 2022, where JPMorgan Chase is the seller of protection. The maturity profile is based on the remaining contractual maturity of the credit derivative contracts. The ratings profile is based on the rating of the reference entity on which the credit derivative contract is based. The ratings and maturity profile of credit derivatives where JPMorgan Chase is the purchaser of protection are comparable to the profile reflected below.

Protection sold - credit derivatives ratings<sup>(a)</sup>/maturity profile

December 31, 2023 (in millions)	<1 year	1-5 years	>5 years	Total notional amount	Fair value of receivables <sup>(b)</sup>	Fair value of payables <sup>(b)</sup>	Net fair value
Risk rating of reference entity							
Investment-grade	\$ (89,981)	\$ (263,834)	\$ (29,470)	\$ (383,285)	\$ 3,659	\$ (1,144)	\$ 2,515
Noninvestment-grade	(31,419)	(69,515)	(4,799)	(105,733)	2,466	(1,583)	883
Total	\$ (121,400)	\$ (333,349)	\$ (34,269)	\$ (489,018)	\$ 6,125	\$ (2,727)	\$ 3,398
December 31, 2022				Total notional	Fair value of	Fair value of	Net fair
(in millions)	<1 year	1-5 years	>5 years	amount	receivables <sup>(b)</sup>	payables <sup>(b)</sup>	value
(in millions) Risk rating of reference entity	<1 year	1-5 years	>5 years	amount	receivables <sup>(b)</sup>	payables <sup>(b)</sup>	value
	<1 year \$ (90,484)	1-5 years \$ (294,791)	>5 years \$ (30,822)	amount \$ (416,097)	receivables <sup>(b)</sup> \$ 2,324	payables <sup>(b)</sup> \$ (1,495)	value \$ 829
Risk rating of reference entity							

(a) The ratings scale is primarily based on external credit ratings defined by S&P and Moody's.

(b) Amounts are shown on a gross basis, before the benefit of legally enforceable master netting agreements including cash collateral netting.

## Note 6 - Noninterest revenue and noninterest expense

## Noninterest revenue

The Firm records noninterest revenue from certain contracts with customers in investment banking fees, deposit-related fees, asset management fees, commissions and other fees, and components of card income. The related contracts are often terminable on demand and the Firm has no remaining obligation to deliver future services. For arrangements with a fixed term, the Firm may commit to deliver services in the future. Revenue associated with these remaining performance obligations typically depends on the occurrence of future events or underlying asset values, and is not recognized until the outcome of those events or values are known.

## **Investment banking fees**

This revenue category includes debt and equity underwriting and advisory fees. As an underwriter, the Firm helps clients raise capital via public offering and private placement of various types of debt and equity instruments. Underwriting fees are primarily based on the issuance price and quantity of the underlying instruments, and are recognized as revenue typically upon execution of the client's transaction. The Firm also manages and syndicates loan arrangements. Credit arrangement and syndication fees, included within debt underwriting fees, are recorded as revenue after satisfying certain retention, timing and yield criteria.

The Firm also provides advisory services, by assisting its clients with mergers and acquisitions, divestitures, restructuring and other complex transactions. Advisory fees are recognized as revenue typically upon execution of the client's transaction.

The following table presents the components of investment banking fees.

Year ended December 31, (in millions)	2023	2022	2021
Underwriting			
Equity	\$ 1,149	\$ 975	\$ 3,969
Debt	2,610	2,732	4,853
Total underwriting	3,759	3,707	8,822
Advisory	2,760	2,979	4,394
Total investment banking fees	\$ 6,519	\$ 6,686	\$ 13,216

Investment banking fees are earned primarily by CIB.

## Principal transactions

Principal transactions revenue is driven by many factors, including:

- the bid-offer spread, which is the difference between the price at which a market participant is willing and able to sell an instrument to the Firm and the price at which another market participant is willing and able to buy it from the Firm, and vice versa; and
- realized and unrealized gains and losses on financial instruments and commodities transactions, including those accounted for under the fair value option, primarily used in client-driven market-making activities.
  - Realized gains and losses result from the sale of instruments, closing out or termination of transactions, or interim cash payments.
  - Unrealized gains and losses result from changes in valuation.

In connection with its client-driven market-making activities, the Firm transacts in debt and equity instruments, derivatives and commodities, including physical commodities inventories and financial instruments that reference commodities.

Principal transactions revenue also includes realized and unrealized gains and losses related to:

- derivatives designated in qualifying hedge accounting relationships, primarily fair value hedges of commodity and foreign exchange risk;
- derivatives used for specific risk management purposes, primarily to mitigate credit, foreign exchange and interest rate risks.

Refer to Note 5 for further information on the income statement classification of gains and losses from derivatives activities.

In the financial commodity markets, the Firm transacts in OTC derivatives (e.g., swaps, forwards, options) and ETD that reference a wide range of underlying commodities. In the physical commodity markets, the Firm primarily purchases and sells precious and base metals and may hold other commodities inventories under financing and other arrangements with clients.

The following table presents all realized and unrealized gains and losses recorded in principal transactions revenue. This table excludes interest income and interest expense on trading assets and liabilities, which are an integral part of the overall performance of the Firm's client-driven market-making activities in CIB and fund deployment activities in Treasury and CIO. Refer to Note 7 for further information on interest income and interest expense.

Trading revenue is presented primarily by instrument type. The Firm's client-driven market-making businesses generally utilize a variety of instrument types in connection with their market-making and related risk-management activities; accordingly, the trading revenue presented in the table below is not representative of the total revenue of any individual LOB.

Year ended December 31, (in millions)	2023	2022	2021
/	2025	2022	2021
Trading revenue by instrument type			
Interest rate <sup>(a)</sup>	\$ 5,607	\$ 3,010	\$ 1,646
Credit <sup>(b)</sup>	1,434	1,412 <sup>(c)</sup>	2,691
Foreign exchange	5,082	5,119	2,787
Equity	10,229	8,068	7,773
Commodity	2,202	2,348	1,428
Total trading revenue	24,554	19,957	16,325
Private equity losses	(94)	(45)	(21)
Principal transactions	\$ 24,460	\$ 19,912	\$ 16,304

(a) Includes the impact of changes in funding valuation adjustments on derivatives.

(b) Includes the impact of changes in credit valuation adjustments on derivatives, net of the associated hedging activities.

(c) Includes net markdowns on held-for-sale positions, primarily unfunded commitments, in the bridge financing portfolio.

Principal transactions revenue is earned primarily by CIB.

#### Lending- and deposit-related fees

Lending-related fees include fees earned from loan commitments, standby letters of credit, financial guarantees, and other loan-servicing activities. Depositrelated fees include fees earned from performing cash management activities, and providing overdraft and other deposit account services. Lending- and deposit-related fees are recognized over the period in which the related service is provided. Refer to Note 28 for further information on lending-related commitments.

The following table presents the components of lendingand deposit-related fees.

Year ended December 31, (in millions)	2023	2022	2021
Lending-related fees	<b>\$ 2,365</b> <sup>(a</sup>	) \$1,468	\$ 1,472
Deposit-related fees	5,048	5,630	5,560
Total lending- and deposit-related fees	\$ 7,413	\$ 7,098	\$ 7,032

(a) Includes the amortization of the purchase discount on certain acquired lending-related commitments associated with First Republic, predominantly in AWM and CB. The discount is deferred in other liabilities and recognized on a straight-line basis over the commitment period and was largely recognized in the current year as the commitments are generally short term. Refer to Note 34 for additional information.

Lending- and deposit-related fees are earned by CCB, CIB, CB, and AWM.

## Asset management fees

Investment management fees include fees associated with assets the Firm manages on behalf of its clients, including investors in Firm-sponsored funds and owners of separately managed investment accounts. Management fees are typically based on the value of assets under management and are collected and recognized at the end of each period over which the management services are provided and the value of the managed assets is known. The Firm also receives performance-based management fees, which are earned based on exceeding certain benchmarks or other performance targets and are accrued and recognized when the probability of reversal is remote, typically at the end of the related billing period.

All other asset management fees include commissions earned on the sales or distribution of mutual funds to clients. These fees are recorded as revenue at the time the service is rendered or, in the case of certain distribution fees, based on the underlying fund's asset value or investor redemption activity.

The following table presents the components of asset management fees.

Year ended December 31, (in millions)	2023	2022	2021
Asset management fees			
Investment management fees	\$ 14,908	<sup>(a)</sup> \$ 13,765	\$ 14,027
All other asset management fees	312	331	378
Total asset management fees	\$ 15,220	\$ 14,096	\$ 14,405

(a) Includes the impact of First Republic. Refer to Note 34 for additional information.

Asset management fees earned primarily by AWM and CCB.

#### **Commissions and other fees**

This revenue category includes commissions and fees from brokerage and custody services, and other products.

Brokerage commissions represents commissions earned when the Firm acts as a broker, by facilitating its clients' purchases and sales of securities and other financial instruments. Brokerage commissions are collected and recognized as revenue upon occurrence of the client transaction. The Firm reports certain costs paid to thirdparty clearing houses and exchanges net against commission revenue.

Administration fees predominantly include fees for custody, funds services, securities lending and securities clearance. These fees are recorded as revenue over the period in which the related service is provided. The following table presents the components of commissions and other fees.

Year ended December 31, (in millions)	2023	2022	2021
Commissions and other fees			
Brokerage commissions	\$ 2,820	\$ 2,831	\$ 3,046
Administration fees	2,310	2,348	2,554
All other commissions and fees <sup>(a)</sup>	1,706	1,402	1,024
Total commissions and other fees	\$ 6,836	\$ 6,581	\$ 6,624

(a) Includes travel-related and annuity sales commissions, depositary receipt-related service fees, as well as other service fees, which are recognized as revenue when the services are rendered.

Commissions and other fees are earned primarily by CIB, CCB and AWM.

## Mortgage fees and related income

This revenue category reflects CCB's Home Lending production and net mortgage servicing revenue.

Production revenue includes fees and income recognized as earned on mortgage loans originated with the intent to sell, and the impact of risk management activities associated with the mortgage pipeline and warehouse loans. Production revenue also includes gains and losses on sales and lower of cost or fair value adjustments on mortgage loans held-for-sale (excluding certain repurchased loans insured by U.S. government agencies), and changes in the fair value of financial instruments measured under the fair value option. Net mortgage servicing revenue includes operating revenue earned from servicing third-party mortgage loans, which is recognized over the period in which the service is provided; changes in the fair value of MSRs; the impact of risk management activities associated with MSRs; and gains and losses on securitization of excess mortgage servicing. Net mortgage servicing revenue also includes gains and losses on sales and lower of cost or fair value adjustments of certain repurchased loans insured by U.S. government agencies.

Refer to Note 15 for further information on risk management activities and MSRs.

Net interest income from mortgage loans is recorded in interest income.

#### **Card income**

This revenue category includes interchange and other income from credit and debit card transactions; and fees earned from processing card transactions for merchants, both of which are recognized when purchases are made by a cardholder and presented net of certain transactionrelated costs. Card income also includes account origination costs and annual fees, which are deferred and recognized on a straight-line basis over a 12-month period.

Certain credit card products offer the cardholder the ability to earn points based on account activity, which the cardholder can choose to redeem for cash and non-cash rewards. The cost to the Firm related to these proprietary rewards programs varies based on multiple factors including the terms and conditions of the rewards programs, cardholder activity, cardholder reward redemption rates and cardholder reward selections. The Firm maintains a liability for its obligations under its rewards programs and reports the current-period cost as a reduction of card income.

#### Credit card revenue sharing agreements

The Firm has contractual agreements with numerous cobrand partners that grant the Firm exclusive rights to issue co-branded credit card products and market them to the customers of such partners. These partners endorse the cobrand credit card programs and provide their customer or member lists to the Firm. The partners may also conduct marketing activities and provide rewards redeemable under their own loyalty programs that the Firm will grant to cobrand credit cardholders based on account activity. The terms of these agreements generally range from five to ten years.

The Firm typically makes payments to the co-brand credit card partners based on the cost of partners' marketing activities and loyalty program rewards provided to credit cardholders, new account originations and sales volumes. Payments to partners based on marketing efforts undertaken by the partners are expensed by the Firm as incurred and reported as marketing expense. Payments for partner loyalty program rewards are reported as a reduction of card income when incurred. Payments to partners based on new credit card account originations are accounted for as direct loan origination costs and are deferred and recognized as a reduction of card income on a straight-line basis over a 12-month period. Payments to partners based on sales volumes are reported as a reduction of card income when the related interchange income is earned.

The following table presents the components of card income:

Year ended December 31, (in millions)	2023	2022	2021
Interchange and merchant processing income	\$ 31,021	\$ 28,085	\$ 23,592
Reward costs and partner payments	(24,601)	(22,162)	(17,868)
All other <sup>(a)</sup>	(1,636)	(1,503)	(622)
Total card income	\$ 4,784	\$ 4,420	\$ 5,102

(a) Predominantly represents the amortization of account origination costs and annual fees, which are deferred and recognized on a straight-line basis over a 12-month period.

Card income is earned primarily by CCB, CIB and CB.

#### **Other income**

This revenue category includes operating lease income, as well as losses associated with the Firm's tax-oriented investments, predominantly alternative energy equitymethod investments in CIB. The losses associated with these tax-oriented investments are more than offset by lower income tax expense from the associated tax credits.

The following table presents certain components of other income:

Year ended December 31, (in millions)	2023	2022	2021
Operating lease income	\$ 2,843	\$ 3,654	\$ 4,914
Losses on tax-oriented investments	(1,538)	(1,491)	(1,570)
Estimated bargain purchase gain associated with the First Republic acquisition	<b>2,775</b> <sup>(a)</sup>	_	_
Gain related to the acquisition of CIFM	339 <sup>(b)</sup>	-	-
Gain on sale of Visa B shares	-	914	-

(a) Refer to Note 34 for additional information on the First Republic acquisition.

(b) Gain on the original minority interest in CIFM upon the Firm's acquisition of the remaining 51% of the entity.

Refer to Note 2 and 18 for additional information on Visa B shares and operating leases, respectively.

## Noninterest expense

#### Other expense

Other expense on the Firm's Consolidated statements of income included:

Year ended December 31, (in millions)	2023		2022	2021
Legal expense	\$ 1,436		\$ 266	\$ 426
FDIC-related expense	4,203	(a)	860	730
First Republic-related expense	1,060	(b)	-	

(a) Included the \$2.9 billion FDIC special assessment.

(b) Included payments to the FDIC in the second quarter of 2023 with respect to First Republic individuals who were not employees of the Firm until July 2, 2023, as well as \$360 million restructuring and integration costs. Refer to Note 34 for additional information on the First Republic acquisition.

#### FDIC Special Assessment

In November 2023, the FDIC approved a final rule to implement a special assessment intended to recover losses to the Deposit Insurance Fund ("DIF") arising from the protection of uninsured depositors resulting from the systemic risk determination made on March 12, 2023. The final rule imposed a special assessment at a quarterly rate of 3.36 basis points on insured depository institutions whose estimated uninsured deposits were over \$5.0 billion as of December 31, 2022. In the fourth quarter of 2023, the Firm recognized the estimated special assessment expense of \$2.9 billion (pre-tax).

Refer to Note 32 for additional information on noninterest revenue and expense by segment.

## Note 7 - Interest income and Interest expense

Interest income and interest expense are recorded in the Consolidated statements of income and classified based on the nature of the underlying asset or liability.

Interest income and interest expense includes the currentperiod interest accruals for financial instruments measured at fair value, except for derivatives and financial instruments containing embedded derivatives that would be separately accounted for in accordance with U.S. GAAP, absent the fair value option election; for those instruments, all changes in fair value including any interest elements, are primarily reported in principal transactions revenue. For financial instruments that are not measured at fair value, the related interest is included within interest income or interest expense, as applicable.

Interest income on loans and securities include the amortization and accretion of purchase premiums and discounts, as well as net deferred fees and costs on loans. These amounts are deferred in loans and investment securities, respectively, and recognized on a level-yield basis.

Refer to Notes 10, 11, 12, and 20 for further information on accounting for interest income and interest expense related to investment securities, securities financing activities (i.e., securities purchased or sold under resale or repurchase agreements; securities borrowed; and securities loaned), loans and long-term debt, respectively. The following table presents the components of interest income and interest expense:

Year ended December 31,					
(in millions)	2023		2022		2021
Interest income					
Loans	\$ 83,384	(e)	\$ 52,736	\$ 4	41,537
Taxable securities	17,390		10,372		6,460
Non-taxable securities <sup>(a)</sup>	1,336		975		1,063
Total investment securities	18,726	(e)	11,347		7,523
Trading assets - debt instruments	15,950		9,053		6,825
Federal funds sold and securities purchased under resale agreements	15,079		4,632		958
Securities borrowed <sup>(b)</sup>	7,983		2,237		(385)
Deposits with banks	21,797		9,039		512
All other interest-earning assets <sup>(c)</sup>	7,669		3,763		894
Total interest income	\$170,588		\$ 92,807	\$ !	57,864
Interest expense					
Interest bearing deposits	\$ 40,016		\$ 10,082	\$	531
Federal funds purchased and securities loaned or sold under	13,259				
repurchase agreements	13,239		3,721		274
Short-term borrowings	13,259		3,721 747		274 126
	,		,		
Short-term borrowings Trading liabilities - debt and all other interest-bearing	1,894		747		126
Short-term borrowings Trading liabilities - debt and all other interest-bearing liabilities <sup>(d)</sup>	1,894 9,396		747 3,246		126 257
Short-term borrowings Trading liabilities - debt and all other interest-bearing liabilities <sup>(d)</sup> Long-term debt Beneficial interest issued by	1,894 9,396 15,803		747 3,246 8,075	\$	126 257 4,282
Short-term borrowings Trading liabilities - debt and all other interest-bearing liabilities <sup>(d)</sup> Long-term debt Beneficial interest issued by consolidated VIEs	1,894 9,396 15,803 953		747 3,246 8,075 226	r	126 257 4,282 83
Short-term borrowings Trading liabilities - debt and all other interest-bearing liabilities <sup>(d)</sup> Long-term debt Beneficial interest issued by consolidated VIEs <b>Total interest expense</b>	1,894 9,396 15,803 953 \$ 81,321		747 3,246 8,075 <u>226</u> \$ 26,097	\$ !	126 257 4,282 83 5,553

(a) Represents securities that are tax-exempt for U.S. federal income tax purposes.

(b) Negative interest and rates reflect the net impact of interest earned offset by fees paid on client-driven prime brokerage securities borrowed transactions.

(c) Includes interest earned on brokerage-related held-for-investment customer receivables, which are classified in accrued interest and accounts receivable, and all other interest-earning assets, which are classified in other assets on the Consolidated balance sheets.

(d) All other interest-bearing liabilities includes interest expense on brokerage-related customer payables.

(e) Includes the accretion of the purchase discount on certain acquired loans and investment securities associated with First Republic. Refer to Note 34 for additional information.

# Note 8 - Pension and other postretirement employee benefit plans

The Firm has various defined benefit pension plans and OPEB plans that provide benefits to its employees in the U.S. and certain non-U.S. locations. Substantially all the defined benefit pension plans are closed to new participants. The principal defined benefit pension plan in the U.S., which covered substantially all U.S. employees, was closed to new participants and frozen for existing participants on January 1, 2020, (and January 1, 2019 for new hires on or after December 2, 2017). Interest credits continue to accrue to participants' accounts based on their accumulated balances.

The Firm maintains funded and unfunded postretirement benefit plans that provide medical and life insurance for certain eligible employees and retirees as well as their dependents covered under these programs. None of these plans have a material impact on the Firm's Consolidated Financial Statements.

The Firm also provides a qualified defined contribution plan in the U.S. and maintains other similar arrangements in certain non-U.S. locations. The most significant of these plans is the JPMorgan Chase 401(k) Savings Plan ("the 401(k) Savings Plan"), which covers substantially all U.S. employees. Employees can contribute to the 401(k) Savings Plan on a pretax and/or Roth 401(k) after-tax basis. The Firm makes annual matching and pay credit contributions to the 401(k) Savings Plan on behalf of eligible participants.

The following table presents the pretax benefit obligations, plan assets, the net funded status, and the amounts recorded in AOCI on the Consolidated balance sheets for the Firm's significant defined benefit pension and OPEB plans.

As of or for the year ended December 31,	 Defined pension and	
(in millions)	2023	2022
Projected benefit obligations	\$ (14,740)	\$ (13,545)
Fair value of plan assets	22,013	19,890
Net funded status	7,273	6,345
Accumulated other comprehensive income/(loss)	(1,517)	(1,916)

The weighted-average discount rate used to value the benefit obligations as of December 31, 2023 and 2022, was 5.16% and 5.14%, respectively.

## **Gains and losses**

Gains or losses resulting from changes in the benefit obligation and the fair value of plan assets are recorded in OCI. Amortization of net gains or losses are recognized as part of the net periodic benefit cost over subsequent periods, if, as of the beginning of the year, the net gain or loss exceeds 10% of the greater of the projected benefit obligation or the fair value of the plan assets. Amortization is generally over the average expected remaining lifetime of plan participants, given the frozen status of most plans. For the year ended December 31, 2023, the net gain was attributable to market-driven increases in the fair value of plan assets, partially offset by changes in the discount rate and interest crediting rate. During the year ended December 31, 2022, a remeasurement of the Firm's U.S. principal defined benefit plan in the third quarter, was required as a result of a pension settlement. The remeasurement resulted in a reduction in the fair value of the Firm's U.S. principal defined benefit plan assets, reflecting market conditions at the time of remeasurement, and a reduction in the plan's projected benefit obligation totaling \$4.0 billion and \$2.6 billion, respectively, resulting in a net decrease of \$1.4 billion in pre-tax AOCI.

The following table presents the net periodic benefit costs reported in the Consolidated statements of income for the Firm's defined benefit pension, defined contribution and OPEB plans, and in other comprehensive income for the defined benefit pension and OPEB plans.

	Pensi	on and OPE	B plans	;
Year ended December 31, (in millions)	2023	2022		2021
Total net periodic defined benefit plan cost/(credit) <sup>(a)</sup>	\$ (393)	\$ (192)	<sup>(b)</sup> \$	(201) <sup>(b)</sup>
Total defined contribution plans	1,609	1,408		1,333
Total pension and OPEB cost included in noninterest expense	\$ 1,216	\$ 1,216	\$	1,132
Total recognized in other comprehensive (income)/loss	\$ (421)	\$ 1,459	\$	(1,129)

(a) The service cost component of net periodic defined benefit cost is reported in compensation expense; all other components of net periodic defined benefit costs are reported in other expense in the Consolidated statements of income.

(b) Includes pension settlement losses of \$92 million and \$33 million, respectively, for the years ended December 31, 2022 and 2021.

The following table presents the weighted-average actuarial assumptions used to determine the net periodic benefit costs for the defined benefit pension and OPEB plans.

	Defined benefi	it pension and O	PEB plans
Year ended December 31,	2023	2022	2021
Discount rate	5.14 %	2.54 %	2.17 %
Expected long-term rate of return on plan assets	5.74 %	3.68 %	2.97 %

#### **Plan assumptions**

The Firm's expected long-term rate of return is a blended weighted average, by asset allocation of the projected longterm returns for the various asset classes, taking into consideration local market conditions and the specific allocation of plan assets. Returns on asset classes are developed using a forward-looking approach and are not strictly based on historical returns, with consideration given to current market conditions and the portfolio mix of each plan.

The discount rates used in determining the benefit obligations are generally provided by the Firm's actuaries, with the Firm's principal defined benefit pension plan using a rate that was selected by reference to the yields on portfolios of bonds with maturity dates and coupons that closely match each of the plan's projected cash flows.

#### Investment strategy and asset allocation

The assets of the Firm's defined benefit pension plans are held in various trusts and are invested in well-diversified portfolios of equity and fixed income securities, cash and cash equivalents, and alternative investments. The Firm regularly reviews the asset allocations and asset managers, as well as other factors that could impact the portfolios, which are rebalanced when deemed necessary. As of December 31, 2023, the approved asset allocation ranges by asset class for the Firm's principal defined benefit plan are 42-100% debt securities, 0-40% equity securities, 0-2% real estate, and 0-10% alternatives.

Assets held by the Firm's defined benefit pension and OPEB plans do not include securities issued by JPMorgan Chase or its affiliates, except through indirect exposures through investments in exchange traded funds, mutual funds and collective investment funds managed by third-parties. The defined benefit pension and OPEB plans hold investments that are sponsored or managed by affiliates of JPMorgan Chase in the amount of \$1.8 billion and \$1.7 billion, as of December 31, 2023 and 2022, respectively.

## Fair value measurement of the plans' assets and liabilities

Refer to Note 2 for information on fair value measurements, including descriptions of level 1, 2, and 3 of the fair value hierarchy and the valuation methods employed by the Firm.

#### Pension plan assets and liabilities measured at fair value

		Defined benefit pension and OPEB plan								ans						
				2	202	3			2022							
December 31, (in millions)	Lev	/el 1 <sup>(a)</sup>	L	evel 2 <sup>(b)</sup>	Le	evel 3 <sup>(c)</sup>	To	tal fair value	Le	evel 1 <sup>(a)</sup>	Le	evel 2 <sup>(b)</sup>	Le	evel 3 <sup>(c)</sup>	Тс	otal fair value
Assets measured at fair value classified in the fair value hierarchy	\$	6,521	\$	10,713	\$	3,124	\$	20,358	\$	5,308	\$	9,617	\$	2,613	\$	17,538
Assets measured at fair value using NAV as a practical expedient								2,097								2,593
Net defined benefit pension plan payables								(442)								(241)
Total fair value of plan assets							\$	22,013							\$	19,890

(a) Consists predominantly of equity securities, U.S. federal, state, and local and non-U.S. government debt securities, and cash equivalents.

(b) Consists predominantly of corporate debt securities and U.S. federal, state, and local and non-U.S. government debt securities.

(c) Consists of corporate-owned life insurance policies, fund investments, and participating annuity contracts in 2023, and corporate-owned life insurance policies and participating annuity contracts in 2022.

# Changes in level 3 fair value measurements using significant unobservable inputs

Investments classified in level 3 of the fair value hierarchy increased in 2023 to \$3.1 billion, due to \$400 million in unrealized gains and \$173 million of transfers in, partially offset by \$59 million in settlements. The decline in 2022 was due to \$501 million in unrealized losses and \$54 million in settlements.

## **Estimated future benefit payments**

The following table presents benefit payments expected to be paid for the defined benefit pension and OPEB plans for the years indicated.

Year ended December 31, (in millions)	pensio	ed benefit n and OPEB plans
2024	\$	1,142
2025		1,125
2026		1,113
2027		1,077
2028		1,063
Years 2029-2033		5,143

## Note 9 - Employee share-based incentives

## **Employee share-based awards**

In 2023, 2022 and 2021, JPMorgan Chase granted longterm share-based awards to certain employees under its LTIP, as amended and restated effective May 15, 2018, and subsequently amended effective May 18, 2021. Under the terms of the LTIP, as of December 31, 2023, 54 million shares of common stock were available for issuance through May 2025. The LTIP is the only active plan under which the Firm is currently granting share-based incentive awards. In the following discussion, the LTIP, plus prior Firm plans and plans assumed as the result of acquisitions, are referred to collectively as the "LTI Plans," and such plans constitute the Firm's share-based incentive plans.

RSUs are awarded at no cost to the recipient upon their grant. Generally, RSUs are granted annually and vest at a rate of 50% after two years and 50% after three years and are converted into shares of common stock as of the vesting date. In addition, RSUs typically include full-career eligibility provisions, which allow employees to continue to vest upon voluntary termination based on age and/or service-related requirements, subject to post-employment and other restrictions. All RSU awards are subject to forfeiture until vested and contain clawback provisions that may result in cancellation under certain specified circumstances. Predominantly all RSUs entitle the recipient to receive cash payments equivalent to any dividends paid on the underlying common stock during the period the RSUs are outstanding.

Performance share units ("PSUs") are granted annually, and approved by the Firm's Board of Directors, to members of the Firm's Operating Committee under the variable compensation program. PSUs are subject to the Firm's achievement of specified performance criteria over a threeyear period. The number of awards that vest can range from zero to 150% of the grant amount. In addition, dividends that accrue during the vesting period are reinvested in dividend equivalent share units. PSUs and the related dividend equivalent share units are converted into shares of common stock after vesting. Once the PSUs and dividend equivalent share units have vested, the shares of common stock that are delivered, after applicable tax withholding, must be retained for an additional holding period, for a total combined vesting and holding period of approximately five to eight years from the grant date depending on regulations in certain countries.

Under the LTI Plans, stock appreciation rights ("SARs") were generally granted with an exercise price equal to the fair value of JPMorgan Chase's common stock on the grant date. SARs generally expire ten years after the grant date. In 2021, the Firm awarded its Chairman and CEO and its President and Chief Operating Officer 1.5 million and 750,000 SARs, respectively. There were no grants of SARs in 2023 or 2022.

The Firm separately recognizes compensation expense for each tranche of each award, net of estimated forfeitures, as if it were a separate award with its own vesting date. Generally, for each tranche granted, compensation expense is recognized on a straight-line basis from the grant date until the vesting date of the respective tranche, provided that the employees will not become full-career eligible during the vesting period. For awards with full-career eligibility provisions and awards granted with no future substantive service requirement, the Firm accrues the estimated value of awards expected to be awarded to employees as of the grant date without giving consideration to the impact of post-employment restrictions. For each tranche granted to employees who will become full-career eligible during the vesting period, compensation expense is recognized on a straight-line basis from the grant date until the earlier of the employee's full-career eligibility date or the vesting date of the respective tranche.

The Firm's policy for issuing shares upon settlement of employee share-based incentive awards is to issue either new shares of common stock or treasury shares. During 2023, 2022 and 2021, the Firm settled all of its employee share-based awards by issuing treasury shares.

Refer to Note 23 for further information on the classification of share-based awards for purposes of calculating earnings per share.

## **RSUs, PSUs and SARs activity**

Generally, compensation expense for RSUs and PSUs is measured based on the number of units granted multiplied by the stock price at the grant date, and for SARs, is measured at the grant date using the Black-Scholes valuation model. Compensation expense for these awards is recognized in net income as described previously. The following table summarizes JPMorgan Chase's RSUs, PSUs and SARs activity for 2023.

	RSL	ls/PSUs	SARs									
Year ended December 31, 2023 (in thousands, except weighted-average data, and where otherwise stated)	Number of units	Weighted- average grant date fair value	Number of awards	i	/eighted- average exercise price	Weighted-average remaining contractual life (in years)	ir	gregate htrinsic value				
Outstanding, January 1	47,726	\$ 139.90	2,511	\$	141.19							
Granted	23,758	139.39	-		-							
Exercised or vested	(17,773)	134.86	(261)		46.58							
Forfeited	(1,468)	142.11	-		-							
Canceled	NA	NA	-		-							
Outstanding, December 31	52,243	\$ 141.31	2,250	\$	152.19	7.7	\$	40,444				
Exercisable, December 31	NA	NA	-		-	-		_				

The total fair value of RSUs and PSUs that vested during the years ended December 31, 2023, 2022 and 2021, was \$2.5 billion, \$3.2 billion and \$2.9 billion, respectively. The total intrinsic value of options exercised during the years ended December 31, 2023, 2022 and 2021, was \$24 million, \$75 million and \$232 million, respectively.

#### **Compensation expense**

The Firm recognized the following noncash compensation expense related to its various employee share-based incentive plans in its Consolidated statements of income.

Year ended December 31, (in millions)	2023	2022	2021
Cost of prior grants of RSUs, PSUs and SARs that are amortized over their applicable vesting periods	\$ 1,510	\$ 1,253	\$1,161
Accrual of estimated costs of share- based awards to be granted in future periods, predominantly those to full- career eligible employees	1,607	1,541	1,768
Total noncash compensation expense related to employee share-based incentive plans	\$ 3,117	\$ 2,794	\$ 2,929

At December 31, 2023, approximately \$1.0 billion (pretax) of compensation expense related to unvested awards had not yet been charged to net income. That cost is expected to be amortized into compensation expense over a weighted-average period of 1.7 years. The Firm does not capitalize any compensation expense related to sharebased compensation awards to employees.

## **Tax benefits**

Income tax benefits (including tax benefits from dividends or dividend equivalents) related to share-based incentive arrangements recognized in the Firm's Consolidated statements of income for the years ended December 31, 2023, 2022 and 2021, were \$836 million, \$901 million and \$957 million, respectively.

## Note 10 - Investment securities

Investment securities consist of debt securities that are classified as AFS or HTM. Debt securities classified as trading assets are discussed in Note 2. Predominantly all of the Firm's AFS and HTM securities are held by Treasury and CIO in connection with its asset-liability management activities.

AFS securities are carried at fair value on the Consolidated balance sheets. Unrealized gains and losses, after any applicable hedge accounting adjustments or allowance for credit losses, are reported in AOCI. The specific identification method is used to determine realized gains and losses on AFS securities, which are included in investment securities gains/(losses) on the Consolidated statements of income. HTM securities, which the Firm has the intent and ability to hold until maturity, are carried at amortized cost, net of allowance for credit losses, on the Consolidated balance sheets.

For both AFS and HTM securities, purchase discounts or premiums are generally amortized into interest income on a level-yield basis over the contractual life of the security. However, premiums on certain callable debt securities are amortized to the earliest call date.

Effective January 1, 2023, the Firm adopted the portfolio layer method hedge accounting guidance which permitted a transfer of HTM securities to AFS upon adoption. The Firm transferred obligations of U.S. states and municipalities with a carrying value of \$7.1 billion resulting in the recognition of \$38 million net pre-tax unrealized losses in AOCI. Refer to Note 1 and Note 24 for additional information.

During 2022, the Firm transferred investment securities with a fair value of \$78.3 billion from AFS to HTM for capital management purposes. AOCI included pretax unrealized losses of \$4.8 billion on the securities at the date of transfer.

Unrealized gains or losses at the date of transfer of these securities continue to be reported in AOCI and are amortized into interest income on a level-yield basis over the remaining life of the securities. This amortization will offset the effect on interest income of the amortization of the premium or discount resulting from the transfer recorded at fair value.

Transfers of securities between AFS and HTM are non-cash transactions.

The amortized costs and estimated fair values of the investment securities portfolio were as follows for the dates indicated.

		20	23			2	022	
December 31, (in millions)	Amortized cost <sup>(c)(d)</sup>	Gross unrealized gains	Gross unrealized losses	Fair value	Amortized cost <sup>(c)(d)</sup>	Gross unrealized gains	Gross unrealized losses	Fair value
Available-for-sale securities								
Mortgage-backed securities:								
U.S. GSEs and government agencies	\$ 88,377	\$ 870	\$ 4,077	\$ 85,170	\$ 77,194	\$ 479	\$ 6,170	\$ 71,503
Residential:								
U.S.	2,086	10	68	2,028	1,576	1	111	1,466
Non-U.S.	1,608	4	1	1,611	3,176	5	27	3,154
Commercial	2,930	12	139	2,803	2,113	-	155	1,958
Total mortgage-backed securities	95,001	896	4,285	91,612	84,059	485	6,463	78,081
U.S. Treasury and government agencies	58,051	276	522	57,805	95,217	302	3,459	92,060
Obligations of U.S. states and municipalities	21,243	390	266	21,367	7,103	86	403	6,786
Non-U.S. government debt securities	21,387	254	359	21,282	20,360	14	678	19,696
Corporate debt securities	128	-	28	100	381	-	24	357
Asset-backed securities:								
Collateralized loan obligations	6,769	11	28	6,752	5,916	1	125	5,792
Other	2,804	8	26	2,786	3,152	2	69	3,085
Unallocated portfolio layer fair value basis adjustments <sup>(a)</sup>	73	(73)	-	NA	NA	NA	NA	NA
Total available-for-sale securities	205,456	1,762	5,514	201,704	<sup>(e)</sup> 216,188	890	11,221	205,857
Held-to-maturity securities <sup>(b)</sup>								
Mortgage-backed securities:								
U.S. GSEs and government agencies	105,614	39	11,643	94,010	113,492	35	13,709	99,818
U.S. Residential	9,709	4	970	8,743	10,503	3	1,244	9,262
Commercial	10,534	13	581	9,966	10,361	10	734	9,637
Total mortgage-backed securities	125,857	56	13,194	112,719	134,356	48	15,687	118,717
U.S. Treasury and government agencies	173,666	-	13,074	160,592	207,463	-	18,363	189,100
Obligations of U.S. states and municipalities	9,945	74	591	9,428	19,747	53	1,080	18,720
Asset-backed securities:								
Collateralized loan obligations	58,565	47	352	58,260	61,414	4	1,522	59,896
Other	1,815	1	61	1,755	2,325	-	110	2,215
Total held-to-maturity securities	369,848	178	27,272	342,754	425,305	105	36,762	388,648
Total investment securities, net of allowance for credit losses	\$ 575,304	\$ 1,940	\$ 32,786	\$ 544,458	\$ 641,493	\$ 995	\$47,983	\$ 594,505

(a) Represents the amount of portfolio layer method basis adjustments related to AFS securities hedged in a closed portfolio. Under U.S. GAAP portfolio layer method basis adjustments are not allocated to individual securities, however the amounts impact the unrealized gains or losses in the table for the types of securities being hedged. Refer to Note 1 and Note 5 for additional information.

(b) The Firm purchased \$4.1 billion, \$33.7 billion and \$111.8 billion of HTM securities for the years ended December 31, 2023, 2022 and 2021, respectively.

(c) The amortized cost of investment securities is reported net of allowance for credit losses of \$128 million and \$96 million at December 31, 2023 and 2022, respectively.

(d) Excludes \$2.8 billion and \$2.5 billion of accrued interest receivable at December 31, 2023 and 2022, respectively, included in accrued interest and accounts receivable on the Consolidated balance sheets. The Firm generally does not recognize an allowance for credit losses on accrued interest receivable, consistent with its policy to write them off no later than 90 days past due by reversing interest income. The Firm did not reverse through interest income any accrued interest receivable for the years ended December 31, 2023 and 2022.

(e) As of December 31, 2023, included \$24.2 billion of AFS securities associated with First Republic. Refer to Note 34 for additional information.

At December 31, 2023, the investment securities portfolio consisted of debt securities with an average credit rating of AA+ (based upon external ratings where available, and where not available, based primarily upon internal risk ratings). Risk ratings are used to identify the credit quality of securities and differentiate risk within the portfolio. The Firm's internal risk ratings generally align with the qualitative characteristics (e.g., borrower capacity to meet financial commitments and vulnerability to changes in the economic environment) defined by S&P and Moody's, however the quantitative characteristics (e.g., probability of default ("PD") and loss given default ("LGD")) may differ as they reflect internal historical experiences and assumptions. Risk ratings are assigned at acquisition, reviewed on a regular and ongoing basis by Credit Risk Management and adjusted as necessary over the life of the investment for updated information affecting the issuer's ability to fulfill its obligations.

## **AFS securities impairment**

The following tables present the fair value and gross unrealized losses by aging category for AFS securities at December 31, 2023 and 2022. The tables exclude U.S. Treasury and government agency securities and U.S. GSE and government agency MBS with unrealized losses of \$4.6 billion and \$9.6 billion, at December 31, 2023 and 2022, respectively; changes in the value of these securities are generally driven by changes in interest rates rather than changes in their credit profile given the explicit or implicit guarantees provided by the U.S. government.

				Available-	for-	sale securitie	es wit	th gross unreali	zed los	ses		
		Less thar	n 12 ma	onths		12 mo	nths	or more				
Year ended December 31, 2023 (in millions)		ir value	ι	Gross Inrealized losses		Fair value	un	Gross realized losses	Total fair value		Total gross unrealized losses	
Available-for-sale securities												
Mortgage-backed securities:												
Residential:												
u.s.	\$	81	\$	-	\$	1,160	\$	68	\$	1,241	\$	68
Non-U.S.		-		-		722		1		722		1
Commercial		228		3		1,775		136		2,003		139
Total mortgage-backed securities		309		3		3,657		205		3,966		208
Obligations of U.S. states and municipalities		2,134		20		2,278		246		4,412		266
Non-U.S. government debt securities		7,145		23		4,987		336		12,132		359
Corporate debt securities		9		-		79		28		88		28
Asset-backed securities:												
Collateralized loan obligations		932		2		3,744		26		4,676		28
Other		208		1		1,288		25		1,496		26
Total available-for-sale securities with gross unrealized losses	\$	10,737	<sup>(a)</sup> \$	49	\$	16,033	\$	866	\$	26,770	\$	915

		Available-for-sale securities with gross unrealized losses										
		Less than 12 months				12 mor	nths (	or more				
Year ended December 31, 2022 (in millions)	F	air value	Gross lue unrealized losses			Fair value		Gross realized losses	Total fair value		un	Total gross realized losses
Available-for-sale securities												
Mortgage-backed securities:												
Residential:												
u.s.	\$	1,187	\$	71	\$	260	\$	40	\$	1,447	\$	111
Non-U.S.		2,848		25		70		2		2,918		27
Commercial		1,131		74		813		81		1,944		155
Total mortgage-backed securities		5,166		170		1,143		123		6,309		293
Obligations of U.S. states and municipalities		3,051		241		364		162		3,415		403
Non-U.S. government debt securities		6,941		321		3,848		357		10,789		678
Corporate debt securities		150		2		207		22		357		24
Asset-backed securities:												
Collateralized loan obligations		3,010		61		2,701		64		5,711		125
Other		2,586		51		256		18		2,842		69
Total available-for-sale securities with gross unrealized losses	\$	20,904	\$	846	\$	8,519	\$	746	\$	29,423	\$	1,592

(a) Includes the impact of First Republic, primarily obligations of U.S. states and municipalities. Refer to Note 34 for additional information.

AFS securities are considered impaired if the fair value is less than the amortized cost.

The Firm recognizes impairment losses in earnings if the Firm has the intent to sell the debt security, or if it is more likely than not that the Firm will be required to sell the debt security before recovery of its amortized cost. In these circumstances the impairment loss is recognized in investment securities gains/(losses) in the Consolidated Statements of Income and is equal to the full difference between the amortized cost (net of allowance if applicable) and the fair value of the security.

For impaired debt securities that the Firm has the intent and ability to hold, the securities are evaluated to determine if a credit loss exists. If it is determined that a credit loss exists, that loss is recognized as an allowance for credit losses through the provision for credit losses in the Consolidated Statements of Income, limited by the amount of impairment. Any impairment on debt securities that the Firm has the intent and ability to hold not due to credit losses is recorded in OCI.

Factors considered in evaluating credit losses include adverse conditions specifically related to the industry, geographic area or financial condition of the issuer or underlying collateral of a security; and payment structure of the security.

When assessing securities issued in a securitization for credit losses, the Firm estimates cash flows considering relevant market and economic data, underlying loan-level data, and structural features of the securitization, such as subordination, excess spread, overcollateralization or other forms of credit enhancement, and compares the losses projected for the underlying collateral ("pool losses") against the level of credit enhancement in the securitization structure to determine whether these features are sufficient to absorb the pool losses, or whether a credit loss exists.

For beneficial interests in securitizations that are rated below "AA" at their acquisition, or that can be contractually prepaid or otherwise settled in such a way that the Firm would not recover substantially all of its recorded investment, the Firm evaluates impairment for credit losses when there is an adverse change in expected cash flows.

## HTM securities - credit risk

Allowance for credit losses

The allowance for credit losses on HTM securities represents expected credit losses over the remaining expected life of the securities.

The allowance for credit losses on HTM obligations of U.S. states and municipalities and commercial mortgage-backed securities is calculated by applying statistical credit loss factors (estimated PD and LGD) to the amortized cost. The credit loss factors are derived using a weighted average of five internally developed eight-quarter macroeconomic scenarios, followed by a single year straight-line interpolation to revert to long run historical information for periods beyond the forecast period. Refer to Note 13 for further information on the eight-quarter macroeconomic forecast.

The allowance for credit losses on HTM collateralized loan obligations and U.S. residential mortgage-backed securities is calculated as the difference between the amortized cost and the present value of the cash flows expected to be collected, discounted at the security's effective interest rate. These cash flow estimates are developed based on expectations of underlying collateral performance derived using the eight-quarter macroeconomic forecast and the single year straight-line interpolation, as well as considering the structural features of the security.

The application of different inputs and assumptions into the calculation of the allowance for credit losses is subject to significant management judgment, and emphasizing one input or assumption over another, or considering other inputs or assumptions, could affect the estimate of the allowance for credit losses on HTM securities.

## Credit quality indicator

The primary credit quality indicator for HTM securities is the risk rating assigned to each security. At December 31, 2023 and 2022, all HTM securities were rated investment grade and were current and accruing, with approximately 99% and 98% rated at least AA+, respectively.

## Allowance for credit losses on investment securities

The allowance for credit losses on investment securities was \$128 million, \$96 million and \$42 million as of December 31, 2023, 2022 and 2021, respectively, which included a cumulative-effect adjustment to retained earnings related to the transfer of HTM securities to AFS for the year ended December 31, 2023.

## Selected impacts of investment securities on the Consolidated statements of income

Year ended December 31, (in millions)	2023	2022	2021
Realized gains	\$ 622	\$ 198	\$ 595
Realized losses	(3,802)	(2,578)	(940)
Investment securities losses	\$(3,180)	\$(2,380)	\$ (345)
Provision for credit losses	\$38	\$54	\$ (36)

### **Contractual maturities and yields**

The following table presents the amortized cost and estimated fair value at December 31, 2023, of JPMorgan Chase's investment securities portfolio by contractual maturity.

By remaining maturity December 31, 2023 (in millions)		Due in one year or less		Due after one year through five years		Due after five years through 10 years	Due after 10 years <sup>(c)</sup>		Total
Available-for-sale securities									
Mortgage-backed securities									
Amortized cost	\$	-	\$	5,166	\$	\$ 5,660 \$	84,175	\$	95,001
Fair value		_		5,072		5,662	80,878		91,612 (
Average vield <sup>(a)</sup>		- %	5	5.27 %	ó	6.15 %	4.96	%	5.05 %
U.S. Treasury and government agencies									
Amortized cost	\$	1	\$	27,430	\$	\$ 23,884 \$	6,736	\$	58,051
Fair value	Ψ	1	Ψ	27,212	4	23,933	6,659	ψ	57,805
Average yield <sup>(a)</sup>		5.44 %	_	5.84 %		6.15 %	6.60	0/-	6.06 %
		5.44 %	)	5.64 %	0	0.15 %	0.00	90	0.00 %
Obligations of U.S. states and municipalities Amortized cost	đ	10	đ		đ	\$ 531 \$	20 ( 47	¢	21 242
Fair value	\$	10	\$	55 54	\$	\$	20,647 20,770	\$	21,243 21,367 (
					,			0/	
Average yield <sup>(a)</sup>		3.70 %	)	3.03 %	Ó	4.51 %	5.93	%	5.89 %
Non-U.S. government debt securities									
Amortized cost	\$	8,841	\$		\$			\$	21,387
Fair value		8,814		4,537		3,470	4,461		21,282
Average yield <sup>(a)</sup>		3.68 %	þ	4.35 %	ó	2.00 %	3.79	%	3.55 %
Corporate debt securities									
Amortized cost	\$	81	\$	67	\$	\$ 14 \$	-	\$	162
Fair value		20		66		14	-		100
Average yield <sup>(a)</sup>		15.37 %	5	6.25 %	ó	4.10 %	-	%	10.62 %
Asset-backed securities									
Amortized cost	\$	23	\$	869	\$	\$ 3,506 \$	5,175	\$	9,573
Fair value	4	23	4	861	+	3,503	5,151	Ŷ	9,538
Average yield <sup>(a)</sup>		6.13 %	5	3.72 %	ó	6.48 %	6.82	%	6.41 %
Total available-for-sale securities									
Amortized cost <sup>(b)</sup>	\$	8,956	\$	38,140	\$	\$ 37,253 \$	121,068	\$	205,417
Fair value	+	8,868	Ŧ	37,802	7	37,115	117,919	+	201,704 (
Average yield <sup>(a)</sup>		3.79 %	5	5.53 %	ó	5.75 %	5.25	%	5.33 %
Held-to-maturity securities			-		-			-	
Mortgage-backed securities									
Amortized cost	\$	-	\$	5,868	\$	\$ 8,382 \$	111,649	\$	125,899
Fair value		_		5,480		7,448	99,791		112,719
Average yield <sup>(a)</sup>		- %	5	2.56 %	ó	2.58 %	3.02	%	2.97 %
U.S. Treasury and government agencies									
Amortized cost	\$	63,974	\$	60,763	\$	\$ 48,929 \$	-	\$	173,666
Fair value		63,012		56,064		41,516	-		160,592
Average yield <sup>(a)</sup>		0.63 %	5	0.97 %	ó	1.26 %	-	%	0.93 %
Obligations of U.S. states and municipalities									
Amortized cost	\$	-	\$	-	\$	\$ 283 \$	9,714	\$	9,997
Fair value		-		-		254	9,174		9,428
Average yield <sup>(a)</sup>		- %	þ	- %	ó	3.21 %	3.94	%	3.92 %
Asset-backed securities									
Amortized cost	\$	-	\$		\$			\$	60,380
Fair value		-		16		20,262	39,737		60,015
Average yield <sup>(a)</sup>		- %	)	6.86 %	ò	6.36 %	6.58	%	6.50 %
Total held-to-maturity securities									
Amortized cost <sup>(b)</sup>	\$	63,974	\$	66,647	\$	\$ 77,939 \$	161,382	\$	369,942
Fair value		63,012		61,560		69,480	148,702		342,754
Average yield <sup>(a)</sup>		0.63 %	5	1.11 %	ó	2.74 %	3.96	%	2.61 %

(a) Average yield is computed using the effective yield of each security owned at the end of the period, weighted based on the amortized cost of each security. The effective yield considers the contractual coupon, amortization of premiums and accretion of discounts, and the effect of related hedging derivatives, including closed portfolio hedges. Taxable-equivalent amounts are used where applicable. The effective yield excludes unscheduled principal prepayments; and accordingly, actual maturities of securities may differ from their contractual or expected maturities as certain securities may be prepaid. However, for certain callable debt securities, the average yield is calculated to the earliest call date.

(b) For purposes of this table, the amortized cost of available-for-sale securities excludes the allowance for credit losses of \$34 million and the portfolio layer fair value hedge basis adjustments of \$73 million at December 31, 2023. The amortized cost of held-to-maturity securities also excludes the allowance for credit losses of \$94 million at December 31, 2023.

(c) Substantially all of the Firm's U.S. residential MBS and collateralized mortgage obligations are due in 10 years or more, based on contractual maturity. The estimated weighted-average life, which reflects anticipated future prepayments, is approximately seven years for agency residential MBS, seven years for agency residential collateralized mortgage obligations, and six years for nonagency residential collateralized mortgage obligations.

(d) Includes AFS securities associated with First Republic, primarily due after 10 years. Refer to Note 34 for additional information.

# Note 11 - Securities financing activities

JPMorgan Chase enters into resale, repurchase, securities borrowed and securities loaned agreements (collectively, "securities financing agreements") primarily to finance the Firm's inventory positions, acquire securities to cover short sales, accommodate customers' financing needs, settle other securities obligations and to deploy the Firm's excess cash.

Securities financing agreements are treated as collateralized financings on the Firm's Consolidated balance sheets. Where appropriate under applicable accounting guidance, securities financing agreements with the same counterparty are reported on a net basis. Refer to Note 1 for further discussion of the offsetting of assets and liabilities. Fees received and paid in connection with securities financing agreements are recorded over the life of the agreement in interest income and interest expense on the Consolidated statements of income.

The Firm has elected the fair value option for certain securities financing agreements. Refer to Note 3 for further information regarding the fair value option. The securities financing agreements for which the fair value option has been elected are reported within securities purchased under resale agreements, securities loaned or sold under repurchase agreements, and securities borrowed on the Consolidated balance sheets. Generally, for agreements carried at fair value, current-period interest accruals are recorded within interest income and interest expense, with changes in fair value reported in principal transactions revenue. However, for financial instruments containing embedded derivatives that would be separately accounted for in accordance with accounting guidance for hybrid instruments, all changes in fair value, including any interest elements, are reported in principal transactions revenue.

Securities financing agreements not elected under the fair value option are measured at amortized cost. As a result of the Firm's credit risk mitigation practices described below, the Firm did not hold any allowance for credit losses with respect to resale and securities borrowed arrangements as of December 31, 2023 and 2022.

## Credit risk mitigation practices

Securities financing agreements expose the Firm primarily to credit and liquidity risk. To manage these risks, the Firm monitors the value of the underlying securities (predominantly high-quality securities collateral, including government-issued debt and U.S. GSEs and government agencies MBS) that it has received from or provided to its counterparties compared to the value of cash proceeds and exchanged collateral, and either requests additional collateral or returns securities or collateral when appropriate. Margin levels are initially established based upon the counterparty, the type of underlying securities, and the permissible collateral, and are monitored on an ongoing basis.

In resale and securities borrowed agreements, the Firm is exposed to credit risk to the extent that the value of the securities received is less than initial cash principal advanced and any collateral amounts exchanged. In repurchase and securities loaned agreements, credit risk exposure arises to the extent that the value of underlying securities advanced exceeds the value of the initial cash principal received, and any collateral amounts exchanged.

Additionally, the Firm typically enters into master netting agreements and other similar arrangements with its counterparties, which provide for the right to liquidate the underlying securities and any collateral amounts exchanged in the event of a counterparty default. It is also the Firm's policy to take possession, where possible, of the securities underlying resale and securities borrowed agreements. Refer to Note 29 for further information regarding assets pledged and collateral received in securities financing agreements. The table below summarizes the gross and net amounts of the Firm's securities financing agreements, as of December 31, 2023 and 2022. When the Firm has obtained an appropriate legal opinion with respect to a master netting agreement with a counterparty and where other relevant netting criteria under U.S. GAAP are met, the Firm nets, on the Consolidated balance sheets, the balances outstanding under its securities financing agreements with the same counterparty. In addition, the Firm exchanges securities and/or cash collateral with its counterparty to reduce the economic exposure with the counterparty, but such collateral is not eligible for net Consolidated balance sheet presentation. Where the Firm has obtained an appropriate legal opinion with respect to the counterparty master netting agreement, such collateral, along with securities financing balances that do not meet all these relevant netting criteria under U.S. GAAP, is presented in the table below as "Amounts not nettable on the Consolidated balance sheets," and reduces the "Net amounts" presented. Where a legal opinion has not been either sought or obtained, the securities financing balances are presented gross in the "Net amounts" below. In transactions where the Firm is acting as the lender in a securities-for-securities lending agreement and receives securities that can be pledged or sold as collateral, the Firm recognizes the securities received at fair value within other assets and the obligation to return those securities within accounts payable and other liabilities on the Consolidated balance sheets.

		December 31, 2023												
(in millions)	Gro	ss amounts		mounts netted on the Consolidated alance sheets		Amounts resented on the Consolidated palance sheets		Amounts not nettable on the Consolidated palance sheets <sup>(b)</sup>	Net	amounts <sup>(c)</sup>				
Assets														
Securities purchased under resale agreements	\$	523,308	\$	(247,181)	\$	276,127	\$	(267,582)	\$	8,545				
Securities borrowed		244,046		(43,610)		200,436		(144,543)		55,893				
Liabilities														
Securities sold under repurchase agreements	\$	459,985	\$	(247,181)	\$	212,804	\$	(182,011)	\$	30,793				
Securities loaned and other <sup>(a)</sup>		52,142		(43,610)		8,532		(8,501)		31				
					De	cember 31, 202	2							
(in millions)	Gro	ss amounts		mounts netted on the Consolidated alance sheets	•	Amounts resented on the Consolidated palance sheets		Amounts not nettable on the Consolidated palance sheets <sup>(b)</sup>	Net	amounts <sup>(c)</sup>				
Assets														
Securities purchased under resale agreements	\$	597,912	\$	(282,411)	\$	315,501	\$	(304,120)	\$	11,381				
Securities borrowed		228,279		(42,910)		185,369		(131,578)		53,791				
Liabilities														
Securities sold under repurchase agreements	\$	480,793	\$	(282,411)	\$	198,382	\$	(167,427)	\$	30,955				
Securities loaned and other <sup>(a)</sup>		52,443		(42,910)		9,533		(9,527)		6				

(a) Includes securities-for-securities lending agreements of \$5.6 billion and \$7.0 billion at December 31, 2023 and 2022, respectively, accounted for at fair value, where the Firm is acting as lender.

(b) In some cases, collateral exchanged with a counterparty exceeds the net asset or liability balance with that counterparty. In such cases, the amounts reported in this column are limited to the related net asset or liability with that counterparty.

(c) Includes securities financing agreements that provide collateral rights, but where an appropriate legal opinion with respect to the master netting agreement has not been either sought or obtained. At December 31, 2023 and 2022, included \$7.1 billion and \$6.0 billion, respectively, of securities purchased under resale agreements; \$50.7 billion and \$49.0 billion, respectively, of securities borrowed; \$30.0 billion and \$29.1 billion, respectively, of securities sold under repurchase agreements; and securities loaned and other which were not material at both December 31, 2023 and 2022.

The tables below present as of December 31, 2023 and 2022 the types of financial assets pledged in securities financing agreements and the remaining contractual maturity of the securities financing agreements.

		Gross liability balance												
		20	)23			2022								
December 31, (in millions)	under	urities sold r repurchase reements		rities loaned nd other	unde	urities sold r repurchase reements		ities loaned Id other						
Mortgage-backed securities:														
U.S. GSEs and government agencies	\$	71,064	\$	-	\$	58,050	\$	_						
Residential - nonagency		2,292		-		2,414		-						
Commercial - nonagency		2,669		-		2,007		-						
U.S. Treasury, GSEs and government agencies		216,467		1,034		191,254		1,464						
Obligations of U.S. states and municipalities		2,323		-		1,735		5						
Non-U.S. government debt		97,400		1,455		155,156		1,259						
Corporate debt securities		39,247		2,025		37,121		461						
Asset-backed securities		2,703		_		2,981		-						
Equity securities		25,820		47,628		30,075		49,254						
Total	\$	459,985	\$	52,142	\$	480,793	\$	52,443						

				Remaining co	ntractu	al maturity of	the agre	ements				
December 31, 2023 (in millions)		ernight and ontinuous	Up	to 30 days	30	- 90 days		eater than 90 days				
Total securities sold under repurchase agreements	\$	259,048	\$	102,941	\$	20,960	\$	77,036	\$	459,985		
Total securities loaned and other		49,610		1,544		_		988		52,142		
	Remaining contractual maturity of the agreements											
				Remaining co	ntractu	al maturity of	the agre	ements				
December 31, 2022 (in millions)		ernight and ontinuous	Up	Remaining co		al maturity of - 90 days	Gre	eements eater than 90 days		Total		
			Up \$			,	Gre	eater than	\$	Total 480,793		

## Transfers not qualifying for sale accounting

At December 31, 2023 and 2022, the Firm held \$505 million and \$692 million, respectively, of financial assets for which the rights have been transferred to third parties; however, the transfers did not qualify as a sale in accordance with U.S. GAAP. These transfers have been recognized as collateralized financing transactions. The transferred assets are recorded in trading assets and loans, and the corresponding liabilities are recorded primarily in short-term borrowings and long-term debt on the Consolidated balance sheets.

## Note 12 - Loans

## Loan accounting framework

The accounting for a loan depends on management's strategy for the loan. The Firm accounts for loans based on the following categories:

- Originated or purchased loans held-for-investment (i.e., "retained")
- Loans held-for-sale
- Loans at fair value

The following provides a detailed accounting discussion of the Firm's loans by category:

## Loans held-for-investment

Originated or purchased loans held-for-investment, including PCD, are recorded at amortized cost, reflecting the principal amount outstanding, net of the following: unamortized deferred loan fees, costs, premiums or discounts; charge-offs; collection of cash; and foreign exchange. Credit card loans also include billed finance charges and fees.

## Interest income

Interest income on performing loans held-for-investment is accrued and recognized as interest income at the contractual rate of interest. Purchase price discounts or premiums, as well as net deferred loan fees or costs, are recognized in interest income over the contractual life of the loan as an adjustment of yield.

The Firm classifies accrued interest on loans, including accrued but unbilled interest on credit card loans, in accrued interest and accounts receivables on the Consolidated balance sheets. For credit card loans, accrued interest once billed is then recognized in the loan balances, with the related allowance recorded in the allowance for credit losses. Changes in the allowance for credit losses on accrued interest on credit card loans are recognized in the provision for credit losses and charge-offs are recognized by reversing interest income. For other loans, the Firm generally does not recognize an allowance for credit losses on accrued interest receivables, consistent with its policy to write them off no later than 90 days past due by reversing interest income.

## Nonaccrual loans

Nonaccrual loans are those on which the accrual of interest has been suspended. Loans (other than credit card loans and certain consumer loans insured by U.S. government agencies) are placed on nonaccrual status and considered nonperforming when full payment of principal and interest is not expected, regardless of delinquency status, or when principal and interest has been in default for a period of 90 days or more, unless the loan is both well-secured and in the process of collection. A loan is determined to be past due when the minimum payment is not received from the borrower by the contractually specified due date or for certain loans (e.g., residential real estate loans), when a monthly payment is due and unpaid for 30 days or more. Finally, collateral-dependent loans are typically maintained on nonaccrual status.

On the date a loan is placed on nonaccrual status, all interest accrued but not collected is reversed against interest income. In addition, the amortization of deferred amounts is suspended. Interest income on nonaccrual loans may be recognized as cash interest payments are received (i.e., on a cash basis) if the recorded loan balance is deemed fully collectible; however, if there is doubt regarding the ultimate collectibility of the recorded loan balance, all interest cash receipts are applied to reduce the carrying value of the loan (the cost recovery method). For consumer loans, application of this policy typically results in the Firm recognizing interest income on nonaccrual consumer loans on a cash basis.

A loan may be returned to accrual status when repayment is reasonably assured and there has been demonstrated performance under the terms of the loan or, if applicable, the terms of the restructured loan.

As permitted by regulatory guidance, credit card loans are generally exempt from being placed on nonaccrual status; accordingly, interest and fees related to credit card loans continue to accrue until the loan is charged off or paid in full.

## Allowance for loan losses

The allowance for loan losses represents the estimated expected credit losses in the held-for-investment loan portfolio at the balance sheet date and is recognized on the balance sheet as a contra asset, which brings the amortized cost to the net carrying value. Changes in the allowance for loan losses are recorded in the provision for credit losses on the Firm's Consolidated statements of income. Refer to Note 13 for further information on the Firm's accounting policies for the allowance for loan losses.

## Charge-offs

Consumer loans are generally charged off or charged down to the lower of the amortized cost or the net realizable value of the underlying collateral (i.e., fair value less estimated costs to sell), with an offset to the allowance for loan losses, upon reaching specified stages of delinquency in accordance with standards established by the FFIEC. Residential real estate loans, unmodified credit card loans and scored business banking loans are generally charged off no later than 180 days past due. Scored auto and closed-end consumer loans, including modified credit card accounts placed on a fixed payment plan, are charged off no later than 120 days past due.

Certain consumer loans are charged off or charged down to their net realizable value earlier than the FFIEC charge-off standards in the following circumstances:

• Loans modified to borrowers experiencing financial difficulty that are determined to be collateral-dependent.

- Loans to borrowers who have experienced an event that suggests a loss is either known or highly certain are subject to accelerated charge-off standards (e.g., residential real estate and auto loans are charged off or charged down within 60 days of receiving notification of a bankruptcy filing).
- Auto loans upon repossession of the automobile.

Other than in certain limited circumstances, the Firm typically does not recognize charge-offs on the government-guaranteed portion of loans.

Wholesale loans are charged off when it is highly certain that a loss has been realized. The determination of whether to recognize a charge-off includes many factors, including the prioritization of the Firm's claim in bankruptcy, expectations of the workout/restructuring of the loan and valuation of the borrower's equity or the loan collateral.

When a loan is charged down to the lower of its amortized cost or the estimated net realizable value of the underlying collateral, the determination of the fair value of the collateral depends on the type of collateral (e.g., securities, real estate). In cases where the collateral is in the form of liquid securities, the fair value is based on quoted market prices or broker quotes. For illiquid securities or other financial assets, the fair value of the collateral is generally estimated using a discounted cash flow model.

For residential real estate loans, collateral values are based upon external valuation sources. When it becomes likely that a borrower is either unable or unwilling to pay, the Firm utilizes a broker's price opinion, appraisal and/or an automated valuation model of the home based on an exterior-only valuation ("exterior opinions"), which is then updated at least every 12 months, or more frequently depending on various market factors. As soon as practicable after the Firm receives the property in satisfaction of a debt (e.g., by taking legal title or physical possession), the Firm generally obtains an appraisal based on an inspection that includes the interior of the home ("interior appraisals"). Exterior opinions and interior appraisals are discounted based upon the Firm's experience with actual liquidation values as compared with the estimated values provided by exterior opinions and interior appraisals, considering statespecific factors.

For commercial real estate loans, collateral values are generally based on appraisals from internal and external valuation sources. Collateral values are typically updated every six to twelve months, either by obtaining a new appraisal or by performing an internal analysis, in accordance with the Firm's policies. The Firm also considers both borrower- and market-specific factors, which may result in obtaining appraisal updates or broker price opinions at more frequent intervals.

## Loans held-for-sale

Loans held-for-sale are measured at the lower of cost or fair value, with valuation changes recorded in noninterest revenue. For consumer loans, the valuation is performed on a portfolio basis. For wholesale loans, the valuation is performed on an individual loan basis.

Interest income on loans held-for-sale is accrued and recognized based on the contractual rate of interest.

Loan origination fees or costs and purchase price discounts or premiums are deferred in a contra loan account until the related loan is sold. The deferred fees or costs and discounts or premiums are an adjustment to the basis of the loan and therefore are included in the periodic determination of the lower of cost or fair value adjustments and/or the gain or loss recognized at the time of sale.

Because these loans are recognized at the lower of cost or fair value, the Firm's allowance for loan losses and chargeoff policies do not apply to these loans. However, loans held-for-sale are subject to the Firm's nonaccrual policies.

## Loans at fair value

Loans for which the fair value option has been elected are measured at fair value, with changes in fair value recorded in noninterest revenue.

Interest income on these loans is accrued and recognized based on the contractual rate of interest. Changes in fair value are recognized in noninterest revenue. Loan origination fees are recognized upfront in noninterest revenue. Loan origination costs are recognized in the associated expense category as incurred.

Because these loans are recognized at fair value, the Firm's allowance for loan losses and charge-off policies do not apply to these loans. However, loans at fair value are subject to the Firm's nonaccrual policies.

Refer to Note 3 for further information on the Firm's elections of fair value accounting under the fair value option. Refer to Note 2 and Note 3 for further information on loans carried at fair value and classified as trading assets.

#### Loan classification changes

Loans in the held-for-investment portfolio that management decides to sell are transferred to the held-forsale portfolio at the lower of cost or fair value on the date of transfer. Credit-related losses are charged against the allowance for loan losses; non-credit related losses such as those due to changes in interest rates or foreign currency exchange rates are recognized in noninterest revenue.

In the event that management decides to retain a loan in the held-for-sale portfolio, the loan is transferred to the held-for-investment portfolio at amortized cost on the date of transfer. These loans are subsequently assessed for impairment based on the Firm's allowance methodology. Refer to Note 13 for a further discussion of the methodologies used in establishing the Firm's allowance for loan losses.

#### Loan modifications

The Firm seeks to modify certain loans in conjunction with its loss mitigation activities. Through the modification, JPMorgan Chase grants one or more concessions to a borrower who is experiencing financial difficulty in order to minimize the Firm's economic loss and avoid foreclosure or repossession of the collateral, and to ultimately maximize payments received by the Firm from the borrower. The concessions granted vary by program and by borrowerspecific characteristics, and may include interest rate reductions, term extensions, other-than-insignificant payment delays or principal forgiveness. Effective January 1, 2023 the Firm adopted the Financial Instruments - Credit Losses: Troubled Debt Restructurings and Vintage Disclosure accounting guidance, which changed the accounting for loan modifications from TDRs to FDMs. Refer to Note 1 for further information.

Loans, except for credit card loans, reported as FDMs are generally placed on nonaccrual status, although in many cases such loans were already on nonaccrual status prior to modification. These loans may be returned to performing status (the accrual of interest is resumed) if the following criteria are met: (i) the borrower has performed under the modified terms for a minimum of six months and/or six payments, and (ii) the Firm has an expectation that repayment of the modified loan is reasonably assured based on, for example, the borrower's debt capacity and level of future earnings, collateral values, LTV ratios, and other current market considerations. In certain limited and welldefined circumstances in which the loan is current at the modification date, such loans are not placed on nonaccrual status at the time of modification.

The allowance for credit losses associated with FDMs is measured using the Firm's established allowance methodology, which considers the expected re-default rates for the modified loans. Refer to Note 13 for further discussion.

For periods ending prior to January 1, 2023, modifications of loans where the Firm granted concessions to a borrower experiencing financial difficulty were accounted for and reported as TDRs. The concessions granted varied by program and by borrower-specific characteristics, and included interest rate reductions, term extensions, payment delays, principal forgiveness, or the acceptance of equity or other assets in lieu of payments. Loans with short-term and other insignificant modifications that were not considered concessions were not TDRs.

Loans modified in TDRs were generally measured for impairment using the Firm's established asset-specific allowance methodology, which considers the expected redefault rates for the modified loans. A loan modified in a TDR generally remained subject to the asset-specific component of the allowance throughout its remaining life, regardless of whether the loan was performing and had been returned to accrual status. Refer to Note 13 for further discussion.

#### **Foreclosed property**

The Firm acquires property from borrowers through loan restructurings, workouts, and foreclosures. Property acquired may include real property (e.g., residential real estate, land, and buildings) and other commercial and personal property (e.g., automobiles, aircraft, railcars, and ships).

The Firm recognizes foreclosed property upon receiving assets in satisfaction of a loan (e.g., by taking legal title or physical possession). For loans collateralized by real property, the Firm generally recognizes the asset received at foreclosure sale or upon the execution of a deed in lieu of foreclosure transaction with the borrower. Foreclosed assets are reported in other assets on the Consolidated balance sheets and initially recognized at fair value less estimated costs to sell. Each quarter the fair value of the acquired property is reviewed and adjusted, if necessary, to the lower of cost or fair value. Subsequent adjustments to fair value are charged/credited to noninterest revenue. Operating expense, such as real estate taxes and maintenance, are charged to other expense.

## Loan portfolio

The Firm's loan portfolio is divided into three portfolio segments, which are the same segments used by the Firm to determine the allowance for loan losses: Consumer, excluding credit card; Credit card; and Wholesale. Within each portfolio segment the Firm monitors and assesses the credit risk in the following classes of loans, based on the risk characteristics of each loan class.

Consumer, excluding credit card	Credit card	Wholesale <sup>(c)(d)</sup>
• Residential real estate <sup>(a)</sup> • Auto and other <sup>(b)</sup>	• Credit card loans	<ul> <li>Secured by real estate</li> <li>Commercial and industrial</li> <li>Other<sup>(e)</sup></li> </ul>

(a) Includes scored mortgage and home equity loans held in CCB and AWM, and scored mortgage loans held in CIB.

(b) Includes scored auto, business banking and consumer unsecured loans as well as overdrafts, primarily in CCB.

(c) Includes loans held in CIB, CB, AWM, Corporate, and risk-rated exposure held in CCB, for which the wholesale methodology is applied when determining the allowance for loan losses.

(d) The wholesale portfolio segment's classes align with loan classifications as defined by the bank regulatory agencies, based on the loan's collateral, purpose, and type of borrower.

(e) Includes loans to SPEs, financial institutions, personal investment companies and trusts, individuals and individual entities (predominantly Global Private Bank clients within AWM and J.P. Morgan Wealth Management within CCB), states and political subdivisions, as well as loans to nonprofits. Refer to Note 14 for more information on SPEs.

#### The following tables summarize the Firm's loan balances by portfolio segment.

Consumer excluding			
credit card	Credit card	Wholesale	Total <sup>(b)(c)</sup>
\$ 397,275 <sup>(a)</sup>	\$ 211,123	\$ 672,472 <sup>(a)</sup>	\$ 1,280,870
487	-	3,498	3,985
12,331 <sup>(a)</sup>	_	26,520	38,851
\$ 410,093	\$ 211,123	\$ 702,490	\$ 1,323,706
	\$ 397,275 <sup>(a)</sup> 487 12,331 <sup>(a)</sup>	credit card         Credit card           \$ 397,275         (a)         \$ 211,123           487         -           12,331         -	credit card         Credit card         Wholesale           \$ 397,275         \$ 211,123         \$ 672,472         (a)           487         -         3,498           12,331         -         26,520

December 31, 2022	Consumer, excluding			
(in millions)	credit card	Credit card	Wholesale	Total <sup>(b)(c)</sup>
Retained	\$ 300,753	\$ 185,175	\$ 603,670	\$ 1,089,598
Held-for-sale	618	_	3,352	3,970
At fair value	10,004	_	32,075	42,079
Total	\$ 311,375	\$ 185,175	\$ 639,097	\$ 1,135,647

(a) Includes loans associated with First Republic consisting of \$90.7 billion of retained loans and \$1.9 billion of loans at fair value in consumer, excluding credit card and \$53.9 billion of retained loans in wholesale.

(b) Excludes \$6.8 billion and \$5.2 billion of accrued interest receivable at December 31, 2023 and 2022, respectively. The Firm wrote off accrued interest receivable of \$49 million and \$39 million for the years ended December 31, 2023 and 2022, respectively.

(c) Loans (other than those for which the fair value option has been elected) are presented net of unamortized discounts and premiums and net deferred loan fees or costs. These amounts were not material as of December 31, 2023 and 2022.

The following tables provide information about the carrying value of retained loans purchased, sold and reclassified to held-for-sale during the periods indicated. Loans that were reclassified to held-for-sale and sold in a subsequent period are excluded from the sales line of this table.

	2023												
Year ended December 31, (in millions)		mer, excluding redit card	Cre	dit card	W	holesale	Total						
Purchases	\$	92,205 <sup>(b)(c)(d)</sup>	\$	_	\$	60,300 <sup>(d)</sup>	\$	152,505					
Sales		2,202		-		43,949		46,151					
Retained loans reclassified to held-for-sale <sup>(a)</sup>		274		-		1,486		1,760					
Retained loans reclassified to held-for-sale <sup>(a)</sup>		274		_		1,486		-					
				202	า								

Year ended December 31, (in millions)		Consumer, excluding credit card Credit card Wholesale						
Purchases	\$	1,625 <sup>(b)(c)</sup>	\$	-	\$	1,088	\$	2,713
Sales		2,884		-		41,934		44,818
Retained loans reclassified to held-for-sale <sup>(a)</sup>		229		-		1,055		1,284

	 2021											
Year ended December 31, (in millions)	er, excluding dit card	Cred	lit card	W	Total							
Purchases	\$ 515 <sup>(b)(c)</sup>	\$	-	\$	1,122	\$	1,637					
Sales	799		-		31,022		31,821					
Retained loans reclassified to held-for-sale <sup>(a)</sup>	1,225		_		2,178		3,403					

(a) Reclassifications of loans to held-for-sale are non-cash transactions.

(b) Includes purchases of residential real estate loans, including the Firm's voluntary repurchases of certain delinquent loans from loan pools as permitted by Government National Mortgage Association ("Ginnie Mae") guidelines for the years ended December 31, 2023, 2022 and 2021. The Firm typically elects to repurchase these delinquent loans as it continues to service them and/or manage the foreclosure process in accordance with applicable requirements of Ginnie Mae, FHA, RHS, and/or VA.

(c) Excludes purchases of retained loans of \$5.1 billion, \$12.4 billion and \$25.8 billion for the years ended December 31, 2023, 2022 and 2021, respectively, which are predominantly sourced through the correspondent origination channel and underwritten in accordance with the Firm's standards.

 (d) Includes loans acquired in the First Republic acquisition consisting of \$91.9 billion in Consumer, excluding credit card and \$59.2 billion in Wholesale. Refer to Note 34 for additional information.

#### Gains and losses on sales of loans

Net gains/(losses) on sales of loans and lending-related commitments (including adjustments to record loans and lendingrelated commitments held-for-sale at the lower of cost or fair value) recognized in noninterest revenue was \$56 million for the year ended December 31, 2023 of which \$62 million was related to loans. Net gains/(losses) on sales of loans and lendingrelated commitments was \$(186) million for the year ended December 31, 2022 of which \$(48) million was related to loans. Net gains/(losses) on sales of loans and lending-related commitments was \$261 million for the year ended December 31, 2021 of which \$253 million was related to loans. In addition, the sale of loans may also result in write downs, recoveries or changes in the allowance recognized in the provision for credit losses.

# Consumer, excluding credit card loan portfolio

Consumer loans, excluding credit card loans, consist primarily of scored residential mortgages, home equity loans and lines of credit, auto and business banking loans, with a focus on serving the prime consumer credit market. These loans include home equity loans secured by junior liens, prime mortgage loans with an interest-only payment period, and certain payment-option loans that may result in negative amortization.

The following table provides information about retained consumer loans, excluding credit card, by class.

December 31, (in millions)	2023	2022
Residential real estate	<b>\$ 326,409</b> <sup>(a)</sup> \$	237,561
Auto and other	70,866	63,192
Total retained loans	\$ 397,275 \$	300,753

(a) Included \$90.7 billion of loans associated with First Republic.

Delinquency rates are the primary credit quality indicator for consumer loans. Loans that are more than 30 days past due provide an early warning of borrowers who may be experiencing financial difficulties and/or who may be unable or unwilling to repay the loan. As the loan continues to age, it becomes more clear whether the borrower is likely to be unable or unwilling to pay. In the case of residential real estate loans, late-stage delinquencies (greater than 150 days past due) are a strong indicator of loans that will ultimately result in a foreclosure or similar liquidation transaction. In addition to delinquency rates, other credit quality indicators for consumer loans vary based on the class of loan, as follows:

- For residential real estate loans, the current estimated LTV ratio, or the combined LTV ratio in the case of junior lien loans, is an indicator of the potential loss severity in the event of default. Additionally, LTV or combined LTV ratios can provide insight into a borrower's continued willingness to pay, as the delinquency rate of high-LTV loans tends to be greater than that for loans where the borrower has equity in the collateral. The geographic distribution of the loan collateral also provides insight as to the credit quality of the portfolio, as factors such as the regional economy, home price changes and specific events such as natural disasters, will affect credit quality. The borrower's current or "refreshed" FICO score is a secondary credit quality indicator for certain loans, as FICO scores are an indication of the borrower's credit payment history. Thus, a loan to a borrower with a low FICO score (less than 660) is considered to be of higher risk than a loan to a borrower with a higher FICO score. Further, a loan to a borrower with a high LTV ratio and a low FICO score is at greater risk of default than a loan to a borrower that has both a high LTV ratio and a high FICO score.
- For scored auto and business banking loans, geographic distribution is an indicator of the credit performance of the portfolio. Similar to residential real estate loans, geographic distribution provides insights into the portfolio performance based on regional economic activity and events.

## **Residential real estate**

Delinquency is the primary credit quality indicator for retained residential real estate loans. The following tables provide information on delinquency and gross charge-offs for the year ended December 31, 2023.

							1	Dece	mber 31, 2	023								
			ī	ſern	n loans by o	origiı	nation yeaı	(f)				 Revolv	ing lo	oans				
(in millions, except ratios)	2023		2022		2021		2020		2019		Prior to 2019	Vithin the revolving period		nverted to erm loans		Total		
Loan delinquency <sup>(a)(b)</sup>																		
Current <sup>(c)</sup>	\$ 23,216	\$	64,366	\$	84,496	\$	55,546	\$	21,530	\$ !	59,563	\$ 7,479	\$	8,151	\$ 32	24,347		
30-149 days past due	33		74		89		70		41		801	49		223		1,380		
150 or more days past due	1		10		17		8		21		456	 5		164		682		
Total retained loans	\$ 23,250	\$	64,450	\$	84,602	\$	55,624	\$	21,592	\$ (	50,820	\$ 7,533	\$	8,538	\$ 32	26,409		
% of 30+ days past due to total retained loans <sup>(d)(e)</sup>	0.15 %	6	0.13 %	ό	0.13 %	6	0.14	%	0.29 %	6	2.04 %	0.72 %	ά	4.53 %		0.63 %		
Gross charge-offs	\$ -	\$	_	\$	-	\$	-	\$	4	\$	167	\$ 26	\$	7	\$	204		

							[	Decei	nber 31, 20	22					
	Term loans by origination year <sup>(f)</sup> Revolving loans														
(in millions, except ratios)	2022		2021		2020		2019		2018	Prior to 2018		Vithin the evolving period		onverted to term loans	Total
Loan delinquency <sup>(a)(b)</sup>															
Current	\$ 39,934	\$	66,072	\$	43,315	\$	15,397	\$	6,339	\$ 49,632	\$	5,589	\$	9,685	\$ 235,963
30-149 days past due	29		11		14		20		20	597		15		208	914
150 or more days past due	1		1		6		10		7	480		4		175	684
Total retained loans	\$ 39,964	\$	66,084	\$	43,335	\$	15,427	\$	6,366	\$ 50,709	\$	5,608	\$	10,068	\$237,561
% of 30+ days past due to total retained loans <sup>(d)</sup>	0.08 %	6	0.02 %	6	0.05 9	6	0.19 9	6	0.42 %	2.07 %		0.34 %	6	3.80 %	0.66

(a) Individual delinquency classifications include mortgage loans insured by U.S. government agencies which were not material at December 31, 2023 and 2022.

(b) At December 31, 2023 and 2022, loans under payment deferral programs offered in response to the COVID-19 pandemic which are still within their deferral period and performing according to their modified terms are generally not considered delinquent.

(c) Included \$6.4 billion, \$26.3 billion, \$21.9 billion, \$14.8 billion, \$7.4 billion, and \$10.9 billion of term loans originated in 2023, 2022, 2021, 2020, 2019 and prior to 2019, respectively, and \$2.5 billion of revolving loans within the revolving period associated with First Republic.

(d) Excludes mortgage loans that are 30 or more days past due insured by U.S. government agencies which were not material at December 31, 2023 and 2022. These amounts have been excluded based upon the government guarantee.

(e) Included \$343 million of 30 or more days past due loans associated with First Republic.

(f) Purchased loans are included in the year in which they were originated.

Approximately 37% of the total revolving loans are senior lien loans; the remaining balance are junior lien loans. The lien position the Firm holds is considered in the Firm's allowance for credit losses. Revolving loans that have been converted to term loans have higher delinquency rates than those that are still within the revolving period. That is primarily because the fully-amortizing payment that is generally required for those products is higher than the minimum payment options available for revolving loans within the revolving period.

#### Nonaccrual loans and other credit quality indicators

The following table provides information on nonaccrual and other credit quality indicators for retained residential real estate loans.

(in millions, except weighted-average data)	Dece	ember 31, 202	3	Dece	ember 31, 2022
Nonaccrual loans <sup>(a)(b)(c)(d)(e)</sup>	\$	3,466		\$	3,745
Current estimated LTV ratios <sup>(f)(g)(h)</sup>					
Greater than 125% and refreshed FICO scores:					
Equal to or greater than 660	\$	72		\$	2
Less than 660		-			_
101% to 125% and refreshed FICO scores:					
Equal to or greater than 660		223			174
Less than 660		4			6
80% to 100% and refreshed FICO scores:					
Equal to or greater than 660		6,491	(I)		12,034
Less than 660		102			184
Less than 80% and refreshed FICO scores:					
Equal to or greater than 660		309,251	(I)		215,096
Less than 660		9,277	(I)		8,659
No FICO/LTV available <sup>(i)</sup>		989			1,406
Total retained loans	\$	326,409	(m)	\$	237,561
Weighted average LTV ratio <sup>(f)(j)</sup>		49 9	%		51 %
Weighted average FICO <sup>(g)(j)</sup>		770			769
Geographic region <sup>(i)(k)</sup>					
California	\$	127,072	(n)	\$	73,112
New York		48,815	(n)		34,471
Florida		22,778	(n)		18,870
Texas		15,506			14,968
Massachusetts		14,213	(n)		6,380
Illinois		10,856			11,296
Colorado		10,800			9,968
Washington		9,923			9,060
New Jersey		8,050			7,108
Connecticut		7,163			5,432
All other		51,233			46,896
Total retained loans	\$	326,409		\$	237,561

(a) Includes collateral-dependent residential real estate loans that are charged down to the fair value of the underlying collateral less costs to sell. The Firm reports, in accordance with regulatory guidance, residential real estate loans that have been discharged under Chapter 7 bankruptcy and not reaffirmed by the borrower ("Chapter 7 loans") as collateral-dependent nonaccrual loans, regardless of their delinquency status. At December 31, 2023, approximately 9% of Chapter 7 residential real estate loans were 30 days or more past due.

(b) Mortgage loans insured by U.S. government agencies excluded from nonaccrual loans were not material at December 31, 2023 and 2022.

(c) Generally, all consumer nonaccrual loans have an allowance. In accordance with regulatory guidance, certain nonaccrual loans that are considered collateral-dependent have been charged down to the lower of amortized cost or the fair value of their underlying collateral less costs to sell. If the value of the underlying collateral improves subsequent to charge down, the related allowance may be negative.

(d) Interest income on nonaccrual loans recognized on a cash basis was \$180 million and \$175 million for the years ended December 31, 2023 and 2022, respectively.

(e) Generally excludes loans under payment deferral programs offered in response to the COVID-19 pandemic.

(f) Represents the aggregate unpaid principal balance of loans divided by the estimated current property value. Current property values are estimated, at a minimum, quarterly, based on home valuation models using nationally recognized home price index valuation estimates incorporating actual data to the extent available and forecasted data where actual data is not available. Current estimated combined LTV for junior lien home equity loans considers all available lien positions, as well as unused lines, related to the property.

(g) Refreshed FICO scores represent each borrower's most recent credit score, which is obtained by the Firm on at least a quarterly basis.

(h) Includes residential real estate loans, primarily held in LLCs in AWM that did not have a refreshed FICO score. These loans have been included in a FICO band based on management's estimation of the borrower's credit quality.

(i) Included U.S. government-guaranteed loans as of December 31, 2023 and 2022.

(j) Excludes loans with no FICO and/or LTV data available.

(k) The geographic regions presented in the table are ordered based on the magnitude of the corresponding loan balances at December 31, 2023.

(I) Included \$1.1 billion in equal to or greater than 660 FICO scores within 80% to 100% LTV ratio, and \$87.9 billion and \$1.1 billion in equal to or greater than 660 and less than 660 FICO scores, respectively, within less than 80% LTV ratio associated with First Republic.

(m) Included 90.7 billion of loans associated with First Republic.

(n) Included \$54.9 billion, \$14.9 billion, \$3.5 billion, and \$7.8 billion in California, New York, Florida and Massachusetts, respectively, associated with First Republic.

## Loan modifications

The Firm grants certain modifications of residential real estate loans to borrowers experiencing financial difficulty, which effective January 1, 2023, are reported as FDMs. The Firm's proprietary modification programs as well as government programs, including U.S. GSE programs, that generally provide various modifications to borrowers experiencing financial difficulty including, but not limited to, interest rate reductions, term extensions, other-thaninsignificant payment delay and principal forgiveness that would otherwise have been required under the terms of the original agreement, are considered FDMs.

#### Financial effects of FDMs

For the year ended December 31, 2023, residential real estate FDMs were \$136 million. The financial effects of the FDMs, which were predominantly in the form of term extensions and interest rate reductions, included extending the weighted-average life of the loans by 20 years, and reducing the weighted-average contractual interest rate from 7.21% to 4.44% for the year ended December 31, 2023. There were no additional commitments to lend to borrowers experiencing financial difficulty whose loans have been modified as FDMs.

In addition to FDMs, the Firm also had \$69 million of loans subject to a trial modification, and \$9 million of Chapter 7 loans for the year ended December 31, 2023. The changes to the TDR accounting guidance eliminated the TDR reasonably expected and concession assessment criteria. Accordingly, trial modifications and Chapter 7 loans were considered TDRs, but not FDMs. Refer to Note 1 for further information.

#### Payment status of FDMs and redefaults

For the year ended December 31, 2023, residential real estate FDMs of \$29 million were 30 or more days past due and FDMs that re-defaulted were \$17 million.

#### Nature and extent of TDRs

For periods ending prior to January 1, 2023, modifications of residential real estate loans where the Firm granted concessions to borrowers who were experiencing financial difficulty were generally accounted for and reported as TDRs. Loans with short-term or other insignificant modifications that were not considered concessions were not TDRs. For the years ended December 31, 2022 and 2021, new TDRs were \$362 million and \$866 million, and there were no additional commitments to lend to borrowers whose residential real estate loans were modified in TDRs.

The Firm's proprietary modification programs as well as government programs, including U.S. GSE programs, generally provide various concessions to financially troubled borrowers including, but not limited to, interest rate reductions, term or payment extensions and delays of principal and/or interest payments that would otherwise have been required under the terms of the original agreement.

The following table provides information about how residential real estate loans were modified in TDRs during

the period presented. This table excludes loans with shortterm or other insignificant modifications that are not considered concessions.

Year ended December 31,	2022	2021
Number of loans approved for a trial modification	3,902	6,246
Number of loans permanently modified	4,182	4,588
Concession granted: <sup>(a)</sup>		
Interest rate reduction	54 %	74 %
Term or payment extension	67	53
Principal and/or interest deferred	10	23
Principal forgiveness	1	2
Other <sup>(b)</sup>	37	36

(a) Represents concessions granted in permanent modifications as a percentage of the number of loans permanently modified. The sum of the percentages exceeds 100% because predominantly all of the modifications include more than one type of concession. Concessions offered on trial modifications are generally consistent with those granted on permanent modifications.

(b) Includes variable interest rate to fixed interest rate modifications and payment delays that meet the definition of a TDR.

#### Financial effects of TDRs and redefaults

The following table provides information about the financial effects of the various concessions granted in modifications of residential real estate loans and about redefaults of certain loans modified in TDRs for the periods presented. The following table presents only the financial effects of permanent modifications and does not include temporary concessions offered through trial modifications. This table also excludes loans with short-term or other insignificant modifications that were not considered concessions.

Year ended December 31, (in millions, except weighted - average data)	2022	2021
Weighted-average interest rate of loans with interest rate reductions - before TDR	4.75 %	4.54 %
Weighted-average interest rate of loans with interest rate reductions - after TDR	3.35	2.92
Weighted-average remaining contractual term (in years) of loans with term or payment extensions - before TDR	22	23
Weighted-average remaining contractual term (in years) of loans with term or payment extensions - after TDR	38	38
Charge-offs recognized upon permanent modification	\$ 1	\$ _
Principal deferred	16	28
Principal forgiven	2	1
Balance of loans that redefaulted within one year of permanent modification <sup>(a)</sup>	\$ 147	\$ 160

(a) Represents loans permanently modified in TDRs that experienced a payment default in the periods presented, and for which the payment default occurred within one year of the modification. The dollar amounts presented represent the balance of such loans at the end of the reporting period in which such loans defaulted.

#### Active and suspended foreclosure

At December 31, 2023 and 2022, the Firm had residential real estate loans, excluding those insured by U.S. government agencies, with a carrying value of \$566 million and \$565 million, respectively, that were not included in REO, but were in the process of active or suspended foreclosure.

## Auto and other

Delinquency is the primary credit quality indicator for retained auto and other loans. The following tables provide information on delinquency and gross charge-offs for the year ended December 31, 2023.

								Dece	embe	er 31, 202	3							
		Term loans by origination year												Revolving loans				
(in millions, except ratios)	2023 202		2022	22 2021			2020 2019			Prior to 2019		Within the revolving period		Converted to term loans		Total		
Loan delinquency																		
Current	\$ 30,3	328	\$	14,797	\$	12,825	\$	6,538	\$	1,777	\$	511	\$	2,984	\$	102	\$6	9,862
30-119 days past due	2	276		279		231		78		43		17		19		24		967
120 or more days past due		1		1		7		8		_		-		3		17		37
Total retained loans	\$ 30,0	605	\$	15,077	\$	13,063	\$	6,624	\$	1,820	\$	528	\$	3,006	\$	143	\$7	0,866
% of 30+ days past due to total retained loans <sup>(a)</sup>	0	.91 %	,	1.86	%	1.75	%	1.15	%	2.36 %	þ	3.22 %	_	0.73 %	ό	28.67 %		1.39 %
Gross charge-offs	\$	333	\$	297	\$	161	\$	53	\$	35	\$	64	\$	_	\$	4	\$	947

		December 31, 2022													
				Terr	n loans by	origina	ation year					Revolv	ing	loans	
(in millions, except ratios)	2022 2021			2020		2019		2018		Prior to 2018	Within the revolving period	Converted to term loans		Total	
Loan delinquency															
Current	\$22,187	\$	20,212	\$	11,401	\$	3,991	\$	1,467	\$	578	\$ 2,342	\$	118	\$62,296
30-119 days past due	263		308		100		68		33		17	12		10	811
120 or more days past due	-		53		24		-		-		1	2		5	85
Total retained loans	\$22,450	\$	20,573	\$	11,525	\$	4,059	\$	1,500	\$	596	\$ 2,356	\$	133	\$63,192
% of 30+ days past due to total retained loans <sup>(a)</sup>	1.17	%	1.15	%	0.83	%	1.68	6	2.20 9	6	3.02 %	0.59 %	ó	11.28 %	1.18 9

(a) At December 31, 2023 and 2022, auto and other loans excluded \$20 million and \$153 million, respectively, of PPP loans guaranteed by the SBA that are 30 or more days past due. These amounts have been excluded based upon the SBA guarantee.

#### Nonaccrual and other credit quality indicators

The following table provides information on nonaccrual and other credit quality indicators for retained auto and other consumer loans.

		Total Auto	an	d other
	De	cember 31,	De	ecember 31,
(in millions)		2023		2022
Nonaccrual loans <sup>(a)(b)(c)</sup>	\$	177	\$	129
Geographic region <sup>(d)</sup>				
California	\$	10,959	\$	9,689
Texas		8,502		7,216
Florida		5,684		4,847
New York		4,938		4,345
Illinois		3,147		2,839
New Jersey		2,609		2,219
Georgia		1,912		1,708
Pennsylvania		1,900		1,822
Arizona		1,779		1,551
North Carolina		1,714		1,481
All other		27,722		25,475
Total retained loans	\$	70,866	\$	63,192

(a) At December 31, 2023 and 2022, nonaccrual loans excluded \$15 million and \$101 million, respectively, of PPP loans 90 or more days past due and guaranteed by the SBA, of which \$15 million and \$76 million, respectively, were no longer accruing interest based on the guidelines set by the SBA. Typically the principal balance of the loans is insured and interest is guaranteed at a specified reimbursement rate subject to meeting the guidelines set by the SBA. There were no loans that were not guaranteed by the SBA that are 90 or more days past due and still accruing interest at December 31, 2023 and 2022.

- (b) Generally, all consumer nonaccrual loans have an allowance. In accordance with regulatory guidance, certain nonaccrual loans that are considered collateral-dependent have been charged down to the lower of amortized cost or the fair value of their underlying collateral less costs to sell. If the value of the underlying collateral improves subsequent to charge down, the related allowance may be negative.
- (c) Interest income on nonaccrual loans recognized on a cash basis was not material for the years ended December 31, 2023 and 2022.
- (d) The geographic regions presented in this table are ordered based on the magnitude of the corresponding loan balances at December 31, 2023.

## Loan modifications

The Firm grants certain modifications of auto and other loans to borrowers experiencing financial difficulty, which effective January 1, 2023, are reported as FDMs. For the year ended December 31, 2023, auto and other FDMs were not material and there were no additional commitments to lend to borrowers modified as FDMs.

For periods ending prior to January 1, 2023, modifications of auto and other loans where the Firm granted concessions to borrowers who were experiencing financial difficulty were generally accounted for and reported as TDRs. Loans with short-term or other insignificant modifications that were not considered concessions were not TDRs. For the years ended December 31, 2022 and 2021, auto and other TDRs were not material.

# Credit card loan portfolio

The credit card portfolio segment includes credit card loans originated and purchased by the Firm. Delinquency rates are the primary credit quality indicator for credit card loans as they provide an early warning that borrowers may be experiencing difficulties (30 days past due); information on those borrowers that have been delinquent for a longer period of time (90 days past due) is also considered. In addition to delinquency rates, the geographic distribution of the loans provides insight as to the credit quality of the portfolio based on the regional economy.

While the borrower's credit score is another general indicator of credit quality, the Firm does not view credit scores as a primary indicator of credit quality because the borrower's credit score tends to be a lagging indicator. The distribution of such scores provides a general indicator of credit quality trends within the portfolio; however, the score does not capture all factors that would be predictive of future credit performance. Refreshed FICO score information, which is obtained at least quarterly, for a statistically significant random sample of the credit card portfolio is indicated in other credit quality indicators. FICO is considered to be the industry benchmark for credit scores.

The Firm generally originates new credit card accounts to prime consumer borrowers. However, certain cardholders' FICO scores may decrease over time, depending on the performance of the cardholder and changes in the credit score calculation.

The following tables provide information on delinquency and gross charge-offs for the year ended December 31, 2023.

	December 31, 2023											
(in millions, except ratios)	Within tl	ne revolving period	Conve	rted to term loans		Total						
Loan delinquency												
Current and less than 30 days past due and still accruing	\$	205,731	\$	882	\$	206,613						
30-89 days past due and still accruing		2,217		84		2,301						
90 or more days past due and still accruing		2,169		40		2,209						
Total retained loans	\$	210,117	\$	1,006	\$	211,123						
Loan delinquency ratios												
% of 30+ days past due to total retained loans		2.09 %	6	12.33	%	2.14 %						
% of 90+ days past due to total retained loans		1.03		3.98		1.05						
Gross charge-offs	\$	5,325	\$	166	\$	5,491						
			Dece	ember 31, 2022								
(in millions, except ratios)	2,217     84       2,169     40       \$     210,117 \$       1,006 \$       2.09 %     12.33 %       1.03     3.98			Total								
Loan delinquency												
Current and less than 30 days past due and still accruing	\$	181,793	\$	696	\$	182,489						
30-89 days past due and still accruing		1,356		64		1,420						
90 or more days past due and still accruing		1,230		36		1,266						
Total retained loans	\$	184,379	\$	796	\$	185,175						
Loan delinquency ratios												
% of 30+ days past due to total retained loans		1.40 %	6	12.56	%	1.45 %						
% of 90+ days past due to total retained loans		0.67		4.52		0.68						

## *Other credit quality indicators* The following table provides information on other credit quality indicators for retained credit card loans.

(in millions, except ratios)	December 31, 2023	;	December 31, 2022
Geographic region <sup>(a)</sup>			
California	\$ 32,652	\$	28,154
Texas	22,086		19,171
New York	16,915		15,046
Florida	15,103		12,905
Illinois	11,364		10,089
New Jersey	8,688		7,643
Ohio	6,424		5,792
Colorado	6,307		5,493
Pennsylvania	6,088		5,517
Arizona	5,209		4,487
All other	80,287		70,878
Total retained loans	\$ 211,123	\$	185,175
Percentage of portfolio based on carrying value with estimated refreshed FICO scores			
Equal to or greater than 660	85.8 %	б	86.8 %
Less than 660	14.0		13.0
No FICO available	0.2		0.2

(a) The geographic regions presented in the table are ordered based on the magnitude of the corresponding loan balances at December 31, 2023.

## Loan modifications

The Firm grants certain modifications of credit card loans to borrowers experiencing financial difficulty, which effective January 1, 2023, are reported as FDMs. These modifications may involve placing the customer's credit card account on a fixed payment plan, generally for 60 months, which typically includes reducing the interest rate on the credit card account. If the borrower does not make the contractual payments when due under the modified payment terms, the credit card loan continues to age and will be charged-off in accordance with the Firm's standard charge-off policy. In most cases, the Firm does not reinstate the borrower's line of credit.

## Financial effects of FDMs

The following table provides information on credit card loan modifications considered FDMs.

Year ended December 31, 2023 (in millions)	Amortized cost basis	% of loan modifications to total retained credit card loans	Financial effect of loan modification
Loan modification			
Term extension and interest rate reduction $^{(a)(b)}$	\$ 648	0.31 %	Term extension with a reduction in the weighted average contractual interest rate from 23.19% to 3.64%
Total	\$ 648		

(a) Term extension includes credit card loans whose terms have been modified under long-term programs by placing the customer's credit card account on a fixed payment plan.

(b) The interest rates represent weighted average at enrollment.

For the year ended December 31, 2023, the Firm also had \$27 million of credit card loans subject to trial modifications. The changes to the TDR accounting guidance eliminated the TDR reasonably expected and concession assessment criteria. Accordingly, trial modifications are not considered FDMs.

#### Payment status of FDMs and redefaults

The following table provides information on the payment status of FDMs during the year ended December 31, 2023.

Year ended December 31, 2023 (in millions)	 mortized ost basis
Current and less than 30 days past due and still accruing	\$ 558
30-89 days past due and still accruing	59
90 or more days past due and still accruing	31
Total	\$ 648

There were \$50 million FDMs that re-defaulted during the year ended December 31, 2023 which were a combination of term extension and interest rate reduction.

For credit card loans modified as FDMs, payment default is deemed to have occurred when the borrower misses two consecutive contractual payments. Defaulted modified credit card loans remain in the modification program and continue to be charged off in accordance with the Firm's standard charge-off policy.

## Financial effects of TDRs and redefaults

For periods ending prior to January 1, 2023, modifications of credit card loans where the Firm granted concessions to borrowers who were experiencing financial difficulty were generally accounted for and reported as TDRs. The Firm granted concessions for most of the credit card loans under long-term programs. These concessions involved placing the customer's credit card account on a fixed payment plan, generally for 60 months, and typically included reducing the interest rate on the credit card account. Substantially all modifications under the Firm's long-term programs were considered to be TDRs. Loans with short-term or other insignificant modifications that were not considered concessions were not reported as TDRs.

The following table provides information about the financial effects of the concessions granted on credit card loans modified in TDRs and redefaults for the periods presented. For all periods disclosed, new enrollments were less than 1% of total retained credit card loans.

Year ended December 31, (in millions, except weighted-average data)	2022		2021
Balance of new TDRs <sup>(a)</sup>	\$ 418	\$	393
Weighted-average interest rate of loans - before TDR	19.86 %	b	17.75 %
Weighted-average interest rate of loans - after TDR	4.13		5.14
Balance of loans that redefaulted within one year of modification <sup>(b)</sup>	\$ 34	\$	57

(a) Represents the outstanding balance prior to modification.

(b) Represents loans modified in TDRs that experienced a payment default in the periods presented, and for which the payment default occurred within one year of the modification. The amounts presented represent the balance of such loans as of the end of the quarter in which they defaulted.

For credit card loans modified in TDRs, payment default was deemed to have occurred when the borrower missed two consecutive contractual payments. Defaulted modified credit card loans remained in the modification program and continued to be charged of in accordance with the Firm's standard charge-off policy.

# Wholesale loan portfolio

Wholesale loans include loans made to a variety of clients, ranging from large corporate and institutional clients to high-net-worth individuals.

The primary credit quality indicator for wholesale loans is the internal risk rating assigned to each loan. Risk ratings are used to identify the credit quality of loans and differentiate risk within the portfolio. Risk ratings on loans consider the PD and the LGD. The PD is the likelihood that a loan will default. The LGD is the estimated loss on the loan that would be realized upon the default of the borrower and takes into consideration collateral and structural support for each credit facility.

Management considers several factors to determine an appropriate internal risk rating, including the obligor's debt capacity and financial flexibility, the level of the obligor's earnings, the amount and sources for repayment, the level and nature of contingencies, management strength, and the industry and geography in which the obligor operates. The Firm's internal risk ratings generally align with the qualitative characteristics (e.g., borrower capacity to meet financial commitments and vulnerability to changes in the economic environment) defined by S&P and Moody's, however the quantitative characteristics (e.g., PD and LGD) may differ as they reflect internal historical experiences and assumptions. The Firm generally considers internal ratings with qualitative characteristics equivalent to BBB-/Baa3 or higher as investment grade, and these ratings have a lower PD and/or lower LGD than non-investment grade ratings.

Noninvestment-grade ratings are further classified as noncriticized and criticized, and the criticized portion is further subdivided into performing and nonaccrual loans, representing management's assessment of the collectibility of principal and interest. Criticized loans have a higher PD than noncriticized loans. The Firm's definition of criticized aligns with the U.S. banking regulatory definition of criticized exposures, which consist of special mention, substandard and doubtful categories. Refer to Note 1 for additional information.

Risk ratings are reviewed on a regular and ongoing basis by Credit Risk Management and are adjusted as necessary for updated information affecting the obligor's ability to fulfill its obligations.

As noted above, the risk rating of a loan considers the industry in which the obligor conducts its operations. As part of the overall credit risk management framework, the Firm focuses on the management and diversification of its industry and client exposures, with particular attention paid to industries with an actual or potential credit concern. Refer to Note 4 for further detail on industry concentrations.

Internal risk rating is the primary credit quality indicator for retained wholesale loans. The following tables provide information on internal risk rating and gross charge-offs for the year ended December 31, 2023.

December 31.	 Secured b	y rea	al estate	 Commercial a	and ir	Idustrial	 Oth	er <sup>(b)</sup>		 Total retai	ned	loans
(in millions, except ratios)	2023		2022	2023		2022	2023		2022	2023		2022
Loans by risk ratings												
Investment-grade	\$ 120,405	\$	99,552	\$ 72,624	\$	76,275	\$ 265,809	\$	249,585	\$ 458,838	\$	425,412
Noninvestment- grade:												
Noncriticized	34,241		23,272	80,637		81,393	75,178		57,888	190,056		162,553
Criticized performing	7,291		3,662	12,684		8,974	1,257		1,106	21,232		13,742
Criticized nonaccrual	401		246	1,221		1,018	724		699	2,346		1,963
Total noninvestment- grade	41,933		27,180	94,542		91,385	77,159		59,693	213,634		178,258
Total retained loans <sup>(a)</sup>	\$ 162,338	\$	126,732	\$ 167,166	\$	167,660	\$ 342,968	\$	309,278	\$ 672,472	\$	603,670
% of investment-grade to total retained loans	74.17 %	б	78.55 %	43.44 %		45.49 %	77.50 %		80.70 %	68.23 %		70.47 %
% of total criticized to total retained loans	4.74		3.08	8.32		5.96	0.58		0.58	3.51		2.60
% of criticized nonaccrual to total retained loans	0.25		0.19	0.73		0.61	0.21		0.23	0.35		0.33

(a) As of December 31, 2023 included \$33.8 billion of Secured by real estate loans, \$3.0 billion of Commercial and industrial loans, and \$17.1 billion of Other loans associated with First Republic.

(b) Includes loans to SPEs, financial institutions, personal investment companies and trusts, individuals and individual entities (predominantly Global Private Bank clients within AWM and J.P. Morgan Wealth Management within CCB), states and political subdivisions, as well as loans to nonprofits. As of December 31, 2023, predominantly consisted of \$106.9 billion to individuals and individual entities, \$91.2 billion to SPEs, and \$87.5 billion to financial institutions, Refer to Note 14 for more information on SPEs.

		Secured by real estate December 31, 2023																
		Term loans by origination year													Revolving loans			
(in millions)		2023		2022		2021		2020		2019	Pi	rior to 2019		Vithin the revolving period		onverted to erm loans		Total
Loans by risk ratings																		
Investment-grade	\$	10,687	\$	28,874	\$	25,784	\$	16,820	\$	15,677	\$	21,108	\$	1,455	\$	-	\$	120,405
Noninvestment-grade		4,477		12,579		7,839		3,840		3,987		7,918		1,291		2		41,933
Total retained loans <sup>(a)</sup>	\$	15,164	\$	41,453	\$	33,623	\$	20,660	\$	19,664	\$	29,026	\$	2,746	\$	2	\$	162,338
Gross charge-offs	\$	20	\$	48	\$	22	\$	-	\$	23	\$	78	\$	-	\$	1	\$	192

		Secured by real estate December 31, 2022																
		Term loans by origination year													Revolving loans			
(in millions)		2022				2020		2019		2018		Prior to 2018		Within the revolving period		Converted to term loans		Total
Loans by risk ratings																		
Investment-grade	\$	24,134	\$	22,407	\$	14,773	\$	14,666	\$	5,277	\$	17,289	\$	1,006	\$	-	\$	99,552
Noninvestment-grade		6,072		5,602		3,032		3,498		2,395		5,659		920		2		27,180
Total retained loans	\$	30,206	\$	28,009	\$	17,805	\$	18,164	\$	7,672	\$	22,948	\$	1,926	\$	2	\$	126,732

(a) As of December 31, 2023 included \$3.3 billion, \$11.2 billion, \$6.2 billion, \$4.3 billion, \$2.9 billion, and \$5.1 billion of retained loans originated in 2023, 2022, 2021, 2020, 2019 and prior to 2019, respectively, and \$838 million of revolving loans within the revolving period associated with First Republic.

						Cor	nme	rcial and inc	dus	strial					
						I	Dece	ember 31, 2	02	3					
			Ter	m loans by	orig	ination yea	r					Revolv	/ing	loans	
(in millions)	2023	2022		2021		2020		2019	F	Prior to 2019	 ,	Within the revolving period	(	Converted to term loans	Total
Loans by risk ratings	2025	2022		2021		2020		2017				period		louiis	 , otai
Investment-grade	\$ 14,875	\$ 10,642	\$	4,276	\$	2,291	\$	1,030	9	\$ 1,115	5	38,394	ı \$	1	\$ 72,624
Noninvestment-grade	18,890	16,444		9,299		1,989		1,144		1,006		45,696	; ;	74	94,542
Total retained loans <sup>(a)</sup>	\$ 33,765	\$ 27,086	\$	13,575	\$	4,280	\$	2,174	. 9	\$ 2,121	. ş	84,090	)\$	75	\$ 167,166
Gross charge-offs	\$ 25	\$ 8	\$	110	\$	55	\$	2	9	\$ 12	5	5 259	)\$	8	\$ 479
						Cor	nme	ercial and inc	dus	strial					
							Dece	ember 31, 2	02	2					
		-	Tern	n loans by o	rigir	nation year						Revolvi	ng lo	ans	
(in millions)	2022	2021		2020		2019		2018		Prior to 2018	n	ithin the evolving period		nverted to erm loans	Total
Loans by risk ratings															
Investment-grade	\$ 21,072	\$ 8,338	\$	3,045	\$	1,995	\$	748	\$	989	\$	40,087	\$	1	\$ 76,275
Noninvestment-grade	24,088	12,444		3,459		2,506		525		1,014		47,267		82	91,385

(a) As of December 31, 2023, included \$364 million, \$568 million, \$471 million, \$212 million, \$53 million, and \$121 million of retained loans originated in 2023, 2022, 2021, 2020, 2019 and prior to 2019, respectively, and \$1.2 billion of revolving loans within the revolving period and \$12 million converted to term loans associated with First Republic.

4,501 \$

1,273 \$

Other<sup>(a)</sup>

2,003

\$

87,354 \$

83

\$ 167,660

6,504 \$

	Other <sup>(a)</sup>															
							I	Dec	ember 31, 2	023						
	Term loans by origination year												Revolvi	ng Ic	ans	
(in millions)	2023		2022		2021		2020		2019	Pri	or to 2019		Within the revolving period		nverted to erm loans	Total
Loans by risk ratings																
Investment-grade	\$ 38,338	\$	18,034	\$	10,033	\$	10,099	\$	3,721	\$	6,662	\$	176,728	\$	2,194	\$ 265,809
Noninvestment-grade	14,054		8,092		6,169		2,172		811		2,001		43,801		59	77,159
Total retained loans <sup>(b)</sup>	\$ 52,392	\$	26,126	\$	16,202	\$	12,271	\$	4,532	\$	8,663	\$	220,529	\$	2,253	\$ 342,968
Gross charge-offs	\$ 5	\$	298	\$	8	\$	8	\$	-	\$	8	\$	13	\$	_	\$ 340

								[	Dece	ember 31, 2	022						
	Term loans by origination year														ng lo	oans	
(in millions)		2022		2021		2020		2019		2018	Pr	ior to 2018		Vithin the revolving period		onverted to erm loans	Total
Loans by risk ratings																	
Investment-grade	\$	32,121	\$	15,864	\$	13,015	\$	4,529	\$	2,159	\$	7,251	\$	171,049	\$	3,597	\$ 249,585
Noninvestment-grade		16,829		7,096		1,821		699		451		475		32,240		82	59,693
Total retained loans	\$	48,950	\$	22,960	\$	14,836	\$	5,228	\$	2,610	\$	7,726	\$	203,289	\$	3,679	\$ 309,278

(a) Includes loans to SPEs, financial institutions, personal investment companies and trusts, individuals and individual entities (predominantly Global Private Bank clients within AWM and J.P. Morgan Wealth Management within CCB), states and political subdivisions, as well as loans to nonprofits. Refer to Note 14 for more information on SPEs.

(b) As of December 31, 2023, included \$610 million, \$1.0 billion, \$820 million, \$1.1 billion, \$244 million, and \$1.4 billion of retained loans originated in 2023, 2022, 2021, 2020, 2019 and prior to 2019, respectively, and \$11.8 billion of revolving loans within the revolving period and \$56 million converted to term loans associated with First Republic.

**Total retained loans** 

\$

45,160 \$

20,782 \$

The following table presents additional information on retained loans secured by real estate within the Wholesale portfolio, which consists of loans secured wholly or substantially by a lien or liens on real property at origination. Multifamily lending includes financing for acquisition, leasing and construction of apartment buildings. Other commercial lending largely includes financing for acquisition, leasing and construction, largely for office, retail and industrial real estate. Included in secured by real estate loans is \$10.2 billion and \$6.4 billion as of December 31, 2023 and 2022, respectively, of construction and development loans made to finance land development and on-site construction of commercial, industrial, residential, or farm buildings.

		Mu	ltifan	nily	Other Co	mm	nercial	٦	Total retained lo real e		
December 31, (in millions, except ratios)		2023		2022	2023		2022		2023		2022
Retained loans secured by real estate	\$ 1	100,725	\$	79,139	\$ 61,613	\$	47,593	\$	162,338 <sup>(a</sup>	) \$	126,732
Criticized		3,596		1,916	4,096		1,992		7,692		3,908
% of criticized to total retained loans secured by real estate		3.57	%	2.42 %	6.65 %	)	4.19 %		4.74 %		3.08 %
Criticized nonaccrual	\$	76	\$	51	\$ 325	\$	195	\$	401	\$	246
% of criticized nonaccrual loans to total retained loans secured by real estate		0.08	%	0.06 %	0.53 %	)	0.41 %		0.25 %		0.19 %

(a) Included \$20.7 billion and \$13.1 billion of Multifamily and Other commercial loans, respectively, associated with First Republic.

#### Geographic distribution and delinquency

The following table provides information on the geographic distribution and delinquency for retained wholesale loans.

	 Secured by	rea	al estate	 Comn and in		 Oth	ner		 To retaine	tal ed lo	ans
December 31, (in millions)	2023		2022	2023	2022	2023		2022	2023		2022
Loans by geographic distribution <sup>(a)(b)</sup>											
Total U.S.	\$ 159,499	\$	123,740	\$ 127,638	\$ 125,324	\$ 262,499	\$	230,525	\$ 549,636	\$	479,589
Total non-U.S.	2,839		2,992	39,528	42,336	80,469		78,753	122,836		124,081
Total retained loans	\$ 162,338	\$	126,732	\$ 167,166	\$ 167,660	\$ 342,968	\$	309,278	\$ 672,472	\$	603,670
Loan delinquency											
Current and less than 30 days past due and still accruing	\$ 161,314	\$	126,083	\$ 164,899	\$ 165,415	\$ 341,128	\$	307,511	\$ 667,341	\$	599,009
30-89 days past due and still accruing	473		402	884	1,127	1,090		1,015	2,447		2,544
90 or more days past due and still accruing <sup>(c)</sup>	150		1	162	100	26		53	338		154
Criticized nonaccrual <sup>(c)</sup>	401		246	1,221	1,018	724		699	2,346		1,963
Total retained loans	\$ 162,338	\$	126,732	\$ 167,166	\$ 167,660	\$ 342,968	\$	309,278	\$ 672,472	\$	603,670

(a) The U.S. and non-U.S. distribution is determined based predominantly on the domicile of the borrower.

(b) Borrowers associated with First Republic are predominantly domiciled in the U.S.

(c) Represents loans that are considered well-collateralized and therefore still accruing interest.

#### **Nonaccrual loans**

The following table provides information on retained wholesale nonaccrual loans.

December 31.	 Secured by r	eal estate	 Commercial and industrial		 Other		Total retained loans	
(in millions)	2023	2022	<b>2023</b> 2	022	2023	2022	2023	2022
Nonaccrual loans								
With an allowance	\$ 129	\$ 172	\$ 776 \$	686	\$ 492 \$	487	\$ 1,397 \$	1,345
Without an allowance <sup>(a)</sup>	272	74	445	332	232	212	949	618
Total nonaccrual loans <sup>(b)</sup>	\$ 401	\$ 246	\$ <b>1,221</b> \$ 1,	018	\$ 724 \$	699	\$ 2,346 \$	1,963

(a) When the discounted cash flows or collateral value equals or exceeds the amortized cost of the loan, the loan does not require an allowance. This typically occurs when the loans have been partially charged off and/or there have been interest payments received and applied to the loan balance.

(b) Interest income on nonaccrual loans recognized on a cash basis were not material for the years ended December 31, 2023 and 2022.

### Loan modifications

The Firm grants certain modifications of wholesale loans to borrowers experiencing financial difficulty, which effective January 1, 2023, are reported as FDMs.

## Financial effects of FDMs

The following tables provide information by loan class about modifications considered FDMs.

		Secured by real es	tate
		Year ended December	31, 2023
(in millions)	Amortized cost basis	% of loan modifications to total retained Real Estate loans	Financial effect of loan modification
Loan modification			
Single modifications			
Term extension	\$ 149	0.09 %	Extended loans by a weighted average of 14 months
Other-than-insignificant payment deferral	3	- %	Provided payment deferrals with delayed amounts primarily re-amortized over the remaining life of the loan
Multiple modifications			
Interest rate reduction and term extension	3	- %	Reduced weighted average contractual interest by 350 bps and extended loans by a weighted average of 3 months
Other-than-insignificant payment deferral and interest rate reduction	 5	- %	Provided payment deferrals with delayed amounts primarily recaptured at maturity and reduced weighted average contractual interest by 184 bps
Total	\$ 160		
	 	Commercial and indu Year ended December 3 % of loan modifications to total	
(in millions)	Amortized cost basis	retained Commercial and industrial loans	Financial effect of loan modification
Loan modification			
Single modifications			
Term extension	\$ 916	0.55 %	Extended loans by a weighted average of 17 months
Other-than-insignificant payment deferral	402	0.24 %	Provided payment deferrals with delayed amounts primarily recaptured at the end of the deferral period
Multiple modifications			
Other-than-insignificant payment deferral and term extension	\$ 35	0.02 %	Provided payment deferrals with delayed amounts primarily re-amortized over the remaining life of the loan and extended loans by a weighted-average of 7 months
Other-than-insignificant payment deferral and interest rate reduction and term extension	2	- %	Provided payment deferrals with delayed amounts primarily re-amortized over the remaining life of the loan, reduced weighted average contractual interest by 75 bps and extended loans by a weighted average of 29 months
Term extension and principal forgiveness	7	- %	Extended loans by a weighted average of 76 months and reduced amortized cost basis of the loans by \$5 million
	7	- %	Extended loans by a weighted average of 76 months and reduced amortized cost basis of the loans by \$5 million Reduced weighted average contractual interest rate over the life of the loan as a result of converting from variable to fixed rate and extended loans by a weighted average of 16 months

		Other Year ended December 3	31, 2023
(in millions)	 Amortized cost basis	% of loan modifications to total retained Other loans	Financial effect of loan modification
Loan modification			
Single modifications			
Interest rate reduction	\$ 9	- %	Reduced weighted average contractual interest by 654 bps
Term extension	355	0.10 %	Extended loans by a weighted average of 23 months
Multiple modifications			
Other-than-insignificant payment deferral and term extension	245	0.07 %	Provided payment deferrals with delayed amounts primarily recaptured at the end of the deferral period and extended loans by a weighted average of 137 months
Total <sup>(a)</sup>	\$ 609		

(a) Includes loans to nonprofits, financial institutions, and personal investment companies and trusts.

#### Payment status of FDMs and redefaults

The following table provides information by loan class about the payment status of FDMs during the year ended December 31, 2023.

			Amortized cost basis		
		Secured by real estate	Commercial and industrial	Other	
(in millions)	Yea	ar ended December 31, 2023	Year ended December 31, 2023	Year ended December 31, 2023	3
Current and less than 30 days past due and still accruing	\$	118 \$	947	\$	400
30-89 days past due and still accruing		2	42		-
Criticized nonaccrual		40	374		209
Total	\$	160 \$	1,363	\$	609

The following table provides information by loan class about FDMs that re-defaulted during the year ended December 31, 2023.

		Amor	rtized cost basis	
	Secured by real estat	e Commei	rcial and industrial	Other
(in millions)	Year ended December 31	, 2023 Year ended	I December 31, 2023 Year ended	December 31, 2023
Loan modification				
Term extension	\$	1 \$	49 \$	31
Other-than-insignificant payment deferral		2	-	-
Interest rate reduction and term extension		3	1	-
Total <sup>(a)</sup>	\$	6\$	50 \$	31

(a) Represents FDMs that were 30 days or more past due.

As of December 31, 2023, additional unfunded commitments to lend to borrowers experiencing financial difficulty for Commercial and industrial and Other Ioan FDMs were \$1.8 billion and \$4 million, respectively. There were no additional unfunded commitments to lend to borrowers experiencing financial difficulties for Secured by real estate Ioan FDMs.

### Nature and extent of TDRs

Prior to January 1, 2023, certain loan modifications were considered TDRs. These loan modifications provided various concessions to borrower who were experiencing financial difficulty. Loans with short-term or other insignificant modifications that were not considered concessions were not TDRs nor were loans for which the Firm elected to suspend TDR accounting guidance under the option provided by the CARES Act. For the year ended December 31, 2022 and 2021, new TDRs were \$801 million and \$881 million, respectively. New TDRs for the year ended December 31, 2022 and 2021 reflected extended maturity dates and covenant waivers primarily in the Commercial and Industrial Ioan class. For the year ended December 31, 2022 and 2021, the impact of these modifications resulting in new TDRs was not material to the Firm.

As a result of the elimination of the requirement to assess whether a modification is reasonably expected or involves a concession, the population of loans considered FDMs is greater than the population previously considered TDRs.

# Note 13 - Allowance for credit losses

The Firm's allowance for credit losses represents management's estimate of expected credit losses over the remaining expected life of the Firm's financial assets measured at amortized cost and certain off-balance sheet lending-related commitments. The allowance for credit losses generally comprises:

- the allowance for loan losses, which covers the Firm's retained loan portfolios (scored and risk-rated),
- the allowance for lending-related commitments, which is presented on the Consolidated balance sheets in accounts payable and other liabilities, and
- the allowance for credit losses on investment securities, which is reflected in investment securities on the Consolidated balance sheets.

The income statement effect of all changes in the allowance for credit losses is recognized in the provision for credit losses.

Determining the appropriateness of the allowance for credit losses is complex and requires significant judgment by management about the effect of matters that are inherently uncertain. At least quarterly, the allowance for credit losses is reviewed by the CRO, the CFO and the Controller of the Firm. Subsequent evaluations of credit exposures, considering the macroeconomic conditions, forecasts and other factors then prevailing, may result in significant changes in the allowance for credit losses in future periods. The Firm's policies used to determine its allowance for loan losses and its allowance for lending-related commitments are described in the following paragraphs. Refer to Note 10 for a description of the policies used to determine the allowance for credit losses on investment securities.

### Methodology for allowances for loan losses and lendingrelated commitments

The allowance for loan losses and allowance for lendingrelated commitments represents expected credit losses over the remaining expected life of retained loans and lending-related commitments that are not unconditionally cancellable. The Firm does not record an allowance for future draws on unconditionally cancellable lending-related commitments (e.g., credit cards). Expected losses related to accrued interest on credit card loans are considered in the Firm's allowance for loan losses. However, the Firm does not record an allowance on other accrued interest receivables, due to its policy to write these receivables off no later than 90 days past due by reversing interest income.

The expected life of each instrument is determined by considering its contractual term, expected prepayments, cancellation features, and certain extension and call options. The expected life of funded credit card loans is generally estimated by considering expected future payments on the credit card account, and determining how much of those amounts should be allocated to repayments of the funded loan balance (as of the balance sheet date) versus other account activity. This allocation is made using an approach that incorporates the payment application requirements of the Credit Card Accountability Responsibility and Disclosure Act of 2009, generally paying down the highest interest rate balances first.

The estimate of expected credit losses includes expected recoveries of amounts previously charged off or expected to be charged off, even if such recoveries result in a negative allowance.

### Collective and Individual Assessments

When calculating the allowance for loan losses and the allowance for lending-related commitments, the Firm assesses whether exposures share similar risk characteristics. If similar risk characteristics exist, the Firm estimates expected credit losses collectively, considering the risk associated with a particular pool and the probability that the exposures within the pool will deteriorate or default. The assessment of risk characteristics is subject to significant management judgment. Emphasizing one characteristic over another or considering additional characteristics could affect the allowance.

- Relevant risk characteristics for the consumer portfolio include product type, delinquency status, current FICO scores, geographic distribution, and, for collateralized loans, current LTV ratios.
- Relevant risk characteristics for the wholesale portfolio include risk rating, delinquency status, tenor, level and type of collateral, LOB, geography, industry, credit enhancement, product type, facility purpose, and payment terms.

The majority of the Firm's credit exposures share risk characteristics with other similar exposures, and as a result are collectively assessed for impairment ("portfolio-based component"). The portfolio-based component covers consumer loans, performing risk-rated loans and certain lending-related commitments.

If an exposure does not share risk characteristics with other exposures, the Firm generally estimates expected credit losses on an individual basis, considering expected repayment and conditions impacting that individual exposure ("asset-specific component"). The asset-specific component covers collateral-dependent loans and riskrated loans that have been placed on nonaccrual status.

### Portfolio-based component

The portfolio-based component begins with a quantitative calculation that considers the likelihood of the borrower changing delinquency status or moving from one risk rating to another. The quantitative calculation covers expected credit losses over an instrument's expected life and is estimated by applying credit loss factors to the Firm's estimated exposure at default. The credit loss factors incorporate the probability of borrower default as well as loss severity in the event of default. They are derived using a weighted average of five internally developed macroeconomic scenarios over an eight-quarter forecast period, followed by a single year straight-line interpolation

to revert to long run historical information for periods beyond the eight-quarter forecast period. The five macroeconomic scenarios consist of a central, relative adverse, extreme adverse, relative upside and extreme upside scenario, and are updated by the Firm's central forecasting team. The scenarios take into consideration the Firm's macroeconomic outlook, internal perspectives from subject matter experts across the Firm, and market consensus and involve a governed process that incorporates feedback from senior management across LOBs, Corporate Finance and Risk Management.

The quantitative calculation is adjusted to take into consideration model imprecision, emerging risk assessments, trends and other subjective factors that are not yet reflected in the calculation. These adjustments are accomplished in part by analyzing the historical loss experience, including during stressed periods, for each major product or model. Management applies judgment in making this adjustment, including taking into account uncertainties associated with the economic and political conditions, quality of underwriting standards, borrower behavior, credit concentrations or deterioration within an industry, product or portfolio, as well as other relevant internal and external factors affecting the credit quality of the portfolio. In certain instances, the interrelationships between these factors create further uncertainties.

The application of different inputs into the quantitative calculation, and the assumptions used by management to adjust the quantitative calculation, are subject to significant management judgment, and emphasizing one input or assumption over another, or considering other inputs or assumptions, could affect the estimate of the allowance for loan losses and the allowance for lending-related commitments.

### Asset-specific component

To determine the asset-specific component of the allowance, collateral-dependent loans (including those loans for which foreclosure is probable) and nonaccrual risk-rated loans in the wholesale portfolio segment are generally evaluated individually.

On January 1, 2023 the Firm adopted the Financial Instruments - Credit Losses: Troubled Debt Restructurings accounting guidance as described in Note 1.

The adoption of this guidance eliminated the requirement to measure the allowance for TDRs using a discounted cash flow (DCF) methodology and allowed the option of a non-DCF portfolio-based approach for modified loans to borrowers experiencing financial difficulty. If a DCF methodology is still applied for these modified loans, the discount rate must be the post-modification effective interest rate, instead of the pre-modification effective interest rate.

The Firm elected to change from an asset-specific allowance approach to its non-DCF, portfolio-based allowance approach for modified loans to troubled borrowers for all portfolios except collateral-dependent loans and nonaccrual risk-rated loans, for which the asset-specific allowance approach will continue to apply. The adoption did not impact the collateral-dependent allowance approach or scope.

This guidance was adopted under the modified retrospective method which resulted in a net decrease to the allowance for credit losses of \$587 million and an increase to retained earnings of \$446 million, after-tax predominantly driven by residential real estate and credit card.

For collateral-dependent loans, the fair value of collateral less estimated costs to sell, as applicable, is used to determine the charge-off amount for declines in value (to reduce the amortized cost of the loan to the fair value of collateral) or the amount of negative allowance that should be recognized (for recoveries of prior charge-offs associated with improvements in the fair value of the collateral).

For non-collateral dependent loans, the Firm generally measures the asset-specific allowance as the difference between the amortized cost of the loan and the present value of the cash flows expected to be collected, discounted at the loan's effective interest rate. Subsequent changes in impairment are generally recognized as an adjustment to the allowance for loan losses. The asset-specific component of the allowance for non-collateral dependent loans incorporates the effect of the modification on the loan's expected cash flows including changes in interest rates, principal forgiveness, and other concessions, as well as management's expectation of the borrower's ability to repay under the modified terms.

Estimating the timing and amounts of future cash flows is highly judgmental as these cash flow projections rely upon estimates such as loss severities, asset valuations, the amounts and timing of interest or principal payments (including any expected prepayments) or other factors that are reflective of current and expected market conditions. These estimates are, in turn, dependent on factors such as the duration of current overall economic conditions, industry, portfolio, or borrower-specific factors, the expected outcome of insolvency proceedings as well as, in certain circumstances, other economic factors. All of these estimates and assumptions require significant management judgment and certain assumptions are highly subjective.

### Other financial assets

In addition to loans and investment securities, the Firm holds other financial assets that are measured at amortized cost on the Consolidated balance sheets, including credit exposures arising from lending activities subject to collateral maintenance requirements. Management estimates the allowance for other financial assets using various techniques considering historical losses and current economic conditions.

Credit risk arising from lending activities subject to collateral maintenance requirements is generally mitigated by factors such as the short-term nature of the activity, the fair value of collateral held and the Firm's right to call for, and the borrower's obligation to provide additional margin when the fair value of the collateral declines. Because of these mitigating factors, these exposures generally do not require an allowance for credit losses. However, management may also consider other factors such as the borrower's ongoing ability to provide collateral to satisfy margin requirements, or whether collateral is significantly concentrated in an individual issuer or in securities with similar risk characteristics. If in management's judgment, an allowance for credit losses for these exposures is required, the Firm estimates expected credit losses based on the value of the collateral and probability of borrower default.

### Allowance for credit losses and related information

The table below summarizes information about the allowances for credit losses, and includes a breakdown of loans and lending-related commitments by impairment methodology. Refer to Note 10 for further information on the allowance for credit losses on investment securities.

				20	)23		
Year ended December 31,		onsumer, excluding					
(in millions)	C	redit card	C	redit card	١	Vholesale	Total
Allowance for loan losses							
Beginning balance at January 1,	\$	2,040	\$	11,200	\$	6,486	\$ 19,726
Cumulative effect of a change in accounting principle <sup>(a)</sup>		(489)		(100)		2	(587
Gross charge-offs		1,151		5,491		1,011	7,653
Gross recoveries collected		(519)		(793)		(132)	(1,444
Net charge-offs		632		4,698		879	6,209
Provision for loan losses		936		6,048		2,484	9,468
Other		1		-		21	22
Ending balance at December 31,	\$	1,856	\$	12,450	\$	8,114	\$ 22,420
Allowance for lending-related commitments							
Beginning balance at January 1,	\$	76	\$	-	\$	2,306	\$ 2,382
Cumulative effect of a change in accounting principle <sup>(a)</sup>		-		NA		-	NA
Provision for lending-related commitments		(1)		-		(407)	(408
Other		-		-		-	-
Ending balance at December 31,	\$	75	\$	-	\$	1,899	\$ 1,974
Total allowance for investment securities		NA		NA		NA	\$ 128
Total allowance for credit losses <sup>(b)(c)</sup>	\$	1,931	\$	12,450	\$	10,013	\$ 24,522
Allowance for loan losses by impairment methodology							
Asset-specific <sup>(d)</sup>	\$	(876)	\$	-	\$	392	\$ (484
Portfolio-based		2,732		12,450		7,722	22,904
Total allowance for loan losses	\$	1,856	\$	12,450	\$	8,114	\$ 22,420
Loans by impairment methodology							
Asset-specific <sup>(d)</sup>	\$	3,287	\$	-	\$	2,338	\$ 5,625
Portfolio-based		393,988		211,123		670,134	1,275,245
Total retained loans	\$	397,275	\$	211,123	\$	672,472	\$ 1,280,870
Collateral-dependent loans							
Net charge-offs	\$	6	\$	-	\$	180	\$ 186
Loans measured at fair value of collateral less cost to sell		3,216		-		1,012	4,228
Allowance for lending-related commitments by impairment methodology							
Asset-specific	\$	-	\$	-	\$	89	\$ 89
Portfolio-based		75		-		1,810	1,885
Total allowance for lending-related commitments <sup>(e)</sup>	\$	75	\$	-	\$	1,899	\$ 1,974
Lending-related commitments by impairment methodology							
Asset-specific	\$	-	\$	_	\$	464	\$ 464
Portfolio-based <sup>(f)</sup>		28,248				516,577	 544,825
Total lending-related commitments	\$	28,248	\$	_	\$	517,041	\$ 545,289

(a) Represents the impact to the allowance for loan losses upon the adoption of the Financial Instruments - Credit Losses: Troubled Debt Restructurings accounting guidance. Refer to Note 1 for further information.

(b) At December 31, 2023 and 2022, in addition to the allowance for credit losses in the table above, the Firm also had an allowance for credit losses of \$243 million and \$21 million, respectively, associated with certain accounts receivable in CIB.

(c) As of December 31, 2023, included the allowance for credit losses associated with First Republic.

(d) Includes collateral-dependent loans, including those for which foreclosure is deemed probable, and nonaccrual risk-rated loans for all periods presented. Prior periods also include non collateral-dependent TDRs or reasonably expected TDRs and modified PCD loans.

(e) The allowance for lending-related commitments is reported in accounts payable and other liabilities on the Consolidated balance sheets.

(f) At December 31, 2023, 2022 and 2021, lending-related commitments excluded \$17.2 billion, \$13.1 billion and \$15.7 billion, respectively, for the consumer, excluding credit card portfolio segment; \$915.7 billion, \$821.3 billion and \$730.5 billion, respectively, for the credit card portfolio segment; and \$19.7 billion, \$9.8 billion and \$32.1 billion, respectively, for the wholesale portfolio segment, which were not subject to the allowance for lending-related commitments.

2022									2021										
e	onsumer, excluding redit card	C	redit card	V	Vholesale		Total	(	onsumer, excluding redit card	C	redit card	١	Wholesale		Total				
\$	1,765	\$	10,250	\$	4,371	\$	16,386	\$	3,636	\$	17,800	\$	6,892	\$	28,328				
r	NA	,	NA	ŗ	NA	r	NA	r	NA	r	NA	ŗ	NA	r	NA				
	812		3,192		322		4,326		630		3,651		283		4,564				
	(543)		(789)		(141)		(1,473)		(619)		(939)		(141)		(1,699)				
	269		2,403		181		2,853		11		2,712		142		2,865				
	543		3,353		2,293		6,189		(1,858)		(4,838)		(2,375)		(9,071)				
	1		-		3		4		(2)		-		(4)		(6)				
\$	2,040	\$	11,200	\$	6,486	\$	19,726	\$	1,765	\$	10,250	\$	4,371	\$	16,386				
\$	113	\$	_	\$	2,148	\$	2,261	\$	187	\$	_	\$	2,222	\$	2,409				
	NA		NA		NA		NA		NA		NA		NA		NA				
	(37)		-		157		120		(75)		-		(74)		(149)				
	_		_		1		1		1		_		_		1				
\$	76	\$	-	\$	2,306	\$	2,382	\$	113	\$	-	\$	2,148	\$	2,261				
	NA		NA		NA	\$	96		NA		NA		NA	\$	42				
\$	2,116	\$	11,200	\$	8,792	\$	22,204	\$	1,878	\$	10,250	\$	6,519	\$	18,689				
\$	(624)	\$	223	\$	467	\$	66	\$	(665)	\$	313	\$	263	\$	(89)				
	2,664		10,977		6,019		19,660		2,430		9,937		4,108		16,475				
\$	2,040	\$	11,200	\$	6,486	\$	19,726	\$	1,765	\$	10,250	\$	4,371	\$	16,386				
\$	11,978	\$	796	\$	2,189	\$	14,963	\$	13,919	\$	987	\$	2,255	\$	17,161				
7	288,775	7	184,379	7	601,481	Ŧ	1,074,635	Ŧ	281,637	7	153,309	7	558,099	7	993,045				
\$	300,753	\$	185,175	\$	603,670	\$	1,089,598	\$	295,556	\$	154,296	\$	560,354	\$	1,010,206				
\$	(33)	\$	_	\$	16	\$	(17)	\$	33	\$	_	\$	38	\$	71				
Ψ	3,585	Ψ	_	Ψ	464	Ψ	4,049	Ψ	4,472	Ψ	-	Ψ	617	Ψ	5,089				
\$	-	\$	-	\$	90	\$	90	\$	-	\$	-	\$	167	\$	167				
	76		_		2,216		2,292		113		_		1,981		2,094				
\$	76	\$	_	\$	2,306	\$	2,382	\$	113	\$	_	\$	2,148	\$	2,261				
\$	_	\$	_	\$	455	\$	455	\$	_	\$	_	\$	764	\$	764				
	20,423		_		461,688		482,111		29,588		-		453,571		483,159				
\$	20,423	\$	-	\$	462,143	\$	482,566	\$	29,588	\$	_	\$	454,335	\$	483,923				

### Discussion of changes in the allowance

The allowance for credit losses as of December 31, 2023 was \$24.8 billion, reflecting a net addition of \$3.1 billion from December 31, 2022.

The net addition to the allowance for credit losses included \$1.9 billion, consisting of:

- \$1.3 billion in **consumer**, predominantly driven by CCB, comprised of \$1.4 billion in Card Services, partially offset by a net reduction of \$200 million in Home Lending. The net addition in Card Services was driven by loan growth, including an increase in revolving balances, partially offset by reduced borrower uncertainty. The net reduction in Home Lending was driven by improvements in the outlook for home prices, and
- \$675 million in wholesale, driven by net downgrade activity, the net effect of changes in the Firm's weighted average macroeconomic outlook, including deterioration in the outlook for commercial real estate in CB, and an addition for certain accounts receivable in CIB, partially offset by the impact of changes in the loan and lendingrelated commitment portfolios.

The net addition also included \$1.2 billion to establish the allowance for the First Republic loans and lending-related commitments in the second quarter of 2023.

The changes in the Firm's weighted average macroeconomic outlook also included updates to the central scenario in the third quarter of 2023 to reflect a lower forecasted unemployment rate consistent with a higher growth rate in GDP, and the impact of the additional weight placed on the adverse scenarios in the first quarter of 2023, reflecting elevated recession risks due to high inflation and tightening financial conditions.

The allowance for credit losses also reflected a reduction of \$587 million as a result of the adoption of changes to the TDR accounting guidance on January 1, 2023. Refer to Note 1 for further information.

The Firm's allowance for credit losses is estimated using a weighted average of five internally developed macroeconomic scenarios. The adverse scenarios incorporate more punitive macroeconomic factors than the central case assumptions provided in the table below, resulting in a weighted average U.S. unemployment rate peaking at 5.5% in the fourth quarter of 2024, and a weighted average U.S. real GDP level that is 1.5% lower than the central case at the end of the second quarter of 2025.

The following table presents the Firm's central case assumptions for the periods presented:

	Central case assumptions at December 31, 2023									
	2Q24	2Q25								
U.S. unemployment rate <sup>(a)</sup>	4.1 %	4.4 %	4.1 %							
YoY growth in U.S. real GDP <sup>(b)</sup>	1.8 %	0.7 %	1.0 %							
		l case assumpti cember 31, 20								
	2Q23	4Q23	2Q24							
U.S. unemployment rate <sup>(a)</sup>	3.8 %	4.3 %	5.0 %							
YoY growth in U.S. real GDP <sup>(b)</sup>	1.5 %	0.4 %	- %							

(a) Reflects quarterly average of forecasted U.S. unemployment rate.

(b) The year over year growth in U.S. real GDP in the forecast horizon of the central scenario is calculated as the percentage change in U.S. real GDP levels from the prior year.

Subsequent changes to this forecast and related estimates will be reflected in the provision for credit losses in future periods.

Refer to Critical Accounting Estimates Used by the Firm on pages 155-158 for further information on the allowance for credit losses and related management judgments. Refer to Consumer Credit Portfolio on pages 114-119, Wholesale Credit Portfolio on pages 120-130 for additional information on the consumer and wholesale credit portfolios.

## Note 14 - Variable interest entities

Refer to Note 1 on page 171 for a further description of the Firm's accounting policies regarding consolidation of and involvement with VIEs.

The following table summarizes the most significant types of Firm-sponsored VIEs by business segment. The Firm considers a "Firm-sponsored" VIE to include any entity where: (1) JPMorgan Chase is the primary beneficiary of the structure; (2) the VIE is used by JPMorgan Chase to securitize Firm assets; (3) the VIE issues financial instruments with the JPMorgan Chase name; or (4) the entity is a JPMorgan Chase-administered asset-backed commercial paper conduit.

Line of Business	Transaction Type	Activity	2023 Form 10-K page references
	Credit card securitization trusts	Securitization of originated credit card receivables	pages 261-262
ССВ	Mortgage securitization trusts	Servicing and securitization of both originated and purchased residential mortgages	pages 262-264
	Mortgage and other securitization trusts	Securitization of both originated and purchased residential and commercial mortgages, and other consumer loans	pages 262-264
CIB	Multi-seller conduits	Assisting clients in accessing the financial markets in a cost-efficient manner and structuring transactions to meet investor needs	page 264
	Municipal bond vehicles	Financing of municipal bond investments	pages 264-265

The Firm's other business segments are also involved with VIEs (both third-party and Firm-sponsored), but to a lesser extent, as follows:

- Asset & Wealth Management: AWM sponsors and manages certain funds that are deemed VIEs. As asset manager of the funds, AWM earns a fee based on assets managed; the fee varies with each fund's investment objective and is competitively priced. For fund entities that qualify as VIEs, AWM's interests are, in certain cases, considered to be significant variable interests that result in consolidation of the financial results of these entities.
- Commercial Banking: CB provides financing and lending-related services to a wide spectrum of clients, including certain third-party-sponsored entities that may meet the definition of a VIE. CB does not control the activities of these entities and does not consolidate these entities. CB's maximum loss exposure, regardless of whether the entity is a VIE, is generally limited to loans and lending-related commitments which are reported and disclosed in the same manner as any other third-party transaction.
- Corporate: Corporate is involved with entities that may meet the definition of VIEs; however these entities are generally subject to specialized investment company accounting, which does not require the consolidation of investments, including VIEs. In addition, Treasury and CIO invest in securities generally issued by third parties which may meet the definition of VIEs (e.g., issuers of asset-backed securities). In general, the Firm does not have the power to direct the significant activities of these entities and therefore does not consolidate these entities. Refer to Note 10 for further information on the Firm's investment securities portfolio.

In addition, CIB also invests in and provides financing and other services to VIEs sponsored by third parties. Refer to page 266 of this Note for more information on the VIEs sponsored by third parties.

### Significant Firm-sponsored VIEs

### Credit card securitizations

CCB's Card Services business may securitize originated credit card loans, primarily through the Chase Issuance Trust (the "Trust"). The Firm's continuing involvement in credit card securitizations includes servicing the receivables, retaining an undivided seller's interest in the receivables, retaining certain senior and subordinated securities and maintaining escrow accounts.

The Firm consolidates the assets and liabilities of its sponsored credit card trusts as it is considered to be the primary beneficiary of these securitization trusts based on the Firm's ability to direct the activities of these VIEs through its servicing responsibilities and other duties, including making decisions as to the receivables that are transferred into those trusts and as to any related modifications and workouts. Additionally, the nature and extent of the Firm's other continuing involvement with the trusts, as indicated above, obligates the Firm to absorb losses and gives the Firm the right to receive certain benefits from these VIEs that could potentially be significant.

The underlying securitized credit card receivables and other assets of the securitization trusts are available only for payment of the beneficial interests issued by the securitization trusts; they are not available to pay the Firm's other obligations or the claims of the Firm's creditors.

The agreements with the credit card securitization trusts require the Firm to maintain a minimum undivided interest in the credit card trusts (generally 5%). As of December 31, 2023 and 2022, the Firm held undivided interests in Firm-sponsored credit card securitization trusts of \$4.9 billion and \$6.1 billion, respectively. The Firm maintained an average undivided interest in principal receivables owned by those trusts of approximately 65%

and 62% for the years ended December 31, 2023 and 2022, respectively. The Firm did not retain any senior securities and retained \$1.5 billion of subordinated securities in certain of its credit card securitization trusts at both December 31, 2023 and 2022. The Firm's undivided interests in the credit card trusts and securities retained are eliminated in consolidation.

**Firm-sponsored mortgage and other securitization trusts** The Firm securitizes (or has securitized) originated and purchased residential mortgages, commercial mortgages and other consumer loans primarily in its CCB and CIB businesses. Depending on the particular transaction, as well as the respective business involved, the Firm may act as the servicer of the loans and/or retain certain beneficial interests in the securitization trusts.

The following tables present the total unpaid principal amount of assets held in Firm-sponsored private-label securitization entities, including those in which the Firm has continuing involvement, and those that are consolidated by the Firm. Continuing involvement includes servicing the loans, holding senior interests or subordinated interests (including amounts required to be held pursuant to credit risk retention rules), recourse or guarantee arrangements, and derivative contracts. In certain instances, the Firm's only continuing involvement is servicing the loans. The Firm's maximum loss exposure from retained and purchased interests is the carrying value of these interests.

	 Princ	ipal amount o	utsta	Inding	JPMorgan Chase interest in securitized assets in nonconsolidated VIEs <sup>(c)(d)(e)</sup>										
December 31, 2023 (in millions)	otal assets held by curitization VIEs	Assets held in consolidate securitizatio VIEs	n d n	Assets held in onconsolidated securitization VIEs with continuing involvement		ading ssets		vestment curities	f	Other financial assets	ł JP	Total nterests neld by Morgan Chase			
Securitization-related <sup>(a)</sup>															
Residential mortgage:															
Prime/Alt-A and option ARMs	\$ 58,570	\$ 67	5\$	39,319	\$	595	\$	1,981	\$	60	\$	2,636			
Subprime	8,881		-	1,312		3		_		-		3			
Commercial and other <sup>(b)</sup>	168,042		-	120,262		831		5,638		1,354		7,823			
Total	\$ 235,493	\$ 67	5\$	160,893	\$	1,429	\$	7,619	\$	1,414	\$	10,462			

	 Princ	ipal amount out	tstanding	JPMorgan Chase interest in securitized assets in nonconsolidated VIEs <sup>(c)(d)(e)</sup>										
December 31, 2022 (in millions)	tal assets held by uritization VIEs	Assets held in consolidated securitization VIEs	Assets held in nonconsolidated securitization VIEs with continuing involvement	-	Trading assets		vestment	fi	Other nancial assets	Total interests held by JPMorgan Chase				
Securitization-related <sup>(a)</sup>														
Residential mortgage:														
Prime/Alt-A and option ARMs	\$ 55,362	\$ 754	\$ 37,058		\$ 744	\$	1,918	\$	_	\$ 2,662				
Subprime	9,709	-	1,743		10	)	-		-	10				
Commercial and other <sup>(b)</sup>	164,915	-	127,037		888	;	5,373		670	6,931				
Total	\$ 229,986	\$ 754	\$ 165,838		\$ 1,642	\$	7,291	\$	670	\$ 9,603				

(a) Excludes U.S. GSEs and government agency securitizations and re-securitizations, which are not Firm-sponsored.

(b) Consists of securities backed by commercial real estate loans and non-mortgage-related consumer receivables.

(c) Excludes the following: retained servicing; securities retained from loan sales and securitization activity related to U.S. GSEs and government agencies; interest rate and foreign exchange derivatives primarily used to manage interest rate and foreign exchange risks of securitization entities; senior securities of \$52 million and \$134 million at December 31, 2023 and 2022, respectively, and subordinated securities were not material for both December 31, 2023 and 2022, which the Firm purchased in connection with CIB's secondary market-making activities.

(d) Includes interests held in re-securitization transactions.

(e) As of December 31, 2023 and 2022, 77% and 84%, respectively, of the Firm's retained securitization interests, which are predominantly carried at fair value and include amounts required to be held pursuant to credit risk retention rules, were risk-rated "A" or better, on an S&P-equivalent basis. The retained interests in prime residential mortgages consisted of \$2.5 billion and \$2.6 billion of investment-grade retained interests at December 31, 2023 and 2022, respectively, and \$88 million and \$27 million of noninvestment-grade retained interests at December 31, 2023 and 2022, respectively. The retained interests in commercial and other securitization trusts consisted of \$6.1 billion and \$5.8 billion of investment-grade retained interests, and \$1.7 billion and \$1.1 billion of noninvestment-grade retained interests at December 31, 2023 and 2022, respectively.

### Residential mortgage

The Firm securitizes residential mortgage loans originated by CCB, as well as residential mortgage loans purchased from third parties by either CCB or CIB. CCB generally retains servicing for all residential mortgage loans it originated or purchased, and for certain mortgage loans purchased by CIB. For securitizations of loans serviced by CCB, the Firm has the power to direct the significant activities of the VIE because it is responsible for decisions related to loan modifications and workouts. CCB may also retain an interest upon securitization.

In addition, CIB engages in underwriting and trading activities involving securities issued by Firm-sponsored securitization trusts. As a result, CIB at times retains senior and/or subordinated interests (including residual interests and amounts required to be held pursuant to credit risk retention rules) in residential mortgage securitizations at the time of securitization, and/or reacquires positions in the secondary market in the normal course of business. In certain instances, as a result of the positions retained or reacquired by CIB or held by Treasury and CIO or CCB, when considered together with the servicing arrangements entered into by CCB, the Firm is deemed to be the primary beneficiary of certain securitization trusts.

The Firm does not consolidate residential mortgage securitizations (Firm-sponsored or third-party-sponsored) when it is not the servicer (and therefore does not have the power to direct the most significant activities of the trust) or does not hold a beneficial interest in the trust that could potentially be significant to the trust.

Commercial mortgages and other consumer securitizations CIB originates and securitizes commercial mortgage loans. and engages in underwriting and trading activities involving the securities issued by securitization trusts. CIB may retain unsold senior and/or subordinated interests (including amounts required to be held pursuant to credit risk retention rules) in commercial mortgage securitizations at the time of securitization but, generally, the Firm does not service commercial loan securitizations. Treasury and CIO may choose to invest in these securitizations as well. For commercial mortgage securitizations the power to direct the significant activities of the VIE generally is held by the servicer or investors in a specified class of securities ("controlling class"). The Firm generally does not retain an interest in the controlling class in its sponsored commercial mortgage securitization transactions.

### Re-securitizations

The Firm engages in certain re-securitization transactions in which debt securities are transferred to a VIE in exchange for new beneficial interests. These transfers occur in connection with both U.S. GSEs and government agency sponsored VIEs, which are backed by residential mortgages. The Firm's consolidation analysis is largely dependent on the Firm's role and interest in the re-securitization trusts. The following table presents the principal amount of securities transferred to re-securitization VIEs.

Year ended December 31, (in millions)	2023	2022	2021
Transfers of securities to VIEs			
U.S. GSEs and government	\$ 18,864	\$ 16 128	\$ 53 923

Most re-securitizations with which the Firm is involved are client-driven transactions in which a specific client or group of clients is seeking a specific return or risk profile. For these transactions, the Firm has concluded that the decision-making power of the entity is shared between the Firm and its clients, considering the joint effort and decisions in establishing the re-securitization trust and its assets, as well as the significant economic interest the client holds in the re-securitization trust; therefore the Firm does not consolidate the re-securitization VIE.

The Firm did not transfer any private label securities to resecuritization VIEs during 2023, 2022 and 2021, and retained interests in any such Firm-sponsored VIEs as of December 31, 2023 and 2022 were not material.

Additionally, the Firm may invest in beneficial interests of third-party-sponsored re-securitizations and generally purchases these interests in the secondary market. In these circumstances, the Firm does not have the unilateral ability to direct the most significant activities of the resecuritization trust, either because it was not involved in the initial design of the trust, or the Firm was involved with an independent third-party sponsor and demonstrated shared power over the creation of the trust; therefore, the Firm does not consolidate the re-securitization VIE.

The following table presents information on the Firm's interests in nonconsolidated re-securitization VIEs.

	Nonconsolidated re-securitization VIEs						
December 31, (in millions)	 2023		2022				
U.S. GSEs and government agencies							
Interest in VIEs	\$ 3,371	\$	2,580				

As of December 31, 2023 and 2022, the Firm did not consolidate any U.S. GSE and government agency resecuritization VIEs or any Firm-sponsored private-label resecuritization VIEs.

### Multi-seller conduits

Multi-seller conduit entities are separate bankruptcy remote entities that provide secured financing, collateralized by pools of receivables and other financial assets, to customers of the Firm. The conduits fund their financing facilities through the issuance of highly rated commercial paper. The primary source of repayment of the commercial paper is the cash flows from the pools of assets. In most instances, the assets are structured with dealspecific credit enhancements provided to the conduits by the customers (i.e., sellers) or other third parties. Dealspecific credit enhancements are generally structured to cover a multiple of historical losses expected on the pool of assets, and are typically in the form of overcollateralization provided by the seller. The deal-specific credit enhancements mitigate the Firm's potential losses on its agreements with the conduits.

To ensure timely repayment of the commercial paper, and to provide the conduits with funding to provide financing to customers in the event that the conduits do not obtain funding in the commercial paper market, each asset pool financed by the conduits has a minimum 100% dealspecific liquidity facility associated with it provided by JPMorgan Chase Bank, N.A. JPMorgan Chase Bank, N.A. also provides the multi-seller conduit vehicles with uncommitted program-wide liquidity facilities and program-wide credit enhancement in the form of standby letters of credit. The amount of program-wide credit enhancement required is based upon commercial paper issuance and approximates 10% of the outstanding balance of commercial paper.

The Firm consolidates its Firm-administered multi-seller conduits, as the Firm has both the power to direct the significant activities of the conduits and a potentially significant economic interest in the conduits. As administrative agent and in its role in structuring transactions, the Firm makes decisions regarding asset types and credit quality, and manages the commercial paper funding needs of the conduits. The Firm's interests that could potentially be significant to the VIEs include the fees received as administrative agent and liquidity and program-wide credit enhancement provider, as well as the potential exposure created by the liquidity and credit enhancement facilities provided to the conduits. In the normal course of business, JPMorgan Chase makes markets in and invests in commercial paper issued by the Firm-administered multi-seller conduits. The Firm held \$9.8 billion and \$13.8 billion of the commercial paper issued by the Firm-administered multi-seller conduits at December 31, 2023 and 2022, respectively, which have been eliminated in consolidation. The Firm's investments reflect the Firm's funding needs and capacity and were not driven by market illiquidity. Other than the amounts required to be held pursuant to credit risk retention rules, the Firm is not obligated under any agreement to purchase the commercial paper issued by the Firm-administered multi-seller conduits.

Deal-specific liquidity facilities, program-wide liquidity and credit enhancement provided by the Firm have been eliminated in consolidation. The Firm or the Firmadministered multi-seller conduits provide lending-related commitments to certain clients of the Firm-administered multi-seller conduits. The unfunded commitments were \$10.8 billion and \$10.6 billion at December 31, 2023 and 2022, respectively, and are reported as off-balance sheet lending-related commitments in other unfunded commitments to extend credit. Refer to Note 28 for more information on off-balance sheet lending-related commitments.

### Municipal bond vehicles

Municipal bond vehicles or tender option bond ("TOB") trusts allow institutions to finance their municipal bond investments at short-term rates. In a typical TOB transaction, the trust purchases highly rated municipal bond(s) of a single issuer and funds the purchase by issuing two types of securities: (1) puttable floating-rate certificates ("floaters") and (2) inverse floating-rate residual interests ("residuals"). The floaters are typically purchased by money market funds or other short-term investors and may be tendered, with requisite notice, to the TOB trust. The residuals are retained by the investor seeking to finance its municipal bond investment. TOB transactions where the residual is held by a third-party investor are typically known as customer TOB trusts, and non-customer TOB trusts are transactions where the Residual is retained by the Firm. Customer TOB trusts are sponsored by a third party. The Firm serves as sponsor for all non-customer TOB transactions. The Firm may provide various services to a TOB trust, including remarketing agent, liquidity or tender option provider, and/or sponsor.

J.P. Morgan Securities LLC may serve as a remarketing agent on the floaters for TOB trusts. The remarketing agent is responsible for establishing the periodic variable rate on the floaters, conducting the initial placement and remarketing tendered floaters. The remarketing agent may, but is not obligated to, make markets in floaters. Floaters held by the Firm were not material during 2023 and 2022.

JPMorgan Chase Bank, N.A. or J.P. Morgan Securities LLC often serves as the sole liquidity or tender option provider for the TOB trusts. The liquidity provider's obligation to perform is conditional and is limited by certain events ("Termination Events"), which include bankruptcy or failure to pay by the municipal bond issuer or credit enhancement provider, an event of taxability on the municipal bonds or the immediate downgrade of the municipal bond to below investment grade. In addition, the liquidity provider's exposure is typically further limited by the high credit quality of the underlying municipal bonds, the excess collateralization in the vehicle, or, in certain transactions, the reimbursement agreements with the Residual holders.

Holders of the floaters may "put," or tender, their floaters to the TOB trust. If the remarketing agent cannot successfully remarket the floaters to another investor, the liquidity provider either provides a loan to the TOB trust for the TOB trust's purchase of the floaters, or it directly purchases the tendered floaters.

TOB trusts are considered to be variable interest entities. The Firm consolidates non-customer TOB trusts because as the Residual holder, the Firm has the right to make decisions that significantly impact the economic performance of the municipal bond vehicle, and it has the right to receive benefits and bear losses that could potentially be significant to the municipal bond vehicle.

### **Consolidated VIE assets and liabilities**

The following table presents information on assets and liabilities related to VIEs consolidated by the Firm as of December 31, 2023 and 2022.

		As			Liabilities					
December 31, 2023 (in millions)	Trading assets		Loans	Other <sup>(b)</sup>	Total assets <sup>(c)</sup>	ir	Beneficial Iterests in E assets <sup>(d)</sup>	Other <sup>(e)</sup>	lia	Total abilities
VIE program type										
Firm-sponsored credit card trusts	\$ -	\$	9,460	\$ 117	\$ 9,577	\$	2,998	\$ 6	\$	3,004
Firm-administered multi-seller conduits	1		27,372	194	27,567		17,781	30		17,811
Municipal bond vehicles	2,056		-	22	2,078		2,116	11		2,127
Mortgage securitization entities <sup>(a)</sup>	-		693	8	701		125	57		182
Other	113		86	250	449		-	159		159
Total	\$ 2,170	\$	37,611	\$ 591	\$ 40,372	\$	23,020	\$ 263	\$	23,283

		Assets									Liabilities	
December 31, 2022 (in millions)	Trad	ling assets		Loans		Other <sup>(b)</sup>		Total assets <sup>(c)</sup>	in	eneficial terests in E assets <sup>(d)</sup>	Other <sup>(e)</sup>	Fotal bilities
VIE program type												
Firm-sponsored credit card trusts	\$	-	\$	9,699	9	100	\$	9,799	\$	1,999	\$ 2	\$ 2,001
Firm-administered multi-seller conduits		_		22,819		170		22,989		9,236	39	9,275
Municipal bond vehicles		2,089		-		7		2,096		1,232	10	1,242
Mortgage securitization entities <sup>(a)</sup>		-		781		10		791		143	67	210
Other		62		1,112	(f)	263		1,437		-	161	161
Total	\$	2,151	\$	34,411	9	550	\$	37,112	\$	12,610	\$ 279	\$ 12,889

(a) Includes residential mortgage securitizations.

(b) Includes assets classified as cash and other assets on the Consolidated balance sheets.

(c) The assets of the consolidated VIEs included in the program types above are used to settle the liabilities of those entities. The assets and liabilities include third-party assets and liabilities of consolidated VIEs and exclude intercompany balances that eliminate in consolidation.

(d) The interest-bearing beneficial interest liabilities issued by consolidated VIEs are classified in the line item on the Consolidated balance sheets titled, "Beneficial interests issued by consolidated VIEs". The holders of these beneficial interests generally do not have recourse to the general credit of JPMorgan Chase. Included in beneficial interests in VIE assets are long-term beneficial interests of \$3.1 billion and \$2.1 billion at December 31, 2023 and 2022, respectively.

(e) Includes liabilities classified as accounts payable and other liabilities on the Consolidated balance sheets.

(f) Primarily includes purchased supply chain finance receivables and purchased auto loan securitizations in CIB.

### VIEs sponsored by third parties

The Firm enters into transactions with VIEs structured by other parties. These include, for example, acting as a derivative counterparty, liquidity provider, investor, underwriter, placement agent, remarketing agent, trustee or custodian. These transactions are conducted at arm'slength, and individual credit decisions are based on the analysis of the specific VIE, taking into consideration the quality of the underlying assets. Where the Firm does not have the power to direct the activities of the VIE that most significantly impact the VIE's economic performance, or a variable interest that could potentially be significant, the Firm generally does not consolidate the VIE, but it records and reports these positions on its Consolidated balance sheets in the same manner it would record and report positions in respect of any other third-party transaction.

### Tax credit vehicles

The Firm holds investments in unconsolidated tax credit vehicles, which are limited partnerships and similar entities that own and operate affordable housing, energy, and other projects. These entities are primarily considered VIEs. A third party is typically the general partner or managing member and has control over the significant activities of the tax credit vehicles, and accordingly the Firm does not consolidate tax credit vehicles. The Firm generally invests in these partnerships as a limited partner and earns a return primarily through the receipt of tax credits allocated to the projects. The maximum loss exposure, represented by equity investments and funding commitments, was \$35.1 billion and \$30.2 billion, of which \$14.7 billion and \$10.6 billion was unfunded at December 31, 2023 and 2022, respectively. The Firm assesses each project and to reduce the risk of loss, may withhold varying amounts of its capital investment until the project qualifies for tax credits. Refer to Note 25 for further information on affordable housing tax credits and Note 28 for more information on off-balance sheet lending-related commitments.

### Customer municipal bond vehicles (TOB trusts)

The Firm may provide various services to customer TOB trusts, including remarketing agent, liquidity or tender option provider. In certain customer TOB transactions, the Firm, as liquidity provider, has entered into a reimbursement agreement with the Residual holder. In those transactions, upon the termination of the vehicle, the Firm has recourse to the third-party Residual holders for any shortfall. The Firm does not have any intent to protect Residual holders from potential losses on any of the underlying municipal bonds. The Firm does not have the power to make decisions that significantly impact the economic performance of the municipal bond vehicle.

The Firm's maximum exposure as a liquidity provider to customer TOB trusts at December 31, 2023 and 2022, was \$5.1 billion and \$5.8 billion, respectively. The fair value of assets held by such VIEs at December 31, 2023 and 2022 was \$7.3 billion and \$8.2 billion respectively.

### Loan securitizations

The Firm has securitized and sold a variety of loans, including residential mortgages, credit card receivables, commercial mortgages and other consumer loans. The purposes of these securitization transactions were to satisfy investor demand and to generate liquidity for the Firm.

For loan securitizations in which the Firm is not required to consolidate the trust, the Firm records the transfer of the loan receivable to the trust as a sale when all of the following accounting criteria for a sale are met: (1) the transferred financial assets are legally isolated from the Firm's creditors; (2) the transferee or beneficial interest holder can pledge or exchange the transferred financial assets; and (3) the Firm does not maintain effective control over the transferred financial assets (e.g., the Firm cannot repurchase the transferred assets before their maturity and it does not have the ability to unilaterally cause the holder to return the transferred assets).

For loan securitizations accounted for as a sale, the Firm recognizes a gain or loss based on the difference between the value of proceeds received (including cash, beneficial interests, or servicing assets received) and the carrying value of the assets sold. Gains and losses on securitizations are reported in noninterest revenue.

#### Securitization activity

The following table provides information related to the Firm's securitization activities for the years ended December 31, 2023, 2022 and 2021, related to assets held in Firm-sponsored securitization entities that were not consolidated by the Firm, and where sale accounting was achieved at the time of the securitization.

		2023				20	)22		2021				
Year ended December 31, (in millions)	Re	sidential ortgage <sup>(d)</sup>	Co an	mmercial d other <sup>(e)</sup>	Re m	esidential ortgage <sup>(d)</sup>	Coi an	mmercial d other <sup>(e)</sup>	Re mo	esidential ortgage <sup>(d)</sup>	Co an	nmercial d other <sup>(e)</sup>	
Principal securitized	\$	7,678	\$	3,901	\$	10,218	\$	9,036	\$	23,876	\$	14,917	
All cash flows during the period: <sup>(a)</sup> Proceeds received from loan sales as financial	4			/	4		4		4		4		
instruments <sup>(b)(c)</sup>	\$	7,251	\$	3,896	\$	9,783	\$	8,921	\$	24,450	\$	15,044	
Servicing fees collected		24		5		62		2		153		1	
Cash flows received on interests		325		425		489		285		578		273	

(a) Excludes re-securitization transactions.

(b) Predominantly includes Level 2 assets.

(c) The carrying value of the loans accounted for at fair value approximated the proceeds received upon loan sale.

(d) Represents prime mortgages. Excludes loan securitization activity related to U.S. GSEs and government agencies.

(e) Includes commercial mortgage and other consumer loans.

Key assumptions used to value retained interests originated during the year are shown in the table below.

Year ended December 31,	2023	2022	2021
Residential mortgage retained interest:			
Weighted-average life (in years)	9.6	10.8	3.9
Weighted-average discount rate	4.8 %	4.0 %	3.3 %
Commercial mortgage retained interest:			
Weighted-average life (in years)	3.0	5.9	6.0
Weighted-average discount rate	4.6 %	2.9 %	1.2 %

## Loans and excess MSRs sold to U.S. governmentsponsored enterprises and loans in securitization transactions pursuant to Ginnie Mae guidelines

In addition to the amounts reported in the securitization activity tables above, the Firm, in the normal course of business, sells originated and purchased mortgage loans and certain originated excess MSRs on a nonrecourse basis, predominantly to U.S. GSEs. These loans and excess MSRs are sold primarily for the purpose of securitization by the U.S. GSEs, who provide certain guarantee provisions (e.g., credit enhancement of the loans). The Firm also sells loans into securitization transactions pursuant to Ginnie Mae guidelines; these loans are typically insured or guaranteed by another U.S. government agency. The Firm does not consolidate the securitization vehicles underlying these transactions as it is not the primary beneficiary. For a limited number of loan sales, the Firm is obligated to share a portion of the credit risk associated with the sold loans with the purchaser. Refer to Note 28 for additional information about the Firm's loan sales- and securitizationrelated indemnifications and Note 15 for additional information about the impact of the Firm's sale of certain excess MSRs.

The following table summarizes the activities related to loans sold to the U.S. GSEs, and loans in securitization transactions pursuant to Ginnie Mae guidelines.

Year ended December 31, (in millions)	2023	2022	2021
Carrying value of loans sold	\$ 19,906	\$ 48,891	\$ 105,035
Proceeds received from loan sales as cash	\$ 300	\$ 22	\$ 161
Proceeds from loan sales as securities <sup>(a)(b)</sup>	19,389	48,096	103,286
Total proceeds received from loan sales <sup>(c)</sup>	\$ 19,689	\$ 48,118	\$ 103,447
Gains/(losses) on loan sales <sup>(d)(e)</sup>	\$ _	\$ (25)	\$ 9

(a) Includes securities from U.S. GSEs and Ginnie Mae that are generally sold shortly after receipt or retained as part of the Firm's investment securities portfolio.

(b) Included in level 2 assets.

(c) Excludes the value of MSRs retained upon the sale of loans.

(d) Gains/(losses) on loan sales include the value of MSRs.

(e) The carrying value of the loans accounted for at fair value approximated the proceeds received upon loan sale.

#### Options to repurchase delinquent loans

In addition to the Firm's obligation to repurchase certain loans due to material breaches of representations and warranties as discussed in Note 28, the Firm also has the option to repurchase delinquent loans that it services for Ginnie Mae loan pools, as well as for other U.S. government agencies under certain arrangements. The Firm typically elects to repurchase delinquent loans from Ginnie Mae loan pools as it continues to service them and/or manage the foreclosure process in accordance with the applicable requirements, and such loans continue to be insured or guaranteed. When the Firm's repurchase option becomes exercisable, such loans must be reported on the Consolidated balance sheets as a loan with a corresponding liability. Refer to Note 12 for additional information.

The following table presents loans the Firm repurchased or had an option to repurchase, real estate owned, and foreclosed government-guaranteed residential mortgage loans recognized on the Firm's Consolidated balance sheets as of December 31, 2023 and 2022. Substantially all of the loans and real estate owned are insured or guaranteed by U.S. government agencies.

December 31, (in millions)	2023	2022
Loans repurchased or option to repurchase <sup>(a)</sup>	\$ <b>597</b> \$	839
Real estate owned	8	10
Foreclosed government-guaranteed residential mortgage loans <sup>(b)</sup>	22	27

(a) Predominantly all of these amounts relate to loans that have been repurchased from Ginnie Mae loan pools.

(b) Relates to voluntary repurchases of loans, which are included in accrued interest and accounts receivable.

### Loan delinquencies and liquidation losses

The table below includes information about components of and delinquencies related to nonconsolidated securitized financial assets held in Firm-sponsored private-label securitization entities, in which the Firm has continuing involvement as of December 31, 2023 and 2022.

As of or for the year ended December 31,	Securitized	assets	90 days pas	st due	N	let liquidation lo (recoveries	
(in millions)	2023	2022	 2023	2022		2023	2022
Securitized loans							
Residential mortgage:							
Prime/ Alt-A & option ARMs	\$ 39,319 \$	37,058	\$ 440 \$	511	\$	14 \$	(29)
Subprime	1,312	1,743	131	212		5	(1)
Commercial and other	120,262	127,037	2,874	948		60	50
Total loans securitized	\$ 160,893 \$	165,838	\$ 3,445 \$	1,671	\$	79 \$	20

## Note 15 - Goodwill, mortgage servicing rights, and other intangible assets

### Goodwill

Goodwill is recorded upon completion of a business combination as the difference between the purchase price and the fair value of the net assets acquired, and can be adjusted up to one year from the acquisition date as additional information pertaining to facts and circumstances that existed as of the acquisition date is obtained about the fair value of assets acquired and liabilities assumed. Subsequent to initial recognition, goodwill is not amortized but is tested for impairment during the fourth quarter of each fiscal year, or more often if events or circumstances, such as adverse changes in the business climate, indicate that there may be an impairment.

The goodwill associated with each business combination is allocated to the related reporting units, which are generally determined based on how the Firm's businesses are managed and how they are reviewed. The following table presents goodwill attributed to the reportable business segments and Corporate.

December 31, (in millions)	2023	2022	2021
Consumer & Community Banking	\$ 32,116	\$32,121	\$31,474
Corporate & Investment Bank	8,266	8,008	7,906
Commercial Banking	2,985	2,985	2,986
Asset & Wealth Management	8,582	7,902	7,222
Corporate	685	646	727
Total goodwill	\$ 52,634	\$51,662	\$50,315

The following table presents changes in the carrying amount of goodwill.

Year ended December 31, (in millions)	2023	2022	2021
Balance at beginning of period	\$ 51,662	\$ 50,315	\$ 49,248
Changes during the period from:			
Business combinations <sup>(a)</sup>	917	1,426	1,073
Other <sup>(b)</sup>	55	(79)	(6)
Balance at December 31,	\$ 52,634	\$ 51,662	\$ 50,315

(a) For 2023, predominantly represents estimated goodwill associated with the acquisition of the remaining 51% interest in CIFM in AWM and the acquisition of Aumni Inc. in CIB. For 2022, represents estimated goodwill associated with the acquisitions of Global Shares PLC in AWM, Frosch Travel Group, LLC and Figg, Inc. in CCB, and Renovite Technologies, Inc. and Volkswagen Payments S.A. in CIB. For 2021, represents goodwill associated with the acquisitions of Nutmeg in Corporate, OpenInvest and Campbell Global in AWM, and Frank and The Infatuation in CCB.

(b) Predominantly foreign currency adjustments.

#### Goodwill impairment testing

The Firm's goodwill was not impaired at December 31, 2023, 2022 and 2021.

The goodwill impairment test is generally performed by comparing the current fair value of each reporting unit with its carrying value. If the fair value is in excess of the carrying value, then the reporting unit's goodwill is considered not to be impaired. If the fair value is less than the carrying value, then an impairment is recognized for the amount by which the reporting unit's carrying value exceeds its fair value, up to the amount of goodwill allocated to that reporting unit.

The Firm uses the reporting units' allocated capital plus goodwill and other intangible assets as a proxy for the carrying values of equity for the reporting units in the goodwill impairment testing. Reporting unit equity is determined on a similar basis as the allocation of capital to the LOBs which takes into consideration a variety of factors including capital levels of similarly rated peers and applicable regulatory capital requirements. LOB's allocated capital levels are incorporated into the Firm's annual budget process, which is reviewed by the Firm's Board of Directors and Operating Committee. Allocated capital is further reviewed at least annually and updated as needed.

The primary method the Firm uses to estimate the fair value of its reporting units is the income approach. This approach projects cash flows for the forecast period and uses the perpetuity growth method to calculate terminal values. These cash flows and terminal values, which are based on the reporting units' annual budgets and forecasts are then discounted using an appropriate discount rate. The discount rate used for each reporting unit represents an estimate of the cost of equity for that reporting unit and is determined considering the Firm's overall estimated cost of equity (estimated using the Capital Asset Pricing Model), as adjusted for the risk characteristics specific to each reporting unit (for example, for higher levels of risk or uncertainty associated with the business or management's forecasts and assumptions). To assess the reasonableness of the discount rates used for each reporting unit, management compares the discount rate to the estimated cost of equity for publicly traded institutions with similar businesses and risk characteristics. In addition, the weighted average cost of equity (aggregating the various reporting units) is compared with the Firm's overall estimated cost of equity for reasonableness. The valuations derived from the discounted cash flow analysis are then compared with market-based trading and transaction multiples for relevant competitors. Trading and transaction comparables are used as general indicators to assess the overall reasonableness of the estimated fair values, although precise conclusions generally cannot be drawn due to the differences that naturally exist between the Firm's businesses and competitor institutions.

The Firm also takes into consideration a comparison between the aggregate fair values of the Firm's reporting

units and JPMorgan Chase's market capitalization. In evaluating this comparison, the Firm considers several factors, including (i) a control premium that would exist in a market transaction, (ii) factors related to the level of execution risk that would exist at the Firmwide level that do not exist at the reporting unit level and (iii) short-term market volatility and other factors that do not directly affect the value of individual reporting units.

Unanticipated declines in business performance, increases in credit losses, increases in capital requirements, as well as deterioration in economic or market conditions, adverse regulatory or legislative changes or increases in the estimated market cost of equity, could cause the estimated fair values of the Firm's reporting units to decline in the future, which could result in a material impairment loss to earnings in a future period related to some portion of the associated goodwill.

### Mortgage servicing rights

MSRs represent the fair value of expected future cash flows for performing servicing activities for others. The fair value considers estimated future servicing fees and ancillary revenue, offset by estimated costs to service the loans, and generally declines over time as net servicing cash flows are received, effectively amortizing the MSR asset against contractual servicing and ancillary fee income. MSRs are either purchased from third parties or recognized upon sale or securitization of mortgage loans if servicing is retained.

As permitted by U.S. GAAP, the Firm has elected to account for its MSRs at fair value. The Firm treats its MSRs as a single class of servicing assets based on the availability of market inputs used to measure the fair value of its MSR asset and its treatment of MSRs as one aggregate pool for risk management purposes. The Firm estimates the fair value of MSRs using an option-adjusted spread ("OAS") model, which projects MSR cash flows over multiple interest rate scenarios in conjunction with the Firm's prepayment model, and then discounts these cash flows at risk-adjusted rates. The model considers portfolio characteristics. contractually specified servicing fees, prepayment assumptions, delinquency rates, costs to service, late charges and other ancillary revenue, and other economic factors. The Firm compares fair value estimates and assumptions to observable market data where available, and also considers recent market activity and actual portfolio experience.

The fair value of MSRs is sensitive to changes in interest rates, including their effect on prepayment speeds. MSRs typically decrease in value when interest rates decline because declining interest rates tend to increase prepayments and therefore reduce the expected life of the net servicing cash flows that comprise the MSR asset. Conversely, securities (e.g., mortgage-backed securities), and certain derivatives (e.g., those for which the Firm receives fixed-rate interest payments) increase in value when interest rates decline. JPMorgan Chase uses combinations of derivatives and securities to manage the risk of changes in the fair value of MSRs. The intent is to offset any interest-rate related changes in the fair value of MSRs with changes in the fair value of the related risk management instruments.

The following table summarizes MSR activity for the years ended December 31, 2023, 2022 and 2021.

2023		2022		2021
\$ 7,973	\$	5,494	\$	3,276
253		798		1,659
1,028		1,400		1,363
(188)		(822)		(114)
1,093		1,376		2,908
(1,011)		(936)		(788)
424		2,022		404
(22)		14		109
14		-		-
51		3		(415)
43		17		(306)
467		2,039		98
\$ 8,522	\$	7,973	\$	5,494
\$ 467	\$	2,039	\$	98
1,590		1,535		1,298
632		584		520
659		758		1,611
\$	\$ 7,973 253 1,028 (188) 1,093 (1,011) 424 (22) 14 51 43 467 \$ 8,522 \$ 467 1,590 632	\$ 7,973 \$ 253 1,028 (188) 1,093 (1,011) 424 (22) 14 51 43 467 \$ 8,522 \$ \$ 467 \$ 1,590 632	\$       7,973       \$       5,494         253       798         1,028       1,400         (188)       (822)         1,093       1,376         (1,011)       (936)         424       2,022         (22)       14         14       -         51       3         43       17         467       2,039         \$       8,522       \$         467       2,039         \$       467       2,039         1,590       1,535         632       584	\$       7,973       \$       5,494       \$         253       798       1,028       1,400         1,028       1,400       (822)         1,093       1,376       (936)         (1,011)       (936)       (936)         424       2,022       14         14       -       51         51       3       17         467       2,039       17         467       2,039       \$         \$       8,522       \$       7,973       \$         \$       467       2,039       \$       \$         \$       467       \$       2,039       \$         \$       467       \$       2,039       \$         \$       5632       584       \$       \$

(a) Includes purchase price adjustments associated with MSRs purchased, primarily as a result of loans that prepaid within 90 days of settlement, allowing the Firm to recover the purchase price.

(b) Includes excess MSRs transferred to agency-sponsored trusts in exchange for stripped mortgage-backed securities ("SMBS"). In each transaction, a portion of the SMBS was acquired by third parties at the transaction date; the Firm acquired the remaining balance of those SMBS as trading securities.

(c) Represents both the impact of changes in estimated future prepayments due to changes in market interest rates, and the difference between actual and expected prepayments.

(d) Represents changes in prepayments other than those attributable to changes in market interest rates.

(e) Represents amounts the Firm pays as the servicer (e.g., scheduled principal and interest, taxes and insurance), which will generally be reimbursed within a short period of time after the advance from future cash flows from the trust or the underlying loans. The Firm's credit risk associated with these servicer advances is minimal because reimbursement of the advances is typically senior to all cash payments to investors. In addition, the Firm maintains the right to stop payment to investors if the collateral is insufficient to cover the advance. However, certain of these servicer advances may not be recoverable if they were not made in accordance with applicable rules and agreements.

The following table presents the components of mortgage fees and related income (including the impact of MSR risk management activities) for the years ended December 31, 2023, 2022 and 2021.

Year ended December 31, (in millions)202320222021CCB mortgage fees and related incomeProduction revenue\$ 421\$ 497\$ 2,215Net mortgage servicing revenue: Loan servicing revenue:1,6341,5821,257Changes in MSR asset fair value due to collection/realization of expected cash flows(1,011)(936)(788)Total operating revenue623646469Risk management: Changes in MSR asset fair value due to market interest rates and other <sup>(a)</sup> 4242,022404Other changes in MSR asset fair value due to other inputs and assumptions in model <sup>(b)</sup> 4317(306)Change in derivative fair value and other(336)(1,946)(623)Total risk management13193(525)Total net mortgage fees and related income754739(56)All other11411Mortgage fees and related income\$ 1,176\$ 1,250\$ 2,170				
income \$ 421 \$ 497 \$ 2,215 Production revenue \$ 421 \$ 497 \$ 2,215 Net mortgage servicing revenue: Loan servicing revenue 1,634 1,582 1,257 Changes in MSR asset fair value due to collection/realization of expected cash flows (1,011) (936) (788) Total operating revenue 623 646 469 Risk management: Changes in MSR asset fair value due to market interest rates and other <sup>(a)</sup> 424 2,022 404 Other changes in MSR asset fair value due to other inputs and assumptions in model <sup>(b)</sup> 43 17 (306) Change in derivative fair value and other (336) (1,946) (623) Total risk management 131 93 (525) Total net mortgage servicing revenue 754 739 (56) Total CCB mortgage fees and related income 1,175 1,236 2,159 All other 1 14 11		2023	2022	2021
Net mortgage servicing revenue:Operating revenue:Loan servicing revenue1,634Loan servicing revenue1,6341,5821,257Changes in MSR asset fair value due to collection/realization of expected cash flows1,011(936)1,011 </td <td></td> <td></td> <td></td> <td></td>				
Operating revenue:1,6341,5821,257Loan servicing revenue1,6341,5821,257Changes in MSR asset fair value due to collection/realization of expected cash flows(1,011)(936)(788)Total operating revenue623646469Risk management: Changes in MSR asset fair value due to market interest rates and other <sup>(a)</sup> 4242,022404Other changes in MSR asset fair value due to other inputs and assumptions in model <sup>(b)</sup> 4317(306)Change in derivative fair value and other(336)(1,946)(623)Total risk management13193(525)Total net mortgage servicing revenue754739(56)Total CCB mortgage fees and related income1,1751,2362,159All other11411	Production revenue	\$ 421	\$ 497	\$ 2,215
Loan servicing revenue1,6341,5821,257Changes in MSR asset fair value due to collection/realization of expected cash flows(1,011)(936)(788)Total operating revenue623646469Risk management: Changes in MSR asset fair value due to market interest rates and other4242,022404Other changes in MSR asset fair value due to other inputs and assumptions in model4317(306)Change in derivative fair value and other(336)(1,946)(623)Total risk management13193(525)Total net mortgage servicing revenue754739(56)Total CCB mortgage fees and related income11411	Net mortgage servicing revenue:			
Changes in MSR asset fair value due to collection/realization of expected cash flows(1,011)(936)(788)Total operating revenue623646469Risk management:Changes in MSR asset fair value due to market interest rates and other <sup>(a)</sup> 4242,022404Other changes in MSR asset fair value due to other inputs and assumptions in model <sup>(b)</sup> 4317(306)Change in derivative fair value and other(336)(1,946)(623)Total risk management13193(525)Total net mortgage servicing revenue754739(56)Total CCB mortgage fees and related income1,1751,2362,159All other11411	Operating revenue:			
due to collection/realization of expected cash flows(1,011)(936)(788)Total operating revenue623646469Risk management: Changes in MSR asset fair value due to market interest rates and other (a)4242,022404Other changes in MSR asset fair value due to other inputs and assumptions in model (b)4317(306)Change in derivative fair value and other(336)(1,946)(623)Total risk management13193(525)Total net mortgage servicing revenue754739(56)Total CCB mortgage fees and related income1,1751,2362,159All other11411	Loan servicing revenue	1,634	1,582	1,257
Total operating revenue623646469Risk management:Changes in MSR asset fair value due to market interest rates and other (a)4242,022404Other changes in MSR asset fair value due to other inputs and assumptions in model (b)4317(306)Change in derivative fair value and other(336)(1,946)(623)Total risk management13193(525)Total net mortgage servicing revenue754739(56)Total CCB mortgage fees and related income1,1751,2362,159All other11411	due to collection/realization of	(1.011)	(026)	(700)
Risk management:Changes in MSR asset fair value due to market interest rates and other (a)4242,022404Other changes in MSR asset fair value due to other inputs and assumptions in model (b)4317(306)Change in derivative fair value and other(336)(1,946)(623)Total risk management13193(525)Total net mortgage servicing revenue754739(56)Total CCB mortgage fees and related income1,1751,2362,159All other11411		., ,		
Changes in MSR asset fair value due to market interest rates and other (a)4242,022404Other changes in MSR asset fair value due to other inputs and assumptions in model (b)4317(306)Change in derivative fair value and other(336)(1,946)(623)Total risk management13193(525)Total net mortgage servicing revenue754739(56)Total CCB mortgage fees and related income1,1751,2362,159All other11411	Total operating revenue	623	646	469
due to market interest rates and other (a)4242,022404Other changes in MSR asset fair value due to other inputs and assumptions in model (b)4317(306)Change in derivative fair value and other(336)(1,946)(623)Total risk management13193(525)Total net mortgage servicing revenue754739(56)Total CCB mortgage fees and related income1,1751,2362,159All other11411	Risk management:			
value due to other inputs and assumptions in model4317(306)Change in derivative fair value and other(336)(1,946)(623)Total risk management13193(525)Total net mortgage servicing revenue754739(56)Total CCB mortgage fees and related income1,1751,2362,159All other11411	due to market interest rates	424	2,022	404
and other         (336)         (1,946)         (623)           Total risk management         131         93         (525)           Total net mortgage servicing revenue         754         739         (56)           Total CCB mortgage fees and related income         1,175         1,236         2,159           All other         1         14         11	value due to other inputs and	43	17	(306)
Total net mortgage servicing revenue754739(56)Total CCB mortgage fees and related income1,1751,2362,159All other11411		(336)	(1,946)	(623)
revenue         754         739         (56)           Total CCB mortgage fees and related income         1,175         1,236         2,159           All other         1         14         11	Total risk management	131	93	(525)
income         1,175         1,236         2,159           All other         1         14         11		754	739	(56)
		1,175	1,236	2,159
Mortgage fees and related income         \$ 1,176         \$ 1,250         \$ 2,170	All other	1	14	11
	Mortgage fees and related income	\$ 1,176	\$ 1,250	\$ 2,170

(a) Represents both the impact of changes in estimated future prepayments due to changes in market interest rates, and the difference between actual and expected prepayments.

(b) Represents the aggregate impact of changes in model inputs and assumptions such as projected cash flows (e.g., cost to service), discount rates and changes in prepayments other than those attributable to changes in market interest rates (e.g., changes in prepayments due to changes in home prices). Changes in fair value based on variations in assumptions generally cannot be easily extrapolated, because the relationship of the change in the assumptions to the change in fair value are often highly interrelated and may not be linear. In the following table, the effect that a change in a particular assumption may have on the fair value is calculated without changing any other assumption. In reality, changes in one factor may result in changes in another, which would either magnify or counteract the impact of the initial change.

The table below outlines the key economic assumptions used to determine the fair value of the Firm's MSRs at December 31, 2023 and 2022, and outlines the sensitivities of those fair values to immediate adverse changes in those assumptions, as defined below.

December 31, (in millions, except rates)	2023	2022
Weighted-average prepayment speed assumption (constant prepayment rate)	6.29 %	6.12 %
Impact on fair value of 10% adverse change	\$ (206)	\$ (183)
Impact on fair value of 20% adverse change	(401)	(356)
Weighted-average option adjusted spread <sup>(a)</sup>	6.10 %	5.77 %
Impact on fair value of 100 basis points adverse change	\$ (369)	\$ (341)
Impact on fair value of 200 basis points adverse change	(709)	(655)

(a) Includes the impact of operational risk and regulatory capital.

#### Other intangible assets

The Firm's finite-lived and indefinite-lived other intangible assets are initially recorded at their fair value primarily upon completion of a business combination. Subsequently, the Firm's finite-lived intangible assets, including core deposit intangibles, customer relationship intangibles, and certain other intangible assets, are amortized over their useful lives, estimated based on the expected future economic benefits to the Firm of the intangible asset. The Firm's intangible assets with indefinite lives, such as asset management contracts, are not subject to amortization and are assessed periodically for impairment.

As of December 31, 2023 and 2022, the gross carrying values of other intangible assets were \$4.2 billion and \$1.9 billion, respectively, and the accumulated amortization was \$994 million and \$679 million, respectively.

As of December 31, 2023 and 2022, the net carrying values consist of finite-lived intangible assets of \$2.0 billion and \$707 million, respectively, as well as indefinite-lived intangible assets, which are not subject to amortization, of \$1.2 billion and \$517 million, respectively.

As of December 31, 2023, other intangible assets reflected core deposit and certain wealth management customer relationship intangibles related to the First Republic acquisition, and asset management contracts related to the Firm's acquisition of the remaining 51% interest in CIFM. Refer to Note 34 for additional information on the First Republic acquisition.

As of December 31, 2023 and 2022, amortization expense was \$315 million and \$145 million, respectively.

The following table presents estimated future amortization expense.

December 31, (millions)	e-lived le assets
2024	\$ 330
2025	294
2026	290
2027	288
2028	272

#### Impairment testing

The Firm's finite-lived and indefinite-lived other intangible assets are assessed for impairment annually or more often if events or changes in circumstances indicate that the asset might be impaired. Once the Firm determines that an impairment exists for an intangible asset, the impairment is recognized in other expense.

## Note 16 - Premises and equipment

Premises and equipment includes land carried at cost, as well as buildings, leasehold improvements, internal-use software and furniture and equipment carried at cost less accumulated depreciation and amortization. The Firm's operating lease right-of-use assets are also included in Premises and equipment. Refer to Note 18 for a further discussion of the Firm's right-of-use assets.

The following table presents certain components of Premises and equipment.

December 31, (in millions)	2023			2022
Land, buildings and leasehold improvements	\$	14,862	\$	13,486
Right-of-use assets <sup>(a)</sup>		7,917		7,432
Other premises and equipment <sup>(b)</sup>		7,378		6,816
Total premises and equipment	\$	30,157	\$	27,734

(a) Excluded \$514 million and \$350 million of right-of-use assets that were recorded in Other assets at December 31, 2023 and 2022, respectively.

(b) Other premises and equipment is comprised of internal-use software and furniture and equipment.

JPMorgan Chase computes depreciation using the straightline method over the estimated useful life for buildings and furniture and equipment. The Firm depreciates leasehold improvements over the lesser of the remainder of the lease term or the estimated useful life. The Firm also capitalizes certain costs associated with the acquisition or development of internal-use software. Once the software is ready for its intended use, these costs are amortized on a straight-line basis over the software's expected useful life. The estimated useful lives range from 10 to 50 years for buildings and leasehold improvements, and 3 to 10 years for internal-use software and furniture and equipment.

Impairment is assessed when events or changes in circumstances indicate that the carrying value of an asset may not be fully recoverable.

## Note 17 - Deposits

As of December 31, 2023 and 2022, noninterest-bearing and interest-bearing deposits were as follows.

December 31, (in millions)	2023	2022
U.S. offices		
Noninterest-bearing (included <b>\$75,393</b> and \$26,363 at fair value) <sup>(a)</sup>	\$ 643,748	\$ 644,902
Interest-bearing (included <b>\$573</b> and \$586 at fair value) <sup>(a)</sup>	1,303,100	1,276,346
Total deposits in U.S. offices	1,946,848	1,921,248
Non-U.S. offices		
Noninterest-bearing (included <b>\$1,737</b> and \$1,398 at fair value) <sup>(a)</sup>	23,097	27,005
Interest-bearing (included <b>\$681</b> and \$273 at fair value) <sup>(a)</sup>	430,743	391,926
Total deposits in non-U.S. offices	453,840	418,931
Total deposits	\$ 2,400,688	\$ 2,340,179

(a) Includes structured notes classified as deposits for which the fair value option has been elected. Refer to Note 3 for further discussion.

As of December 31, 2023 and 2022, time deposits in denominations that met or exceeded the insured limit were as follows.

December 31, (in millions)	2023	2022
U.S. offices	\$ 132,654	\$ 64,622
Non-U.S. offices <sup>(a)</sup>	90,187	77,907
Total	\$ 222,841	\$ 142,529

(a) Represents all time deposits in non-U.S. offices as these deposits typically exceed the insured limit.

As of December 31, 2023, the remaining maturities of interest-bearing time deposits were as follows.

December 31, (in millions)	U.S.	Non-U.S.	Total
2024	\$194,895	\$ 86,971	\$ 281,866
2025	742	180	922
2026	243	21	264
2027	140	35	175
2028	136	992	1,128
After 5 years	475	251	726
Total	\$196,631	\$ 88,450	\$ 285,081

### Note 18 - Leases

#### Firm as lessee

At December 31, 2023, JPMorgan Chase and its subsidiaries were obligated under a number of noncancellable leases, predominantly operating leases for premises and equipment used primarily for business purposes. These leases generally have terms of 20 years or less, determined based on the contractual maturity of the lease, and include periods covered by options to extend or terminate the lease when the Firm is reasonably certain that it will exercise those options. All leases with lease terms greater than twelve months are reported as a lease liability with a corresponding right-of-use ("ROU") asset. None of these lease agreements impose restrictions on the Firm's ability to pay dividends, engage in debt or equity financing transactions or enter into further lease agreements. Certain of these leases contain escalation clauses that will increase rental payments based on maintenance, utility and tax increases, which are non-lease components. The Firm elected not to separate lease and non-lease components of a contract for its real estate leases. As such, real estate lease payments represent payments on both lease and non-lease components.

Operating lease liabilities and ROU assets are recognized at the lease commencement date based on the present value of the future minimum lease payments over the lease term. The future lease payments are discounted at a rate that estimates the Firm's collateralized borrowing rate for financing instruments of a similar term and are included in accounts payable and other liabilities. The operating lease ROU assets, predominantly included in premises and equipment, also include any lease prepayments made, plus initial direct costs incurred, less any lease incentives received. Rental expense associated with operating leases is recognized on a straight-line basis over the lease term, and generally included in occupancy expense in the Consolidated statements of income. The carrying values of the Firm's operating leases were as follows:

December 31, (in millions, except where otherwise noted)		2023			2022		
Right-of-use assets	\$	8,431	(a)	\$	7,782		
Lease liabilities		8,833	(b)		8,183		
Weighted average remaining lease term (in years)		8.4			8.4		
Weighted average discount rate		4.01 %	Ď		3.55 %		
Supplemental cash flow information Cash paid for amounts included in the measurement of lease liabilities - operating cash flows	\$	1,662		\$	1,613		
Supplemental non-cash information							
Right-of-use assets obtained in exchange for operating lease obligations	\$	2,094		\$	1,435		
<ul> <li>(a) Included \$647 million of right-of-use assets associated with First Republic.</li> <li>(b) Included \$712 million of lease liabilities associated with First Republic.</li> </ul>							
Year ended December 31,		-			2022		

Net rental expense	\$ 2,007 \$	1,960
Sublease rental income	(72)	(119)
Gross rental expense	\$ 2,079 \$	2,079
Rental expense		
Year ended December 31, (in millions)	2023	2022

The following table presents future payments under operating leases as of December 31, 2023:

Year ended December 31, (in millions)	
2024	\$ 1,685
2025	1,576
2026	1,318
2027	1,169
2028	1,015
After 2028	3,767
Total future minimum lease payments	10,530
Less: Imputed interest	(1,697)
Total	\$ 8,833

In addition to the table above, as of December 31, 2023, the Firm had additional future operating lease commitments of \$420 million that were signed but had not yet commenced. These operating leases will commence between 2024 and 2026 with lease terms up to 21 years.

### Firm as lessor

The Firm provides auto and equipment lease financing to its customers through lease arrangements with lease terms that may contain renewal, termination and/or purchase options. The Firm's lease financings are predominantly auto operating leases. These assets subject to operating leases are recognized in other assets on the Firm's Consolidated balance sheets and are depreciated on a straight-line basis over the lease term to reduce the asset to its estimated residual value. Depreciation expense is included in technology, communications and equipment expense in the Consolidated statements of income. The Firm's lease income is generally recognized on a straight-line basis over the lease term and is included in other income in the Consolidated statements of income.

On a periodic basis, the Firm assesses leased assets for impairment, and if the carrying amount of the leased asset exceeds the undiscounted cash flows from the lease payments and the estimated residual value upon disposition of the leased asset, an impairment is recognized.

The risk of loss on auto and equipment leased assets relating to the residual value of the leased assets is monitored through projections of the asset residual values at lease origination and periodic review of residual values, and is mitigated through arrangements with certain manufacturers or lessees.

The following table presents the carrying value of assets subject to leases reported on the Consolidated balance sheets:

December 31, (in millions)	2023	2022
Carrying value of assets subject to operating leases, net of accumulated depreciation	\$ 10,663	\$ 12,302
Accumulated depreciation	3,288	4,282

The following table presents the Firm's operating lease income and the related depreciation expense on the Consolidated statements of income:

Year ended December 31, (in millions)	2023	2022	2021
Operating lease income	\$ 2,843 \$	3,654 \$	4,914
Depreciation expense	1,778	2,475	3,380

The following table presents future receipts under operating leases as of December 31, 2023:

Year ended December 31, (in millions)	
2024	\$ 1,868
2025	1,158
2026	451
2027	32
2028	9
After 2028	8
Total future minimum lease receipts	\$ 3,526

# Note 19 - Accounts payable and other liabilities

Accounts payable and other liabilities consist of brokerage payables, which include payables to customers and payables related to security purchases that did not settle, as well as other accrued expenses, such as compensation accruals, credit card rewards liability, operating lease liabilities, accrued interest payables, merchant servicing payables, income tax payables and litigation reserves.

The following table presents the components of accounts payable and other liabilities.

December 31, (in millions)	2023	2022
Brokerage payables	\$ 161,960	\$ 188,692
Other payables and liabilities <sup>(a)</sup>	128,347	111,449
Total accounts payable and other liabilities	\$ 290,307	\$ 300,141

(a) Includes credit card rewards liability of \$13.2 billion and \$11.3 billion at December 31, 2023 and 2022, respectively.

The credit card rewards liability represents the estimated cost of rewards points earned and expected to be redeemed by cardholders. The liability is accrued as the cardholder earns the benefit and is reduced when the cardholder redeems points. The redemption rate and cost per point assumptions are key assumptions to estimate the liability and the current period impact is recognized in Card Income.

Refer to Note 7, 18, 25 and 30 for additional information on accrued interest, operating lease liabilities, income taxes and litigation reserves, respectively.

## Note 20 - Long-term debt

JPMorgan Chase issues long-term debt denominated in various currencies, predominantly U.S. dollars, with both fixed and variable interest rates. Included in senior and subordinated debt below are various equity-linked or other indexed instruments, which the Firm has elected to measure at fair value. Changes in fair value are recorded in principal transactions revenue in the Consolidated statements of income, except for unrealized gains/(losses) due to DVA which are recorded in OCI. The following table is a summary of long-term debt carrying values (including unamortized premiums and discounts, issuance costs, valuation adjustments and fair value adjustments, where applicable) by remaining contractual maturity as of December 31, 2023.

By remaining maturity at					20	23					2022
December 31, (in millions, except rates)		Under 1 year 1-5 years After 5 years Total		Total	Total						
Parent company											
Senior debt:	Fixed rate	\$	5,981	\$	86,113	\$	108,890	\$	200,984	\$	194,515
	Variable rate		131		5,989		1,985		8,105		11,565
	Interest rates <sup>(f)</sup>		2.52 %		2.91 %		3.72 %		3.32 %		3.06 %
Subordinated debt:	Fixed rate	\$	2,976	\$	5,886	\$	8,863	\$	17,725	\$	19,693
	Variable rate		_		_		-		_		-
	Interest rates <sup>(f)</sup>		3.88 %		4.88 %		4.69 %		4.62 %		4.50 %
	Subtotal	\$	9,088	\$	97,988	\$	119,738	\$	226,814	\$	225,773
Subsidiaries											
Federal Home Loan Banks		-				-			23.246 <sup>(g)</sup>	4	
advances:	Fixed rate	\$	13,940	\$	9,269	\$	37	\$	23,240	\$	93
	Variable rate		4,000		14,000		_		18,000		11,000
(2)	Interest rates <sup>(f)</sup>		4.59 %		5.12 %		6.06 %		4.89 %		4.32 %
Purchase Money Note <sup>(a)</sup> :	Fixed rate	\$	-	\$	48,989	\$	_	\$	48,989		NA
	Interest rates <sup>(f)</sup>		- %		3.40 %		- %		3.40 %		NA
Senior debt:	Fixed rate	\$	2,958	\$	11,551	\$	6,236	\$	20,745	\$	15,383
	Variable rate		20,933		25,336		5,779		52,048		41,506
	Interest rates <sup>(f)</sup>		4.28 %		5.41%		1.48 %		3.91 %		2.02 %
Subordinated debt:	Fixed rate	\$	255	\$	_	\$	-	\$	255	\$	262
	Variable rate		_		-		_		-		-
	Interest rates <sup>(f)</sup>		8.25 %		- %		- %		8.25 %		8.25 %
	Subtotal	\$	42,086	\$	109,145	\$	12,052	\$	163,283	\$	68,244
Junior subordinated debt:	Fixed rate	\$	-	\$	_	\$	518	\$	518	\$	550
	Variable rate		-		420		790		1,210		1,298
	Interest rates <sup>(f)</sup>		- %		6.18 %		7.45 %		7.14 %		6.33 %
	Subtotal	\$	-	\$	420	\$	1,308	\$	1,728	\$	1,848
Total long-term debt <sup>(b)(c)(d)</sup>		\$	51,174	\$	207,553	\$	133,098	\$	<b>391,825</b> <sup>(h)(i</sup>	)\$	295,865
Long-term beneficial	Fixed rate	¢		¢	2 000	#		¢	2 000	đ	1.000
interests:	Fixed rate	\$	-	\$	2,998	\$	-	\$	2,998	\$	1,999
	Variable rate		-		-		125		125		143
	Interest rates <sup>(f)</sup>		- %		4.74 %		3.45 %		4.69 %		2.81 %
Total long-term beneficial											

(a) Reflects the Purchase Money Note associated with the First Republic acquisition. Refer to Note 34 for additional information.

(b) Included long-term debt of \$93.0 billion and \$13.8 billion secured by assets totaling \$218.5 billion and \$208.3 billion at December 31, 2023 and 2022, respectively. The amount of long-term debt secured by assets does not include amounts related to hybrid instruments.

(c) Included \$87.9 billion and \$72.3 billion of long-term debt accounted for at fair value at December 31, 2023 and 2022, respectively.

(d) Included \$12.5 billion and \$10.3 billion of outstanding zero-coupon notes at December 31, 2023 and 2022, respectively. The aggregate principal amount of these notes at their respective maturities is \$47.9 billion and \$45.3 billion, respectively. The aggregate principal amount reflects the contractual principal payment at maturity, which may exceed the contractual principal payment at the Firm's next call date, if applicable.

(e) Included on the Consolidated balance sheets in beneficial interests issued by consolidated VIEs. Also included amounts accounted for at fair value which were not material as of December 31, 2023 and 2022. Excluded short-term commercial paper and other short-term beneficial interests of \$19.9 billion and \$10.5 billion at December 31, 2023 and 2022, respectively.

(f) The interest rates shown are the weighted average of contractual rates in effect at December 31, 2023 and 2022, respectively, including non-U.S. dollar fixed- and variable-rate issuances, which excludes the effects of the associated derivative instruments used in hedge accounting relationships, if applicable. The interest rates shown exclude structured notes accounted for at fair value.

(g) As of December 31, 2023, included \$23.2 billion of FHLB advances associated with First Republic. Refer to Note 34 for additional information.

(h) As of December 31, 2023, long-term debt in the aggregate of \$208.2 billion was redeemable at the option of JPMorgan Chase, in whole or in part, prior to maturity, based on the terms specified in the respective instruments.

(i) The aggregate carrying values of debt that matures in each of the five years subsequent to 2023 is \$51.2 billion in 2024, \$53.5 billion in 2025, \$48.7 billion in 2026, \$26.2 billion in 2027 and \$79.0 billion in 2028.

The weighted-average contractual interest rates for total long-term debt excluding structured notes accounted for at fair value were 3.65% and 3.26% as of December 31, 2023 and 2022, respectively. In order to modify exposure to interest rate and currency exchange rate movements, JPMorgan Chase utilizes derivative instruments, primarily interest rate and cross-currency interest rate swaps, in conjunction with some of its debt issuances. The use of these instruments modifies the Firm's interest expense on the associated debt. The modified weighted-average interest rates for total long-term debt, including the effects of related derivative instruments, were 5.20% and 4.89% as of December 31, 2023 and 2022, respectively.

JPMorgan Chase & Co. has guaranteed certain long-term debt of its subsidiaries, including structured notes. These guarantees rank pari passu with the Firm's other unsecured and unsubordinated indebtedness. The amount of such guaranteed long-term debt and structured notes was \$41.1 billion and \$28.2 billion at December 31, 2023 and 2022, respectively.

The Firm's unsecured debt does not contain requirements that would call for an acceleration of payments, maturities or changes in the structure of the existing debt, provide any limitations on future borrowings or require additional collateral, based on unfavorable changes in the Firm's credit ratings, financial ratios, earnings or stock price.

## Note 21 – Preferred stock

At December 31, 2023 and 2022, JPMorgan Chase was authorized to issue 200 million shares of preferred stock, in one or more series, with a par value of \$1 per share. In the event of a liquidation or dissolution of the Firm, JPMorgan Chase's preferred stock then outstanding takes precedence over the Firm's common stock with respect to the payment of dividends and the distribution of assets.

The following is a summary of JPMorgan Chase's non-cumulative preferred stock outstanding as of December 31, 2023 and 2022, and the quarterly dividend declarations for the years ended December 31, 2023, 2022 and 2021.

	Shar	es <sup>(a)</sup>		g value illions)		Contractural			Dividenc	declared per	share <sup>(d)</sup>
	Decem	ber 31,	Decem	ber 31,		Contractual rate in effect at	Earliest	Floating annualized	Year e	nded Decembe	er 31,
	2023	2022	2023	2022	Issue date	December 31, 2023	redemption date <sup>(b)</sup>	rate <sup>(c)</sup>	2023	2022	2021
Fixed-rate:											
Series AA	-	-	\$ -	\$ -	6/4/2015	- %	9/1/2020	NA	\$ -	\$ -	\$ 305.00
Series BB	-	-	-	-	7/29/2015	-	9/1/2020	NA	-	-	307.50
Series DD	169,625	169,625	1,696	1,696	9/21/2018	5.750	12/1/2023	NA	575.00	575.00	575.00
Series EE	185,000	185,000	1,850	1,850	1/24/2019	6.000	3/1/2024	NA	600.00	600.00	600.00
Series GG	90,000	90,000	900	900	11/7/2019	4.750	12/1/2024	NA	475.00	475.00	475.00
Series JJ	150,000	150,000	1,500	1,500	3/17/2021	4.550	6/1/2026	NA	455.00	455.00	321.03 <sup>(e)</sup>
Series LL	185,000	185,000	1,850	1,850	5/20/2021	4.625	6/1/2026	NA	462.52	462.52	245.39 <sup>(e)</sup>
Series MM	200,000	200,000	2,000	2,000	7/29/2021	4.200	9/1/2026	NA	420.00	420.00	142.33 <sup>(e)</sup>
Fixed-to-float	ing rate:										
Series I	-	-	\$ -	\$ -	4/23/2008	- %	4/30/2018	- %	\$ -	\$ 375.03	\$ 370.38
Series Q	150,000	150,000	1,500	1,500	4/23/2013	SOFR + 3.25	5/1/2023	SOFR + 3.25	801.41	515.00	515.00 <sup>(f)</sup>
Series R	150,000	150,000	1,500	1,500	7/29/2013	SOFR + 3.30	8/1/2023	SOFR + 3.30	756.73	600.00	600.00 <sup>(g)</sup>
Series S	200,000	200,000	2,000	2,000	1/22/2014	6.750	2/1/2024	SOFR + 3.78	675.00	675.00	675.00
Series U	100,000	100,000	1,000	1,000	3/10/2014	6.125	4/30/2024	SOFR + 3.33	612.50	612.50	612.50
Series V	-	-	-	-	6/9/2014	-	7/1/2019	-	-	340.91	353.65
Series X	160,000	160,000	1,600	1,600	9/23/2014	6.100	10/1/2024	SOFR + 3.33	610.00	610.00	610.00
Series Z	-	-	-	-	4/21/2015	-	5/1/2020	-	-	-	401.44
Series CC	125,750	125,750	1,258	1,258	10/20/2017	SOFR + 2.58	11/1/2022	SOFR + 2.58	804.08	526.27	462.50 <sup>(h)</sup>
Series FF	225,000	225,000	2,250	2,250	7/31/2019	5.000	8/1/2024	SOFR + 3.38	500.00	500.00	500.00
Series HH	300,000	300,000	3,000	3,000	1/23/2020	4.600	2/1/2025	SOFR + 3.125	460.00	460.00	460.00
Series II	150,000	150,000	1,500	1,500	2/24/2020	4.000	4/1/2025	SOFR + 2.745	400.00	400.00	400.00
Series KK	200,000	200,000	2,000	2,000	5/12/2021	3.650	6/1/2026	CMT + 2.85	365.00	365.00	201.76 <sup>(e)</sup>
Total preferred stock	2 7/0 375	2 740 375	\$ 27 404	\$ 27.404							

stock 2,740,375 2,740,375 \$ 27,404 \$ 27,404

(a) Represented by depositary shares.

(b) Each series of fixed-to-floating rate preferred stock converts to a floating rate at the earliest redemption date.

(c) Effective June 30, 2023, CME Term SOFR became the replacement reference rate for fixed-to-floating rate preferred stock issued by the Firm that formerly referenced U.S. dollar LIBOR. References in the table to "SOFR" mean a floating annualized rate equal to three-month term SOFR (plus a spread adjustment of 0.26% per annum) plus the spreads noted. The reference to "CMT" means a floating annualized rate equal to the five-year Constant Maturity Treasury ("CMT") rate plus the spread noted.

(d) Dividends on preferred stock are discretionary and non-cumulative. When declared, dividends are declared quarterly. Dividends are payable quarterly on fixed-rate preferred stock. Dividends are payable semiannually on fixed-to-floating rate preferred stock while at a fixed rate, and payable quarterly after converting to a floating rate.

(e) The initial dividend declared is prorated based on the number of days outstanding for the period. Dividends were declared quarterly thereafter at the contractual rate.

(f) The dividend rate for Series Q preferred stock became floating and payable quarterly starting on May 1, 2023; prior to which the dividend rate was fixed at 5.15% or \$257.50 per share payable semiannually. The dividend rate for each quarterly dividend period commencing on August 1, 2023 is threemonth term SOFR (plus a spread adjustment of 0.26% per annum) plus the spread of 3.25%.

(g) The dividend rate for Series R preferred stock became floating and payable quarterly starting on August 1, 2023; prior to which the dividend rate was fixed at 6.00% or \$300.00 per share payable semiannually. The dividend rate for each quarterly dividend period commencing on August 1, 2023 is three-month term SOFR (plus a spread adjustment of 0.26% per annum) plus the spread of 3.30%.

(h) The dividend rate for Series CC preferred stock became floating and payable quarterly starting on November 1, 2022; prior to which the dividend rate was fixed at 4.625% or \$231.25 per share payable semiannually. The dividend rate for each quarterly dividend period commencing on August 1, 2023 is three-month term SOFR (plus a spread adjustment of 0.26% per annum) plus the spread of 2.58%.

Each series of preferred stock has a liquidation value and redemption price per share of \$10,000, plus accrued but unpaid dividends. The aggregate liquidation value was \$27.7 billion at December 31, 2023.

### Redemptions

On October 31, 2022, the Firm redeemed all \$2.9 billion of its fixed-to-floating rate non-cumulative perpetual preferred stock, Series I.

On October 3, 2022, the Firm redeemed all \$2.5 billion of its fixed-to-floating rate non-cumulative preferred stock, Series V.

On February 1, 2022, the Firm redeemed all \$2.0 billion of its fixed-to-floating rate non-cumulative preferred stock, Series Z.

### Redemption rights

Each series of the Firm's preferred stock may be redeemed on any dividend payment date on or after the earliest redemption date for that series. All outstanding preferred stock series may also be redeemed following a "capital treatment event," as described in the terms of each series. Any redemption of the Firm's preferred stock is subject to non-objection from the Board of Governors of the Federal Reserve System (the "Federal Reserve").

# Note 22 - Common stock

At December 31, 2023 and 2022, JPMorgan Chase was authorized to issue 9.0 billion shares of common stock with a par value of \$1 per share.

Common shares issued which were reissued from treasury by the Firm during the years ended December 31, 2023, 2022 and 2021 were as follows.

Year ended December 31, (in millions)	2023	2022	2021
Total issued - balance at January 1	4,104.9	4,104.9	4,104.9
Treasury - balance at January 1	(1,170.7)	(1,160.8)	(1,055.5)
Repurchase	(69.5)	(23.1)	(119.7)
Reissuance:			
Employee benefits and compensation plans	10.9	12.0	13.5
Employee stock purchase plans	1.0	1.2	0.9
Total reissuance	11.9	13.2	14.4
Total treasury - balance at December 31	(1,228.3)	(1,170.7)	(1,160.8)
Outstanding at December 31	2,876.6	2,934.2	2,944.1

Effective May 1, 2022, the Firm is authorized to purchase up to \$30 billion under its common share repurchase program previously approved by the Board of Directors, which was announced on April 13, 2022. The following table sets forth the Firm's repurchases of common stock for the years ended December 31, 2023, 2022 and 2021.

Year ended December 31, (in millions)	2023	2022 <sup>(b)</sup>	2021 <sup>(c)</sup>
Total number of shares of common stock repurchased	69.5	23.1	119.7
Aggregate purchase price of common stock repurchases <sup>(a)</sup>	\$9,898	\$ 3,122	\$ 18,448

(a) Excludes excise tax and commissions. As part of the Inflation Reduction Act of 2022, a 1% excise tax was imposed on net share repurchases effective January 1, 2023.

- (b) In the second half of 2022, the Firm temporarily suspended share repurchases, which it resumed under its current common share repurchase program in the first quarter of 2023.
- (c) As directed by the Federal Reserve, total net repurchases and common stock dividends in the first and second quarter of 2021 were restricted and could not exceed the average of the Firm's net income for the four preceding calendar quarters. Effective July 1, 2021, the Firm became subject to the normal capital distribution restrictions provided under the regulatory capital framework.

The Board of Directors' authorization to repurchase common shares is utilized at management's discretion, and the timing of purchases and the exact amount of common shares that may be repurchased is subject to various factors, including market conditions: legal and regulatory considerations affecting the amount and timing of repurchase activity; the Firm's capital position (taking into account goodwill and intangibles); internal capital generation; current and proposed future capital requirements; and alternative investment opportunities. The \$30 billion common share repurchase program approved by the Board does not establish specific price targets or timetables. The repurchase program may be suspended by management at any time; and may be executed through open market purchases or privately negotiated transactions, or utilizing Rule 10b5-1 plans. which are written trading plans that the Firm may enter into from time to time under Rule 10b5-1 of the Securities Exchange Act of 1934 and which allow the Firm to repurchase its common shares during periods when it may otherwise not be repurchasing common shares - for example, during internal trading blackout periods.

As of December 31, 2023, approximately 61.6 million shares of common stock were reserved for issuance under various employee incentive, compensation, option and stock purchase plans, and directors' compensation plans.

## Note 23 - Earnings per share

Basic earnings per share ("EPS") is calculated using the two-class method. Under the two-class method, all earnings (distributed and undistributed) are allocated to common stock and participating securities. JPMorgan Chase grants RSUs under its share-based compensation programs, predominantly all of which entitle recipients to receive nonforfeitable dividends during the vesting period on a basis equivalent to dividends paid to holders of the Firm's common stock. These unvested RSUs meet the definition of participating securities based on their respective rights to receive nonforfeitable dividends, and they are treated as a separate class of securities in computing basic EPS. Participating securities are not included as incremental shares in computing diluted EPS; refer to Note 9 for additional information.

Diluted EPS incorporates the potential impact of contingently issuable shares, including awards which require future service as a condition of delivery of the underlying common stock. Diluted EPS is calculated under both the two-class and treasury stock methods, and the more dilutive amount is reported. For each of the periods presented in the table below, diluted EPS calculated under the two-class method was more dilutive.

The following table presents the calculation of net income applicable to common stockholders and basic and diluted EPS for the years ended December 31, 2023, 2022 and 2021.

Veer ended December 21			
Year ended December 31, (in millions,			
except per share amounts)	2023	2022	2021
Basic earnings per share			
Net income	\$ 49,552	\$ 37,676	\$ 48,334
Less: Preferred stock dividends	1,501	1,595	1,600
Net income applicable to common equity	48,051	36,081	46,734
Less: Dividends and undistributed earnings allocated to participating securities	291	189	231
Net income applicable to common stockholders	\$ 47,760	\$ 35,892	\$ 46,503
Total weighted-average basic shares	2 0 2 0 (		2 0 2 1 5
outstanding	2,938.6	2,965.8	3,021.5
Net income per share	\$ 16.25	\$ 12.10	\$ 15.39
Diluted earnings per share			
Net income applicable to common stockholders	\$ 47,760	\$ 35,892	\$ 46,503
Total weighted-average basic shares outstanding	2,938.6	2,965.8	3,021.5
Add: Dilutive impact of unvested PSUs, nondividend-earning RSUs and SARs	4.5	4.2	5.1
Total weighted-average diluted shares outstanding	2,943.1	2,970.0	3,026.6
Net income per share	\$ 16.23	\$ 12.09	\$ 15.36

## Note 24 - Accumulated other comprehensive income/(loss)

AOCI includes the after-tax change in unrealized gains and losses on investment securities, foreign currency translation adjustments (including the impact of related derivatives), fair value changes of excluded components on fair value hedges, cash flow hedging activities, net gain/(loss) related to the Firm's defined benefit pension and OPEB plans, and fair value option-elected liabilities arising from changes in the Firm's own credit risk (DVA).

Year ended December 31, (in millions)	Unrealized gains/(losses) on investment securities	adju	nslation Istments, net of Iedges	ir value edges	 ish flow nedges	ned benefit on and OPEB plans	opti	on fair value on elected abilities	comp	umulated other orehensive me/(loss)
Balance at December 31, 2020	\$ 8,180	\$	(473)	\$ (112)	\$ 2,383	\$ (1,132)	\$	(860)	\$	7,986
Net change	(5,540)		(461)	(19)	(2,679)	922		(293)		(8,070)
Balance at December 31, 2021	\$ 2,640 <sup>(a)</sup>	\$	(934)	\$ (131)	\$ (296)	\$ (210)	\$	(1,153)	\$	(84)
Net change	(11,764)		(611)	98	(5,360)	(1,241)		1,621		(17,257)
Balance at December 31, 2022	\$ (9,124) <sup>(a)</sup>	\$	(1,545)	\$ (33)	\$ (5,656)	\$ (1,451)	\$	468	\$	(17,341)
Net change	5,381		329	(101)	1,724	373		(808)		6,898
Balance at December 31, 2023	\$ (3,743) <sup>(a)</sup>	\$	(1,216)	\$ (134)	\$ (3,932)	\$ (1,078)	\$	(340)	\$	(10,443)

(a) As of December 31, 2023 includes after-tax net unamortized unrealized gains/(losses) of \$(29) million related to HTM securities that have been transferred to AFS as permitted by the new hedge accounting guidance adopted on January 1, 2023. Includes after-tax net unamortized unrealized gains/ (losses) of \$(895) million, \$(1.3) billion, and \$2.4 billion related to AFS securities that have been transferred to HTM for the years ended 2023, 2022 and 2021, respectively. Refer to Note 10 for further information.

The following table presents the pre-tax and after-tax changes in the components of OCI.

		2023			2022			2021	
		Tax			Тах			Tax	
Year ended December 31, (in millions)	Pre-tax	effect	After-tax	Pre-tax	effect	After-tax	Pre-tax	effect	After-tax
Unrealized gains/(losses) on investment securities:									
Net unrealized gains/(losses) arising during the period	\$ 3,891	\$ (922)	\$ 2,969	\$(17,862)	\$ 4,290	\$(13,572)	\$ (7,634)	\$ 1,832	\$ (5,802)
Reclassification adjustment for realized (gains)/losses included in net income <sup>(a)</sup>	3,180	(768)	2,412	2,380	(572)	1,808	345	(83)	262
Net change	7,071	(1,690)	5,381	(15,482)	3,718	(11,764)	(7,289)	1,749	(5,540)
Translation adjustments <sup>(b)</sup> :									
Translation	1,714	(95)	1,619	(3,574)	265	(3,309)	(2,447)	125	(2,322)
Hedges	(1,697)	407	(1,290)	3,553	(855)	2,698	2,452	(591)	1,861
Net change	17	312	329	(21)	(590)	(611)	5	(466)	(461)
Fair value hedges, net change <sup>(c)</sup> :	(134)	33	(101)	130	(32)	98	(26)	7	(19)
Cash flow hedges:									
Net unrealized gains/(losses) arising during the period	483	(114)	369	(7,473)	1,794	(5,679)	(2,303)	553	(1,750)
Reclassification adjustment for realized (gains)/losses included in net income <sup>(d)</sup>	1,775	(420)	1,355	420	(101)	319	(1,222)	293	(929)
Net change	2,258	(534)	1,724	(7,053)	1,693	(5,360)	(3,525)	846	(2,679)
Defined benefit pension and OPEB plans, net change <sup>(e)</sup> :	421	(48)	373	(1,459)	218	(1,241)	1,129	(207)	922
DVA on fair value option elected liabilities, net change:	(1,066)	258	(808)	2,141	(520)	1,621	(393)	100	(293)
Total other comprehensive income/(loss)	\$ 8,567	\$ (1,669)	\$ 6,898	\$(21,744)	\$ 4,487	\$(17,257)	\$(10,099)	\$ 2,029	\$ (8,070)

(a) The pre-tax amount is reported in Investment securities gains/(losses) in the Consolidated statements of income.

(b) Reclassifications of pre-tax realized gains/(losses) on translation adjustments and related hedges are reported in other income/expense in the Consolidated statements of income. During the year ended December 31, 2023, the Firm reclassified a net pre-tax loss of \$(3) million to other revenue, \$(35) million related to the net investment hedge loss, and a \$32 million gain related to cumulative translation adjustment, including the impact of the acquisition of CIFM. During the year ended December 31, 2022, the Firm reclassified a net pre-tax loss of \$(8) million. During the year ended December 31, 2021, the Firm reclassified a net pre-tax loss of \$(8) million. During the year ended December 31, 2021, the Firm reclassified a net pre-tax loss of \$(7) million.

(c) Represents changes in fair value of cross-currency swaps attributable to changes in cross-currency basis spreads, which are excluded from the assessment of hedge effectiveness and recorded in other comprehensive income. The initial cost of cross-currency basis spreads is recognized in earnings as part of the accrual of interest on the cross-currency swaps.

(d) The pre-tax amounts are primarily recorded in noninterest revenue, net interest income and compensation expense in the Consolidated statements of income.

(e) During the year ended December 31, 2022, a remeasurement of the Firm's U.S. principal defined benefit plan in the third quarter, was required as a result of a pension settlement. The remeasurement resulted in a net decrease of \$1.4 billion in pre-tax AOCI. Refer to Note 8 for further information.

## Note 25 - Income taxes

JPMorgan Chase and its eligible subsidiaries file a consolidated U.S. federal income tax return. JPMorgan Chase uses the asset and liability method to provide for income taxes on all transactions recorded in the Consolidated Financial Statements. This method requires that income taxes reflect the expected future tax consequences of temporary differences between the carrying amounts of assets or liabilities for book and tax purposes. Accordingly, a deferred tax asset or liability for each temporary difference is determined based on the tax rates that the Firm expects to be in effect when the underlying items of income and expense are realized. JPMorgan Chase's expense for income taxes includes the current and deferred portions of that expense. A valuation allowance is established to reduce deferred tax assets to the amount the Firm expects to realize.

Due to the inherent complexities arising from the nature of the Firm's businesses, and from conducting business and being taxed in a substantial number of jurisdictions, significant judgments and estimates are required to be made. Agreement of tax liabilities between JPMorgan Chase and the many tax jurisdictions in which the Firm files tax returns may not be finalized for several years. Thus, the Firm's final tax-related assets and liabilities may ultimately be different from those currently reported.

#### Effective tax rate and expense

The following table presents a reconciliation of the applicable statutory U.S. federal income tax rate to the effective tax rate.

#### **Effective tax rate**

Encenve tax rate			
Year ended December 31,	2023	2022	2021
Statutory U.S. federal tax rate	21.0 %	21.0 %	21.0 %
Increase/(decrease) in tax rate resulting from:			
U.S. state and local income taxes, net of U.S. federal income tax benefit	2.8	3.5	3.0
Tax-exempt income	(0.9)	(0.9)	(0.9)
Non-U.S. earnings	1.5	0.4	0.1
Business tax credits	(4.4)	(5.4)	(4.2)
Other, net	(0.4)	(0.2)	(0.1)
Effective tax rate	19.6 % <sup>(a)</sup>	18.4 %	18.9 %

(a) Income tax expense associated with the First Republic acquisition was reflected in the estimated bargain purchase gain, which resulted in a reduction in the Firm's effective tax rate. The following table reflects the components of income tax expense/(benefit) included in the Consolidated statements of income.

#### Income tax expense/(benefit)

	-			
Year ended December 31, (in millions)		2023	2022	2021
Current income tax expense/ (benefit)				
U.S. federal	\$	8,973	\$ 5,606	\$ 2,865
Non-U.S.		4,355	2,992	2,718
U.S. state and local		3,266	2,630	1,897
Total current income tax expense/ (benefit)		16,594	11,228	7,480
Deferred income tax expense/ (benefit)				
U.S. federal		(3,475)	(2,004)	3,460
Non-U.S.		35	(154)	(101)
U.S. state and local		(1,094)	(580)	389
Total deferred income tax expense/(benefit)		(4,534)	(2,738)	3,748
Total income tax expense	\$	12,060	\$ 8,490	\$11,228

Total income tax expense includes \$68 million of tax benefits in 2023, \$331 million of tax benefits in 2022, and \$69 million of tax expenses in 2021, resulting from the resolution of tax audits.

Tax effect of items recorded in stockholders' equity The preceding table does not reflect the tax effect of certain items that are recorded each period directly in stockholders' equity, which are predominantly reflected in OCI as disclosed in Note 24. For the year ended December 31, 2023, stockholders' equity also reflected the tax effect associated with the Firm's adoption of the TDR accounting guidance recognized in retained earnings. Refer to Note 1 for further information.

#### Results from U.S. and non-U.S. earnings

The following table presents the U.S. and non-U.S. components of income before income tax expense.

Year ended December 31, (in millions)	2023	2022	2021
u.s.	\$ 46,868	\$ 34,626	\$ 50,126
Non-U.S. <sup>(a)</sup>	14,744	11,540	9,436
Income before income tax expense	\$ 61,612	\$ 46,166	\$ 59,562

(a) For purposes of this table, non-U.S. income is defined as income generated from operations located outside the U.S.

The Firm will recognize any U.S. income tax expense it may incur on global intangible low tax income as income tax expense in the period in which the tax is incurred.

#### Affordable housing tax credits

The Firm recognized \$2.0 billion of tax credits and other tax benefits associated with investments in affordable housing projects within income tax expense for the year ended 2023, and \$1.8 billion and \$1.7 billion for the years ended 2022 and 2021, respectively. The amount of amortization of such investments reported in income tax expense was \$1.6 billion, \$1.4 billion and \$1.3 billion, respectively. The carrying value of these investments, which are reported in other assets on the Firm's Consolidated balance sheets, was \$14.6 billion and \$12.1 billion at December 31, 2023 and 2022, respectively. The amount of commitments related to these investments, which are reported in accounts payable and other liabilities on the Firm's Consolidated balance sheets, was \$6.8 billion and \$5.4 billion at December 31, 2023 and 2022, respectively.

#### **Deferred taxes**

Deferred income tax expense/(benefit) reflects the differences between assets and liabilities measured for financial reporting purposes versus income tax return purposes. Deferred tax assets are recognized if, in management's judgment, their realizability is determined to be more likely than not. If a deferred tax asset is determined to be unrealizable, a valuation allowance is established. The significant components of deferred tax assets and liabilities are reflected in the following table, the net deferred tax assets are reflected in other assets on the Firm's Consolidated balance sheets.

December 31, (in millions)	2023		2022
Deferred tax assets			
Allowance for loan losses	\$ 5,809	\$	5,193
Employee benefits	1,247		1,342
Accrued expenses and other	9,887	(a)	8,577
Non-U.S. operations	860		1,148
Tax attribute carryforwards	290		365
Gross deferred tax assets	18,093		16,625
Valuation allowance	(183)		(198)
Deferred tax assets, net of valuation allowance	\$ 17,910	\$	16,427
Deferred tax liabilities			
Depreciation and amortization	\$ 779	\$	2,044
Mortgage servicing rights, net of hedges	1,794		1,864
Leasing transactions	2,254		2,843
Other, net	2,935		3,801
Gross deferred tax liabilities	7,762		10,552
Net deferred tax assets	\$ 10,148	\$	5,875

(a) Includes the estimated net deferred tax asset associated with the First Republic acquisition. The allocation of the tax basis to individual assets may be refined during the measurement period, which could result in an impact to the gross deferred tax assets and liabilities.

JPMorgan Chase has recorded deferred tax assets of \$290 million at December 31, 2023 in connection with tax attribute carryforwards. State and local capital loss carryforwards were \$1.2 billion, U.S. federal NOL carryforwards were \$586 million, non-U.S. NOL carryforwards were \$570 million, and other U.S. federal tax attributes were \$118 million. If not utilized, a portion of the U.S. federal NOL carryforwards and other U.S. federal tax attributes will expire between 2026 and 2037 whereas others have an unlimited carryforward period. Similarly, certain non-U.S. NOL carryforwards will expire between 2026 and 2040 whereas others have an unlimited carryforward period. The state and local capital loss carryforwards will expire in 2026 and 2027. The valuation allowance at December 31, 2023, was due to the state and local capital loss carryforwards and certain non-U.S. deferred tax assets, including NOL carryforwards.

#### **Unrecognized tax benefits**

At December 31, 2023, 2022 and 2021, JPMorgan Chase's unrecognized tax benefits, excluding related interest expense and penalties, were \$5.4 billion, \$5.0 billion and \$4.6 billion, respectively, of which \$3.9 billion, \$3.8 billion and \$3.4 billion, respectively, if recognized, would reduce the annual effective tax rate. Included in the amount of unrecognized tax benefits are certain items that would not affect the effective tax rate if they were recognized in the Consolidated statements of income. These unrecognized items include the tax effect of certain temporary differences, the portion of gross state and local unrecognized tax benefits that would be offset by the benefit from associated U.S. federal income tax deductions, and the portion of gross non-U.S. unrecognized tax benefits that would have offsets in other jurisdictions. JPMorgan Chase evaluates the need for changes in unrecognized tax benefits based on its anticipated tax return filing positions as part of its U.S. federal and state and local tax returns. In addition, the Firm is presently under audit by a number of taxing authorities, most notably by the Internal Revenue Service, as summarized in the Tax examination status table below. The evaluation of unrecognized tax benefits as well as the potential for audit settlements make it reasonably possible that over the next 12 months the gross balance of unrecognized tax benefits may increase or decrease by as much as approximately \$1.1 billion. The change in the unrecognized tax benefit would result in a payment or income statement recognition.

The following table presents a reconciliation of the beginning and ending amount of unrecognized tax benefits.

Year ended December 31, (in millions)	2023	2022	2021
Balance at January 1,	\$ 5,043	\$ 4,636	\$ 4,250
Increases based on tax positions related to the current period	1,440	1,234	798
Increases based on tax positions related to prior periods	37	123	393
Decreases based on tax positions related to prior periods	(1,110)	(824)	(657)
Decreases related to cash settlements with taxing authorities	(9)	(126)	(148)
Balance at December 31,	\$ 5,401	\$ 5,043	\$ 4,636

After-tax interest expense/(benefit) and penalties related to income tax liabilities recognized in income tax expense were \$229 million, \$141 million and \$174 million in 2023, 2022 and 2021, respectively.

At December 31, 2023 and 2022, in addition to the liability for unrecognized tax benefits, the Firm had accrued \$1.6 billion and \$1.3 billion, respectively, for income tax-related interest and penalties.

#### Tax examination status

JPMorgan Chase is continually under examination by the Internal Revenue Service, by taxing authorities throughout the world, and by many state and local jurisdictions throughout the U.S. The following table summarizes the status of tax years that remain subject to income tax examination of JPMorgan Chase and its consolidated subsidiaries by significant jurisdictions as of December 31, 2023.

	Periods under examination	Status
JPMorgan Chase - U.S.	2011 - 2013	Field examination of amended returns; certain matters at Appellate level
JPMorgan Chase - U.S.	2014 - 2020	Field examination of original and amended returns; certain matters at Appellate level
JPMorgan Chase - New York State	2012 - 2014	Field Examination
JPMorgan Chase - New York City	2015 - 2017	Field Examination
JPMorgan Chase - U.K.	2011 - 2020	Field examination of certain select entities

# Note 26 - Restricted cash, other restricted assets and intercompany funds transfers

#### Restricted cash and other restricted assets

Certain of the Firm's cash and other assets are restricted as to withdrawal or usage. These restrictions are imposed by various regulatory authorities based on the particular activities of the Firm's subsidiaries.

The business of JPMorgan Chase Bank, N.A. is subject to examination and regulation by the OCC. The Bank is a member of the U.S. Federal Reserve System, and its deposits in the U.S. are insured by the FDIC, subject to applicable limits.

The Firm is required to maintain cash reserves at certain non-US central banks.

The Firm is also subject to rules and regulations established by other U.S. and non U.S. regulators. As part of its compliance with the respective regulatory requirements, the Firm's broker-dealer activities are subject to certain restrictions on cash and other assets.

The following table presents the components of the Firm's restricted cash:

December 31, (in billions)	2023	2022
Segregated for the benefit of securities and cleared derivative customers	10.3	18.7
Cash reserves at non-U.S. central banks and held for other general purposes	9.3	8.1
Total restricted cash <sup>(a)</sup>	\$ 19.6	\$ 26.8

(a) Comprises \$18.2 billion and \$25.4 billion in deposits with banks, and \$1.4 billion and \$1.4 billion in cash and due from banks on the Consolidated balance sheets as of December 31, 2023 and 2022, respectively.

Also, as of December 31, 2023 and 2022, the Firm had the following other restricted assets:

- Cash and securities pledged with clearing organizations for the benefit of customers of \$40.5 billion and \$42.4 billion, respectively.
- Securities with a fair value of \$20.5 billion and \$31.7 billion, respectively, were also restricted in relation to customer activity.

#### Intercompany funds transfers

Restrictions imposed by U.S. federal law prohibit JPMorgan Chase Bank, N.A., and its subsidiaries, from lending to JPMorgan Chase & Co. ("Parent Company") and certain of its affiliates unless the loans are secured in specified amounts. Such secured loans provided by any banking subsidiary to the Parent Company or to any particular affiliate, together with certain other transactions with such affiliate (collectively referred to as "covered transactions"), must be made on terms and conditions that are consistent with safe and sound banking practices. In addition, unless collateralized with cash or US Government debt obligations, covered transactions are generally limited to 10% of the banking subsidiary's total capital, as determined by the riskbased capital guidelines; the aggregate amount of covered transactions between any banking subsidiary and all of its affiliates is limited to 20% of the banking subsidiary's total capital.

The Parent Company's two principal subsidiaries are JPMorgan Chase Bank, N.A. and JPMorgan Chase Holdings LLC, an intermediate holding company (the "IHC"). The IHC generally holds the stock of JPMorgan Chase's subsidiaries other than JPMorgan Chase Bank, N.A. and its subsidiaries. The IHC also owns other assets and provides intercompany loans to the Parent Company. The Parent Company is obligated to contribute to the IHC substantially all the net proceeds received from securities issuances (including issuances of senior and subordinated debt securities and of preferred and common stock).

The principal sources of income and funding for the Parent Company are dividends from JPMorgan Chase Bank, N.A. and dividends and extensions of credit from the IHC. In addition to dividend restrictions set forth in statutes and regulations, the Federal Reserve, the OCC and the FDIC have authority under the Financial Institutions Supervisory Act to prohibit or to limit the payment of dividends by the banking organizations they supervise, including the Parent Company and its subsidiaries that are banks or bank holding companies, if, in the banking regulator's opinion, payment of a dividend would constitute an unsafe or unsound practice in light of the financial condition of the banking organization. The IHC is prohibited from paying dividends or extending credit to the Parent Company if certain capital or liquidity "thresholds" are breached or if limits are otherwise imposed by the Parent Company's management or Board of Directors.

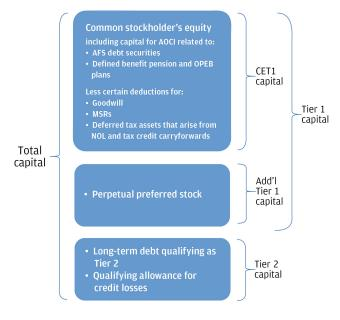
At January 1, 2024, the Parent Company's banking subsidiaries could pay, in the aggregate, approximately \$20 billion in dividends to their respective bank holding companies without the prior approval of their relevant banking regulators. The capacity to pay dividends in 2024 will be supplemented by the banking subsidiaries' earnings during the year.

# Note 27 - Regulatory capital

The Federal Reserve establishes capital requirements, including well-capitalized standards, for the Firm as a consolidated financial holding company. The OCC establishes similar minimum capital requirements and standards for the Firm's principal IDI subsidiary, JPMorgan Chase Bank, N.A.

The capital rules under Basel III establish minimum capital ratios and overall capital adequacy standards for large and internationally active U.S. bank holding companies and banks, including the Firm and JPMorgan Chase Bank, N.A. Two comprehensive approaches are prescribed for calculating RWA: a standardized approach ("Basel III Standardized"), and an advanced approach ("Basel III Advanced"). For each of the risk-based capital ratios, the capital adequacy of the Firm and JPMorgan Chase Bank, N.A. is evaluated against the lower of the Standardized or Advanced approaches compared to their respective regulatory capital ratio requirements.

The three components of regulatory capital under the Basel III rules are as illustrated below:



Under the risk-based capital and leverage-based guidelines of the Federal Reserve, JPMorgan Chase is required to maintain minimum ratios for CET1 capital, Tier 1 capital, Total capital, Tier 1 leverage and the SLR. Failure to meet these minimum requirements could cause the Federal Reserve to take action. JPMorgan Chase Bank, N.A. is also subject to these capital requirements established by its primary regulators. The following table presents the risk-based regulatory capital ratio requirements and well-capitalized ratios to which the Firm and JPMorgan Chase Bank, N.A. were subject as of December 31, 2023 and 2022.

	Standardize ratio requir	•	Advanced ratio requi	•	Well-capitalized ratios		
	BHC <sup>(a)(b)</sup>	IDI <sup>(c)</sup>	BHC <sup>(a)(b)</sup>	IDI <sup>(c)</sup>	BHC <sup>(d)</sup>	IDI <sup>(e)</sup>	
Risk-based ca	apital ratios						
CET1 capital	11.4 %	7.0 %	11.0 %	7.0 %	NA	6.5 %	
Tier 1 capital	12.9	8.5	12.5	8.5	6.0 %	8.0	
Total capital	14.9	10.5	14.5	10.5	10.0	10.0	

Note: The table above is as defined by the regulations issued by the Federal Reserve, OCC and FDIC and to which the Firm and JPMorgan Chase Bank, N.A. are subject.

- (a) Represents the regulatory capital ratio requirements applicable to the Firm. The CET1, Tier 1 and Total capital ratio requirements each include a respective minimum requirement plus a GSIB surcharge of 4.0% as calculated under Method 2; plus a 2.9% SCB for Basel III Standardized ratios and a fixed 2.5% capital conservation buffer for Basel III Advanced ratios. The countercyclical buffer is currently set to 0% by the federal banking agencies.
- (b) For the period ended December 31, 2022, the CET1, Tier 1, and Total capital ratio requirements under Basel III Standardized applicable to the Firm were 12.0%, 13.5% and 15.5%, respectively; the Basel III Advanced CET1, Tier 1, and Total capital ratio requirements applicable to the Firm were 10.5%, 12.0%, and 14.0%, respectively. SCB for Basel III Standardized ratio for 2022 was 4.0%.
- (c) Represents requirements for JPMorgan Chase Bank, N.A. The CET1, Tier 1 and Total capital ratio requirements include a fixed capital conservation buffer requirement of 2.5% that is applicable to JPMorgan Chase Bank, N.A. JPMorgan Chase Bank, N.A. is not subject to the GSIB surcharge.
- (d) Represents requirements for bank holding companies pursuant to regulations issued by the Federal Reserve.
- (e) Represents requirements for JPMorgan Chase Bank, N.A. pursuant to regulations issued under the FDIC Improvement Act.

The following table presents the leverage-based regulatory capital ratio requirements and well-capitalized ratios to which the Firm and JPMorgan Chase Bank, N.A. were subject as of December 31, 2023 and 2022.

	Capital requirem	ratio ents <sup>(a)</sup>	Well-capitalized ratios		
	BHC	IDI	BHC <sup>(b)</sup>	IDI	
Leverage-based capital ratios					
Tier 1 leverage	4.0 %	4.0 %	NA	5.0 %	
SLR	5.0	6.0	NA	6.0	

Note: The table above is as defined by the regulations issued by the Federal Reserve, OCC and FDIC and to which the Firm and JPMorgan Chase Bank, N.A. are subject.

- (a) Represents minimum SLR requirement of 3.0%, as well as supplementary leverage buffer requirements of 2.0% and 3.0% for BHC and JPMorgan Chase Bank, N.A., respectively.
- (b) The Federal Reserve's regulations do not establish well-capitalized thresholds for these measures for BHCs.

# Notes to consolidated financial statements

#### CECL Regulatory Capital Transition

Beginning January 1, 2022, the \$2.9 billion CECL capital benefit, provided by the Federal Reserve in response to the COVID-19 pandemic, is being phased out at 25% per year over a three-year period. As of December 31, 2023, the Firm's CET1 capital reflected the remaining \$1.4 billion benefit associated with the CECL capital transition provisions. Similarly, as of January 1, 2023, the Firm has phased out 50% of the other CECL capital transition provisions which impacted Tier 2 capital, adjusted average assets, total leverage exposure and RWA, as applicable.

The following tables present risk-based capital metrics under both the Basel III Standardized and Basel III Advanced approaches and leverage-based capital metrics for JPMorgan Chase and JPMorgan Chase Bank, N.A. As of December 31, 2023 and 2022, JPMorgan Chase and JPMorgan Chase Bank, N.A. were well-capitalized and met all capital requirements to which each was subject.

	Basel III Standardized				Basel III Advanced			
December 31, 2023	 JPMorgan		JPMorgan		JPMorgan		JPMorgan	
(in millions, except ratios)	Chase & Co.	Ch	iase Bank, N.A.		Chase & Co.		Ch	ase Bank, N.A.
Risk-based capital metrics: <sup>(a)</sup>								
CET1 capital	\$ 250,585	\$	262,030	\$	250,585		\$	262,030
Tier 1 capital	277,306		262,032		277,306			262,032
Total capital	308,497		281,308		295,417	(b)		268,392
Risk-weighted assets	1,671,995		1,621,789		1,669,156	(b)		1,526,952
CET1 capital ratio	15.0 %	6	16.2 %		15.0 %	5		17.2 %
Tier 1 capital ratio	16.6		16.2		16.6			17.2
Total capital ratio	18.5		17.3		17.7			17.6

	 Basel III S	rdized		Basel III Advanced			
December 31, 2022 (in millions, except ratios)	 JPMorgan Chase & Co.	Ch	JPMorgan ase Bank, N.A.	JPMorgan Chase & Co.		Ch	JPMorgan ase Bank, N.A.
Risk-based capital metrics: <sup>(a)</sup>							
CET1 capital	\$ 218,934	\$	269,668	\$	218,934	\$	269,668
Tier 1 capital	245,631		269,672		245,631		269,672
Total capital	277,769		288,433		264,583		275,255
Risk-weighted assets	1,653,538		1,597,072		1,609,773		1,475,602
CET1 capital ratio	13.2 %	6	16.9 %		13.6 %		18.3 %
Tier 1 capital ratio	14.9		16.9		15.3		18.3
Total capital ratio	16.8		18.1		16.4		18.7

(a) The capital metrics reflect the CECL capital transition provisions.

b) Includes the impacts of certain assets associated with First Republic to which the Standardized approach has been applied as permitted by the transition provisions in the U.S. capital rules.

	 December 31, 2023				December 31, 2022			
Three months ended (in millions, except ratios)	JPMorgan Chase & Co.	C	JPMorgan hase Bank, N.A.		JPMorgan Chase & Co.	C	JPMorgan hase Bank, N.A.	
Leverage-based capital metrics: <sup>(a)</sup>								
Adjusted average assets <sup>(b)</sup>	\$ 3,831,200	\$	3,337,842	\$	3,703,873	\$	3,249,912	
Tier 1 leverage ratio	7.2 9	6	7.9 %		6.6	%	8.3 %	
Total leverage exposure	\$ 4,540,465	\$	4,038,739	\$	4,367,092	\$	3,925,502	
SLR	6.1 %	6	6.5 %		5.6	%	6.9 %	

(a) The capital metrics reflect the CECL capital transition provisions.

(b) Adjusted average assets, for purposes of calculating the leverage ratios, includes quarterly average assets adjusted for on-balance sheet assets that are subject to deduction from Tier 1 capital, predominantly goodwill, inclusive of estimated equity method goodwill, and other intangible assets.

# Note 28 - Off-balance sheet lending-related financial instruments, guarantees, and other commitments

JPMorgan Chase provides lending-related financial instruments (e.g., commitments and guarantees) to address the financing needs of its customers and clients. The contractual amount of these financial instruments represents the maximum possible credit risk to the Firm should the customer or client draw upon the commitment or the Firm be required to fulfill its obligation under the guarantee, and should the customer or client subsequently fail to perform according to the terms of the contract. Most of these commitments and guarantees have historically been refinanced, extended, cancelled, or expired without being drawn or a default occurring. As a result, the total contractual amount of these instruments is not, in the Firm's view, representative of its expected future credit exposure or funding requirements.

To provide for expected credit losses in wholesale and certain consumer lending-related commitments, an allowance for credit losses on lending-related commitments is maintained. Refer to Note 13 for further information regarding the allowance for credit losses on lending-related commitments. The following table summarizes the contractual amounts and carrying values of off-balance sheet lending-related financial instruments, guarantees and other commitments at December 31, 2023 and 2022. The amounts in the table below for credit card and home equity lending-related commitments represent the total available credit for these products. The Firm has not experienced, and does not anticipate, that all available lines of credit for these products will be utilized at the same time. The Firm can reduce or cancel credit card lines of credit by providing the borrower notice or, in some cases as permitted by law, without notice. In addition, the Firm typically closes credit card lines when the borrower is 60 days or more past due. The Firm may reduce or close HELOCs when there are significant decreases in the value of the underlying property, or when there has been a demonstrable decline in the creditworthiness of the borrower.

Off-balance sheet lending-related				ual amount			Carry	ing value/	e <sup>(h)(i)</sup>	
			2023			2022	2023		2022	
By remaining maturity as of December 31, (in millions)	Expires in 1 year or less	Expires after 1 year through 3 years	Expires after 3 years through 5 years	Expires after 5 years	Total	Total				
Lending-related										
Consumer, excluding credit card:										
Residential Real Estate <sup>(a)</sup>	\$ 6,917	\$ 7,175	\$ 6,493	\$ 9,540	\$ 30,125	\$ 21,287	678	(j)	75	
Auto and other	12,247	159	-	2,872	15,278	12,231	148	(j)	-	
Total consumer, excluding credit card	19,164	7,334	6,493	12,412	45,403	33,518	826		75	
Credit card <sup>(b)</sup>	915,658	-	-	-	915,658	821,284	-		-	
Total consumer <sup>(c)</sup>	934,822	7,334	6,493	12,412	961,061	854,802	826		75	
Wholesale:										
Other unfunded commitments to extend credit <sup>(d)</sup>	125,478	175,190	179,046	23,812	503,526	440,407	2,797	(j)(k)	2,328	(k)
Standby letters of credit and other financial guarantees <sup>(d)</sup>	13,775	10,478	3,628	991	28,872	27,439	479		408	
Other letters of credit <sup>(d)</sup>	4,084	222	82	-	4,388	4,134	37		6	
Total wholesale <sup>(c)</sup>	143,337	185,890	182,756	24,803	536,786	471,980	3,313		2,742	
Total lending-related	\$1,078,159	\$ 193,224	\$ 189,249	\$ 37,215	\$1,497,847	\$1,326,782	\$4,139	\$	2,817	
Other guarantees and commitments										
Securities lending indemnification agreements and guarantees <sup>(e)</sup>	\$ 283,664	\$ –	\$ –	\$ -	\$ 283,664	\$ 283,386	\$ -	\$	_	
Derivatives qualifying as guarantees	1,693	364	11,657	40,848	54,562	59,180	89		649	
Unsettled resale and securities borrowed agreements	94,920	186	_	_	95,106	116,975	_		(2)	
Unsettled repurchase and securities loaned agreements	60,170	554	_	_	60,724	66,407	_		(7)	
Loan sale and securitization-related indemnifications:										
Mortgage repurchase liability	NA	NA	NA	NA	NA	NA	76		76	
Loans sold with recourse	NA	NA	NA	NA	803	820	24		28	
Exchange & clearing house guarantees and commitments <sup>(f)</sup>	265,887	_	_	_	265,887	191,068	_		_	
Other guarantees and commitments <sup>(g)</sup>	9,216	1,516	314	4,028	15,074	8,634	38		53	

(a) Includes certain commitments to purchase loans from correspondents.

(b) Also includes commercial card lending-related commitments primarily in CB and CIB.

(c) Predominantly all consumer and wholesale lending-related commitments are in the U.S.

(d) As of December 31, 2023 and 2022, reflected the contractual amount net of risk participations totaling \$88 million and \$71 million, respectively, for other unfunded commitments to extend credit; \$8.2 billion at both periods for standby letters of credit and other financial guarantees; and \$589 million and \$512 million, respectively, for other letters of credit. In regulatory filings with the Federal Reserve these commitments are shown gross of risk participations.

(e) As of December 31, 2023 and 2022, collateral held by the Firm in support of securities lending indemnification agreements was \$300.3 billion and \$298.5 billion, respectively. Securities lending collateral primarily consists of cash, G7 government securities, and securities issued by U.S. GSEs and government agencies.

(f) As of December 31, 2023 and 2022, includes guarantees to the Fixed Income Clearing Corporation under the sponsored member repo program and commitments and guarantees associated with the Firm's membership in certain clearing houses.

(g) As of December 31, 2023 and 2022, primarily includes unfunded commitments related to certain tax-oriented equity investments, other equity investment commitments. and unfunded commitments to purchase secondary market loans.

(h) For lending-related products, the carrying value includes the allowance for lending-related commitments and the guarantee liability; for derivative-related products, and lending-related commitments for which the fair value option was elected, the carrying value represents the fair value.

(i) For lending-related commitments, the carrying value also includes fees and any purchase discounts or premiums that are deferred and recognized in accounts payable and other liabilities on the Consolidated balance sheets. Deferred amounts for revolving commitments and commitments not expected to fund, are amortized to lending- and deposit-related fees on a straight line basis over the commitment period. For all other commitments the deferred amounts remain deferred until the commitment funds or is sold.

(j) As of December 31, 2023, includes fair value adjustments associated with First Republic for residential real estate lending-related commitments totaling \$630 million, for auto and other lending-related commitments totaling \$148 million and for other unfunded commitments to extend credit totaling \$1.1 billion. Refer to Note 34 for additional information.

(k) As of December 31, 2022, included net markdowns on held-for-sale positions related to unfunded commitments in the bridge financing portfolio.

#### Other unfunded commitments to extend credit

Other unfunded commitments to extend credit generally consist of commitments for working capital and general corporate purposes, extensions of credit to support commercial paper facilities and bond financings in the event that those obligations cannot be remarketed to new investors, as well as committed liquidity facilities to clearing organizations. The Firm also issues commitments under multipurpose facilities which could be drawn upon in several forms, including the issuance of a standby letter of credit.

#### Guarantees

U.S. GAAP requires that a guarantor recognize, at the inception of a guarantee, a liability in an amount equal to the fair value of the obligation undertaken in issuing the guarantee. U.S. GAAP defines a guarantee as a contract that contingently requires the guarantor to pay the guaranteed party based upon: (a) changes in an underlying asset, liability or equity security of the guaranteed party; or (b) a third party's failure to perform under a specified agreement. The Firm considers the following off-balance sheet arrangements to be guarantees under U.S. GAAP: standby letters of credit and other financial guarantees, securities lending indemnifications, certain indemnification agreements, certain derivative contracts and the guarantees under the sponsored member repo program.

As required by U.S. GAAP, the Firm initially records guarantees at the inception date fair value of the noncontingent obligation assumed (e.g., the amount of consideration received or the net present value of the premium receivable). For these obligations, the Firm records this fair value amount in other liabilities with an offsetting entry recorded in cash (for premiums received), or other assets (for premiums receivable). Any premium receivable recorded in other assets is reduced as cash is received under the contract, and the fair value of the liability recorded at inception is amortized into income as lending and deposit-related fees over the life of the guarantee contract. The lending-related contingent obligation is recognized based on expected credit losses in addition to, and separate from, any non-contingent obligation.

Non-lending-related contingent obligations are recognized when the liability becomes probable and reasonably estimable. These obligations are not recognized if the estimated amount is less than the carrying amount of any non-contingent liability recognized at inception (adjusted for any amortization). Examples of non-lending-related contingent obligations include indemnifications provided in sales agreements, where a portion of the sale proceeds is allocated to the guarantee, which adjusts the gain or loss that would otherwise result from the transaction. For these indemnifications, the initial liability is amortized to income as the Firm's risk is reduced (i.e., over time or when the indemnification expires).

The contractual amount and carrying value of guarantees and indemnifications are included in the table on page 292.

For additional information on the guarantees, see below.

Standby letters of credit and other financial guarantees Standby letters of credit and other financial guarantees are conditional lending commitments issued by the Firm to guarantee the performance of a client or customer to a third party under certain arrangements, such as commercial paper facilities, bond financings, acquisition financings, trade financings and similar transactions.

The following table summarizes the contractual amount and carrying value of standby letters of credit and other financial guarantees and other letters of credit arrangements as of December 31, 2023 and 2022.

		2023			2022				
December 31, (in millions)	Standby letters of credit and Other letters of credit and Other letters of credit		Standby other fir	Other letters of credit					
Investment-grade <sup>(a)</sup>	\$	19,694	\$	3,552	\$	19,205	\$	3,040	
Noninvestment-grade <sup>(a)</sup>		9,178		836		8,234		1,094	
Total contractual amount	\$	28,872	\$	4,388	\$	27,439	\$	4,134	
Allowance for lending-related commitments	\$	110	\$	37	\$	82	\$	6	
Guarantee liability		369		-		326		-	
Total carrying value	\$	479	\$	37	\$	408	\$	6	
Commitments with collateral	\$	16,861	\$	539	\$	15,296	\$	795	

#### Standby letters of credit, other financial guarantees and other letters of credit

(a) The ratings scale is based on the Firm's internal risk ratings. Refer to Note 12 for further information on internal risk ratings.

# Notes to consolidated financial statements

#### Securities lending indemnifications

Through the Firm's securities lending program, counterparties' securities, via custodial and non-custodial arrangements, may be lent to third parties. As part of this program, the Firm provides an indemnification in the lending agreements which protects the lender against the failure of the borrower to return the lent securities. To minimize its liability under these indemnification agreements, the Firm obtains cash or other highly liquid collateral with a market value exceeding 100% of the value of the securities on loan from the borrower. Collateral is marked to market daily to help assure that collateralization is adequate. Additional collateral is called from the borrower if a shortfall exists, or collateral may be released to the borrower in the event of overcollateralization. If a borrower defaults, the Firm would use the collateral held to purchase replacement securities in the market or to credit the lending client or counterparty with the cash equivalent thereof.

The cash collateral held by the Firm may be invested on behalf of the client in indemnified resale agreements, whereby the Firm indemnifies the client against the loss of principal invested. To minimize its liability under these agreements, the Firm obtains collateral with a market value exceeding 100% of the principal invested.

#### Derivatives qualifying as guarantees

The Firm transacts in certain derivative contracts that have the characteristics of a guarantee under U.S. GAAP. These contracts include written put options that require the Firm to purchase assets upon exercise by the option holder at a specified price by a specified date in the future. The Firm may enter into written put option contracts in order to meet client needs, or for other trading purposes. The terms of written put options are typically five years or less.

Derivatives deemed to be guarantees also includes stable value contracts, commonly referred to as "stable value products", that require the Firm to make a payment of the difference between the market value and the book value of a counterparty's reference portfolio of assets in the event that market value is less than book value and certain other conditions have been met. Stable value products are transacted in order to allow investors to realize investment returns with less volatility than an unprotected portfolio. These contracts are typically longer-term or may have no stated maturity, but allow the Firm to elect to terminate the contract under certain conditions.

The notional value of derivative guarantees generally represents the Firm's maximum exposure. However, exposure to certain stable value products is contractually limited to a substantially lower percentage of the notional amount.

The fair value of derivative guarantees reflects the probability, in the Firm's view, of whether the Firm will be required to perform under the contract. The Firm reduces exposures to these contracts by entering into offsetting transactions, or by entering into contracts that hedge the market risk related to the derivative guarantees. The following table summarizes the derivatives qualifying as guarantees as of December 31, 2023 and 2022.

(in millions)	De	cember 31, 2023	De	cember 31, 2022
Notional amounts				
Derivative guarantees	\$	54,562	\$	59,180
Stable value contracts with contractually limited exposure		32,488		31,820
Maximum exposure of stable value contracts with contractually limited exposure		1,652		2,063
Fair value				
Derivative payables		89		649

In addition to derivative contracts that meet the characteristics of a guarantee, the Firm is both a purchaser and seller of credit protection in the credit derivatives market. Refer to Note 5 for a further discussion of credit derivatives.

#### **Unsettled securities financing agreements**

In the normal course of business, the Firm enters into resale and securities borrowed agreements. At settlement, these commitments result in the Firm advancing cash to and receiving securities collateral from the counterparty. The Firm also enters into repurchase and securities loaned agreements. At settlement, these commitments result in the Firm receiving cash from and providing securities collateral to the counterparty. Such agreements settle at a future date. These agreements generally do not meet the definition of a derivative, and therefore, are not recorded on the Consolidated balance sheets until settlement date. These agreements predominantly have regular-way settlement terms. Refer to Note 11 for a further discussion of securities financing agreements.

# Loan sales- and securitization-related indemnifications

# Mortgage repurchase liability

In connection with the Firm's mortgage loan sale and securitization activities with U.S. GSEs the Firm has made representations and warranties that the loans sold meet certain requirements, and that may require the Firm to repurchase mortgage loans and/or indemnify the loan purchaser if such representations and warranties are breached by the Firm.

#### Private label securitizations

The liability related to repurchase demands associated with private label securitizations is separately evaluated by the Firm in establishing its litigation reserves.

Refer to Note 30 for additional information regarding litigation.

#### Loans sold with recourse

The Firm provides servicing for mortgages and certain commercial lending products on both a recourse and nonrecourse basis. In nonrecourse servicing, the principal credit risk to the Firm is the cost of temporary servicing advances of funds (i.e., normal servicing advances). In recourse servicing, the servicer agrees to share credit risk with the owner of the mortgage loans, such as Fannie Mae or Freddie Mac or a private investor, insurer or guarantor. Losses on recourse servicing predominantly occur when foreclosure sales proceeds of the property underlying a defaulted loan are less than the sum of the outstanding principal balance, plus accrued interest on the loan and the cost of holding and disposing of the underlying property. The Firm's securitizations are predominantly nonrecourse, thereby effectively transferring the risk of future credit losses to the purchaser of the mortgage-backed securities issued by the trust. The unpaid principal balance of loans sold with recourse as well as the carrying value of the related liability that the Firm has recorded in accounts payable and other liabilities on the Consolidated balance sheets, which is representative of the Firm's view of the likelihood it will have to perform under its recourse obligations, are disclosed in the table on page 292.

#### Other off-balance sheet arrangements

Indemnification agreements - general

In connection with issuing securities to investors outside the U.S., the Firm may agree to pay additional amounts to the holders of the securities in the event that, due to a change in tax law, certain types of withholding taxes are imposed on payments on the securities. The terms of the securities may also give the Firm the right to redeem the securities if such additional amounts are payable. The Firm may also enter into indemnification clauses in connection with the licensing of software to clients ("software licensees") or when it sells a business or assets to a third party ("thirdparty purchasers"), pursuant to which it indemnifies software licensees for claims of liability or damages that may occur subsequent to the licensing of the software, or third-party purchasers for losses they may incur due to actions taken by the Firm prior to the sale of the business or assets. It is difficult to estimate the Firm's maximum exposure under these indemnification arrangements, since this would require an assessment of future changes in tax law and future claims that may be made against the Firm that have not yet occurred. However, based on historical experience, management expects the risk of loss to be remote.

#### Merchant charge-backs

Under the rules of payment networks, in its role as a merchant acquirer, the Firm's Merchant Services business in CIB Payments, retains a contingent liability for disputed processed credit and debit card transactions that result in a charge-back to the merchant. If a dispute is resolved in the cardholder's favor, the Firm will (through the cardholder's issuing bank) credit or refund the amount to the cardholder and will charge back the transaction to the merchant. If the Firm is unable to collect the amount from the merchant, the Firm will bear the loss for the amount credited or refunded to the cardholder. The Firm mitigates this risk by withholding future settlements, retaining cash reserve accounts or obtaining other collateral. In addition, the Firm recognizes a valuation allowance that covers the payment or performance risk related to charge-backs. For the years ended December 31, 2023, 2022 and 2021, the Firm processed an aggregate volume of \$2,411.0 billion, \$2,158.4 billion, and \$1,886.7 billion, respectively.

#### Clearing Services - Client Credit Risk

The Firm provides clearing services for clients by entering into securities purchases and sales and derivative contracts with CCPs, including ETDs such as futures and options, as well as OTC-cleared derivative contracts. As a clearing member, the Firm stands behind the performance of its clients, collects cash and securities collateral (margin) as well as any settlement amounts due from or to clients, and remits them to the relevant CCP or client in whole or part. There are two types of margin: variation margin is posted on a daily basis based on the value of clients' derivative contracts and initial margin is posted at inception of a derivative contract, generally on the basis of the potential changes in the variation margin requirement for the contract.

As a clearing member, the Firm is exposed to the risk of nonperformance by its clients, but is not liable to clients for the performance of the CCPs. Where possible, the Firm seeks to mitigate its risk to the client through the collection of appropriate amounts of margin at inception and throughout the life of the transactions. The Firm can also cease providing clearing services if clients do not adhere to their obligations under the clearing agreement. In the event of nonperformance by a client, the Firm would close out the client's positions and access available margin. The CCP would utilize any margin it holds to make itself whole, with any remaining shortfalls required to be paid by the Firm as a clearing member.

The Firm reflects its exposure to nonperformance risk of the client through the recognition of margin receivables from clients and margin payables to CCPs; the clients' underlying securities or derivative contracts are not reflected in the Firm's Consolidated Financial Statements.

It is difficult to estimate the Firm's maximum possible exposure through its role as a clearing member, as this would require an assessment of transactions that clients may execute in the future. However, based upon historical experience, and the credit risk mitigants available to the Firm, management believes it is unlikely that the Firm will have to make any material payments under these arrangements and the risk of loss is expected to be remote.

Refer to Note 5 for information on the derivatives that the Firm executes for its own account and records in its Consolidated Financial Statements.

# Notes to consolidated financial statements

#### Exchange & Clearing House Memberships

The Firm is a member of several securities and derivative exchanges and clearing houses, both in the U.S. and other countries, and it provides clearing services to its clients. Membership in some of these organizations requires the Firm to pay a pro rata share of the losses incurred by the organization as a result of the default of another member. Such obligations vary with different organizations. These obligations may be limited to the amount (or a multiple of the amount) of the Firm's contribution to the guarantee fund maintained by a clearing house or exchange as part of the resources available to cover any losses in the event of a member default. Alternatively, these obligations may also include a pro rata share of the residual losses after applying the guarantee fund. Additionally, certain clearing houses require the Firm as a member to pay a pro rata share of losses that may result from the clearing house's investment of guarantee fund contributions and initial margin, unrelated to and independent of the default of another member. Generally a payment would only be required should such losses exceed the resources of the clearing house or exchange that are contractually required to absorb the losses in the first instance. In certain cases, it is difficult to estimate the Firm's maximum possible exposure under these membership agreements, since this would require an assessment of future claims that may be made against the Firm that have not yet occurred. However, based on historical experience, management expects the risk of loss to the Firm to be remote. Where the Firm's maximum possible exposure can be estimated, the amount is disclosed in the table on page 292, in the Exchange & clearing house guarantees and commitments line.

#### Sponsored member repo program

The Firm acts as a sponsoring member to clear eligible overnight and term resale and repurchase agreements through the Government Securities Division of the Fixed Income Clearing Corporation ("FICC") on behalf of clients that become sponsored members under the FICC's rules. The Firm also guarantees to the FICC the prompt and full payment and performance of its sponsored member clients' respective obligations under the FICC's rules. The Firm minimizes its liability under these guarantees by obtaining a security interest in the cash or high-quality securities collateral that the clients place with the clearing house; therefore, the Firm expects the risk of loss to be remote. The Firm's maximum possible exposure, without taking into consideration the associated collateral, is included in the Exchange & clearing house guarantees and commitments line on page 292. Refer to Note 11 for additional information on credit risk mitigation practices on resale agreements and the types of collateral pledged under repurchase agreements.

#### Guarantees of subsidiaries

In the normal course of business, the Parent Company may provide counterparties with guarantees of certain of the trading and other obligations of its subsidiaries on a contract-by-contract basis, as negotiated with the Firm's counterparties. The obligations of the subsidiaries are included on the Firm's Consolidated balance sheets or are reflected as off-balance sheet commitments; therefore, the Parent Company has not recognized a separate liability for these guarantees. The Firm believes that the occurrence of any event that would trigger payments by the Parent Company under these guarantees is remote.

The Parent Company has guaranteed certain long-term debt and structured notes of its subsidiaries, including JPMorgan Chase Financial Company LLC ("JPMFC"), a 100%-owned finance subsidiary. All securities issued by JPMFC are fully and unconditionally guaranteed by the Parent Company and no other subsidiary of the parent company guarantees these securities. These guarantees, which rank pari passu with the Firm's unsecured and unsubordinated indebtedness, are not included in the table on page 292 of this Note. Refer to Note 20 for additional information.

# Note 29 - Pledged assets and collateral

#### **Pledged assets**

The Firm pledges financial assets that it owns to maintain potential borrowing capacity at discount windows with Federal Reserve banks, various other central banks and FHLBs. Additionally, the Firm pledges assets for other purposes, including to collateralize repurchase and other securities financing agreements, to cover short sales and to collateralize derivative contracts and deposits. Certain of these pledged assets may be sold or repledged or otherwise used by the secured parties and are parenthetically identified on the Consolidated balance sheets as assets pledged.

The following table presents the Firm's pledged assets.

December 31, (in billions)	2023	2022
Assets that may be sold or repledged or otherwise used by secured parties	\$ 145.0	\$ 110.8
Assets that may not be sold or repledged or otherwise used by secured parties <sup>(a)</sup>	244.2	114.8
Assets pledged at Federal Reserve banks and FHLBs	675.6	567.6
Total pledged assets	\$ 1,064.8	\$ 793.2

(a) As of December 31, 2023, included \$88.4 billion of assets pledged to the FDIC associated with the First Republic acquisition. Refer to Note 34 for additional information.

Total pledged assets do not include assets of consolidated VIEs; these assets are used to settle the liabilities of those entities. Refer to Note 14 for additional information on assets and liabilities of consolidated VIEs. Refer to Note 11 for additional information on the Firm's securities financing activities. Refer to Note 20 for additional information on the Firm's long-term debt. The significant components of the Firm's pledged assets were as follows.

December 31, (in billions)	2023	2022
Investment securities	\$ 108.6	\$ 104.4
Loans	681.7	485.9
Trading assets and other	274.5	202.9
Total pledged assets	\$1,064.8	\$ 793.2

#### Collateral

The Firm accepts financial assets as collateral that it is permitted to sell or repledge, deliver or otherwise use. This collateral is generally obtained under resale and other securities financing agreements, prime brokerage-related held-for-investment customer receivables and derivative contracts. Collateral is generally used under repurchase and other securities financing agreements, to cover short sales, and to collateralize derivative contracts and deposits.

The following table presents the fair value of collateral accepted.

December 31, (in billions)	2023	2022
Collateral permitted to be sold or repledged, delivered, or otherwise used	\$ 1,303.9	\$ 1,346.9
Collateral sold, repledged, delivered or otherwise used	982.8	1,019.4

# Notes to consolidated financial statements

# Note 30 - Litigation

#### Contingencies

As of December 31, 2023, the Firm and its subsidiaries and affiliates are defendants or respondents in numerous evolving legal proceedings, including private proceedings, public proceedings, government investigations, regulatory enforcement matters, and the matters described below. The litigations range from individual actions involving a single plaintiff to class action lawsuits with potentially millions of class members. Investigations and regulatory enforcement matters involve both formal and informal proceedings, by both governmental agencies and self-regulatory organizations. These legal proceedings are at varying stages of adjudication, arbitration or investigation, and involve each of the Firm's lines of business and several geographies and a wide variety of claims (including common law tort and contract claims and statutory antitrust, securities and consumer protection claims), some of which present novel legal theories.

The Firm believes the estimate of the aggregate range of reasonably possible losses, in excess of reserves established, for its legal proceedings is from \$0 to approximately \$1.3 billion at December 31, 2023. This estimated aggregate range of reasonably possible losses was based upon information available as of that date for those proceedings in which the Firm believes that an estimate of reasonably possible loss can be made. For certain matters, the Firm does not believe that such an estimate can be made, as of that date. The Firm's estimate of the aggregate range of reasonably possible losses involves significant judgment, given:

- the number, variety and varying stages of the proceedings, including the fact that many are in preliminary stages,
- the existence in many such proceedings of multiple defendants, including the Firm, whose share of liability (if any) has yet to be determined,
- the numerous yet-unresolved issues in many of the proceedings, including issues regarding class certification and the scope of many of the claims, and
- the uncertainty of the various potential outcomes of such proceedings, including where the Firm has made assumptions concerning future rulings by the court or other adjudicator, or about the behavior or incentives of adverse parties or regulatory authorities, and those assumptions prove to be incorrect.

In addition, the outcome of a particular proceeding may be a result which the Firm did not take into account in its estimate because the Firm had deemed the likelihood of that outcome to be remote. Accordingly, the Firm's estimate of the aggregate range of reasonably possible losses will change from time to time, and actual losses may vary significantly. Set forth below are descriptions of the Firm's material legal proceedings.

1MDB Litigation. J.P. Morgan (Suisse) SA was named as a defendant in a civil litigation filed in May 2021 in Malaysia by 1Malaysia Development Berhad ("1MDB"), a Malaysian state-owned and controlled investment fund. The claim alleges "dishonest assistance" against J.P. Morgan (Suisse) SA in relation to payments of \$300 million and \$500 million, from 2009 and 2010, respectively, received from 1MDB and paid into an account at J.P. Morgan (Suisse) SA held by 1MDB PetroSaudi Limited, a joint venture company between 1MDB and PetroSaudi Holdings (Cayman) Limited. The Firm is challenging the validity of service and the Malaysian Court's jurisdiction to hear the claim. In August 2023 the Court denied an application by 1MDB to discontinue its claim with permission to re-file a new claim in the future. An appeals court is scheduled in August 2024 to hear separate appeals filed by 1MDB and the Firm against that August 2023 decision. In its appeal, the Firm seeks to prevent any claim from continuing.

In addition, in November 2023, the Federal Office of the Attorney General (OAG) in Switzerland notified J.P. Morgan (Suisse) SA that it is conducting an investigation into possible criminal liability in connection with transactions arising from J.P. Morgan (Suisse) SA's relationship with the 1MDB PetroSaudi joint venture and its related persons for the period September 2009 through August 2015. The OAG investigation is ongoing.

Amrapali. India's Enforcement Directorate ("ED") is investigating J.P. Morgan India Private Limited in connection with investments made in 2010 and 2012 by two offshore funds formerly managed by JPMorgan Chase entities into residential housing projects developed by the Amrapali Group ("Amrapali") relating to delays in delivering or failure to deliver residential units. In August 2021, the ED issued an order fining J.P. Morgan India Private Limited approximately \$31.5 million, and the Firm is appealing that order. Relatedly, in July 2019, the Supreme Court of India issued an order making preliminary findings that Amrapali and other parties, including unspecified JPMorgan Chase entities and the offshore funds that had invested in the projects, violated certain criminal currency control and money laundering provisions, and ordered the ED to conduct a further inquiry. The Firm is responding to and cooperating with the inquiry.

Foreign Exchange Investigations and Litigation. The Firm previously reported settlements with certain government authorities relating to its foreign exchange ("FX") sales and trading activities and controls related to those activities. Among those resolutions, in May 2015, the Firm pleaded guilty to a single violation of federal antitrust law. The Department of Labor ("DOL") granted the Firm exemptions that permit the Firm and its affiliates to continue to rely on the Qualified Professional Asset Manager exemption under the Employee Retirement Income Security Act ("ERISA") through the ten-year disqualification period following the antitrust plea. The only remaining FX-related governmental inquiry is a South Africa Competition Commission matter which is currently pending before the South Africa Competition Tribunal.

With respect to civil litigation matters, in a putative class action filed against the Firm and other foreign exchange dealers on behalf of certain parties who purchased foreign currencies at allegedly inflated rates, the District Court denied certification of a class and granted summary judgment against the named plaintiffs in March 2023. An appeal by those plaintiffs of the District Court's decision is pending. In addition, some FX-related individual and putative class actions based on similar alleged underlying conduct have been filed outside the U.S., including in the U.K., Israel, the Netherlands, Brazil and Australia. An agreement to resolve one of the U.K. actions was reached in December 2022. In July 2023, the U.K. Court of Appeal overturned the Competition Appeal Tribunal's earlier denial of a request for class certification on an opt-out basis. In Israel, a settlement in principle has been reached on the putative class action, which remains subject to court approval.

*Government Inquiries Related to the Zelle Network.* The Firm is responding to inquiries from civil government authorities regarding the handling of disputes related to transfers of funds through the Zelle Network. The Firm is cooperating with these inquiries and responding to requests for information.

Interchange Litigation. Groups of merchants and retail associations filed a series of class action complaints alleging that Visa and Mastercard, as well as certain banks, conspired to set the price of credit and debit card interchange fees and enacted related rules in violation of antitrust laws.

In September 2018, the parties settled the class action seeking monetary relief, with the defendants collectively contributing approximately \$6.2 billion. The settlement has been approved by the District Court and affirmed on appeal. Based on the percentage of merchants that opted out of the settlement, \$700 million has been returned to the defendants from the settlement escrow. A separate class action seeking injunctive relief continues, and in September 2021, the District Court granted plaintiffs' motion for class certification in part, and denied the motion in part.

Of the merchants who opted out of the damages class settlement, certain merchants filed individual actions raising similar allegations against Visa and Mastercard, as well as against the Firm and other banks. While some of those actions remain pending, the defendants have reached settlements with the merchants who opted out representing approximately 70% of the combined Mastercard-branded and Visa-branded payment card sales volume.

*Jeffrey Epstein Litigation.* JPMorgan Chase Bank, N.A. was named as a defendant in lawsuits filed in the United States

District Court for the Southern District of New York alleging that JPMorgan Chase Bank, N.A. knowingly facilitated Jeffrey Epstein's sex trafficking and other unlawful conduct by providing banking services to Epstein until 2013. In June 2023, the Court granted preliminary approval of a settlement between the victim class and JPMorgan Chase Bank, N.A., pursuant to which JPMorgan Chase Bank, N.A. paid \$290 million to a fund for Epstein survivors. In November 2023, the Court granted final approval of the settlement, rejecting objections, including those of certain state Attorneys General, regarding the victims' releases.

LIBOR and Other Benchmark Rate Investigations and Litigation. JPMorgan Chase has responded to inquiries from various governmental agencies and entities around the world relating primarily to the British Bankers Association's ("BBA") London Interbank Offered Rate ("LIBOR") for various currencies and the European Banking Federation's Euro Interbank Offered Rate ("EURIBOR"). The Swiss Competition Commission's investigation relating to EURIBOR, to which the Firm and one other bank remain subject, continues. The Firm appealed a December 2016 decision by the European Commission against the Firm and other banks finding an infringement of European antitrust rules relating to EURIBOR. In December 2023, the European General Court annulled the fine imposed by the European Commission, but exercised its discretion to re-impose a fine in an identical amount. The Firm is considering its options.

In addition, the Firm has been named as a defendant along with other banks in various individual and putative class actions related to benchmark rates, including U.S. dollar LIBOR. In actions related to U.S. dollar LIBOR during the period that it was administered by the BBA, the Firm has obtained dismissal of certain actions and resolved certain other actions, and others are in various stages of litigation. The United States District Court for the Southern District of New York has granted class certification of antitrust claims related to bonds and interest rate swaps sold directly by the defendants, including the Firm. In addition, a lawsuit filed by a group of individual plaintiffs asserting antitrust claims, alleging that the Firm and other defendants were engaged in an unlawful agreement to set U.S. dollar LIBOR and conspired to monopolize the market for LIBOR-based consumer loans and credit cards was dismissed in October 2023. Plaintiff filed an appeal of the dismissal to the United States Court of Appeals for the Ninth Circuit in November 2023. The Firm has resolved all non-U.S. dollar LIBOR actions.

*Russian Litigation.* The Firm is obligated to comply with international sanctions laws, which mandate the freezing or restriction of certain assets. These laws apply when assets associated with individuals, companies, products or services are within the scope of the sanctions. The Firm has faced actual and threatened litigation in Russia seeking payments on transactions that the Firm cannot make, and is contractually excused from paying, under relevant sanctions laws, with judgment entered against the Firm in one claim in February 2024. The Russian court may

# Notes to consolidated financial statements

disregard the parties' contractual agreement on forum selection, and may not recognize foreign sanctions laws as a basis for not making payment. The Firm holds assets in Russia, which could be seized if the claims are granted and enforced.

SEC Inquiries. The Firm is responding to requests from the SEC regarding aspects of certain advisory programs within J.P. Morgan Securities LLC, including aggregation of accounts for billing, discounting advisory fees, and selecting portfolio managers. Separately, the Firm is responding to requests from the SEC in connection with the timing of the Firm's liquidation of shares distributed in-kind to certain investment vehicles that invest in third-party managed private funds. The Firm is cooperating with the SEC in regard to both inquires.

Securities Lending Antitrust Litigation. JPMorgan Chase Bank, N.A., J.P. Morgan Securities LLC, J.P. Morgan Prime, Inc., and J.P. Morgan Strategic Securities Lending Corp. are named as defendants in a putative class action filed in the United States District Court for the Southern District of New York. The complaint asserts violations of federal antitrust law and New York State common law in connection with an alleged conspiracy to prevent the emergence of anonymous exchange trading for securities lending transactions. The settlement of this action by the parties has been preliminarily approved, and is subject to final court approval.

Shareholder Litigation. Several shareholder putative class actions, as well as shareholder derivative actions purporting to act on behalf of the Firm, have been filed against the Firm, its Board of Directors and certain of its current and former officers.

Certain of these shareholder suits relate to historical trading practices by former employees in the precious metals and U.S. treasuries markets and related conduct which were the subject of the Firm's resolutions with the DOJ, CFTC and SEC in September 2020, and fiduciary activities that were separately the subject of a resolution between JPMorgan Chase Bank, N.A. and the OCC in November 2020. One of these shareholder derivative suits was filed in the Supreme Court of the State of New York in May 2022, asserting breach of fiduciary duty and unjust enrichment claims relating to the historical trading practices and related conduct and fiduciary activities which were the subject of the resolutions described above. In December 2022, the court granted defendants' motion to dismiss this action in full, and in July 2023, the plaintiff filed an appeal, which remains pending. A second shareholder derivative action was filed in the United States District Court for the Eastern District of New York in December 2022 relating to the historical trading practices and related conduct, which asserts breach of fiduciary duty and contribution claims and alleges that the shareholder is excused from making a demand to commence litigation because such a demand would have been futile. Defendants have moved to dismiss the complaint. In addition, a consolidated putative class action is pending in the United

States District Court for the Eastern District of New York on behalf of shareholders who acquired shares of JPMorgan Chase common stock during the putative class period, alleging that certain SEC filings of the Firm were materially false or misleading because they did not disclose certain information relating to the historical trading practices and conduct. In December 2023, the court granted Defendants' motion to dismiss the amended complaint.

A shareholder derivative suit was filed in May 2023 in the United States District Court for the Southern District of New York against various officers and directors of the Firm asserting breaches of fiduciary duty and unjust enrichment based upon allegations that the defendants caused the Firm to retain Jeffrey Epstein as a client of the bank after defendants knew, or should have known, that Epstein was using the Firm's financial services to facilitate his alleged sex trafficking activities. In December 2023, the Court dismissed the derivative action.

A separate shareholder derivative suit was filed in March 2022 in the United States District Court for the Eastern District of New York asserting breaches of fiduciary duty and violations of federal securities laws based on the alleged failure of the Board of Directors to exercise adequate oversight over the Firm's compliance with records preservation requirements which were the subject of resolutions between certain of the Firm's subsidiaries and the SEC and the CFTC. Defendants' motion to dismiss the amended complaint is pending.

Trading Venues Investigations. The Firm has been responding to government inquiries regarding its processes to inventory trading venues and confirm the completeness of certain data fed to trade surveillance platforms. The Firm self-identified that certain trading and order data through the CIB was not feeding into its trade surveillance platforms. The Firm has completed enhancements to the CIB's venue inventory and data completeness controls, and other remediation is underway. The Firm has also performed a review of the data not originally surveilled, which is nearly complete, and has not identified any employee misconduct, harm to clients or the market. While the identified gaps represent a fraction of the overall activity across the CIB, the data gap on one venue, which largely consisted of sponsored client access activity, was significant. The Firm is dedicated to maintaining rigorous controls and continuously enhancing the reliability of its trade infrastructure. The Firm expects to enter into resolutions with two U.S. regulators that will require the Firm to, among other things, complete its remediation, engage an independent consultant, and pay aggregate civil penalties of approximately \$350 million. The Firm is also in advanced negotiations with a third U.S. regulator, but there is no assurance that such discussions will result in a resolution. The Firm does not expect any disruption of service to clients as a result of these resolutions.

\* \* \*

In addition to the various legal proceedings discussed above, JPMorgan Chase and its subsidiaries are named as defendants or are otherwise involved in a substantial number of other legal proceedings. The Firm believes it has meritorious defenses to the claims asserted against it in its currently outstanding legal proceedings and it intends to defend itself vigorously. Additional legal proceedings may be initiated from time to time in the future.

The Firm has established reserves for several hundred of its currently outstanding legal proceedings. In accordance with the provisions of U.S. GAAP for contingencies, the Firm accrues for a litigation-related liability when it is probable that such a liability has been incurred and the amount of the loss can be reasonably estimated. The Firm evaluates its outstanding legal proceedings each quarter to assess its litigation reserves, and makes adjustments in such reserves, upward or downward, as appropriate, based on management's best judgment after consultation with counsel. The Firm's legal expense was \$1.4 billion, \$266 million and \$426 million for the years ended December 31, 2023, 2022 and 2021, respectively. There is no assurance that the Firm's litigation reserves will not need to be adjusted in the future.

In view of the inherent difficulty of predicting the outcome of legal proceedings, particularly where the claimants seek very large or indeterminate damages, or where the matters present novel legal theories, involve a large number of parties or are in early stages of discovery, the Firm cannot state with confidence what will be the eventual outcomes of the currently pending matters, the timing of their ultimate resolution or the eventual losses, fines, penalties or consequences related to those matters. JPMorgan Chase believes, based upon its current knowledge and after consultation with counsel, consideration of the material legal proceedings described above and after taking into account its current litigation reserves and its estimated aggregate range of possible losses, that the other legal proceedings currently pending against it should not have a material adverse effect on the Firm's consolidated financial condition. The Firm notes, however, that in light of the uncertainties involved in such proceedings, there is no assurance that the ultimate resolution of these matters will not significantly exceed the reserves it has currently accrued or that a matter will not have material reputational consequences. As a result, the outcome of a particular matter may be material to JPMorgan Chase's operating results for a particular period, depending on, among other factors, the size of the loss or liability imposed and the level of JPMorgan Chase's income for that period.

# Note 31 - International operations

The following table presents income statement and balance sheet-related information for JPMorgan Chase by major international geographic area. The Firm defines international activities for purposes of this footnote presentation as business transactions that involve clients residing outside of the U.S., and the information presented below is based predominantly on the domicile of the client, the location from which the client relationship is managed, booking location or the location of the trading desk. However, many of the Firm's U.S. operations serve international businesses. As the Firm's operations are highly integrated, estimates and subjective assumptions have been made to apportion revenue and expense between U.S. and international operations. These estimates and assumptions are consistent with the allocations used for the Firm's segment reporting as set forth in Note 32.

The Firm's long-lived assets for the periods presented are not considered by management to be significant in relation to total assets. The majority of the Firm's long-lived assets are located in the U.S.

As of or for the year ended December 31, (in millions)	R	evenue <sup>(c)</sup>	E	xpense <sup>(d)</sup>	in	ome before come tax expense	N	et income	1	Total assets
2023										
Europe/Middle East/Africa	\$	20,974	\$	11,947	\$	9,027	\$	6,402	\$	529,335 <sup>(e)</sup>
Asia-Pacific		10,605		6,550		4,055		2,709		251,588
Latin America/Caribbean		3,294		1,971		1,323		994		83,003
Total international		34,873		20,468		14,405		10,105		863,926
North America <sup>(a)(b)</sup>		123,231		76,024		47,207		39,447		3,011,467
Total	\$	158,104	\$	96,492	\$	61,612	\$	49,552	\$	3,875,393
2022										
Europe/Middle East/Africa	\$	18,765	\$	11,754	\$	7,011	\$	5,158	\$	558,430 <sup>(e)</sup>
Asia-Pacific		10,025		6,763		3,262		2,119		281,479
Latin America/Caribbean		3,178		1,697		1,481		1,156		78,673
Total international		31,968		20,214		11,754		8,433		918,582
North America <sup>(a)</sup>		96,727		62,315		34,412		29,243		2,747,161
Total	\$	128,695	\$	82,529	\$	46,166	\$	37,676	\$	3,665,743
2021										
Europe/Middle East/Africa	\$	16,561	\$	10,833	\$	5,728	\$	4,202	\$	517,904 <sup>(e)</sup>
Asia-Pacific		9,654		6,372		3,282		2,300		277,897
Latin America/Caribbean		2,756		1,589		1,167		878		65,040
Total international		28,971		18,794		10,177		7,380		860,841
North America <sup>(a)</sup>		92,678		43,293		49,385		40,954		2,882,726
Total	\$	121,649	\$	62,087	\$	59,562	\$	48,334	\$	3,743,567

(a) Substantially reflects the U.S.

(b) Includes the impact of First Republic. Refer to Note 34 for additional information.

(c) Revenue is composed of net interest income and noninterest revenue.

(d) Expense is composed of noninterest expense and the provision for credit losses.

(e) Total assets for the U.K. were approximately \$352 billion, \$357 billion and \$365 billion at December 31, 2023, 2022 and 2021, respectively.

## Note 32 - Business segments

The Firm is managed on an LOB basis. There are four major reportable business segments – Consumer & Community Banking, Corporate & Investment Bank, Commercial Banking and Asset & Wealth Management. In addition, there is a Corporate segment. The business segments are determined based on the products and services provided, or the type of customer served, and they reflect the manner in which financial information is evaluated by the Firm's Operating Committee. Segment results are presented on a managed basis. Refer to Segment results of this footnote for a further discussion of JPMorgan Chase's business segments.

The following is a description of each of the Firm's business segments, and the products and services they provide to their respective client bases.

#### **Consumer & Community Banking**

Consumer & Community Banking offers products and services to consumers and small businesses through bank branches, ATMs, digital (including mobile and online) and telephone banking. CCB is organized into Banking & Wealth Management (including Consumer Banking, J.P. Morgan Wealth Management and Business Banking), Home Lending (including Home Lending Production, Home Lending Servicing and Real Estate Portfolios) and Card Services & Auto. Banking & Wealth Management offers deposit, investment and lending products, cash management, payments and services. Home Lending includes mortgage origination and servicing activities, as well as portfolios consisting of residential mortgages and home equity loans. Card Services issues credit cards and offers travel services. Auto originates and services auto loans and leases.

#### **Corporate & Investment Bank**

The Corporate & Investment Bank, which consists of Banking and Markets & Securities Services, offers a broad suite of investment banking, market-making, prime brokerage, lending, and treasury and securities products and services to a global client base of corporations, investors, financial institutions, merchants, government and municipal entities. Banking offers a full range of investment banking products and services in all major capital markets, including advising on corporate strategy and structure, capital-raising in equity and debt markets, as well as loan origination and syndication. Banking also includes Payments, which provides services, that enable clients to manage payments globally across liquidity and account solutions, commerce solutions, clearing, trade and working capital. Markets & Securities Services includes Markets, a global market-maker across products, including cash and derivative instruments, which also offers sophisticated risk management solutions, prime brokerage, clearing and research. Markets & Securities Services also includes

Securities Services, a leading global custodian which provides custody, fund accounting and administration, and securities lending products principally for asset managers, insurance companies and public and private investment funds.

## **Commercial Banking**

Commercial Banking provides comprehensive financial solutions, including lending, payments, investment banking and asset management products across three primary client segments: Middle Market Banking, Corporate Client Banking and Commercial Real Estate Banking. Other includes amounts not aligned with a primary client segment.

Middle Market Banking covers small and midsized companies, local governments and nonprofit clients.

Corporate Client Banking covers large corporations.

Commercial Real Estate Banking covers investors, developers, and owners of multifamily, office, retail, industrial and affordable housing properties.

#### Asset & Wealth Management

Asset & Wealth Management, with client assets of \$5.0 trillion, is a global leader in investment and wealth management.

Asset Management

Offers multi-asset investment management solutions across equities, fixed income, alternatives and money market funds to institutional and retail investors providing for a broad range of clients' investment needs.

#### Global Private Bank

Provides retirement products and services, brokerage, custody, estate planning, lending, deposits and investment management to high net worth clients.

The majority of AWM's client assets are in actively managed portfolios.

#### Corporate

The Corporate segment consists of Treasury and Chief Investment Office ("CIO") and Other Corporate. Treasury and CIO is predominantly responsible for measuring, monitoring, reporting and managing the Firm's liquidity, funding, capital, structural interest rate and foreign exchange risks.

Other Corporate includes staff functions and expense that is centrally managed as well as certain Firm initiatives and activities not solely aligned to a specific LOB. The major Other Corporate functions include Real Estate, Technology, Legal, Corporate Finance, Human Resources, Internal Audit, Risk Management, Compliance, Control Management, Corporate Responsibility and various Other Corporate groups.

# Notes to consolidated financial statements

#### Segment results

The following table provides a summary of the Firm's segment results as of or for the years ended December 31. 2023, 2022 and 2021, on a managed basis. The Firm's definition of managed basis starts with the reported U.S. GAAP results and includes certain reclassifications to present total net revenue for the Firm (and each of the reportable business segments) on an FTE basis. Accordingly, revenue from investments that receive tax credits and tax-exempt securities is presented in the managed results on a basis comparable to taxable investments and securities. This allows management to assess the comparability of revenue from year-to-year arising from both taxable and tax-exempt sources. The corresponding income tax impact related to tax-exempt items is recorded within income tax expense/(benefit). These adjustments have no impact on net income as reported by the Firm as a whole or by the LOBs.

#### Capital allocation

Each business segment is allocated capital by taking into consideration a variety of factors including capital levels of similarly rated peers and applicable regulatory capital requirements. ROE is measured and internal targets for expected returns are established as key measures of a business segment's performance.

The Firm's current allocation methodology incorporates Basel III Standardized RWA and the GSIB surcharge, both under rules currently in effect, as well as a simulation of capital in a severe stress environment. At least annually, the assumptions, judgments and methodologies used to allocate capital are reassessed and, as a result, the capital allocated to the LOBs may change.

#### Segment results and reconciliation<sup>(a)</sup>

#### (Table continued on next page)

As of or for the year	Consume	r & Commu	inity	Banking		Corpor	ate & Inves	tmei	nt Bank		Com	mercial Bar	nking	Asset &	Wealth Mar	agement
ended December 31, (in millions, except ratios)	2023	2022		2021		2023	2022		2021		2023	2022	2021	2023	2022	2021
Noninterest revenue	\$ 15,118	\$14,886	(b)	\$17,092	(b)	\$40,315	\$ 36,202	(b)	\$38,403	(b)	\$ 3,494	\$3,336	\$3,929	\$13,560	\$12,507	\$13,071
Net interest income	55,030	39,928		32,787		8,492	11,900		13,540		12,052	8,197	6,079	6,267	5,241	3,886
Total net revenue	70,148	54,814		49,879		48,807	48,102		51,943		15,546	11,533	10,008	19,827	17,748	16,957
Provision for credit losses	6,899	3,813		(6,989)		121	1,158		(1,174)		1,970	1,268	(947)	159	128	(227)
Noninterest expense	34,819	31,208	(b)	29,028	(b)	28,594	27,350	(b)	25,553	(b)	5,378	4,719	4,041	12,780	11,829	10,919
Income/(loss) before income tax expense/ (benefit)	28,430	19,793		27,840		20,092	19,594		27,564		8,198	5,546	6,914	6,888	5,791	6,265
Income tax expense/ (benefit)	7,198	4,877	(b)	6,883	(b)	5,963	4,669	(b)	6,457	(b)	2,055	1,333	1,668	1,661	1,426	1,528
Net income/(loss)	\$ 21,232	\$14,916		\$20,957		\$14,129	\$14,925		\$21,107		\$6,143	\$4,213	\$5,246	\$5,227	\$4,365	\$4,737
Average equity	\$ 54,349	\$50,000		\$50,000		\$108,000	\$103,000		\$83,000		\$29,507	\$25,000	\$24,000	\$16,671	\$17,000	\$14,000
Total assets	642,951	514,085		500,370		1,338,168	1,334,296		1,259,896		300,325	257,106	230,776	245,512	232,037	234,425
Return on equity	38 %	29 %	)	41 %	þ	13 %	14 %		25 %		20 %	16 %	21 %	31 %	25 %	33 %
Overhead ratio	50	57		58		59	57		49		35	41	40	64	67	64

#### (Table continued from previous page)

		Corporate		Reco	onciling Item	s <sup>(a)</sup>				Total		
As of or for the year ended December 31, (in millions, except ratios)	2023	2022	2021	2023	2022		2021	2023		2022		2021
Noninterest revenue	\$ 132	\$ (1,798)	\$ 68	\$ (3,782) \$	(3,148)	\$	(3,225)	\$ 68,837	\$	61,985	\$	69,338
Net interest income	7,906	1,878	(3,551)	(480)	(434)		(430)	89,267		66,710		52,311
Total net revenue	8,038	80	(3,483)	(4,262)	(3,582)		(3,655)	158,104		128,695		121,649
Provision for credit losses	171	22	81	-	-		-	9,320		6,389		(9,256)
Noninterest expense	5,601	1,034	1,802	-	-		-	87,172		76,140		71,343
Income/(loss) before income tax expense/(benefit)	2,266	(976)	(5,366)	(4,262)	(3,582)		(3,655)	61,612		46,166		59,562
Income tax expense/(benefit)	(555)	(233)	(1,653)	(4,262)	(3,582)		(3,655)	12,060		8,490		11,228
Net income/(loss)	\$ 2,821	\$ (743)	\$ (3,713)	\$ - \$	-	\$	-	\$ 49,552	\$	37,676	\$	48,334
Average equity	\$ 73,529	\$ 58,068	\$ 79,968	\$ - \$	-	\$	-	\$ 282,056	\$	253,068	\$	250,968
Total assets	1,348,437	1,328,219	1,518,100	NA	NA		NA	3,875,393	3	,665,743	3,	743,567
Return on equity	NM	NM	NM	NM	NM		NM	17 9	6	14 9	6	19 %
Overhead ratio	NM	NM	NM	NM	NM		NM	55		59		59

(a) Segment results on a managed basis reflect revenue on a FTE basis with the corresponding income tax impact recorded within income tax expense/ (benefit). These adjustments are eliminated in reconciling items to arrive at the Firm's reported U.S. GAAP results.

(b) In the first quarter of 2023, the allocations of revenue and expense to CCB associated with a Merchant Services revenue sharing agreement were discontinued and are now retained in Payments in CIB. Prior-period amounts have been revised to conform with the current presentation.

As a result of the organizational changes that were announced on January 25, 2024, the Firm will be reorganizing its business segments to reflect the manner in which the segments will be managed. The reorganization of the business segments is expected to be effective in the second quarter of 2024.

# Note 33 - Parent Company

The following tables present Parent Company-only financial statements.

#### Statements of income and comprehensive income

Year ended December 31, (in millions)		2023		2022		2021
Income		2023		2022		2021
Dividends from subsidiaries and						
affiliates:						
Bank and bank holding company	\$	61,000	\$	40,500	\$	10,000
Non-bank		-		-		-
Interest income from subsidiaries		1,166		498		32
Other income/(expense) from subsidiaries:						
Bank and bank holding company		1,801		(3,497)		859
Non-bank		250		335		366
Other income/(expense)		(654)		5,271		1,137
Total income		63,563		43,107		12,394
Expense						
Interest expense/(income) to subsidiaries and affiliates		2,258		22,731		5,353
Other interest expense/				(		(
(income) <sup>(a)</sup>		11,714		(14,658)		(1,349)
Noninterest expense		3,431		2,817		2,637
Total expense		17,403		10,890		6,641
Income before income tax benefit and undistributed net income of subsidiaries		46,160		32,217		5,753
Income tax benefit		1,525		1,260		1,329
Equity in undistributed net income of subsidiaries		1,867		4,199		41,252
Net income	\$	49,552	\$	37,676	\$	48,334
Other comprehensive income/	Ψ	47,552	Ψ	57,070	Ψ	40,554
(loss), net		6,898		(17,257)		(8,070)
Comprehensive income	\$	56,450	\$	20,419	\$	40,264
Balance sheets						
December 31, (in millions)				2023		2022
Assets						
Cash and due from banks			\$	42	\$	41
Deposits with banking subsidiaries				9,804		9,806
Trading assets				3,198		2,727
Advances to, and receivables from, s	ub	sidiaries:				
Bank and bank holding company				152		136
Non-bank				21		46
Investments (at equity) in subsidiarie affiliates:	es a	and				
Bank and bank holding company				568,472		532,759
Non-bank				1,045		1,064
Other assets				8,962		9,108
Total assets			\$	591,696	\$	555,687
Liabilities and stockholders' equity						
Borrowings from, and payables to, su and affiliates	ubs	idiaries	\$	22,777	\$	24,164
Short-term borrowings				999		1,130
Other liabilities				11,500		10,440
Long-term debt <sup>(b)(c)</sup>				228,542		227,621
Total liabilities <sup>(c)</sup>				263,818		263,355
Total stockholders' equity				327,878		292,332
Total liabilities and stockholders' e	qui	ity	\$	591,696	\$	555,687

Statements of cash flows			
Year ended December 31, (in millions)	2023	2022	2021
Operating activities			
Net income	\$ 49,552	\$ 37,676	\$ 48,334
Less: Net income of subsidiaries and affiliates	62,868	44,699	51,252
Parent company net loss	(13,316)	(7,023)	(2,918)
Cash dividends from subsidiaries and affiliates	61,000	40,500	10,000
Other operating adjustments	9,412	(23,747)	(12,677)
Net cash provided by/(used in) operating activities	57,096	9,730	(5,595)
Investing activities			
Net change in:			
Advances to and investments in subsidiaries and affiliates, net	(25,000)	_	(3,000)
All other investing activities, net	25	31	31
Net cash provided by/(used in) investing activities	(24,975)	31	(2,969)
Financing activities			
Net change in:			
Borrowings from subsidiaries and affiliates	(2,249)	(4,491)	2,647
Short-term borrowings	-	-	-
Proceeds from long-term borrowings	19,398	41,389	49,169
Payments of long-term borrowings	(25,105)	(18,294)	(15,543)
Proceeds from issuance of preferred stock	_	_	7,350
Redemption of preferred stock	-	(7,434)	(2,575)
Treasury stock repurchased	(9,824)	(3,162)	(18,408)
Dividends paid	(13,463)	(13,562)	(12,858)
All other financing activities, net	(879)	(1,205)	(1,238)
Net cash provided by/(used in) financing activities	(32,122)	(6,759)	8,544
Net increase/(decrease) in cash and due from banks and deposits with banking subsidiaries	(1)	3,002	(20)
Cash and due from banks and deposits with banking subsidiaries at the beginning of the year	9,847	6,845	6,865
Cash and due from banks and deposits with banking subsidiaries at the end of the year	\$ 9,846	\$ 9,847	\$ 6,845
Cash interest paid	\$ 13,742	\$ 7,462	\$ 4,065
Cash income taxes paid, net <sup>(d)</sup>	10,291	6,941	15,259
(a) Includes interest expense for i	ntercompany	derivative h	edges on the

(a) Includes interest expense for intercompany derivative hedges on the Firm's LTD and related fair value adjustments, which is offset by related amounts in Other interest expense/(income).

(b) At December 31, 2023, long-term debt that contractually matures in 2024 through 2028 totaled \$9.1 billion, \$27.5 billion, \$29.1 billion, \$20.1 billion, and \$21.8 billion, respectively.

(c) Refer to Notes 20 and 28 for information regarding the Parent Company's guarantees of its subsidiaries' obligations.

(d) Represents payments, net of refunds, made by the Parent Company to various taxing authorities and includes taxes paid on behalf of certain of its subsidiaries that are subsequently reimbursed. The reimbursements were \$13.2 billion, \$11.3 billion, and \$13.9 billion for the years ended December 31, 2023, 2022 and 2021, respectively.

# Note 34 - Business combinations

On May 1, 2023, JPMorgan Chase acquired certain assets and assumed certain liabilities of First Republic Bank (the "First Republic acquisition") from the Federal Deposit Insurance Corporation ("FDIC"), as receiver. The Firm believes that the First Republic acquisition is complementary to the Firm's existing franchises. The acquisition resulted in an estimated bargain purchase gain, which represents the excess of the estimated fair value of the net assets acquired above the purchase price.

The Firm has determined that this acquisition constitutes a business combination under U.S. GAAP. Accordingly, the initial recognition of the assets acquired and liabilities assumed were generally measured at their estimated fair values as of May 1, 2023. The determination of those fair values required management to make certain market-based assumptions about expected future cash flows, discount rates and other valuation inputs at the time of the acquisition. The Firm believes that the fair value estimates of the assets acquired and liabilities assumed provide a reasonable basis for determining the estimated bargain purchase gain.

The Firm and the FDIC have not yet completed the settlement process under which the purchase price, and the identification of the assets acquired and liabilities assumed, will be finalized. The finalization of this settlement process may impact the amount of the estimated bargain purchase gain. The purchase and assumption agreement entered into with the FDIC allows for final settlement to occur up to a year after the acquisition date.

In addition, the purchase price and the estimated bargain purchase gain could change pending management's finalization of its acquisition date fair value estimates for certain of the assets acquired and liabilities assumed, which may take place up to one year from the acquisition date, as permitted by U.S. GAAP.

The First Republic acquisition resulted in a preliminary estimated bargain purchase gain of \$2.7 billion. The Firm has continued to progress in the settlement process with the FDIC and refine its acquisition-date fair value estimates. As a result, during the year ended December 31, 2023, adjustments totaling \$63 million were made, increasing the estimated bargain purchase gain to \$2.8 billion.

In connection with the First Republic acquisition, the Firm and the FDIC entered into two shared-loss agreements with respect to certain loans and lending-related commitments (the "shared-loss assets"): the Commercial Shared-Loss Agreement ("CSLA") and the Single-Family Shared-Loss Agreement ("SFSLA"). The CSLA covers 80% of credit losses, on a pari passu basis, over 5 years with a subsequent 3-year recovery period for certain acquired commercial loans and other real estate exposure. The SFSLA covers 80% of credit losses, on a pari passu basis, for 7 years for certain acquired loans secured by mortgages on real property or shares in cooperative property constituting a primary residence. The indemnification assets, which represent the fair value of the CSLA and SFSLA on the acquisition date, are reflected in the total assets acquired.

As part of the consideration paid, JPMorgan Chase issued a five-year, \$50 billion secured note to the FDIC (the "Purchase Money Note"). The Purchase Money Note bears interest at a fixed rate of 3.4% and is secured by certain of the acquired loans. The Purchase Money Note is prepayable upon notice to the holder.

The Firm had placed a \$5 billion deposit with First Republic Bank on March 16, 2023, as part of \$30 billion of deposits provided by a consortium of large U.S. banks. The Firm's \$5 billion deposit was effectively settled as part of the acquisition and the associated allowance for credit losses was released upon closing. The Firm subsequently repaid the remaining \$25 billion of deposits to the consortium of banks, including accrued interest through the payment date on May 9, 2023.

# Notes to consolidated financial statements

The computation of the purchase price, the estimated fair values of the assets acquired and liabilities assumed as part of the First Republic acquisition and the related estimated bargain purchase gain are presented below, and reflect the adjustments made through December 31, 2023 to the acquisition-date fair value of the net assets acquired.

(in millions)	price a	alue purchase Illocation as of ay 1, 2023
Purchase price consideration		
Amounts paid/due to the FDIC, net of cash acquired <sup>(a)</sup>	\$	13,524
Purchase Money Note (at fair value)		48,848
Settlement of First Republic deposit and other related party transactions <sup>(b)</sup>		5,447
Contingent consideration - Shared-loss agreements		15
Purchase price consideration	\$	67,834
Assets		
Securities	\$	30,285
Loans <sup>(c)</sup>		153,242
Core deposit and customer relationship intangibles		1,455
Indemnification assets - Shared-loss agreements		675
Accounts receivable and other assets <sup>(c)(d)</sup>		6,574
Total assets acquired	\$	192,231
Liabilities		
Deposits	\$	87,572
FHLB advances		27,919
Lending-related commitments		2,614
Accounts payable and other liabilities <sup>(c)(d)</sup>		2,793
Deferred tax liabilities		724
Total liabilities assumed	\$	121,622
Fair value of net assets acquired	\$	70,609
Estimated gain on acquisition, after-tax	\$	2,775

(a) Includes \$10.6 billion of cash paid to the FDIC at acquisition and \$3.6 billion payable to the FDIC, less cash acquired of \$680 million.

(b) Includes \$447 million of securities financing transactions with First Republic Bank that were effectively settled on the acquisition date.

(c) In the fourth quarter, certain assets and liabilities were reclassified resulting in a \$762 million increase to loans, an \$870 million decrease to accounts receivable and other assets and a \$30 million increase to accounts payable and other liabilities.

(d) Other assets include \$1.2 billion in tax-oriented investments and \$683 million of lease right-of-use assets. Other liabilities include the related tax-oriented investment liabilities of \$669 million and lease liabilities of \$748 million. Refer to Note 14 and Note 18 for additional information.

The issuance of the \$50 billion Purchase Money Note, the effective settlement of the Firm's \$5 billion deposit and \$447 million of securities financing with First Republic Bank, and the \$3.6 billion payable to the FDIC as part of the purchase price consideration are considered non-cash transactions.

The following describes the accounting policies and fair value methodologies generally used by the Firm for the following assets acquired and liabilities assumed: core deposit and customer relationship intangibles, shared-loss agreements and the related indemnification assets, Purchase Money Note, and FHLB advances.

For further discussion of the Firm's accounting policies and valuation methodologies, refer to Note 2 and Note 3 for fair value measurement, Note 10 for investment securities, Note 12 for loans, Note 17 for deposits, and Note 28 for lending-related commitments.

#### Core deposit and customer relationship intangibles

Core deposit and certain wealth management customer relationship intangibles were acquired as part of the First Republic acquisition. The core deposit intangible of \$1.3 billion was valued by discounting estimated after-tax cost savings over the remaining useful life of the deposits using the favorable source of funds method. The after-tax cost savings were estimated based on the difference between the cost of maintaining the core deposit base relative to the cost of next best alternative funding sources available to market participants. The customer relationship intangibles of \$180 million were valued by discounting estimated aftertax earnings over their remaining useful lives using the multi-period excess earnings method. Both intangible asset valuations utilized assumptions that the Firm believes a market participant would use to estimate fair values, such as growth and attrition rates, projected fee income as well as related costs to service the relationships, and discount rates. The core deposit and customer relationship intangibles will be amortized over a projected period of future cash flows of approximately 7 years. Refer to Note 15 for further discussion on other intangible assets.

#### Indemnification assets - Shared-loss agreements

The indemnification assets represent forecasted recoveries from the FDIC associated with the shared-loss assets over the respective shared-loss recovery periods. The indemnification assets were recorded at fair value in other assets on the Consolidated balance sheets on the acquisition date. The fair values of the indemnification assets were estimated based on the timing of the forecasted losses underlying the related allowance for credit losses. The subsequent quarterly remeasurement of the indemnification assets is based on changes in the amount and timing of forecasted losses in the allowance for credit losses associated with the shared-loss assets and is recorded in other income. Under certain circumstances, the Firm may be required to make a payment to the FDIC upon termination of the shared-loss agreements based on the level of actual losses and recoveries on the shared-loss assets. The estimated potential future payment is reflected as contingent consideration as part of the purchase price consideration.

#### Purchase Money Note and FHLB advances

The Purchase Money Note is recorded in long-term debt on the Consolidated balance sheets. The fair value of the Purchase Money Note was estimated based on a discounted cash flow methodology and incorporated estimated market discount rates.

The FHLB advances assumed in the acquisition are recorded in short-term borrowings and in long-term debt. The fair values of the FHLB advances were based on a discounted cash flow methodology and considered the observed FHLB advance issuance rates.

#### Loans

The following table presents the unpaid principal balance ("UPB") and estimated fair values of the loans acquired as of May 1, 2023, and reflects adjustments to the acquisition-date fair value of the loans acquired through December 31, 2023.

	 May 1	, 2023	
(in millions)	UPB	F	air value
Residential real estate	\$ 106,240	\$	92,053
Auto and other	3,093		2,030
Total consumer	109,333		94,083
Secured by real estate	37,117		33,602
Commercial & industrial	4,332		3,932
Other <sup>(a)</sup>	23,499		21,625
Total wholesale	64,948		59,159
Total loans	\$ 174,281	\$	153,242

(a) In the fourth quarter, certain assets and liabilities were reclassified resulting in a \$900 million increase to the UPB and a \$762 million increase to the fair value of Other wholesale loans.

#### Unaudited pro forma condensed combined financial information

Included in the Firm's Consolidated statements of income are noninterest revenue, net interest income and net income contributed by First Republic of \$4.4 billion, \$3.7 billion and \$4.1 billion, respectively, for the year ended December 31, 2023.

The following table presents certain unaudited pro forma financial information for the year ended December 31, 2023 and 2022 as if the First Republic acquisition had occurred on January 1, 2022, including recognition of the estimated bargain purchase gain of \$2.8 billion and the provision for credit losses of \$1.2 billion. Additional adjustments include the interest on the Purchase Money Note and the impact of amortizing and accreting certain estimated fair value adjustments related to intangible assets, loans and lending-related commitments.

The Firm expects to achieve operating cost savings and other business synergies resulting from the acquisition that are not reflected in the pro forma amounts. The pro forma information is not necessarily indicative of the historical results of operations had the acquisition occurred on January 1, 2022, nor is it indicative of the results of operations in future periods, particularly in light of recent changes in market and economic conditions.

(in millions) Noninterest revenue	2023	2022
Noninterest revenue		2022
Noninterest revenue	\$ 65,816	\$ 66,510
Net interest income	90,856	71,005
Net income	48,665	41,089

# Supplementary Information: Distribution of assets, liabilities and stockholders' equity; interest rates and interest differentials

**Consolidated average balance sheets, interest and rates** Provided below is a summary of JPMorgan Chase's consolidated average balances, interest and rates on a taxable-equivalent basis for the years 2021 through 2023. Income computed on a taxable-equivalent basis is the income reported in the Consolidated statements of income, adjusted to present interest income and rates earned on

(Table continued on next page)

assets exempt from income taxes (i.e., federal taxes) on a basis comparable with other taxable investments. The incremental tax rate used for calculating the taxableequivalent adjustment was approximately 24% in 2023, 2022 and 2021.

(Inaudited)			2023	
Year ended December 31, (Taxable-equivalent interest and rates; in millions, except rates)	Average balance	I	nterest <sup>(g)</sup>	Rate
Assets				
Deposits with banks	\$ 499,396	\$	21,797	4.36 %
Federal funds sold and securities purchased under resale agreements	317,159		15,079	4.75
Securities borrowed	193,228		7,983	4.13
Trading assets - debt instruments	376,928		16,001	4.25
Taxable securities	573,914		17,390	3.03
Non-taxable securities <sup>(a)</sup>	30,886		1,560	5.05
Total investment securities	 604,800		18,950	<b>3.13</b> <sup>(i)</sup>
Loans	1,248,076		83,589 <sup>(h)</sup>	6.70
All other interest-earning assets <sup>(b)(c)</sup>	86,121		7,669	8.90
Total interest-earning assets	 3,325,708		171,068	5.14
Allowance for loan losses	 (20,762)			
Cash and due from banks	24,853			
Trading assets - equity and other instruments	160,087			
Trading assets - derivative receivables	64,227			
Goodwill, MSRs and other intangible assets	63,212			
All other noninterest-earning assets	204,899			
Total assets	\$ 3,822,224			
Liabilities				
Interest-bearing deposits	\$ 1,698,529	\$	40,016	2.36 %
Federal funds purchased and securities loaned or sold under repurchase agreements	256,086		13,259	5.18
Short-term borrowings	37,468		1,894	5.05
Trading liabilities - debt and all other interest-bearing liabilities <sup>(d)(e)</sup>	286,605		9,396	3.28
Beneficial interests issued by consolidated VIEs	18,648		953	5.11
Long-term debt	 296,433		15,803	5.33
Total interest-bearing liabilities	2,593,769		81,321	3.14
Noninterest-bearing deposits	660,538			
Trading liabilities - equity and other instruments <sup>(e)</sup>	30,501			
Trading liabilities - derivative payables	46,355			
All other liabilities, including the allowance for lending-related commitments	 181,601			
Total liabilities	 3,512,764			
Stockholders' equity				
Preferred stock	27,404			
Common stockholders' equity	 282,056			
Total stockholders' equity	 309,460 <sup>(f)</sup>			
Total liabilities and stockholders' equity	\$ 3,822,224			
Interest rate spread				2.00 %
Net interest income and net yield on interest-earning assets		\$	89,747	2.70

(a) Represents securities that are tax-exempt for U.S. federal income tax purposes.

(b) Includes brokerage-related held-for-investment customer receivables, which are classified in accrued interest and accounts receivable, and all other interest-earning assets, which are classified in other assets on the Consolidated Balance Sheets.

(c) The rates reflect the impact of interest earned on cash collateral where the cash collateral has been netted against certain derivative payables.

(d) All other interest-bearing liabilities include brokerage-related customer payables.

Within the Consolidated average balance sheets, interest and rates summary, the principal amounts of nonaccrual loans have been included in the average loan balances used to determine the average interest rate earned on loans. Refer to Note 12 for additional information on nonaccrual loans, including interest accrued.

2022					2021						
	Average balance	Ir	nterest <sup>(g)</sup>	Rate		Average balance	I	nterest <sup>(g)</sup>	Rate		
	(70 770	4			4	- 4 0 0	4	54.0			
\$	670,773	\$	9,039	1.35 %	\$	719,772	\$	512	0.07 9		
	307,150		4,632	1.51		269,231		958	0.36		
	205,516		2,237	1.09		190,655		(385)	(0.20)		
	283,108		9,097	3.21		283,829		6,856	2.42		
	626,122		10,372	1.66		563,147		6,460	1.15		
	27,863		1,224	4.39		30,830		1,336	4.33		
	653,985		11,596	1.77 <sup>(i)</sup>		593,977		7,796	1.31		
	1,100,318		52,877 <sup>(h)</sup>	4.81		1,035,399		41,663 <sup>(h)</sup>	4.02		
	128,229		3,763	2.93		123,079		894	0.73		
	3,349,079		93,241	2.78		3,215,942		58,294	1.81		
	(17,399)					(22,179)					
	27,601					26,776					
	140,778					172,822					
	78,606					69,101					
	59,467					55,003					
	215,408					207,737					
,	3,853,540				\$	3,725,202					
5	1,748,666	\$	10,082	0.58 %	\$	1,672,669	\$	531	0.03 %		
	242,762		3,721	1.53		259,302		274	0.11		
	46,063		747	1.62		44,618		126	0.28		
	268,019		3,246	1.21		241,431		257	0.11		
	11,208		226	2.02		14,595		83	0.57		
	250,080		8,075	3.23		250,378		4,282	1.71		
	2,566,798		26,097	1.02		2,482,993		5,553	0.22		
	719,249					674,485					
	39,155					36,656					
	57,388					60,318					
	185,989					186,755					
	3,568,579					3,441,207					
	31,893					33,027					
	253,068					250,968					
	284,961 <sup>(f)</sup>					283,995 <sup>(f)</sup>	1				
	3,853,540				\$	3,725,202					
	.,			1.76 %	4				1.59		
		\$	67,144	2.00			\$	52,741	1.64		

(e) The combined balance of trading liabilities - debt and equity instruments was \$153.3 billion, \$138.1 billion and \$128.2 billion for the years ended December 31, 2023, 2022 and 2021, respectively.

(f) The ratio of average stockholders' equity to average assets was 8.1%, 7.4% and 7.6% for the years ended December 31, 2023, 2022 and 2021, respectively. The return on average stockholders' equity, based on net income, was 16.0%, 13.2% and 17.0% for the years ended December 31, 2023, 2022 and 2021, respectively.

(g) Interest includes the effect of related hedging derivatives. Taxable-equivalent amounts are used where applicable.

(h) Included fees and commissions on loans of \$2.2 billion, \$1.8 billion and \$1.9 billion for the years ended December 31, 2023, 2022 and 2021, respectively

(i) The annualized rate for securities based on amortized cost was 3.09%, 1.75% and 1.33% for the years ended December 31, 2023, 2022 and 2021, respectively, and does not give effect to changes in fair value that are reflected in AOCI.

(j) Negative interest and rates reflect the net impact of interest earned offset by fees paid on client-driven prime brokerage securities borrowed transactions.

# Interest rates and interest differential analysis of net interest income - U.S. and non-U.S.

Presented below is a summary of interest and rates segregated between U.S. and non-U.S. operations for the years 2021 through 2023. The segregation of U.S. and non-U.S. components is based on the location of the office recording the transaction.

(Table continued on next page)

	2023						
(Unaudited) Year ended December 31,							
(Taxable-equivalent interest and rates; in millions, except rates)	Avera	ge balance	Interest	Rate			
Interest-earning assets							
Deposits with banks:	<i>.</i>	20/ 204	4 45 340	<b>- - - - - -</b>			
U.S.	\$	296,784		5.17 %			
Non-U.S.		202,612	6,449	3.18			
Federal funds sold and securities purchased under resale agreements:			0.000	/			
U.S.		155,304	8,330	5.36			
Non-U.S.		161,855	6,749	4.17			
Securities borrowed:		433.005	( 220				
U.S.		133,805	6,239	4.66			
Non-U.S.		59,423	1,744	2.93			
Trading assets - debt instruments:							
U.S.		248,541	10,721	4.31			
Non-U.S.		128,387	5,280	4.11			
Investment securities:							
U.S.		568,505	17,469	3.07			
Non-U.S.		36,295	1,481	4.08			
Loans:							
U.S.		1,137,162	76,884	6.76			
Non-U.S.		110,914	6,705	6.05			
All other interest-earning assets, predominantly U.S. <sup>(a)</sup>		86,121	7,669	8.90			
Total interest-earning assets		3,325,708	171,068	5.14			
Interest-bearing liabilities							
Interest-bearing deposits:							
U.S.		1,290,110	26,253	2.03			
Non-U.S.		408,419	13,763	3.37			
Federal funds purchased and securities loaned or sold under repurchase agreements:							
U.S.		197,049	10,639	5.40			
Non-U.S.		59,037	2,620	4.44			
Trading liabilities - debt, short-term and all other interest-bearing liabilities:							
U.S.		205,388	7,774	3.79			
Non-U.S.		118,685	3,516	2.96			
Beneficial interests issued by consolidated VIEs, predominantly U.S.		18,648	953	5.11			
Long-term debt:							
U.S.		293,218	15,749	5.37			
Non-U.S.		3,215	54	1.68			
Total interest-bearing liabilities		2,593,769	81,321	3.14			
Noninterest-bearing liabilities <sup>(b)</sup>		731,939					
Total investable funds	\$	3,325,708		2.45 %			
Net interest income and net yield:			\$ 89,747	2.70 %			
U.S.			77,923	3.01			
Non-U.S.			11,824	1.61			
Percentage of total assets and liabilities attributable to non-U.S. operations:							
Assets				24.7			
Liabilities				20.2			

(a) The rates reflect the impact of interest earned on cash collateral where that cash collateral has been netted against certain derivative payables.

(b) Represents the amount of noninterest-bearing liabilities funding interest-earning assets.

(c) Negative interest and rates reflect the net impact of interest earned offset by fees paid on client-driven prime brokerage securities borrowed transactions.

Refer to the "Net interest income" discussion in Consolidated Results of Operations on pages 54-57 for further information.

2022					2021							
Avei	age balance	Interest	Rate	Ave	erage balance	Interest	Rate					
5	456,366 \$	7,418	1.63 %	\$	527,340 \$	693	0.13 %					
	214,407	1,621	0.76		192,432	(181)	(0.09)					
	130,213	2,191	1.68		114,406	299	0.26					
	176,937	2,441	1.38		154,825	659	0.43					
	142,736	1,811	1.27		137,752	(319)	(0.23)					
	62,780	426	0.68		52,903	(66)	(0.12)					
	170,975	5,414	3.17		158,793	3,530	2.22					
	112,133	3,683	3.28		125,036	3,326	2.66					
	622.205	10.004	1.76		E62 100	7 200	1.31					
	623,285 30,700	10,994 602	1.76		563,109 30,868	7,399 397	1.31					
	985,187	48,953	4.97		924,713	39,215	4.24					
	115,131	3,924	3.41		110,686	2,448	2.21					
	128,229	3,763	2.93		123,079	894 58,294	0.73					
	3,349,079	93,241	2.78		3,215,942	56,294	1.81					
	1,358,322	7,026	0.52		1,301,616	901	0.07					
	390,344	3,056	0.78		371,053	(370)	(0.10)					
	173,016	3,083	1.78		199,220	222	0.11					
	69,746	638	0.91		60,082	52	0.09					
	194,570	2,384	1.23		176,466	(345)	(0.20)					
	119,512	1,609	1.35		109,583	728	0.66					
	11,208	226	2.02		14,595	83	0.57					
	246,670	8,026	3.25		244,850	4,229	1.73					
	3,410	49	1.44		5,528	53	0.96					
	2,566,798	26,097	1.02		2,482,993	5,553	0.22					
	782,281				732,949	-,						
\$	3,349,079 \$	26,097	0.78 %	\$	3,215,942 \$	5,553	0.17 %					
	\$	67,144	2.00 %		\$		1.64 %					
		58,950	2.27			46,622	1.86					
		8,194	1.09			6,119	0.87					
			24.9				24.6					
			20.6				20.4					

#### (Table continued from previous page)

# Changes in net interest income, volume and rate analysis

The table below presents an attribution of net interest income between volume and rate. The attribution between volume and rate is calculated using annual average balances for each category of assets and liabilities shown in the table and the corresponding annual rates (refer to pages 310-313 for more information on average balances and rates). In this analysis, when the change cannot be isolated to either volume or rate, it has been allocated to volume. The annual rates include the impact of changes in market rates, as well as the impact of any change in composition of the various products within each category of asset or liability. This analysis is calculated separately for each category without consideration of the relationship between categories (for example, the net spread between the rates earned on assets and the rates paid on liabilities that fund those assets). As a result, changes in the granularity or groupings considered in this analysis would produce a different attribution result, and due to the complexities involved, precise allocation of changes in interest rates between volume and rates is inherently complex and judgmental.

	2023 versus 2022						2022 versus 2021					
(Unaudited)	Increase/(decreas to change ir					Ir	Increase/(decre to change					
Year ended December 31, (On a taxable-equivalent basis; in millions)	Volume	F	Rate		Net change		Volume		Rate		Net change	
Interest-earning assets												
Deposits with banks:												
U.S.	\$ (8,225)	\$	16,155	\$	7,930	\$	(1,185)	\$	7,910	\$	6,725	
Non-U.S.	(361)		5,189		4,828		166		1,636		1,802	
Federal funds sold and securities purchased under resale agreements:												
U.S.	1,347		4,792		6,139		267		1,625		1,892	
Non-U.S.	(629)		4,937		4,308		311		1,471		1,782	
Securities borrowed:												
U.S.	(411)		4,839		4,428		64		2,066		2,130	
Non-U.S.	(95)		1,413		1,318		69		423		492	
Trading assets - debt instruments:												
U.S.	3,358		1,949		5,307		375		1,509		1,884	
Non-U.S.	666		931		1,597		(418)		775		357	
Investment securities:												
U.S.	(1,690)		8,165		6,475		1,061		2,534		3,595	
Non-U.S.	228		651		879		(2)		207		205	
Loans:												
U.S.	10,296		17,635		27,931		2,988		6,750		9,738	
Non-U.S.	(258)		3,039		2,781		148		1,328		1,476	
All other interest-earning assets, predominantly U.S.	(3,749)		7,655		3,906		161		2,708		2,869	
Change in interest income	477		77,350		77,827		4,005		30,942		34,947	
Interest-bearing liabilities												
Interest-bearing deposits:												
U.S.	(1,284)		20,511		19,227		268		5,857		6,125	
Non-U.S.	597		10,110		10,707		161		3,265		3,426	
Federal funds purchased and securities loaned or sold under repurchase agreements:												
U.S.	1,293		6,263		7,556		(466)		3,327		2,861	
Non-U.S.	(480)		2,462		1,982		93		493		586	
Trading liabilities - debt, short-term and all other interest-bearing liabilities:												
U.S.	409		4,981		5,390		206		2,523		2,729	
Non-U.S.	(17)		1,924		1,907		125		756		881	
Beneficial interests issued by consolidated VIEs, predominantly U.S.	381		346		727		(69)		212		143	
Long-term debt:												
U.S.	2,494		5,229		7,723		75		3,722		3,797	
Non-U.S.	(3)		8		5		(31)		27		(4)	
Change in interest expense	3,390		51,834		55,224		362		20,182		20,544	
Change in net interest income	\$ (2,913)	\$	25,516	\$	22,603	\$	3,643	\$	10,760	\$	14,403	

**2022 Form 10-K:** Annual report on Form 10-K for the year ended December 31, 2022, filed with the U.S. Securities and Exchange Commission.

ABS: Asset-backed securities

AFS: Available-for-sale

ALCO: Asset Liability Committee

**Amortized cost:** Amount at which a financing receivable or investment is originated or acquired, adjusted for accretion or amortization of premium, discount, and net deferred fees or costs, collection of cash, charge-offs, foreign exchange, and fair value hedge accounting adjustments. For AFS securities, amortized cost is also reduced by any impairment losses recognized in earnings. Amortized cost is not reduced by the allowance for credit losses, except where explicitly presented net.

AOCI: Accumulated other comprehensive income/(loss)

ARM: Adjustable rate mortgage(s)

AUC: "Assets under custody": Represents assets held directly or indirectly on behalf of clients under safekeeping, custody and servicing arrangements.

AUM: "Assets under management": Represent assets managed by AWM on behalf of its Private Banking, Institutional and Retail clients. Includes "Committed capital not Called."

Auto loan and lease origination volume: Dollar amount of auto loans and leases originated.

AWM: Asset & Wealth Management

**Beneficial interests issued by consolidated VIEs:** Represents the interest of third-party holders of debt, equity securities, or other obligations, issued by VIEs that JPMorgan Chase consolidates.

**Benefit obligation:** Refers to the projected benefit obligation for pension plans and the accumulated postretirement benefit obligation for OPEB plans.

BHC: Bank holding company

BWM: Banking & Wealth Management

**Bridge Financing Portfolio:** A portfolio of held-for-sale unfunded loan commitments and funded loans. The unfunded commitments include both short-term bridge loan commitments that will ultimately be replaced by longer term financing as well as term loan commitments. The funded loans include term loans and funded revolver facilities.

**CB:** Commercial Banking

CCAR: Comprehensive Capital Analysis and Review

**CCB:** Consumer & Community Banking

**CCB Consumer customer**: A unique individual that has financial ownership or decision-making power with respect to accounts; excludes customers under the age of 18. Where a customer uses the same identifier as both a

Consumer and a Small business, the customer is included in both metrics.

**CCB Small business customer:** A unique business or legal entity that has financial ownership or decision-making power with respect to accounts. Where a customer uses the same identifier as both a Consumer and a Small business, the customer is included in both metrics.

CCO: Chief Compliance Officer

**CCP: "Central counterparty"** is a clearing house that interposes itself between counterparties to contracts traded in one or more financial markets, becoming the buyer to every seller and the seller to every buyer and thereby ensuring the future performance of open contracts. A CCP becomes a counterparty to trades with market participants through novation, an open offer system, or another legally binding arrangement.

CDS: Credit default swaps

**CECL:** Current Expected Credit Losses

**CEO:** Chief Executive Officer

**CET1 Capital:** Common equity Tier 1 capital

**CFO:** Chief Financial Officer

CFP: Contingency funding plan

**CFTC:** Commodity Futures Trading Commission

**CIB:** Corporate & Investment Bank

**CIO:** Chief Investment Office

**Client assets:** Represent assets under management as well as custody, brokerage, administration and deposit accounts.

**Client deposits and other third-party liabilities:** Deposits, as well as deposits that are swept to on-balance sheet liabilities (e.g., commercial paper, federal funds purchased and securities loaned or sold under repurchase agreements) as part of client cash management programs.

**Client investment assets:** Represent assets under management as well as custody, brokerage and annuity accounts, and deposits held in investment accounts.

CLO: Collateralized loan obligations

CLTV: Combined loan-to-value

**CMT:** Constant Maturity Treasury

**Collateral-dependent:** A loan is considered to be collateraldependent when repayment of the loan is expected to be provided substantially through the operation or sale of the collateral when the borrower is experiencing financial difficulty, including when foreclosure is deemed probable based on borrower delinquency.

**Commercial Card:** provides a wide range of payment services to corporate and public sector clients worldwide through the commercial card products. Services include procurement, corporate travel and entertainment, expense management services, and business-to-business payment solutions.

Credit derivatives: Financial instruments whose value is derived from the credit risk associated with the debt of a third-party issuer (the reference entity) which allow one party (the protection purchaser) to transfer that risk to another party (the protection seller). Upon the occurrence of a credit event by the reference entity, which may include, among other events, the bankruptcy or failure to pay its obligations, or certain restructurings of the debt of the reference entity, neither party has recourse to the reference entity. The protection purchaser has recourse to the protection seller for the difference between the face value of the CDS contract and the fair value at the time of settling the credit derivative contract. The determination as to whether a credit event has occurred is generally made by the relevant International Swaps and Derivatives Association ("ISDA") Determinations Committee.

**Criticized:** Criticized loans, lending-related commitments and derivative receivables that are classified as special mention, substandard and doubtful categories for regulatory purposes and are generally consistent with a rating of CCC+/Caa1 and below, as defined by S&P and Moody's.

CRO: Chief Risk Officer

**CRR:** Capital Requirements Regulation

CTC: CIO, Treasury and Corporate

**Custom lending:** Loans to AWM's Global Private Bank clients, including loans to private investment funds and loans that are collateralized by nontraditional asset types, such as art work, aircraft, etc.

CVA: Credit valuation adjustment

**Debit and credit card sales volume:** Dollar amount of card member purchases, net of returns.

**Deposit margin:** Represents net interest income expressed as a percentage of average deposits.

**Distributed denial-of-service attack:** The use of a large number of remote computer systems to electronically send a high volume of traffic to a target website to create a service outage at the target. This is a form of cyberattack.

**Dodd-Frank Act:** Wall Street Reform and Consumer Protection Act

DVA: Debit valuation adjustment

EC: European Commission

**Eligible HQLA:** Eligible high-quality liquid assets, for purposes of calculating the LCR, is the amount of unencumbered HQLA that satisfy certain operational considerations as defined in the LCR rule.

**Eligible LTD:** Long-term debt satisfying certain eligibility criteria

**Embedded derivatives:** are implicit or explicit terms or features of a financial instrument that affect some or all of the cash flows or the value of the instrument in a manner similar to a derivative. An instrument containing such terms

or features is referred to as a "hybrid." The component of the hybrid that is the non-derivative instrument is referred to as the "host." For example, callable debt is a hybrid instrument that contains a plain vanilla debt instrument (i.e., the host) and an embedded option that allows the issuer to redeem the debt issue at a specified date for a specified amount (i.e., the embedded derivative). However, a floating rate instrument is not a hybrid composed of a fixed-rate instrument and an interest rate swap.

**EPS:** Earnings per share

ERISA: Employee Retirement Income Security Act of 1974

**ETD: "Exchange-traded derivatives":** Derivative contracts that are executed on an exchange and settled via a central clearing house.

EU: European Union

#### **Expense categories:**

- Volume- and/or revenue-related expenses generally correlate with changes in the related business/ transaction volume or revenue. Examples include commissions and incentive compensation within the LOBs, depreciation expense related to operating lease assets, and brokerage expense related to trading transaction volume.
- Investments in the business include expenses associated with supporting medium- to longer-term strategic plans of the Firm. Examples include front office growth, market expansion, initiatives in technology (including related compensation), marketing, and acquisitions.
- Structural expenses are those associated with the day-today cost of running the Firm and are expenses not included in the above two categories. Examples include employee salaries and benefits, certain other incentive compensation, and costs related to real estate.

Fannie Mae: Federal National Mortgage Association

FASB: Financial Accounting Standards Board

FCA: Financial Conduct Authority

FCC: Firmwide Control Committee

FDIC: Federal Deposit Insurance Corporation

**FDM: "Financial difficulty modification"** applies to loan modifications effective January 1, 2023, and is deemed to occur when the Firm modifies specific terms of the original loan agreement. The following types of modifications are considered FDMs: principal forgiveness, interest rate reduction, other-than-insignificant payment delay, term extension or a combination of these modifications.

**Federal Reserve:** The Board of the Governors of the Federal Reserve System

FFIEC: Federal Financial Institutions Examination Council

FHA: Federal Housing Administration

FHLB: Federal Home Loan Bank

FICC: The Fixed Income Clearing Corporation

**FICO score:** A measure of consumer credit risk provided by credit bureaus, typically produced from statistical models by Fair Isaac Corporation utilizing data collected by the credit bureaus.

FINRA: Financial Industry Regulatory Authority

Firm: JPMorgan Chase & Co.

**Forward points:** Represents the interest rate differential between two currencies, which is either added to or subtracted from the current exchange rate (i.e., "spot rate") to determine the forward exchange rate.

FRC: Firmwide Risk Committee

Freddie Mac: Federal Home Loan Mortgage Corporation

**Free standing derivatives:** a derivative contract entered into either separate and apart from any of the Firm's other financial instruments or equity transactions. Or, in conjunction with some other transaction and is legally detachable and separately exercisable.

FSB: Financial Stability Board

FTE: Fully taxable equivalent

FVA: Funding valuation adjustment

FX: Foreign exchange

**G7: Group of Seven nations:** Countries in the G7 are Canada, France, Germany, Italy, Japan, the U.K. and the U.S.

**G7 government securities: Securities** issued by the government of one of the G7 nations.

Ginnie Mae: Government National Mortgage Association

**GSIB:** Global systemically important banks

HELOC: Home equity line of credit

**Home equity - senior lien:** Represents loans and commitments where JPMorgan Chase holds the first security interest on the property.

**Home equity – junior lien:** Represents loans and commitments where JPMorgan Chase holds a security interest that is subordinate in rank to other liens.

**Households:** A household is a collection of individuals or entities aggregated together by name, address, tax identifier and phone number.

**HQLA: "High-quality liquid assets"** consist of cash and certain high-quality liquid securities as defined in the LCR rule.

HTM: Held-to-maturity

**IBOR:** Interbank Offered Rate

ICAAP: Internal capital adequacy assessment process

**IDI:** Insured depository institutions

**IHC:** JPMorgan Chase Holdings LLC, an intermediate holding company

**Investment-grade:** An indication of credit quality based on JPMorgan Chase's internal risk assessment. The Firm considers ratings of BBB-/Baa3 or higher as investment-grade.

IPO: Initial public offering

**ISDA:** International Swaps and Derivatives Association

JPMorgan Chase: JPMorgan Chase & Co.

JPMorgan Chase Bank, N.A.: JPMorgan Chase Bank, National Association

**JPMorgan Chase Foundation or the Firm's Foundation:** A not-for-profit organization that makes contributions for charitable and educational purposes.

J.P. Morgan Securities: J.P. Morgan Securities LLC

JPMSE: J.P. Morgan SE

LCR: Liquidity coverage ratio

LDA: Loss Distribution Approach

LGD: Loss given default

LIBOR: London Interbank Offered Rate

LLC: Limited Liability Company

LOB: Line of business

LOB CROS: Line of Business and CTC Chief Risk Officers

LTIP: Long-term incentive plan

**LTV: "Loan-to-value":** For residential real estate loans, the relationship, expressed as a percentage, between the principal amount of a loan and the appraised value of the collateral (i.e., residential real estate) securing the loan.

#### **Origination date LTV ratio**

The LTV ratio at the origination date of the loan. Origination date LTV ratios are calculated based on the actual appraised values of collateral (i.e., loan-level data) at the origination date.

#### **Current estimated LTV ratio**

An estimate of the LTV as of a certain date. The current estimated LTV ratios are calculated using estimated collateral values derived from a nationally recognized home price index measured at the metropolitan statistical area ("MSA") level. These MSA-level home price indices consist of actual data to the extent available and forecasted data where actual data is not available. As a result, the estimated collateral values used to calculate these ratios do not represent actual appraised loan-level collateral values; as such, the resulting LTV ratios are necessarily imprecise and should therefore be viewed as estimates.

#### **Combined LTV ratio**

The LTV ratio considering all available lien positions, as well as unused lines, related to the property. Combined LTV ratios are used for junior lien home equity products.

**Macro businesses:** the macro businesses include Rates, Currencies and Emerging Markets, Fixed Income Financing

and Commodities in CIB's Fixed Income Markets.

**Managed basis:** A non-GAAP presentation of Firmwide financial results that includes reclassifications to present revenue on a fully taxable-equivalent basis. Management also uses this financial measure at the segment level, because it believes this provides information to enable investors to understand the underlying operational performance and trends of the particular business segment and facilitates a comparison of the business segment with the performance of competitors.

**Markets:** consists of CIB's Fixed Income Markets and Equity Markets businesses.

**Master netting agreement:** A single agreement with a counterparty that permits multiple transactions governed by that agreement to be terminated or accelerated and settled through a single payment in a single currency in the event of a default (e.g., bankruptcy, failure to make a required payment or securities transfer or deliver collateral or margin when due).

MBS: Mortgage-backed securities

MD&A: Management's discussion and analysis

**Measurement alternative:** Measures equity securities without readily determinable fair values at cost less impairment (if any), plus or minus observable price changes from an identical or similar investment of the same issuer.

**Merchant Services:** offers merchants payment processing capabilities, fraud and risk management, data and analytics, and other payments services. Through Merchant Services, merchants of all sizes can accept payments via credit and debit cards and payments in multiple currencies.

MEV: Macroeconomic variable

Moody's: Moody's Investor Services

#### Mortgage origination channels:

Retail - Borrowers who buy or refinance a home through direct contact with a mortgage banker employed by the Firm using a branch office, the Internet or by phone. Borrowers are frequently referred to a mortgage banker by a banker in a Chase branch, real estate brokers, home builders or other third parties.

Correspondent - Banks, thrifts, other mortgage banks and other financial institutions that sell closed loans to the Firm.

#### Mortgage product types:

Alt-A

Alt-A loans are generally higher in credit quality than subprime loans but have characteristics that would disqualify the borrower from a traditional prime loan. Alt-A lending characteristics may include one or more of the following: (i) limited documentation; (ii) a high CLTV ratio; (iii) loans secured by non-owner occupied properties; or (iv) a debt-to-income ratio above normal limits. A substantial proportion of the Firm's Alt-A loans are those where a borrower does not provide complete documentation of his or her assets or the amount or source of his or her income.

#### **Option ARMs**

The option ARM real estate loan product is an adjustablerate mortgage loan that provides the borrower with the option each month to make a fully amortizing, interest-only or minimum payment. The minimum payment on an option ARM loan is based on the interest rate charged during the introductory period. This introductory rate is usually significantly below the fully indexed rate. The fully indexed rate is calculated using an index rate plus a margin. Once the introductory period ends, the contractual interest rate charged on the loan increases to the fully indexed rate and adjusts monthly to reflect movements in the index. The minimum payment is typically insufficient to cover interest accrued in the prior month, and any unpaid interest is deferred and added to the principal balance of the loan. Option ARM loans are subject to payment recast, which converts the loan to a variable-rate fully amortizing loan upon meeting specified loan balance and anniversary date triggers.

#### Prime

Prime mortgage loans are made to borrowers with good credit records who meet specific underwriting requirements, including prescriptive requirements related to income and overall debt levels. New prime mortgage borrowers provide full documentation and generally have reliable payment histories.

#### Subprime

Subprime loans are loans that, prior to mid-2008, were offered to certain customers with one or more high risk characteristics, including but not limited to: (i) unreliable or poor payment histories; (ii) a high LTV ratio of greater than 80% (without borrower-paid mortgage insurance); (iii) a high debt-to-income ratio; (iv) an occupancy type for the loan is other than the borrower's primary residence; or (v) a history of delinquencies or late payments on the loan.

**MREL:** Minimum requirements for own funds and eligible liabilities

MSA: Metropolitan statistical areas

MSR: Mortgage servicing rights

**Multi-asset:** Any fund or account that allocates assets under management to more than one asset class.

**NA:** Data is not applicable or available for the period presented.

NAV: Net Asset Value

**Net Capital Rule:** Rule 15c3-1 under the Securities Exchange Act of 1934.

**Net charge-off/(recovery) rate:** Represents net charge-offs/(recoveries) (annualized) divided by average retained loans for the reporting period.

**Net interchange income** includes the following components:

- Interchange income: Fees earned by credit and debit card issuers on sales transactions.
- **Rewards costs:** The cost to the Firm for points earned by cardholders enrolled in credit card rewards programs generally tied to sales transactions.
- **Partner payments:** Payments to co-brand credit card partners based on the cost of loyalty program rewards earned by cardholders on credit card transactions.

**Net mortgage servicing revenue:** Includes operating revenue earned from servicing third-party mortgage loans, which is recognized over the period in which the service is provided; changes in the fair value of MSRs; the impact of risk management activities associated with MSRs; and gains and losses on securitization of excess mortgage servicing. Net mortgage servicing revenue also includes gains and losses on sales and lower of cost or fair value adjustments of certain repurchased loans insured by U.S. government agencies.

**Net revenue rate:** Represents Card Services net revenue (annualized) expressed as a percentage of average loans for the period.

**Net yield on interest-earning assets:** The average rate for interest-earning assets less the average rate paid for all sources of funds.

NFA: National Futures Association

NM: Not meaningful

NOL: Net operating loss

**Nonaccrual loans:** Loans for which interest income is not recognized on an accrual basis. Loans (other than credit card loans and certain consumer loans insured by U.S. government agencies) are placed on nonaccrual status when full payment of principal and interest is not expected, regardless of delinquency status, or when principal and interest have been in default for a period of 90 days or more unless the loan is both well-secured and in the process of collection. Collateral-dependent loans are typically maintained on nonaccrual status.

**Nonperforming assets:** Nonperforming assets include nonaccrual loans, nonperforming derivatives and certain assets acquired in loan satisfactions, predominantly real estate owned and other commercial and personal property.

NSFR: Net Stable Funding Ratio

OAS: Option-adjusted spread

OCC: Office of the Comptroller of the Currency

OCI: Other comprehensive income/(loss)

**OPEB:** Other postretirement employee benefit

**Over-the-counter ("OTC") derivatives:** Derivative contracts that are negotiated, executed and settled bilaterally between two derivative counterparties, where one or both counterparties is a derivatives dealer.

#### Over-the-counter cleared ("OTC-cleared") derivatives:

Derivative contracts that are negotiated and executed bilaterally, but subsequently settled via a central clearing house, such that each derivative counterparty is only exposed to the default of that clearing house.

**Overhead ratio:** Noninterest expense as a percentage of total net revenue.

Parent Company: JPMorgan Chase & Co.

**Participating securities:** Represents unvested share-based compensation awards containing nonforfeitable rights to dividends or dividend equivalents (collectively, "dividends"), which are included in the earnings per share calculation using the two-class method. JPMorgan Chase grants RSUs to certain employees under its share-based compensation programs, which entitle the recipients to receive nonforfeitable dividends during the vesting period on a basis equivalent to the dividends paid to holders of common stock. These unvested awards meet the definition of participating securities. Under the two-class method, all earnings (distributed and undistributed) are allocated to each class of common stock and participating securities, based on their respective rights to receive dividends.

PCAOB: Public Company Accounting Oversight Board

**PCD: "Purchased credit deteriorated"** assets represent acquired financial assets that as of the date of acquisition have experienced a more-than-insignificant deterioration in credit quality since origination, as determined by the Firm.

PD: Probability of default

**Pillar 1:** The Basel framework consists of a three "Pillar" approach. Pillar 1 establishes minimum capital requirements, defines eligible capital instruments, and prescribes rules for calculating RWA.

**Pillar 3:** The Basel framework consists of a three "Pillar" approach. Pillar 3 encourages market discipline through disclosure requirements which allow market participants to assess the risk and capital profiles of banks.

**PPP:** Paycheck Protection Program under the Small Business Association ("SBA")

**PRA:** Prudential Regulation Authority

**Pre-provision profit/(loss):** Represents total net revenue less noninterest expense. The Firm believes that this financial measure is useful in assessing the ability of a lending institution to generate income in excess of its provision for credit losses.

**Pre-tax margin:** Represents income before income tax expense divided by total net revenue, which is, in management's view, a comprehensive measure of pretax performance derived by measuring earnings after all costs are taken into consideration. It is one basis upon which management evaluates the performance of AWM against the performance of their respective competitors.

**Principal transactions revenue:** Principal transactions revenue is driven by many factors, including:

- the bid-offer spread, which is the difference between the price at which a market participant is willing and able to sell an instrument to the Firm and the price at which another market participant is willing and able to buy it from the Firm, and vice versa; and
- realized and unrealized gains and losses on financial instruments and commodities transactions, including those accounted for under the fair value option, primarily used in client-driven market-making activities.
- Realized gains and losses result from the sale of instruments, closing out or termination of transactions, or interim cash payments.
- Unrealized gains and losses result from changes in valuation.

In connection with its client-driven market-making activities, the Firm transacts in debt and equity instruments, derivatives and commodities, including physical commodities inventories and financial instruments that reference commodities.

Principal transactions revenue also includes realized and unrealized gains and losses related to:

- derivatives designated in qualifying hedge accounting relationships, primarily fair value hedges of commodity and foreign exchange risk;
- derivatives used for specific risk management purposes, primarily to mitigate credit, foreign exchange and interest rate risks.

**Production revenue:** Includes fees and income recognized as earned on mortgage loans originated with the intent to sell, and the impact of risk management activities associated with the mortgage pipeline and warehouse loans. Production revenue also includes gains and losses on sales and lower of cost or fair value adjustments on mortgage loans held-for-sale (excluding certain repurchased loans insured by U.S. government agencies), and changes in the fair value of financial instruments measured under the fair value option.

PSU(s): Performance share units

**Regulatory VaR:** Daily aggregated VaR calculated in accordance with regulatory rules.

REO: Real estate owned

**Reported basis:** Financial statements prepared under U.S. GAAP, which excludes the impact of taxable-equivalent adjustments.

**Retained loans:** Loans that are held-for-investment (i.e., excludes loans held-for-sale and loans at fair value).

**Revenue wallet:** Proportion of fee revenue based on estimates of investment banking fees generated across the industry (i.e., the revenue wallet) from investment banking transactions in M&A, equity and debt underwriting, and loan syndications. Source: Dealogic, a third-party provider of investment banking competitive analysis and volume-based league tables for the above noted industry products.

**RHS:** Rural Housing Service of the U.S. Department of Agriculture

ROA: Return on assets

**ROE:** Return on equity

ROTCE: Return on tangible common equity

ROU assets: Right-of-use assets

RSU(s): Restricted stock units

**RWA: "Risk-weighted assets"**: Basel III establishes two comprehensive approaches for calculating RWA (a Standardized approach and an Advanced approach) which include capital requirements for credit risk, market risk, and in the case of Basel III Advanced, also operational risk. Key differences in the calculation of credit risk RWA between the Standardized and Advanced approaches are that for Basel III Advanced, credit risk RWA is based on risk-sensitive approaches which largely rely on the use of internal credit models and parameters, whereas for Basel III Standardized, credit risk RWA is generally based on supervisory riskweightings which vary primarily by counterparty type and asset class. Market risk RWA is calculated on a generally consistent basis between Basel III Standardized and Basel III Advanced.

S&P: Standard and Poor's

SAR as it pertains to Hong Kong: Special Administrative Region

SAR(s) as it pertains to employee stock awards: Stock appreciation rights

**SCB:** Stress capital buffer

**Scored portfolios:** Consumer loan portfolios that predominantly include residential real estate loans, credit card loans, auto loans to individuals and certain small business loans.

SEC: U.S. Securities and Exchange Commission

Securities financing agreements: Include resale, repurchase, securities borrowed and securities loaned agreements

**Securitized Products Group:** Comprised of Securitized Products and tax-oriented investments.

**Seed capital:** Initial JPMorgan capital invested in products, such as mutual funds, with the intention of ensuring the fund is of sufficient size to represent a viable offering to clients, enabling pricing of its shares, and allowing the manager to develop a track record. After these goals are achieved, the intent is to remove the Firm's capital from the investment.

**Shelf securities:** Securities registered with the SEC under a shelf registration statement that have not been issued, offered or sold. These securities are not included in league tables until they have actually been issued.

Single-name: Single reference-entities

SLR: Supplementary leverage ratio

SMBS: Stripped mortgage-backed securities

**SOFR:** Secured Overnight Financing Rate

SPEs: Special purpose entities

**Structural interest rate risk:** Represents interest rate risk of the non-trading assets and liabilities of the Firm.

**Structured notes:** Structured notes are financial instruments whose cash flows are linked to the movement in one or more indexes, interest rates, foreign exchange rates, commodities prices, prepayment rates, underlying reference pool of loans or other market variables. The notes typically contain embedded (but not separable or detachable) derivatives. Contractual cash flows for principal, interest, or both can vary in amount and timing throughout the life of the note based on non-traditional indexes or non-traditional uses of traditional interest rates or indexes.

**Taxable-equivalent basis:** In presenting results on a managed basis, the total net revenue for each of the business segments and the Firm is presented on a tax-equivalent basis. Accordingly, revenue from investments that receive tax credits and tax-exempt securities is presented in managed basis results on a level comparable to taxable investments and securities; the corresponding income tax impact related to tax-exempt items is recorded within income tax expense.

TBVPS: Tangible book value per share

TCE: Tangible common equity

**TDR: "Troubled debt restructuring"** applies to loan modifications granted prior to January 1, 2023 and is deemed to occur when the Firm modifies the original terms of a loan agreement by granting a concession to a borrower that is experiencing financial difficulty. Loans with shortterm and other insignificant modifications that are not considered concessions are not TDRs.

TLAC: Total Loss Absorbing Capacity

**U.K.**: United Kingdom

**Unaudited:** Financial statements and/or information that have not been subject to auditing procedures by an independent registered public accounting firm.

U.S.: United States of America

**U.S. GAAP:** Accounting principles generally accepted in the U.S.

**U.S. government agencies:** U.S. government agencies include, but are not limited to, agencies such as Ginnie Mae and FHA, and do not include Fannie Mae and Freddie Mac which are U.S. government-sponsored enterprises ("U.S. GSEs"). In general, obligations of U.S. government agencies are fully and explicitly guaranteed as to the timely payment of principal and interest by the full faith and credit of the U.S. government in the event of a default.

U.S. GSE(s): "U.S. government-sponsored enterprises" are

quasi-governmental, privately-held entities established or chartered by the U.S. government to serve public purposes as specified by the U.S. Congress to improve the flow of credit to specific sectors of the economy and provide certain essential services to the public. U.S. GSEs include Fannie Mae and Freddie Mac, but do not include Ginnie Mae or FHA. U.S. GSE obligations are not explicitly guaranteed as to the timely payment of principal and interest by the full faith and credit of the U.S. government.

U.S. Treasury: U.S. Department of the Treasury

VA: U.S. Department of Veterans Affairs

VaR: "Value-at-risk" is a measure of the dollar amount of potential loss from adverse market moves in an ordinary market environment.

VCG: Valuation Control Group

VGF: Valuation Governance Forum

VIEs: Variable interest entities

**Warehouse loans:** Consist of prime mortgages originated with the intent to sell that are accounted for at fair value and classified as loans.

# Signatures

Pursuant to the requirements of Section 13 or 15(d) of the Securities Exchange Act of 1934, the registrant has duly caused this report to be signed on behalf of the undersigned, thereunto duly authorized.

JPMorgan Chase & Co. (Registrant)

# By: /s/ JAMES DIMON

(James Dimon Chairman and Chief Executive Officer)

February 16, 2024

Pursuant to the requirements of the Securities Exchange Act of 1934, this report has been signed below by the following persons on behalf of the registrant and in the capacity and on the date indicated. JPMorgan Chase & Co. does not exercise the power of attorney to sign on behalf of any Director.

	Capacity	Date
/s/ JAMES DIMON	Director, Chairman and Chief Executive Officer	
(James Dimon)	(Principal Executive Officer)	
/s/ LINDA B. BAMMANN	Director	
(Linda B. Bammann)		
/s/ STEPHEN B. BURKE	Director	
(Stephen B. Burke)		
/s/ TODD A. COMBS	Director	
(Todd A. Combs)		
/s/ ALICIA BOLER DAVIS	Director	February 16, 2024
(Alicia Boler Davis)		
/s/ TIMOTHY P. FLYNN	Director	
(Timothy P. Flynn)		
/s/ ALEX GORSKY	Director	
(Alex Gorsky)		
/s/ MELLODY HOBSON	Director	
(Mellody Hobson)		
/s/ MICHAEL A. NEAL	Director	
(Michael A. Neal)		
/s/ PHEBE N. NOVAKOVIC	Director	
(Phebe N. Novakovic)	-	
/s/ VIRGINIA M. ROMETTY	Director	
(Virginia M. Rometty)		
/s/ MARK A. WEINBERGER	Director	
(Mark A. Weinberger)		
/s/ JEREMY BARNUM	Executive Vice President and Chief Financial Officer	
(Jeremy Barnum)	(Principal Financial Officer)	
/s/ ELENA KORABLINA	Managing Director and Firmwide Controller	
(Elena Korablina)	(Principal Accounting Officer)	

#### Exhibit 4.6

#### DESCRIPTION OF SECURITIES OF JPMORGAN CHASE & CO. REGISTERED PURSUANT TO SECTION 12 OF THE SECURITIES EXCHANGE ACT OF 1934

As of the filing date of the Annual Report on Form 10-K to which this Exhibit is attached (the "Form 10-K"), the following outstanding securities issued by JPMorgan Chase & Co. are registered pursuant to Section 12 of the Securities Exchange Act of 1934: (i) common stock; (ii) six series of preferred stock represented by depositary shares; (iii) the Alerian MLP Index ETN due May 24, 2024; (iv) JPMorgan Chase & Co.'s guarantee of the Alerian MLP Index ETNs due January 28, 2044 issued by JPMorgan Chase Financial Company LLC; and (v) JPMorgan Chase & Co.'s guarantee of the Callable Fixed Rate Notes due June 10, 2032 issued by JPMorgan Chase Financial Company LLC. All references herein to "JPMorgan Chase," "we" or "us" are to JPMorgan Chase & Co.

#### DESCRIPTION OF COMMON STOCK

The following summary is not complete. You should refer to the applicable provisions of our Restated Certificate of Incorporation and our By-laws, each of which are incorporated by reference as Exhibits to the Form 10-K, and to the Delaware General Corporation Law ("DGCL"), for a complete statement of the terms and rights of our common stock, par value \$1.00 per share, which we refer to herein as common stock. We encourage you to read our Restated Certificate of Incorporation, which we refer to herein as our certificate of incorporation, By-laws and the relevant provisions of the DGCL for additional information.

#### **Authorized Shares**

We are authorized to issue up to 9,000,000,000 shares of common stock.

#### Dividends

Holders of common stock are entitled to receive dividends if, as and when declared by our board of directors out of funds legally available for payment, subject to the rights of holders of our preferred stock.

#### **Voting Rights**

Each holder of common stock is entitled to one vote per share. Subject to the rights, if any, of the holders of any series of preferred stock under its applicable certificate of designations and applicable law, all voting rights are vested in the holders of shares of our common stock. Holders of shares of our common stock have noncumulative voting rights, which means that the holders of more than 50% of the shares voting for the election of directors can elect 100% of the directors and the holders of the remaining shares will not be able to elect any directors.

#### **Rights Upon Liquidation**

In the event of our voluntary or involuntary liquidation, dissolution or winding-up, the holders of our common stock will be entitled to share equally in any of our assets available for distribution after we have paid in full all of our debts and after the holders of all series of our outstanding preferred stock have received their liquidation preferences in full.

#### Miscellaneous

The issued and outstanding shares of common stock are fully paid and nonassessable. Holders of shares of our common stock are not entitled to preemptive rights or to the benefit of any sinking funds. Our common stock is not convertible into shares of any other class of our capital stock. Computershare Inc. is the transfer agent, registrar and dividend disbursement agent for our common stock.

#### Listing

Our common stock is listed on the New York Stock Exchange ("NYSE") under the trading symbol "JPM".

#### **DESCRIPTION OF LISTED PREFERRED STOCK**

The following summary is not complete. You should refer to our certificate of incorporation and to the Certificate of Designations, Powers, Preferences and Rights relating to each series of Listed Preferred Stock (as defined below), which we refer to herein as a certificate of designations, for the complete terms of that series of preferred stock. Copies of our certificate of incorporation and the certificate of designations for each series of Listed Preferred Stock are incorporated by reference as Exhibits to the Form 10-K. We encourage you to read our certificate of incorporation and the relevant certificates of designations for additional information.

#### **Authorized Shares**

Under our certificate of incorporation, our board of directors is authorized, without further stockholder action, to issue up to 200,000,000 shares of preferred stock, \$1 par value per share, which we refer herein to as preferred stock, in one or more series, and to determine the voting powers and the designations, preferences and relative, participating, optional or other special rights, and

qualifications, limitations or restrictions of each series. We may amend our certificate of incorporation to increase or decrease the number of authorized shares of preferred stock in a manner permitted by our certificate of incorporation and the DGCL.

## **Outstanding Preferred Stock**

As of the filing date of the Form 10-K, we have 18 series of preferred stock issued and outstanding. The shares of each series of our preferred stock are represented by depositary shares, with each depositary share representing a fractional interest in a share of preferred stock of the relevant series. Of the 18 series of our issued and outstanding preferred stock, depositary shares representing the following six series of preferred stock are registered pursuant to Section 12 of the Securities Exchange Act of 1934, with each depositary share representing a 1/400th interest in a share of preferred stock of the relevant series:

- 5.75% Non-Cumulative Preferred Stock, Series DD; a.
- 6.00% Non-Cumulative Preferred Stock, Series EE; b.
- c. 4.75 Non-Cumulative Preferred Stock, Series GG;
- d. 4.55% Non-Cumulative Preferred Stock, Series JJ;
- 4.625% Non-Cumulative Preferred Stock, Series LL; and ρ.
- f. 4.20% Non-Cumulative Preferred Stock, Series MM.

We refer to the above six series of preferred stock herein collectively as the "Listed Preferred Stock". The Listed Preferred Stock is fully paid and nonassessable.

The terms of the depositary shares are summarized below under "Description of Depositary Shares".

## Ranking

The Listed Preferred Stock ranks, as to payment of dividends and distribution of assets upon our liquidation, dissolution or windingup, on a parity with any series of preferred stock ranking on a parity with the Listed Preferred Stock and senior to our common stock and to any series of preferred stock ranking junior to the Listed Preferred Stock. The Listed Preferred Stock is subordinate to our existing and future indebtedness.

## **Dividend Rights**

Holders of the Listed Preferred Stock are entitled to receive, when, as and if declared by our board of directors or any duly authorized committee of our board, cash dividends at the rates and on the dates described below under "Specific Terms of Listed Preferred Stock". We will pay each dividend to the holders of record as they appear on our stock register on record dates determined by our board of directors or a duly authorized committee of our board. Dividends on the Listed Preferred Stock are noncumulative. If a dividend is not declared on any series of Listed Preferred Stock, because the dividends are noncumulative, then the right of holders of that series to receive that dividend will be lost, and we will have no obligation to pay the dividend for that dividend period, whether or not dividends are declared for any future dividend period.

We may not declare or pay or set aside for payment full dividends on any series of preferred stock ranking, as to dividends, equally with or junior to a series of Listed Preferred Stock unless we have previously declared and paid or set aside for payment, or we contemporaneously declare and pay or set aside for payment, full dividends on that series of Listed Preferred Stock for the most recently completed dividend period. When dividends are not paid in full on a particular series of Listed Preferred Stock and any other series of preferred stock ranking on a parity as to dividends with that series, all dividends declared and paid upon the shares of that series of Listed Preferred Stock and any other series of preferred stock ranking on a parity as to dividends with the that series will be declared and paid pro rata. For purposes of calculating the pro rata allocation of partial dividend payments, we will allocate dividend payments based on the ratio between the then-current dividends due on shares of that Listed Preferred Stock and (i) in the case of any series of non-cumulative preferred stock ranking on a parity as to dividends with that Listed Preferred Stock, the aggregate of the current and unpaid dividends due on such series of preferred stock and (ii) in the case of any series of cumulative preferred stock ranking on a parity as to dividends with that Listed Preferred Stock, the aggregate of the current and accumulated and unpaid dividends due on such series of preferred stock.

In addition, unless full dividends on all outstanding shares of the Listed Preferred Stock have been declared and paid or a sum sufficient for the payment thereof set aside for such payment in respect of the applicable most recently completed dividend period. with respect to a particular series of Listed Preferred Stock:

- no dividend (other than a dividend in common stock or in any other capital stock ranking junior to that Listed Preferred a. Stock as to dividends and upon liquidation, dissolution or winding-up) will be declared or paid or a sum sufficient for the payment thereof set aside for such payment or other distribution declared or made upon our common stock or upon any other capital stock ranking junior to that Listed Preferred Stock as to dividends or upon liquidation, dissolution or windingup, and
- no common stock or other capital stock ranking junior or equally with that Listed Preferred Stock as to dividends or upon b. liquidation, dissolution or winding-up will be redeemed, purchased or otherwise acquired for any consideration (or any moneys be paid to or made available for a sinking fund for the redemption of any shares of any such capital stock) by us, except:
  - i. by conversion into or exchange for capital stock ranking junior to that Listed Preferred Stock;
  - ii. as a result of reclassification into capital stock ranking junior to that Listed Preferred Stock;

- iii. through the use of the proceeds of a substantially contemporaneous sale of shares of capital stock ranking junior to that Listed Preferred Stock or, in the case of capital stock ranking on a parity with that Listed Preferred Stock, through the use of the proceeds of a substantially contemporaneous sale of other shares of capital stock ranking on a parity with that Listed Preferred Stock;
- iv. in the case of capital stock ranking on a parity with that Listed Preferred Stock, pursuant to pro rata offers to purchase all or a pro rata portion of the shares of that Listed Preferred Stock and such capital stock ranking on a parity with that Listed Preferred Stock;
- v. in connection with the satisfaction of our obligations pursuant to any contract entered into in the ordinary course prior to the beginning of the most recently completed dividend period; or
- vi. any purchase, redemption or other acquisition of capital stock ranking junior to that Listed Preferred Stock pursuant to any of our or our subsidiaries' employee, consultant or director incentive or benefit plans or arrangements (including any employment, severance or consulting arrangements) adopted before or after the issuance of that Listed Preferred Stock).

However, the foregoing will not restrict our ability or the ability of any of our affiliates to engage in underwriting, stabilization, market-making or similar transactions in our capital stock in the ordinary course of business. Subject to the conditions described above, and not otherwise, dividends (payable in cash, capital stock, or otherwise), as may be determined by our board of directors or a duly authorized committee of our board, may be declared and paid on our common stock and any other capital stock ranking junior to or on a parity with the Listed Preferred Stock from time to time out of any assets legally available for such payment, and the holders of the Listed Preferred Stock will not be entitled to participate in those dividends.

As used herein, "junior to a series of Listed Preferred Stock" and like terms refer to our common stock and any other class or series of our capital stock over which the Listed Preferred Stock has preference or priority, either as to dividends or upon liquidation, dissolution or winding-up, or both, as the context may require; "parity preferred stock" and "on a parity with a series of Listed Preferred Stock" and like terms refer to any class or series of our capital stock that ranks on a parity with the shares of a particular series of Listed Preferred Stock, either as to dividends or upon liquidation, dissolution or winding-up, or both, as the context may require; and "senior to a series of Listed Preferred Stock" and like terms refer to any class or series of our capital stock that ranks senior to a particular series of Listed Preferred Stock, either as to dividends or upon liquidation, dissolution or winding-up, or both, as the context may require; and "senior to a series of Listed Preferred Stock, either as to dividends or upon liquidation, dissolution or winding-up, or both, as the context may senior to a particular series of Listed Preferred Stock, either as to dividends or upon liquidation, dissolution or winding-up, or both, as the context may require; and "senior to a series of Listed Preferred Stock, either as to dividends or upon liquidation, dissolution or winding-up, or both, as the context may require.

We will compute the amount of dividends payable by annualizing the applicable dividend rate and dividing by the number of dividend periods in a year, except that the amount of dividends payable for any period greater or less than a full dividend period, other than the initial dividend period, will be computed on the basis of a 360-day year consisting of twelve 30-day months and, for any period less than a full month, the actual number of days elapsed in the period. Dollar amounts resulting from that calculation will be rounded to the nearest cent, with one-half cent being rounded upward.

## **Rights Upon Liquidation**

In the event of our voluntary or involuntary liquidation, dissolution or winding-up, holders of each series of Listed Preferred Stock will be entitled to receive and to be paid out of our assets legally available for distribution to our stockholders the amount of \$10,000 per share, plus any declared and unpaid dividends, without accumulation of undeclared dividends, before we make any distribution of assets to the holders of our common stock or any other class or series of shares ranking junior to the Listed Preferred Stock of such series. After the payment to such holders of the full preferential amounts to which they are entitled, such holders will have no right or claim to any of our remaining assets.

If, upon our voluntary or involuntary liquidation, dissolution or winding-up, we fail to pay in full the amounts payable with respect to a particular series of Listed Preferred Stock, and any stock having the same rank as that series, the holders of that series and of that other stock will share ratably in any such distribution of our assets in proportion to the full respective distributions to which they are entitled. For any series of Listed Preferred Stock, neither the sale of all or substantially all of our property or business, nor our merger or consolidation into or with any other entity will be considered a liquidation, dissolution or winding-up, voluntary of or involuntary, of us.

Because we are a holding company, our rights and the rights of our creditors and our stockholders, including the holders of the Listed Preferred Stock, to participate in the assets of any of our subsidiaries upon that subsidiary's liquidation, dissolution, winding-up or recapitalization may be subject to the prior claims of that subsidiary's creditors, except to the extent that we are a creditor with recognized claims against the subsidiary.

Holders of the Listed Preferred Stock are subordinate to all of our indebtedness and to other non-equity claims on us and our assets, including in the event that we enter into a receivership, insolvency, liquidation or similar proceeding. In addition, holders of the Listed Preferred Stock may be fully subordinated to interests held by the U.S. government in the event that we enter into a receivership, insolvency, liquidation or similar proceeding.

## Redemption

We may redeem each series of Listed Preferred Stock on the dates and at the redemption prices set forth below under "Specific Terms of Listed Preferred Stock". In addition, we may redeem each series of Listed Preferred Stock in whole, but not in part, at a

redemption price equal to \$10,000 per share (equivalent to \$25 per depositary share), plus any declared and unpaid dividends, following the occurrence of a capital treatment event. For these purposes, "capital treatment event" means the good faith determination by JPMorgan Chase that, as a result of any:

- a. amendment to, or change or any announced prospective change in, the laws or regulations of the United States or any political subdivision of or in the United States that is enacted or becomes effective after the initial issuance of any shares of such series of Listed Preferred Stock;
- b. proposed change in those laws or regulations that is announced or becomes effective after the initial issuance of any shares of such series of Listed Preferred Stock; or
- c. official administrative decision or judicial decision or administrative action or other official pronouncement interpreting or applying those laws or regulations that is announced or becomes effective after the initial issuance of any shares of such series of Listed Preferred Stock,

there is more than an insubstantial risk that JPMorgan Chase will not be entitled to treat an amount equal to the full liquidation amount of all shares of such series of Listed Preferred Stock then outstanding as "additional Tier 1 capital" (or its equivalent) for purposes of the capital adequacy guidelines or regulations of the appropriate federal banking agency, as then in effect and applicable, for as long as any share of such series of Listed Preferred Stock is outstanding. Redemption of any Listed Preferred Stock may be subject to our receipt of any required approvals from the Federal Reserve Board or any other regulatory authority. If we elect to redeem shares of a series of Listed Preferred Stock, we will provide notice by first class mail, postage prepaid, addressed to the holders of record of such shares to be redeemed. Such mailing will be at least 30 days and not more than 60 days before the date fixed for redemption. Any notice so mailed will be conclusively presumed to have been duly given, whether or not the holder receives such notice, but failure to duly give such notice by mail, or any defect in such notice or in the mailing thereof, to any holder of shares of the series designated for redemption will not affect the validity of the proceedings for the redemption of any other shares of that series. Each notice of redemption will state:

- a. the redemption date;
- b. the number of shares of the series of Listed Preferred Stock to be redeemed and, if fewer than all the shares held by such holder are to be redeemed, the number of such shares to be redeemed from such holder;
- c. the redemption price;
- d. the place or places where the certificates representing such shares are to be surrendered for payment of the redemption price; and
- e. that dividends on the shares to be redeemed will cease to accrue on the redemption date.

Notwithstanding the foregoing, if the series of Listed Preferred Stock is held in book-entry form through The Depository Trust Company, or "DTC", we may give such notice in any manner permitted or required by DTC. For each series of Listed Preferred Stock, neither the holders of a series nor the holders of the related depositary shares have the right to require redemption of such series of Listed Preferred Stock.

In the case of any redemption of only part of the shares a series of Listed Preferred Stock at the time outstanding, the shares of the series to be redeemed will be selected either pro rata from the holders of record of that series in proportion to the number of shares held by such holders or by lot. From and after the redemption date, dividends will cease to accumulate on the shares of Listed Preferred Stock called for redemption up to the redemption date and all rights of the holders of those shares, except the right to receive the redemption price, will cease.

In the event that we fail to pay full dividends, including accumulated but unpaid dividends, if any, on any series of Listed Preferred Stock, we may not redeem that series in part and we may not purchase or acquire any shares of that series, except by a purchase or exchange offer made on the same terms to all holders of that series.

## **Preemptive and Conversion Rights**

The Listed Preferred Stock is not subject to any preemptive rights and is not convertible into property or shares of any other class or series of our capital stock.

#### Depositary, Transfer Agent, and Registrar

Computershare Inc. is the depositary, transfer agent and registrar for each series of the Listed Preferred Stock and the related depositary shares.

#### **Voting Rights**

Except as indicated below or except as expressly required by applicable law, the holders of the Listed Preferred Stock are not entitled to vote. Each share of Listed Preferred Stock a series is entitled to one vote on matters on which holders of that series are entitled to vote. The voting power of each series of Listed Preferred Stock depends on the number of shares in that series, and not on the aggregate liquidation preference or initial offering price of the shares of that series.

If, at any time or times, the equivalent of an aggregate of six quarterly dividends, whether or not consecutive, for any series of Listed Preferred Stock has not been paid, the number of directors constituting our board of directors will be automatically increased by two and the holders of each outstanding series of Listed Preferred Stock with such voting rights, together with holders of such other

shares of any other class or series of parity preferred stock outstanding at the time upon which like voting rights have been conferred and are exercisable, which we refer to as "voting parity stock," voting together as a class, will be entitled to elect those additional two directors, which we refer to as "preferred directors," at that annual meeting and at each subsequent annual meeting of stockholders until full dividends have been paid for at least four quarterly consecutive dividend periods. At that time such right will terminate, except as expressly provided in the applicable certificate of designations or by law, subject to revesting. Upon any termination of the right of the holders of the Listed Preferred Stock and voting parity stock as a class to vote for directors as provided above, the preferred directors will cease to be qualified as directors, the term of office of all preferred directors then in office will terminate immediately and the authorized number of directors will be reduced by the number of preferred directors elected. Any preferred director may be removed and replaced at any time, with cause as provided by law or without cause by the affirmative vote of the holders of shares of the Listed Preferred Stock, voting together as a class with the holders of shares of voting parity stock, to the extent the voting rights of such holders described above are then exercisable. Any vacancy created by removal with or without cause may be filled only as described in the preceding sentence. If the office of any preferred director becomes vacant for any reason other than removal, the remaining preferred director may choose a successor who will hold office for the unexpired term in respect of which such vacancy occurred.

So long as any shares of a particular series of Listed Preferred Stock remains outstanding, we will not, without the affirmative vote of the holders of at least 66 2/3% in voting power of that series and any voting parity stock, voting together as a class, authorize, create or issue any capital stock ranking senior to that series as to dividends or upon liquidation, dissolution or winding-up, or reclassify any authorized capital stock into any such shares of such capital stock or issue any obligation or security convertible into or evidencing the right to purchase any such shares of capital stock. So long as any shares of a particular series of Listed Preferred Stock remain outstanding, we will not, without the affirmative vote of the holders of at least 66 2/3% in voting power of that series, amend, alter or repeal any provision of the applicable certificate of designations or our certificate of incorporation, including by merger, consolidation or otherwise, so as to adversely affect the powers, preferences or special rights of that series.

Notwithstanding the foregoing, none of the following will be deemed to adversely affect the powers, preferences or special rights of any series of Listed Preferred Stock:

- a. any increase in the amount of authorized common stock or authorized preferred stock, or any increase or decrease in the number of shares of any series of preferred stock, or the authorization, creation and issuance of other classes or series of capital stock, in each case ranking on a parity with or junior to that series of Listed Preferred Stock as to dividends or upon liquidation, dissolution or winding-up;
- b. a merger or consolidation of JPMorgan Chase with or into another entity in which the shares of that series remain outstanding; and
- c. a merger or consolidation of JPMorgan Chase with or into another entity in which the shares of the that series are converted into or exchanged for preference securities of the surviving entity or any entity, directly or indirectly, controlling such surviving entity and such new preference securities have powers, preferences and special rights that are not materially less favorable than that series;

provided that if the amendment would adversely affect such series but not any other series of preferred stock outstanding, then the amendment will only need to be approved by holders of at least two-thirds of the shares of the series of Listed Preferred Stock adversely affected.

In exercising the voting rights described above or when otherwise granted voting rights by operation of law or by us, each share of Listed Preferred Stock with respect to a series will be entitled to one vote (equivalent to 1/400<sup>th</sup> of a vote per relevant depositary share).

If we redeem or call for redemption all outstanding shares of a series of Listed Preferred Stock and irrevocably deposit in trust sufficient funds to effect such redemption, at or prior to the time when the act with respect to which such vote would otherwise be required or upon which the holders of such series will be entitled to vote will be effected, the voting provisions described above will not apply.

Our board of directors may also from time to time, without notice to or consent of holders of a series of Listed Preferred Stock, issue additional shares of such series. Delaware law provides that the holders of preferred stock will have the right to vote separately as a class on any amendment to our certificate of incorporation (including any certificate of designations) that would increase or decrease the aggregate number of authorized shares of such class, increase or decrease the par value of such class or adversely affect the powers, preferences and special rights of the shares of preferred stock. Notwithstanding the foregoing, as permitted by law, our certificate of incorporation provides that any increase or decrease in our authorized capital stock may be adopted by the affirmative vote of holders of capital stock representing not less than a majority of the voting power represented by the outstanding shares of our capital stock entitled to vote. If any proposed amendment would alter or change the powers, preferences or special rights of one or more series of preferred stock so as to affect them adversely, but would not so affect the entire class of preferred stock, only the

shares of the series so affected will be considered a separate class for purposes of this vote on the amendment. This right is in addition to any voting rights that may be provided for in our certificate of incorporation (including any certificate of designations). Under regulations adopted by the Federal Reserve Board, if the holders of any series of our preferred stock become entitled to vote for the election of directors because dividends on that series are in arrears, that series may then be deemed a "class of voting securities." In such a case, a holder of 25% or more of the series, or a holder of 5% or more if that holder would also be considered to exercise a "controlling influence" over JPMorgan Chase, may then be subject to regulation as a bank holding company in accordance with the Bank Holding Company Act. In addition, (1) any other bank holding company may be required to obtain the prior approval of the Federal Reserve Board to acquire or retain 5% or more of that series, and (2) any person other than a bank holding company may be required to provide notice to the Federal Reserve Board prior to acquiring or retaining 10% or more of that series.

#### **Description of Depositary Shares**

The following summary of the terms of the depositary shares representing each series of the Listed Preferred Stock is not complete. You should refer to each of the deposit agreements among us, the depositary, and the holders from time to time of the depositary receipts evidencing the depositary shares relating to each series of the Listed Preferred Stock for the complete terms of those depositary shares. Each of those deposit agreements has been filed as an exhibit to a Current Report on Form 8-K filed in connection with the issuance of the depositary shares representing each series of the Listed Preferred Stock.

*General.* Each depositary share represents a 1/400<sup>th</sup> interest in a share of the relevant series of Listed Preferred Stock, and is evidenced by depositary receipts. In connection with the issuance of each series of Listed Preferred Stock, we deposited shares of that series of Listed Preferred Stock with Computershare Inc., as depositary under the deposit agreement relating to that series of Listed Preferred Stock. Subject to the terms of each deposit agreement, the depositary shares are entitled to all the powers, preferences and special rights of the relevant series of Listed Preferred Stock, as applicable, in proportion to the applicable fraction of a share of Listed Preferred Stock those depositary shares represent.

*Dividends and Other Distributions*. Each dividend payable on a depositary share will be in an amount equal to 1/400<sup>th</sup> of the dividend declared and payable on the related share of the Listed Preferred Stock.

The depositary will distribute all dividends and other cash distributions received on the relevant series of Listed Preferred Stock to the holders of record of the related depositary receipts in proportion to the number of depositary shares held by each holder. In the event of a distribution other than in cash, the depositary will distribute property received by it to the holders of record of the depositary receipts as nearly as practicable in proportion to the number of depositary shares held by each holder, unless the depositary determines that this distribution is not feasible, in which case the depositary may, with our approval, adopt a method of distribution that it deems practicable, including the sale of the property and distribution of the net proceeds of that sale to the holders of the depositary receipts.

Record dates for the payment of dividends and other matters relating to the depositary shares will be the same as the corresponding record dates for the related shares of Listed Preferred Stock.

The amount paid as dividends or otherwise distributable by the depositary with respect to the depositary shares or the underlying Listed Preferred Stock will be reduced by any amounts required to be withheld by us or the depositary on account of taxes or other governmental charges.

*Redemption of Depositary Shares.* If we redeem a series of Listed Preferred Stock, in whole or from time to time in part, the corresponding depositary shares also will be redeemed with the proceeds received by the depositary from the redemption of the Listed Preferred Stock held by the depositary. The redemption price per depositary share will be 1/400<sup>th</sup> of the redemption price per share payable with respect to the Listed Preferred Stock, plus any declared and unpaid dividends, without accumulation of undeclared dividends.

If we redeem shares of a series of Listed Preferred Stock held by the depositary, the depositary will redeem, as of the same redemption date, the number of depositary shares representing those shares of the Listed Preferred Stock so redeemed. If we redeem less than all of the outstanding depositary shares, the depositary will select pro rata or by lot those depositary shares to be redeemed. The depositary will mail notice of redemption to record holders of the depositary receipts not less than 30 and not more than 60 days prior to the date fixed for redemption of the Listed Preferred Stock and the related depositary shares. The redemption of depositary shares that are held in book-entry form through DTC will be effected in accordance with the applicable procedures of DTC.

*Voting the Listed Preferred Stock.* Because each depositary share represents a 1/400<sup>th</sup> interest in a share of Listed Preferred Stock, holders of depositary receipts will be entitled to 1/400<sup>th</sup> of a vote per depositary share under those limited circumstances in which holders of the Listed Preferred Stock are entitled to a vote.

When the depositary receives notice of any meeting at which the holders of a series of Listed Preferred Stock are entitled to vote, the depositary will mail the information contained in the notice to the record holders of the depositary shares relating to that Listed Preferred Stock. Each record holder of the depositary shares on the record date, which will be the same date as the record date for the applicable Listed Preferred Stock, may instruct the depositary to vote the amount of the Listed Preferred Stock represented by the holder's depositary shares. To the extent practicable, the depositary will vote the amount of the Listed Preferred Stock represented by depositary shares in accordance with the instructions it receives. We will agree to take all actions that the depositary determines are necessary to enable the depositary to vote as instructed. If the depositary does not receive specific instructions from the holders of any depositary shares representing the Listed Preferred Stock, it will abstain from voting with respect to such shares.

*Withdrawal of Listed Preferred Stock.* Underlying shares of Listed Preferred Stock may be withdrawn from the depositary arrangement upon surrender of depositary receipts at the depositary's office and upon payment of the taxes, charges and fees provided for in the deposit agreement. Subject to the terms of the relevant deposit agreement, the holder of depositary receipts will receive the appropriate number of shares of Listed Preferred Stock represented by such depositary shares. Only whole shares of Listed Preferred Stock may be withdrawn; if a holder holds an amount other than a whole multiple of 400 depositary shares, the depositary will deliver along with the withdrawn shares of Listed Preferred Stock a new depositary receipt evidencing the excess number of depositary shares. Holders of withdrawn shares of Listed Preferred Stock will not be entitled to redeposit such shares or to receive depositary shares.

*Form and Notices.* Each series of Listed Preferred Stock was issued in registered form to the depositary, and the depositary shares representing that Listed Preferred Stock were issued in book-entry only form through DTC. The depositary will forward to the holders of depositary shares all reports, notices, and communications from us that are delivered to the depositary and that we are required to furnish to the holders of the Listed Preferred Stock.

Amendment and Termination of the Deposit Agreement. We and the depositary may amend any form of depositary receipt evidencing depositary shares and any provision of any deposit agreement at any time regarding any depositary shares. However, any amendment that materially and adversely alters the rights of the holders of depositary shares representing a particular series of Listed Preferred Stock or would be materially and adversely inconsistent with the rights granted to holders of that underlying Listed Preferred Stock pursuant to our certificate of incorporation will not be effective unless the amendment has been approved by the holders of at least a majority of the related depositary shares then outstanding. The deposit agreement relating to the depositary shares representing a particular series of Listed Preferred Stock may be terminated by us or by the depositary only if:

- a. all such outstanding depositary shares have been redeemed; or
- b. there has been a final distribution of the relevant underlying Listed Preferred Stock in connection with our liquidation, dissolution or winding up and the preferred stock has been distributed to the holders of depositary receipts.

*Charges of Depositary.* We will pay all transfer and other taxes and governmental charges arising solely from the existence of the depositary arrangements regarding any depositary shares. We also pay charges of the depositary in connection with the initial deposit of each series of Listed Preferred Stock and any redemption of the Listed Preferred Stock. Holders of depositary receipts will pay transfer and other taxes and governmental charges and other charges with respect to their depositary receipts as expressly provided in the deposit agreement.

*Resignation and Removal of Depositary*. With respect to the depositary shares representing each series of Listed Preferred Stock, the depositary may resign at any time by delivering a notice to us of its election to do so. We may remove the depositary at any time. Any such resignation or removal will take effect upon the appointment of a successor depositary and its acceptance of its appointment. We must appoint a successor depositary within 60 days after delivery of the notice of resignation or removal.

*Miscellaneous*. The depositary will forward to holders of applicable depositary receipts all reports and communications from us that we deliver to the depositary and that we are required to furnish to the holders of the relevant Listed Preferred Stock.

Neither we nor the depositary will be liable if either of us is prevented or delayed by law or any circumstance beyond our control in performing our respective obligations under any deposit agreement. Our obligations and those of the depositary will be limited to performing in good faith our respective duties under any deposit agreement. Neither we nor the depositary will be obligated to prosecute or defend any legal proceeding relating to any depositary shares or Listed Preferred Stock unless satisfactory indemnity is furnished. We and the depositary may rely upon written advice of counsel or accountants, or upon information provided by persons presenting preferred stock for deposit, holders of depositary receipts or other persons we believe to be competent, and on documents we believe to be genuine.

## **Specific Terms of Listed Preferred Stock**

5.75% Non-Cumulative Preferred Stock, Series DD

On September 21, 2018, we issued an aggregate of 169,625 shares of 5.75% Non-Cumulative Preferred Stock, Series DD, \$1 par value, with a liquidation preference of \$10,000 per share (the "Series DD Preferred Stock"). Shares of the Series DD Preferred Stock are represented by depositary shares, each representing a 1/400th interest in a share of preferred stock of the series. *Dividends*. Dividends on the Series DD Preferred Stock are payable when, as, and if declared by our board of directors or a duly authorized committee of our board, at a rate of 5.75% per annum, payable quarterly in arrears, on March 1, June 1, September 1 and December 1 of each year, beginning on December 1, 2018. Dividends on the Series DD Preferred Stock are neither mandatory nor cumulative.

*Redemption.* The Series DD Preferred Stock may be redeemed on any dividend payment date on or after December 1, 2023, in whole or from time to time in part, at a redemption price equal to \$10,000 per share (equivalent to \$25 per depositary share), plus any declared and unpaid dividends. We may also redeem the Series DD Preferred Stock following the occurrence of a "capital treatment event," as described above.

*Listing*. The depositary shares representing the Series DD Preferred Stock are listed on the NYSE under the trading symbol "JPM PR D".

## 6.00% Non-Cumulative Preferred Stock, Series EE

On January 24, 2019, we issued an aggregate of 185,000 shares of 6.00% Non-Cumulative Preferred Stock, Series EE, \$1 par value, with a liquidation preference of \$10,000 per share (the "Series EE Preferred Stock"). Shares of the Series EE Preferred Stock are represented by depositary shares, each representing a 1/400th interest in a share of preferred stock of the series. *Dividends*. Dividends on the Series EE Preferred Stock are payable when, as, and if declared by our board of directors or a duly authorized committee of our board, at a rate of 6.00% per annum, payable quarterly in arrears, on March 1, June 1, September 1 and December 1 of each year, beginning on June 1, 2019. Dividends on the Series EE Preferred Stock are neither mandatory nor cumulative.

*Redemption.* The Series EE Preferred Stock may be redeemed on any dividend payment date on or after March 1, 2024, in whole or from time to time in part, at a redemption price equal to \$10,000 per share (equivalent to \$25 per depositary share), plus any declared and unpaid dividends. We may also redeem the Series EE Preferred Stock following the occurrence of a "capital treatment event," as described above.

Listing. The depositary shares representing the Series EE Preferred Stock are listed on the NYSE under the trading symbol "JPM PR C".

## 4.75% Non-Cumulative Preferred Stock, Series GG

On November 7, 2019, we issued an aggregate of 90,000 shares of 4.75% Non-Cumulative Preferred Stock, Series GG, \$1 par value, with a liquidation preference of \$10,000 per share (the "Series GG Preferred Stock"). Shares of the Series GG Preferred Stock are represented by depositary shares, each representing a 1/400th interest in a share of preferred stock of the series. *Dividends*. Dividends on the Series GG Preferred Stock are payable when, as, and if declared by our board of directors or a duly authorized committee of our board, at a rate of 4.75% per annum, payable quarterly in arrears, on March 1, June 1, September 1 and December 1 of each year, beginning on March 1, 2020. Dividends on the Series GG Preferred Stock are neither mandatory nor cumulative.

*Redemption.* The Series GG Preferred Stock may be redeemed on any dividend payment date on or after December 1, 2024, in whole or from time to time in part, at a redemption price equal to \$10,000 per share (equivalent to \$25 per depositary share), plus any declared and unpaid dividends. We may also redeem the Series GG Preferred Stock following the occurrence of a "capital treatment event," as described above.

Listing. The depositary shares representing the Series GG Preferred Stock are listed on the NYSE under the trading symbol "JPM PR J".

## 4.55% Non-Cumulative Preferred Stock, Series JJ;

On March 17, 2021, we issued an aggregate of 150,000 shares of 4.55% Non-Cumulative Preferred Stock, Series JJ, \$1 par value, with a liquidation preference of \$10,000 per share (the "Series JJ Preferred Stock"). Shares of the Series JJ Preferred Stock are represented by depositary shares, each representing a 1/400th interest in a share of preferred stock of the series. *Dividends*. Dividends on the Series JJ Preferred Stock are payable when, as, and if declared by our board of directors or a duly authorized committee of our board, at a rate of 4.55% per annum, payable quarterly in arrears, on March 1, June 1, September 1 and December 1 of each year, beginning on June 1, 2021. Dividends on the Series JJ Preferred Stock are neither mandatory nor cumulative.

*Redemption.* The Series JJ Preferred Stock may be redeemed on any dividend payment date on or after June 1, 2026, in whole or from time to time in part, at a redemption price equal to \$10,000 per share (equivalent to \$25 per depositary share), plus any

declared and unpaid dividends. We may also redeem the Series JJ Preferred Stock following the occurrence of a "capital treatment event," as described above.

*Listing*. The depositary shares representing the Series JJ Preferred Stock are listed on the NYSE under the trading symbol "JPM PR K". **4.625%** *Non-Cumulative Preferred Stock, Series LL* 

On May 20, 2021, we issued an aggregate of 185,000 shares of 4.625% Non-Cumulative Preferred Stock, Series LL, \$1 par value, with a liquidation preference of \$10,000 per share (the "Series LL Preferred Stock"). Shares of the Series LL Preferred Stock are represented by depositary shares, each representing a 1/400th interest in a share of preferred stock of the series.

*Dividends*. Dividends on the Series LL Preferred Stock are payable when, as, and if declared by our board of directors or a duly authorized committee of our board, at a rate of 4.625% per annum, payable quarterly in arrears, on March 1, June 1, September 1 and December 1 of each year, beginning on September 1, 2021. Dividends on the Series LL Preferred Stock are neither mandatory nor cumulative.

*Redemption.* The Series LL Preferred Stock may be redeemed on any dividend payment date on or after June 1, 2026, in whole or from time to time in part, at a redemption price equal to \$10,000 per share (equivalent to \$25 per depositary share), plus any declared and unpaid dividends. We may also redeem the Series LL Preferred Stock following the occurrence of a "capital treatment event," as described above.

Listing. The depositary shares representing the Series LL Preferred Stock are listed on the NYSE under the trading symbol "JPM PR L".

## 4.20% Non-Cumulative Preferred Stock, Series MM

On July 29, 2021, we issued an aggregate of 200,000 shares of 4.20% Non-Cumulative Preferred Stock, Series MM, \$1 par value, with a liquidation preference of \$10,000 per share (the "Series MM Preferred Stock"). Shares of the Series MM Preferred Stock are represented by depositary shares, each representing a 1/400th interest in a share of preferred stock of the series.

*Dividends*. Dividends on the Series MM Preferred Stock are payable when, as, and if declared by our board of directors or a duly authorized committee of our board, at a rate of 4.20% per annum, payable quarterly in arrears, on March 1, June 1, September 1 and December 1 of each year, beginning on December 1, 2021. Dividends on the Series MM Preferred Stock are neither mandatory nor cumulative.

*Redemption.* The Series MM Preferred Stock may be redeemed on any dividend payment date on or after September 1, 2026, in whole or from time to time in part, at a redemption price equal to \$10,000 per share (equivalent to \$25 per depositary share), plus any declared and unpaid dividends. We may also redeem the Series MM Preferred Stock following the occurrence of a "capital treatment event," as described above.

*Listing*. The depositary shares representing the Series MM Preferred Stock are listed on the NYSE under the trading symbol "JPM PR M".

## DESCRIPTION OF THE ALERIAN MLP INDEX ETNS DUE MAY 24, 2024

The following description of our Alerian MLP Index ETNs due May 24, 2024 (the "Alerian ETNs") is a summary and does not purport to be complete. It is subject to and qualified in its entirety by reference to the indenture dated May 25, 2001 (as may be amended or supplemented from time to time, the "2001 Indenture"), between JPMorgan Chase, as issuer, and Deutsche Bank Trust Company Americas (formerly known as Bankers Trust Company), as trustee (the "Trustee"), which is incorporated by reference as an Exhibit to the Form 10-K. We encourage you to read the 2001 Indenture for additional information.

#### General

In June 2012, the maximum number of Alerian ETNs authorized for issuance was set at 129,000,000, resulting in a maximum aggregate principal amount of \$2,455,722,690. All of the Alerian ETNs authorized for issuance were issued as of June 2012. 10,000,000 Alerian ETNs were retired on December 16, 2015. Accordingly, since the retirement of these notes, the maximum number of Alerian ETNs authorized for issuance is 119,000,000 with an aggregate principal amount of \$2,265,356,590, all of which has been issued and remain outstanding as of December 31, 2023.

The Alerian ETNs are linked to the Alerian MLP Index (the "Index") and are our unsecured and unsubordinated obligations and will rank *pari passu* with all of our other unsecured and unsubordinated obligations. The Alerian ETNs do not guarantee any return of principal at, or prior to, maturity or upon early repurchase. **Any payment on the Alerian ETNs is subject to the credit risk of** 

#### JPMorgan Chase & Co.

The Alerian ETNs are part of a series of our debt securities entitled "Global Medium-Term Notes, Series E" (the "Series E Notes") that we may issue under the 2001 Indenture from time to time. For more information about the Series E Notes, please see the section titled "General Terms of the Series E Notes" below.

The Alerian ETNs are not bank deposits and are not insured by the Federal Deposit Insurance Corporation or by any other governmental agency, nor are they obligations of, or guaranteed by, a bank.

Unless otherwise specified, references herein to "holders" mean those in whose names the Alerian ETNs are registered on the books that we or the Trustee, or any successor trustee, as applicable, maintain for this purpose, and not those who own beneficial interests in the Alerian ETNs (registered in street name or otherwise).

Please see "Certain Defined Terms" below for an explanation of any capitalized terms used herein that are not otherwise defined.

### The Index

The return of the Alerian ETNs is linked to the performance of the Index. The Index measures the composite performance of energyoriented Master Limited Partnerships, or MLPs, and is calculated and maintained by S&P Dow Jones Indices LLC (the "Index Calculation Agent"), in consultation with GKD Index Partners, LLC (the "Index Sponsor"), using a float-adjusted, market capitalization methodology. MLPs are limited partnerships primarily engaged in the exploration, marketing, mining, processing, production, refining, storage, or transportation of any mineral or natural resource.

### Denominations

The Alerian ETNs are denominated in U.S. dollars in minimum denominations equal to the \$19.03661 per note (the "Principal Amount"), which is the amount equal to the Initial VWAP Level (defined below), *divided* by ten.

### **Coupon Payments and the Accrued Tracking Fee**

For each Alerian ETN a holder holds on the applicable Coupon Record Date, holders will receive on each Coupon Payment Date the "Coupon Amount," which is an amount in cash equal to the difference between (a) the Reference Distribution Amount (defined below), calculated as of the corresponding Coupon Valuation Date and (b) the Accrued Tracking Fee (defined below), calculated as of the corresponding Date.

The Accrued Tracking Fee accrues on a daily basis at a rate of 0.85% per annum, applied to the Daily Note Value as of the Index Business Day immediately preceding the corresponding Coupon Valuation Date. The Daily Note Value reflects the cumulative performance of the VWAP Level of the Index since April 1, 2009, which we refer to as the Inception Date. If the Daily Note Value increases, the Accrued Tracking Fee will increase, and if the Daily Note Value decreases, the Accrued Tracking Fee will decrease. The Daily Note Value is published on the Bloomberg Professional<sup>®</sup> service ("Bloomberg") under the ticker symbol "AMJIVWAP" and on Bloomberg.com under the ticker symbol "AMJIVWAP:IND."

On any Index Business Day, the VWAP Level reflects the weighted VWAPs of the Index Components, and the VWAP of each Index Component is the volume-weighted average price of one share of that Index Component as determined by the VWAP Calculation Agent based on the Primary Exchange for that Index Component.

To the extent the Reference Distribution Amount on any Coupon Valuation Date is less than the Accrued Tracking Fee on the corresponding Coupon Valuation Date, there will be no coupon payment made on the corresponding Coupon Payment Date, and an amount equal to the difference between the Accrued Tracking Fee and the Reference Distribution Amount (the "Tracking Fee Shortfall") will be included in the Accrued Tracking Fee for the next Coupon Valuation Date. This will be in addition to the accrual at a rate of 0.85% per annum over the quarter that has elapsed since the previous date of determination. This process will be repeated to the extent necessary until the Reference Distribution Amount for a Coupon Valuation Date is greater than the Accrued Tracking Fee for the corresponding Coupon Valuation Date (which includes the accumulated Tracking Fee Shortfall from all prior quarters). This process may also restart as necessary on a subsequent Coupon Valuation Date. Coupon payments on the Alerian ETNs will be payable quarterly in arrears on the fifteenth Index Business Day following each Coupon Valuation Date, *provided* that the final Coupon Payment Date will be the Maturity Date. The final Coupon Amount will be included in the Cash Settlement Amount.

Holders will receive no coupon payment on a Coupon Payment Date if the Reference Distribution Amount on the relevant Coupon Valuation Date is less than the Accrued Tracking Fee on the relevant Coupon Valuation Date.

On each Index Business Day, the Note Calculation Agent will calculate the value of the Coupon Amount as of the immediately preceding Index Business Day as if it were a Coupon Valuation Date), which we refer to as the interim accrued Coupon Amount, and will publish the interim accrued Coupon Amount on Bloomberg under the ticker symbol "AMJEU" and on Bloomberg.com under the ticker symbol "AMJEU. While the interim accrued Coupon Amount is calculated and published in connection with each such Index Business Day, the actual Coupon Amount will be calculated and paid only once each quarter.

#### **Payment Upon Early Repurchase**

Subject to a holder's compliance with the procedures and the potential postponements and adjustments as described under "Market Disruption Events" below, that holder may submit a request once a week (generally on or before 11:00 a.m., New York City time, on Thursday) during the term of the Alerian ETNs to have us repurchase that holder's Alerian ETNs, *provided* that holder requests that we repurchase a minimum of 50,000 Alerian ETNs. If a holder requests that we repurchase that holder's Alerian ETNs, subject to the notification requirements and the other terms and conditions set forth under "Repurchase Requirements" below, for each Alerian ETN that holder will receive a cash payment on the relevant Repurchase Date equal to the Repurchase Amount. If the Repurchase Amount is \$0 or less, the payment upon early repurchase will be \$0. Because the Repurchase Amount is based on the value of the Index at the end of a five-day measurement period that begins after a repurchase request is received, holders will not know the Repurchase Amount they will receive at the time they elect to request that we repurchase their Alerian ETNs.

The Repurchase Amount is calculated by adjusting the Principal Amount to reflect:

- a. the return of the Index from the Initial VWAP Level to the Final VWAP Level;
- b. the deduction of the Accrued Tracking Fee;
- c. the deduction of the Repurchase Fee;
- d. the addition of other adjustments representing accrued but unpaid coupons, which include the following:
- a. the Coupon Amount with respect to the Coupon Valuation Date immediately preceding the applicable Repurchase Valuation Date (generally the last Index Business Day of the week in which a repurchase is requested) if, on the last Index Business Day in the Repurchase Measurement Period the Coupon Ex-Date with respect to that Coupon Amount has not yet occurred. The Repurchase Measurement Period is a five-Index Business Day period commencing on the Repurchase Valuation Date during which the Final VWAP Level will be determined;
- b. an Adjusted Coupon Amount, if any, that reflects certain cash distributions on the Index Components with ex-dividend dates from and excluding the immediately preceding Coupon Valuation Date to and including the applicable Repurchase Valuation Date, less the Accrued Tracking Fee; and
- c. certain cash distributions on the Index Components with ex-dividend dates during the Repurchase Measurement Period.

For purposes of determining the Cash Settlement Amount, the Final VWAP Level will be the arithmetic mean of the VWAP Levels measured on each Index Business Day in the Repurchase Measurement Period, as calculated by the VWAP Calculation Agent.

The Repurchase Fee Amount is equal to 0.125% of the Principal Amount, adjusted to reflect:

- a. the return of the Index from the Initial VWAP Level to the Final VWAP Level;
- b. the deduction of the Accrued Tracking Fee; and
- c. the addition of certain cash distributions on the Index Components with ex-dividend dates during the Repurchase Measurement Period.

Accordingly, the Repurchase Fee Amount will vary based on the performance of the Index, the Accrued Tracking Fee and certain cash distributions on the Index Components with ex-dividend dates during the Repurchase Measurement Period.

Holders may lose some or all of their investment upon early repurchase. Because the Accrued Tracking Fee reduces their final payment, holders will likely lose some or all of their principal amount upon early repurchase if the Final VWAP Level is less than the Initial VWAP Level or if the Final VWAP Level is not greater than the Initial VWAP Level by an amount that is sufficient to offset the negative effect of the Accrued Tracking Fee and the Repurchase Fee.

## Repurchase Requirements

To exercise the right to have us repurchase a holder's Alerian ETNs on a weekly basis, that holder must instruct that holder's broker or other person through whom that holder holds the Alerian ETNs to take the following steps:

- Send a notice of repurchase, substantially in the specified form (a "Repurchase Notice"), to us via email at ETN\_Repurchase@jpmorgan.com by no later than 11:00 a.m., New York City time, during the term of the Alerian ETNs, each week on the Business Day immediately preceding the applicable Repurchase Valuation Date (generally Thursday);
- b. If we receive that holder's Repurchase Notice by the time specified in the preceding bullet point, we will respond by sending that holder a confirmation of repurchase, substantially in the specified form (a "Repurchase Confirmation");
- c. Deliver the signed Repurchase Confirmation, in the specified form, to us via facsimile to (917) 456-3471, by 4:00 p.m., New York City time, on the Business Day on which that holder submitted that holder's Repurchase Notice. We or our affiliate must acknowledge receipt in order for that holder's Repurchase Confirmation to be effective;
- d. Instruct DTC custodian for that holder to book a delivery versus payment trade with respect to that holder's Alerian ETNs on the relevant Repurchase Valuation Date at a price equal to the applicable Repurchase Amount; and
- e. Cause that holder's DTC custodian to deliver the trade as booked for settlement via DTC at or prior to 10:00 a.m. New York City time on the relevant Repurchase Date.

Different brokerage firms may have different deadlines for accepting instructions from their customers. Accordingly, holders should consult the brokerage firm through which they own their interest in the offered Alerian ETNs in respect of such deadlines. If we do not receive a holder's Repurchase Notice by 11:00 a.m., or a holder's Repurchase Confirmation by 4:00 p.m., on the Business Day immediately preceding the applicable Repurchase Valuation Date, that holder's Repurchase Notice will not be effective and we will not repurchase that holder's Alerian ETNs on the relevant Repurchase Date.

The Note Calculation Agent will, in its sole discretion, resolve any questions that may arise as to the validity of a Repurchase Notice and the timing of receipt of a Repurchase Notice or as to whether and when the required deliveries have been made. Once given, a Repurchase Notice may not be revoked.

### Expiration of Repurchase Rights

If we do not receive a holder's Repurchase Notice by 11:00 a.m., New York City time (as described under the first bullet point in "Repurchase Requirements" above), or a holder's Repurchase Confirmation by 4:00 p.m., New York City time (as described under the third bullet point in "Repurchase Requirements" above) on the Business Day immediately preceding the applicable Repurchase Valuation Date (generally Thursday), that holder's Repurchase Notice will not be effective and we will not repurchase that holder's Alerian ETNs on the relevant Repurchase Date. Any Repurchase Notice for which we (or our affiliate) receive a valid Repurchase Confirmation in accordance with the procedures described above will be irrevocable.

### **Payment at Maturity**

For each Alerian ETN, unless earlier repurchased, holders will receive at maturity a cash payment equal to the Cash Settlement Amount. If the Cash Settlement Amount is \$0 or less, the payment at maturity will be \$0.

The Cash Settlement Amount is calculated by adjusting the Principal Amount to reflect:

- a. the return of the Index from the Initial VWAP Level to the Final VWAP Level;
- b. the addition of the final Coupon Amount, if any,
- c. the deduction of the Accrued Tracking Fee; and
- d. the addition of certain cash distributions on the Index Components with ex-dividend dates during the Final Measurement Period.

The Final Measurement Period is a five Index Business Day period near the Maturity Date of the Alerian ETNs during which the Final VWAP Level will be determined.

For purposes of determining the Cash Settlement Amount, the Final VWAP Level will be the arithmetic mean of the VWAP Levels measured on each Index Business Day in the Final Measurement Period, as calculated by the VWAP Calculation Agent. The Initial VWAP Level is the arithmetic mean of the VWAP Levels measured on each Index Business Day over a three Index Business Day period ending on the Inception Date, as calculated by the VWAP Calculation Agent.

Holders may lose some or all of their investment at maturity. Because the Accrued Tracking Fee reduces their final payment, holders will likely lose some or all of their principal amount at maturity if the Final VWAP Level is less than the Initial VWAP Level or if the Final VWAP Level is not greater than the Initial VWAP Level by an amount that is sufficient to offset the negative effects of the Accrued Tracking Fee.

#### **Note Calculation Agent**

J.P. Morgan Securities LLC, or JPMS (the "Note Calculation Agent"), will make all necessary calculations and determinations in connection with the Alerian ETNs, including calculations and determinations relating to any payments on the Alerian ETNs, other those to be made by the VWAP Calculation Agent described below.

#### **VWAP Calculation Agent**

The JPMorgan Global Index Research Group (the "VWAP Calculation Agent"), one of our affiliates, will on each day that is not a Disrupted Day (as defined below) act as the VWAP Calculation Agent. The VWAP Calculation Agent will determine the VWAP of any Index Component, the VWAP Level and the Final VWAP Level on any Index Business Day on which such VWAP, VWAP Level and Final VWAP Level are to be determined during the term of the Alerian ETNs.

#### **Market Disruption Events**

To the extent a Disrupted Day (as defined below) exists with respect to an Index Component on an Averaging Date (as defined below), the VWAP and published share weighting with respect to such Index Component (and only with respect to such Index Component) for such Averaging Date will be determined by the Note Calculation Agent or one of its affiliates on the first succeeding Index Business Day that is not a Disrupted Day (the "Deferred Averaging Date") with respect to such Index Component irrespective of whether pursuant to such determination, the Deferred Averaging Date would fall on a date originally scheduled to be an Averaging Date. For

the avoidance of doubt, if the postponement described in the preceding sentence results in the VWAP of a particular Index Component being calculated on a day originally scheduled to be an Averaging Date, for purposes of determining the VWAP Levels on the Index Business Days during the Final Measurement Period or during the Repurchase Measurement Period, as applicable, the Note Calculation Agent or one of its affiliates, as the case may be, will apply the VWAP and the published share weighting with respect to such Index Component for such Deferred Averaging Date to the calculation of the VWAP Level (i) on the date(s) of the original disruption with respect to such Index Component and (ii) such Averaging Date.

In no event, however, will any postponement pursuant to the immediately preceding paragraph result in the final Averaging Date with respect to any Index Component occurring more than three Index Business Days following the day originally scheduled to be the final Averaging Date. If the third Index Business Day following the date originally scheduled to be the final Averaging Date is not an Index Business Day or is a Disrupted Day with respect to such Index Component, the Note Calculation Agent or one of its affiliates, will determine the VWAP and share weighting with respect to any Index Component required to be determined for the purpose of calculating the applicable VWAP Level based on its good faith estimate of the VWAP and share weighting of each such Index Component that would have prevailed on the Primary Exchange on such third Index Business Day but for such suspension or limitation.

An "Averaging Date" means each of the Index Business Days during the Final Measurement Period or the Repurchase Measurement Period, as applicable, subject to adjustment as described herein.

A "Disrupted Day" with respect to any Index Component is any Index Business Day on which the Primary Exchange or any Related Exchange fails to open for trading during its regular trading session or on which a Market Disruption Event has occurred and is continuing, and, in both cases, the occurrence of which is determined by the Note Calculation Agent to have a material effect on the VWAP Level.

With respect to an Index Component, a "Market Disruption Event," means:

(a) the occurrence or existence of a condition specified below:

(i) any suspension, absence or limitation of trading on the Primary Exchange for trading in the Index Component, whether by reason of movements in price exceeding limits permitted by the Primary Exchange or otherwise;

(ii) any suspension, absence or limitation of trading on the Related Exchange for trading in futures or options contracts related to the Index Component, whether by reason of movements in price exceeding limits permitted by such Related Exchange or otherwise; or

(iii) any event (other than an event described in (b) below) that disrupts or impairs (as determined by the Note Calculation Agent) the ability of market participants in general (A) to effect transactions in, or obtain market values for the relevant Index Component or (B) to effect transactions in, or obtain market values for, futures or options contracts relating to the relevant Index Component; or

(b) the closure on any Index Business Day of the Primary Exchange or any Related Exchange prior to its Scheduled Closing Time unless such earlier closing time is announced by the Primary Exchange or such Related Exchange at least one hour prior to the earlier of (i) the actual closing time for the regular trading session on the Primary Exchange or such Related Exchange on such Index Business Day and (ii) the submission deadline for orders to be entered into the Primary Exchange or such Related Exchange system for execution at the close of trading on such Index Business Day;

in each case determined by the Note Calculation Agent in its sole discretion; and

(c) a determination by the Note Calculation Agent in its sole discretion that the applicable event described above materially interfered with our ability or the ability of any of our affiliates to adjust or unwind all or a material portion of any hedge with respect to the Alerian ETNs.

For purposes of the above definition:

(a) a limitation on the hours or number of days of trading will not constitute a Market Disruption Event if it results from an announced change in the regular business hours of the Primary Exchange or Related Exchange, and

(b) for purposes of clause (a) above, limitations pursuant to the rules of any Primary Exchange or Related Exchange similar to NYSE Rule 80B or Nasdaq Rule 4120 (or any applicable rule or regulation enacted or promulgated by any other self-regulatory organization or any government agency of scope similar to NYSE Rule 80B or Nasdaq Rule 4120 as determined by the Note Calculation Agent) on trading during significant market fluctuations will constitute a suspension, absence or material limitation of trading.

"Scheduled Closing Time" means, with respect to the Primary Exchange or the Related Exchange, on any Index Business Day, the scheduled weekday closing time of the Primary Exchange or such Related Exchange on such Index Business Day, without regard to after hours or any other trading outside of the regular trading session hours.

## Discontinuation of the Index; Alteration of Method of Calculation

If the Index Calculation Agent discontinues publication of or otherwise fails to publish the Index, or the Index Calculation Agent does not make the Index Components, their share weighting and/or the Index Divisor available to the VWAP Calculation Agent, and the Index Sponsor, the Index Calculation Agent or another entity publishes a successor or substitute index that the Note Calculation Agent determines to be comparable to the discontinued Index and for which the Index Components, their share weighting, and/or the Index Divisor are available to the VWAP Calculation Agent (such index being referred to herein as a "successor index"), then the VWAP Level for such successor index will be determined by the VWAP Calculation Agent by reference to the sum of the products of the VWAPs of the components underlying such successor index on the Primary Exchanges and each such component's respective weighting within the successor index (which sum will be adjusted by any index divisor used by such successor index) on the dates and at the times as of which the VWAP Levels for such successor index are to be determined.

Upon any selection by the Note Calculation Agent of a successor Index, the Note Calculation Agent will cause written notice thereof to be furnished to the Trustee, to us and to the holders of the Alerian ETNs.

If the Index Calculation Agent discontinues publication of the Index or does not make the Index Components, their share weightings and/or Index Divisor available to the VWAP Calculation Agent prior to, and such discontinuation or unavailability is continuing on the Calculation Date or any Index Business Day during the Final Measurement Period or during the Repurchase Measurement Period, as applicable, or any other relevant date on which the VWAP Level is to be determined and the Note Calculation Agent determines that no successor index is available at such time, or the Note Calculation Agent has previously selected a successor index and publication of such successor index is discontinued prior to, and such discontinuation is continuing on the Calculation Date or any Index Business Day during the Repurchase Measurement Period, as applicable, or any other relevant during the Repurchase Measurement Period, as applicable, or any other relevant during the Repurchase Measurement Period, as applicable, or any other relevant during the Repurchase Measurement Period, as applicable, or any other relevant date on during the Repurchase Measurement Period, as applicable, or any other relevant date on which the VWAP Level is to be determined, then the Note Calculation Agent will determine the relevant VWAP Levels using the VWAP and published share weighting of each Index Component included in the Index or successor index, as applicable, immediately prior to such discontinuation or unavailability, as adjusted for certain corporate actions. In such event, the Note Calculation Agent will cause notice thereof to be furnished to the Trustee, to us and to the holders of the Alerian ETNs.

Notwithstanding these alternative arrangements, discontinuation of the publication of the Index or successor index, as applicable, may adversely affect the value of the Alerian ETNs.

If at any time the method of calculating the Index or a successor index, or the value thereof, is changed in a material respect, or if the Index or a successor index is in any other way modified so that the VWAP Level of the Index or such successor index does not, in the opinion of the Note Calculation Agent, fairly represent the VWAP Level of the Index or such successor index had such changes or modifications not been made, then the Note Calculation Agent will make such calculations and adjustments as, in the good faith judgment of the Note Calculation Agent, may be necessary in order to arrive at a VWAP level of an index comparable to the Index or such successor index, as the case may be, as if such changes or modifications had not been made, and the Note Calculation Agent will calculate the VWAP Levels for the Index or such successor index with reference to the Index or such successor index, as adjusted. The Note Calculation Agent, as adjusted. Accordingly, if the method of calculating the Index or a successor index is modified so that the level of the Index or such successor index is a fraction of what it would have been if there had been no such modification (*e.g.*, due to a split in the index), which, in turn, causes the VWAP Level of the Index or such successor index to be a fraction of what it would have been if there had been no such modification, then the Note Calculation Agent will make such calculations and adjustments in order to arrive at a VWAP Level for the Index or such successor index as if it had not been modified (*e.g.*, as if such split had not occurred).

#### Payment upon an Event of Default

In case an event of default with respect to the Alerian ETNs shall have occurred and be continuing, the amount declared due and payable per Alerian ETN upon any acceleration of the Alerian ETNs will be determined by the Note Calculation Agent and will be an amount in cash equal to the Repurchase Amount, calculated as if the date of acceleration were the first Index Business Day in the Repurchase Measurement Period and the four Index Business Days immediately succeeding the date of acceleration were the corresponding Index Business Days in the accelerated Repurchase Measurement Period. For purposes of this calculation the Repurchase Fee Amount shall be zero.

If the maturity of the Alerian ETNs is accelerated because of an event of default as described above, we will, or will cause the Note Calculation Agent to, provide written notice to the Trustee at its New York office, on which notice the Trustee may conclusively rely, and to DTC, as holder of the Alerian ETNs, of the cash amount due with respect to the Alerian ETNs as promptly as possible and in no event later than two Business Days after the date of acceleration.

## Listing

The Alerian ETNs have been listed on the NYSE Arca under the ticker symbol "AMJ." No assurance can be given as to the continued listing of the Alerian ETNs for their term or of the liquidity or trading market for the Alerian ETNs.

### Book-Entry Only Issuance – The Depository Trust Company

DTC will act as securities depositary for the Alerian ETNs. The Alerian ETNs have been issued only as fully registered securities registered in the name of Cede & Co. (DTC's nominee). One or more fully registered global note certificates, representing the total aggregate principal amount of the Alerian ETNs, have been issued and have been deposited with DTC. We will not issue definitive notes in exchange for the global notes except in limited circumstances.

### Registrar, Transfer Agent and Paying Agent

The Bank of New York Mellon or one of its affiliates will act as registrar and transfer agent for the Alerian ETNs. The Bank of New York Mellon will also act as paying agent and may designate additional paying agents.

#### **Reissuances or Reopening Issuances**

We may in our sole discretion, "reopen" or reissue the Alerian ETNs based upon market conditions and VWAP Levels at that time. These further issuances, if any, will be consolidated to form a single sub-series with the originally issued Alerian ETNs and will have the same CUSIP number and will trade interchangeably with the Alerian ETNs immediately upon settlement. Any Alerian ETNs bearing the same CUSIP number that are issued pursuant to any future additional issuances of Alerian ETNs bearing the same CUSIP number will increase the aggregate principal amount of the outstanding Alerian ETNs. The price of any additional offering will be determined at the time of pricing of that offering.

### **Certain Defined Terms**

### Key Defined Terms

A "Business Day" means any day other than a day on which the banking institutions in The City of New York are authorized or required by law, regulation or executive order to close or a day on which transactions in dollars are not conducted.

The "Calculation Date" is May 15, 2024, unless such day is not an Index Business Day, in which case the Calculation Date will be the next Index Business Day, subject to adjustments and subject to postponement in the event of a Market Disruption Event as described under "Market Disruption Events."

The "Daily Note Value" means, as of any date of determination, an amount per Alerian ETN equal to the product of:

- a. the Principal Amount; and
- b. a fraction, the numerator of which is equal to the VWAP Level as of such date and the denominator of which is equal to the Initial VWAP Level.

An "ex-dividend date" means, with respect to a distribution on an Index Component, the first Business Day on which transactions in such Index Component trade on the Primary Exchange without the right to receive such distribution.

An "Exchange Business Day" means any day on which the primary exchange or market for trading of the Alerian ETNs is scheduled to be open for trading.

The "Final Measurement Period" means the five Index Business Days from and including the Calculation Date, subject to adjustments and subject to postponement in the event of a Market Disruption Event as described under "Market Disruption Events."

The "Final VWAP Level" is the arithmetic mean of the VWAP Levels measured on each Index Business Day in the Final Measurement Period or during any applicable Repurchase Measurement Period, as applicable, as calculated by the VWAP Calculation Agent.

An "Index Business Day" means any day on which each Primary Exchange and each Related Exchange are scheduled to be open for trading.

An "Index Component" means each energy-oriented Master Limited Partnership included in the Index (collectively, the "Index Components").

The "Index Divisor," as of any date of determination, is the divisor used by the Index Calculation Agent to calculate the level of the Index.

The "Initial Issue Date," is April 6, 2009.

The "Initial VWAP Level" is 190.36605, which is the arithmetic mean of the VWAP Levels measured on each Index Business Day during the period from and including March 30, 2009 to and including April 1, 2009, as calculated by the VWAP Calculation Agent. The "Maturity Date" is May 24, 2024, subject to postponement in the event of a Market Disruption Event as described under "Market Disruption Events."

A "Primary Exchange" means, with respect to each Index Component, the primary exchange or market of trading of such Index Component.

The "Quarterly Tracking Fee" means, as of any date of determination, an amount per Alerian ETN equal to the product of:

- a. 0.2125% (equivalent to 0.85% per annum) and
- b. the Daily Note Value as of the immediately preceding Index Business Day.

A "record date" means, with respect to a distribution on an Index Component, the date on which a holder of the Index Component must be registered as a unitholder of such Index Component in order to be entitled to receive such distribution.

A "Related Exchange" means, with respect to each Index Component, each exchange or quotation system where trading has a material effect (as determined by the Note Calculation Agent) on the overall market for futures or options contracts relating to such Index Component.

## Additional Key Coupon Payment Terms

The "Coupon Ex-Date" means, with respect to a Coupon Amount, the first Exchange Business Day on which the Alerian ETNs trade without the right to receive such Coupon Amount. Under current NYSE Arca practice, the Coupon Ex-Date will generally be the Exchange Business Day immediately preceding the applicable Coupon Record Date.

The "Coupon Payment Date" means the 15th Index Business Day following each Coupon Valuation Date, *provided* that the final Coupon Payment Date will be the Maturity Date.

The "Coupon Record Date" means the 9th Index Business Day following each Coupon Valuation Date.

The "Coupon Valuation Date" means the 15th of February, May, August and November of each calendar year during the term of the Alerian ETNs or if such date is not an Index Business Day, then the first Index Business Day following such date, beginning on May 15, 2009, provided that the final Coupon Valuation Date will be the Calculation Date.

The "Reference Distribution Amount" means:

- a. as of the first Coupon Valuation Date, an amount equal to the gross cash distributions that a Reference Holder would have been entitled to receive in respect of the Index Components held by such Reference Holder on the record date with respect to any Index Component, for those cash distributions whose ex-dividend date occurs during the period from and excluding the Initial Issue Date to and including the first Coupon Valuation Date; and
- b. as of any other Coupon Valuation Date, an amount equal to the gross cash distributions that a Reference Holder would have been entitled to receive in respect of the Index Components held by such Reference Holder on the record date with respect to any Index Component for those cash distributions whose ex-dividend date occurs during the period from and excluding the immediately preceding Coupon Valuation Date to and including such Coupon Valuation Date.

Notwithstanding the foregoing, with respect to cash distributions for an Index Component which is scheduled to be paid prior to the applicable Coupon Ex-Date, *if*, *and only if*, the issuer of such Index Component fails to pay the distribution to holders of such Index Component by the scheduled payment date for such distribution, such distribution will be assumed to be zero for the purposes of calculating the applicable Reference Distribution Amount.

The "Reference Holder" means, as of any date of determination, a hypothetical holder of a number of shares of each Index Component equal to:

- a. the published share weighting of that Index Component as of that date, *divided* by
- b. the product of:
- a. the Index Divisor as of that date, and
- b. ten.

## Additional Key Early Repurchase Terms

The "Adjusted Coupon Amount" means, with respect to any applicable Repurchase Valuation Date, a coupon payment, if any, in an amount in cash equal to the difference between:

- a. the Adjusted Reference Distribution Amount, calculated as of the applicable Repurchase Valuation Date; and
- b. the Adjusted Tracking Fee, calculated as of such Repurchase Valuation Date.

The "Adjusted Reference Distribution Amount" means, as of any applicable Repurchase Valuation Date, an amount equal to the gross cash distributions that a Reference Holder would have been entitled to receive in respect of the Index Components held by such Reference Holder on the record date with respect to any Index Component, for cash distributions with the applicable ex-dividend date occurring during the period from and excluding the immediately preceding Coupon Valuation Date (or if the Repurchase Valuation Date occurs prior to the first Coupon Valuation Date, the period from and excluding the Initial Issue Date) to and including the applicable Repurchase Valuation Date.

The "Adjusted Tracking Fee" means, as of any applicable Repurchase Valuation Date, an amount equal to:

- a. the Tracking Fee Shortfall as of the immediately preceding Coupon Valuation Date plus
- b. the product of:
- a. the Quarterly Tracking Fee as of such Repurchase Valuation Date; and
- b. a fraction, the numerator of which is the total number of calendar days from and excluding the immediately preceding Coupon Valuation Date (or if the Repurchase Valuation Date occurs prior to the first Coupon Valuation Date, the period from and excluding the Initial Issue Date) to and including such Repurchase Valuation Date, and the denominator of which is 90.

The "Repurchase Date" means the third Calculation Date following the last Index Business Day in any applicable Repurchase Measurement Period, subject to postponement in the event of a Market Disruption Event as described under "Market Disruption Events."

The "Repurchase Fee" is equal to 0.125%.

The "Repurchase Valuation Date" means the last Index Business Day of each week, generally Friday. This day is also the first Index Business Day following the date that the applicable Repurchase Notice and Repurchase Confirmation are delivered. Any applicable Repurchase Valuation Date is subject to adjustments as described under "Market Disruption Events."

## General Terms of the Series E Notes

In this "General Terms of the Series E Notes" section, all references to the "debt securities" refer to Series E Notes issued by JPMorgan Chase.

The following description of the terms of the debt securities contains certain general terms that may apply to the debt securities, including the Alerian ETNs.

We have summarized below the material provisions of the 2001 Indenture and the debt securities issued under the 2001 Indenture. These descriptions are only summaries, and each investor should refer to the 2001 Indenture, which describes completely the terms and definitions summarized below and contains additional information regarding the debt securities issued under it. Where appropriate, we use parentheses to refer you to the particular sections of the 2001 Indenture. Any reference to particular sections or defined terms of the 2001 Indenture in any statement under this heading qualifies the entire statement and incorporates by reference the applicable section or definition into that statement.

The debt securities will be our direct, unsecured general obligations and will have the same rank in liquidation as all of our other unsecured and unsubordinated debt.

We are a holding company and conduct substantially all of our operations through subsidiaries. As a result, claims of the holders of the debt securities will generally have a junior position to claims of creditors of our subsidiaries, except to the extent that JPMorgan Chase & Co. may be recognized, and receives payment, as a creditor of those subsidiaries. Claims of our subsidiaries' creditors other than JPMorgan Chase & Co. include substantial amounts of long-term debt, deposit liabilities, federal funds purchased, securities loaned or sold under repurchase agreements, commercial paper and other borrowed funds.

## Events of Default and Waivers

An "Event of Default" with respect to a series of debt securities issued under the 2001 Indenture is defined in the 2001 Indenture as:

- a. default for 30 days in the payment of interest on any debt securities of that series;
- b. default in the payment of principal or other amounts payable on any debt securities of that series when due, at maturity, upon redemption, by declaration, or otherwise;
- c. failure by us for 90 days to perform any other covenants or warranties contained in the 2001 Indenture applicable to that series after written notice has been given by the trustee to us or given by holders of at least 25% in aggregate principal amount of the outstanding securities of all series affected thereby to us and the trustee;
- d. specified events of our bankruptcy, insolvency, winding up or liquidation, whether voluntary or involuntary; or

e. any other event of default provided in the applicable supplemental indentures to the 2001 Indenture or form of security. (Section 5.01)

If a default in the payment of principal, interest or other amounts payable on the debt securities, or a failure in the performance of any covenant or agreement, or any other Event of Default provided in the applicable supplemental indentures to the 2001 Indenture or form of security, with respect to one or more (but in the case of a default in performance of a covenant or agreement, or in a manner provided in a supplemental indenture or form of security, less than all) series of debt securities occurs and is continuing, either the Trustee or the holders of not less than 25% in aggregate principal amount of the debt securities of such series then outstanding, treated as one class, by written notice, may declare the principal of all outstanding debt securities of such series and any interest accrued thereon, to be due and payable immediately. If a default in the performance of any covenant or agreement with respect to all series of debt securities, or in a manner provided in a supplemental indenture or form of security with respect to all series of debt securities, or due to specified events of our bankruptcy, insolvency, winding up or liquidation, occurs and is continuing, either the Trustee or the holders of not less than 25% in aggregate principal amount of all debt securities then outstanding, treated as one class, by written notice, may declare the principal of all outstanding debt securities then outstanding, treated as one class, by written notice, may declare the principal of all outstanding debt securities and any interest accrued thereon, to be due and payable immediately. Subject to certain conditions such declarations may be annulled and past defaults may be waived by the holders of a majority in aggregate principal amount of the outstanding debt securities of the series affected. (Sections 5.01 and 5.10)

An Event of Default with respect to one series of debt securities does not necessarily constitute an Event of Default with respect to any other series of debt securities. The 2001 Indenture requires the Trustee to provide notice of default with respect to the debt securities within 90 days, unless the default is cured, but provides that the Trustee may withhold notice to the holders of the debt securities of any default if the board of directors, the executive committee, or a trust committee of directors or Trustees and/or responsible officers of the Trustee determines in good faith that it is in the interest of the holders of the debt securities of applicable series to do so. The Trustee may not withhold notice of a default in the payment of principal of, interest on or any other amounts due under, such debt securities. (Section 5.11)

The 2001 Indenture provides that the holders of a majority in aggregate principal amount of outstanding debt securities of each series affected, with all such series voting as a single class, may direct the time, method, and place of conducting any proceeding for any remedy available to the Trustee, or exercising any trust or power conferred on the Trustee. The Trustee may decline to act if the direction is contrary to law and in certain other circumstances set forth in the 2001 Indenture. (Section 5.09) The Trustee is not obligated to exercise any of its rights or powers under the 2001 Indenture at the request or direction of the holders of debt securities unless the holders offer the Trustee security or indemnity satisfactory to it against the costs, expenses and liabilities incurred therein or thereby. (Section 6.02(d))

No holder of any debt security of any affected series has the right to institute any action for remedy unless such holder has previously given to the Trustee written notice of default, the Trustee has failed to take action for 60 days after the holders of not less than 25% in aggregate principal amount of the debt securities of each affected series make written request upon the Trustee to institute such action and have offered reasonable indemnity in connection with the same and the holders of a majority in aggregate principal amount of the debt securities of each affected series (voting as a single class) have not given direction to the Trustee that is inconsistent with the written request referred to above. (Section 5.06)

However, the right of any holder of a debt security or coupon to receive payment of the principal of and interest on that debt security or coupon on or after its due date, or to institute suit for the enforcement of any such payment, may not be impaired or affected without the consent of that holder. (Section 5.07)

The 2001 Indenture requires us to file annually with the Trustee a written statement as to whether or not we have knowledge of a default. (Section 3.05)

#### Covenant Breach

Under the 2001 Indenture, a "Covenant Breach" would occur with respect to a series of debt securities if we fail to perform or breach any of the covenants contained in the 2001 Indenture (other than a failure to pay principal or interest on the debt securities) and that failure or breach continues for 90 days after the Trustee or the holders of at least 25% in aggregate principal amount of the outstanding debt securities give written notice of that failure or breach. Neither the Trustee nor the holders of the debt securities will be entitled to accelerate the maturity of the debt securities as a result of any Covenant Breach.

If a Covenant Breach or Event of Default with respect to the debt securities occurs and is continuing, the Trustee may in its discretion proceed to protect and enforce its rights and the rights of the holders of the debt securities by such appropriate judicial proceedings as the Trustee deems most effectual to protect and enforce any such rights, whether for the specific enforcement of any covenant or

agreement in the 2001 Indenture or in aid of the exercise of any power granted in the 2001 Indenture, or to enforce any other proper remedy.

## Modification of the 2001 Indenture

The 2001 Indenture contains provisions permitting us and the Trustee to modify the 2001 Indenture or the rights of the holders of debt securities with the consent of the holders of not less than a majority in aggregate principal amount of each outstanding series of debt securities affected by the modification. Each holder of an affected debt security must consent to a modification that would:

- a. extend the final maturity date of the principal of, or of any interest on, or other amounts payable under any debt security;
- b. reduce the principal amount of, rate of interest on, or any other amounts due under any debt security;
- c. change the currency or currency unit of payment of any debt security or certain provisions of the 2001 Indenture applicable to debt securities in foreign currencies;
- d. change the method in which amounts of payments of principal, interest or other amounts are determined on any debt security;
- e. reduce any amount payable upon redemption of any debt security;
- f. adversely affect the terms on which debt securities are convertible into or exchangeable or payable in other securities, instruments, contracts, currencies, commodities or other forms of property;
- g. impair the right of a holder to institute suit for the payment of a debt security or, if the debt securities provide, any right of repurchase at the option of the holder of a debt security; or
- h. reduce the percentage of debt securities of any series, the consent of the holders of which is required for any modification. (Section 8.02)

The 2001 Indenture also permits us and the Trustee to amend the 2001 Indenture in certain circumstances without the consent of the holders of debt securities to evidence our merger or the replacement of the Trustee, to cure any ambiguity or to correct or supplement any defective or inconsistent provision, to make any change to the 2001 Indenture or our debt securities that we deem necessary or desirable and that does not materially and adversely affect the interests of holders of the debt securities and for certain other purposes. (Section 8.01)

## Consolidations, Mergers and Sales of Assets

We may not merge or consolidate with any other entity or sell, convey or transfer all or substantially all of our assets to any other entity (other than the sale, conveyance or transfer of all or substantially all of our assets to one or more of our direct or indirect subsidiaries), unless:

- a. either we are the continuing corporation or the successor entity or the entity to whom those assets are sold, conveyed or transferred is a United States corporation or limited liability company that expressly assumes the due and punctual payment of the principal of, any interest on, or any other amounts due under the debt securities issued under the 2001 Indenture and the due and punctual performance and observance of all the covenants and conditions of the 2001 Indenture binding upon us, and
- b. we or the successor entity will not, immediately after the merger or consolidation, sale, conveyance or transfer, be in default in the performance of any covenant or condition of the 2001 Indenture binding on us. (Section 9.01)

There are no covenants or other provisions in the 2001 Indenture that would afford holders of debt securities additional protection in the event of a recapitalization transaction, a change of control of JPMorgan Chase & Co. or a highly leveraged transaction. The merger covenant described above would apply only if the recapitalization transaction, change of control or highly leveraged transaction were structured to include a merger or consolidation of JPMorgan Chase & Co. or a sale or conveyance of all or substantially all of our assets. However, we may provide specific protections, such as a put right or increased interest, for particular debt securities, which we would describe in the applicable prospectus supplement.

## Concerning the Trustee, Paying Agent, Registrar and Transfer Agent

Our subsidiaries and we have a wide range of banking relationships with Deutsche Bank Trust Company Americas, The Bank of New York Mellon and The Bank of New York Mellon, London Branch. The Bank of New York Mellon and, for notes settled through Euroclear Bank SA/NV or Clearstream Banking, S.A., Luxembourg, The Bank of New York Mellon, London Branch, will be the paying agents, registrars, authenticating agents and transfer agents for debt securities issued under the 2001 Indenture.

Deutsche Bank Trust Company Americas is initially serving as the trustee for other securities issued by us or JPMorgan Financial, including the debt securities issued under the 2001 Indenture, the debt securities issued under JPMorgan Financial's indenture for debt securities, to which we are a guarantor, and the warrants issued under JPMorgan Financial's warrant indenture, to which we are a guarantor. Consequently, if an actual or potential event of default occurs with respect to any of these securities, the Trustee may be considered to have a conflicting interest for purposes of the Trust Indenture Act of 1939, as amended. In that case, the Trustee may be required to resign under the 2001 Indenture, and we would be required to appoint a successor trustee. For this purpose, a

"potential" event of default means an event that would be an event of default if the requirements for giving us default notice or for the default having to exist for a specific period of time were disregarded.

#### Governing Law and Judgments

The debt securities and the 2001 Indenture will be governed by, and construed in accordance with, the laws of the State of New York. (Section 11.08)

#### DESCRIPTION OF JPMORGAN CHASE FINANCIAL COMPANY LLC'S THE ALERIAN MLP INDEX ETNS DUE JANUARY 28, 2044, FULLY AND UNCONDITIONALLY GUARANTEED BY JPMORGAN CHASE & CO.

The following description of Alerian MLP Index ETNs due January 28, 2044 (the "2044 Alerian ETNs") is a summary and does not purport to be complete. It is subject to and qualified in its entirety by reference to the indenture dated February, 2016 (as may be amended or supplemented from time to time, the "2016 Indenture"), among JPMorgan Chase Financial Company LLC, as issuer ("JPMorgan Financial" or the "Issuer"), JPMorgan Chase, as guarantor (the "Guarantor"), and Deutsche Bank Trust Company Americas, as trustee (the "Trustee"), which is incorporated by reference as an Exhibit to the Form 10-K. We encourage you to read the 2016 Indenture for additional information.

#### General

The 2044 Alerian ETNs were originally issued on January 30, 2024 and are part of a series of JPMorgan Financial's debt securities entitled "Global Medium-Term Notes, Series A" (the "Series A Notes") that JPMorgan Financial may issue under the 2016 Indenture from time to time. For more information about the Series A Notes, please see the section titled "– Description of JPMorgan Chase Financial Company LLC's Callable Fixed Rate Notes Due June 10, 2032, Fully and Unconditionally Guaranteed by JPMorgan Chase & Co. – General Terms of the Series A Notes" below.

The 2044 Alerian ETNs are unsecured and unsubordinated obligations of JPMorgan Financial, the payment of which is fully and unconditionally guaranteed by JPMorgan Chase, the Guarantor. The 2044 Alerian ETNs will rank *pari passu* with all of JPMorgan Financial's other unsecured and unsubordinated obligations. JPMorgan Chase & Co.'s guarantee of the 2044 Alerian ETNs will rank *pari passu* with all of JPMorgan Chase & Co.'s other unsecured and unsubordinated obligations. The 2044 Alerian ETNs will rank *pari passu* with all of JPMorgan Chase & Co.'s other unsecured and unsubordinated obligations. The 2044 Alerian ETNs do not guarantee any return of principal at, or prior to, maturity or upon early redemption or repurchase. **Any payment on the 2044 Alerian ETNs is subject to the credit risk of JPMorgan Financial, as issuer of the 2044 Alerian ETNs, and JPMorgan Chase & Co., as guarantor of the 2044 Alerian ETNs.** 

The 2044 Alerian ETNs are not bank deposits and are not insured by the Federal Deposit Insurance Corporation or by any other governmental agency, nor are they obligations of, or guaranteed by, a bank.

Unless otherwise specified, references herein to "holders" mean those in whose names the 2044 Alerian ETNs are registered on the books that JPMorgan Financial or the Trustee, or any successor trustee, as applicable, maintains for this purpose, and not those who own beneficial interests in the 2044 Alerian ETNs (registered in street name or otherwise).

#### Key Terms of the 2044 Alerian ETNs

#### General

Principal Amount: \$26 per 2044 Alerian ETN (equal to the Initial VWAP Level divided by ten, rounded to the nearest cent).

*Index:* The return on the 2044 Alerian ETNs is linked to the performance of the Alerian MLP Index<sup>®</sup> (Bloomberg ticker: AMZ), which we refer to as the Index, as measured by its VWAP level, and to cash distributions on its components. See "– Terms Relating to Closing Intrinsic Note Value – VWAP Level" below.

The Index measures the composite performance of energy-oriented Master Limited Partnerships, or MLPs, that earn the majority of their cash flows from qualified activities involving energy commodities (the "Index Components") using a capped, float-adjusted, capitalization-weighted methodology. MLPs are limited partnerships primarily engaged in the exploration, marketing, mining, processing, production, refining, storage, or transportation of any mineral or natural resource. The Index is calculated and maintained by VettaFi LLC ("VettaFi").

*Coupon Payments:* For each 2044 Alerian ETN a holder holds on a Coupon Record Date, the holder will receive on the immediately following Coupon Payment Date an amount in cash equal to the Coupon Amount, if any, as of the immediately preceding Coupon Valuation Date.

*Coupon Amount:* The Coupon Amount as of any Coupon Valuation Date will equal:

- a. the Reference Distribution Amount with respect to that Coupon Valuation Date, minus
- b. the Accrued Investor Fee with respect to that Coupon Valuation Date,

provided that the Coupon Amount will not be less than \$0.

If the Reference Distribution Amount on a Coupon Valuation Date is less than the Accrued Investor Fee on that Coupon Valuation Date, an amount equal to the excess of the Accrued Investor Fee over the Reference Distribution Amount (the "Investor Fee Shortfall") will be included in the Accrued Investor Fee with respect to the next Coupon Valuation Date.

The Accrued Investor Fee will reduce each Coupon Amount. In addition, no Coupon Payment will be payable with respect to a Coupon Valuation Date if the Reference Distribution Amount is less than the Accrued Investor Fee, even if that Reference Distribution Amount is positive. The holders are not guaranteed any Coupon Payments.

The Coupon Amount is subject to adjustment in the event of a split or reverse split of the 2044 Alerian ETNs as described under "- Split or Reverse Split of the 2044 Alerian ETNs" below.

*Payment at Maturity:* For each 2044 Alerian ETN, unless earlier repurchased or redeemed, holders will receive at maturity a cash payment equal to the Closing Intrinsic Note Value determined over the Measurement Period with respect to the Final Valuation Date. If that amount is less than or equal to zero, the payment at maturity will be \$0.

*Issuer Redemption:* On any Business Day on or after July 26, 2024, the Issuer may, in its sole discretion, redeem the 2044 Alerian ETNs, in whole or in part. If the Issuer exercises its right to redeem the 2044 Alerian ETNs prior to maturity, for each 2044 Alerian ETN that is redeemed, holders will receive on the Redemption Settlement Date a cash payment equal to the Closing Intrinsic Note Value determined over the Measurement Period with respect to the Redemption Valuation Date. If that amount is less than or equal to zero, the payment upon early redemption will be \$0.

*Weekly Repurchase:* On a weekly basis, holders may request that we repurchase a minimum of 50,000 2044 Alerian ETNs (subject to adjustment in the event of a split or reverse split of the 2044 Alerian ETNs) if holders comply with the required procedures, subject to a repurchase fee of 0.125%. For each 2044 Alerian ETN that is repurchased, holders will receive on the relevant Repurchase Date a cash payment equal to the Closing Intrinsic Note Value determined over the Measurement Period with respect to the Repurchase Valuation Date *minus* the Repurchase Fee Amount with respect to the Repurchase Valuation Date.

If the amount calculated above is less than or equal to zero, the payment upon early repurchase will be \$0.

#### Terms Relating to Closing Intrinsic Note Value

*Closing Intrinsic Note Value:* As of any date of determination, an amount per 2044 Alerian ETN equal to:

- a. the Principal Amount, multiplied by the Index Ratio as of that date, plus
- b. the Coupon Amount as of that date, calculated as if that date were a Coupon Valuation Date (the "Stub Coupon Amount"), *minus*
- c. any Investor Fee Shortfall determined in calculating that Stub Coupon Amount.

In addition, if the Coupon Ex-Date with respect to the Coupon Amount as of the immediately preceding Coupon Valuation Date has not yet occurred, the Closing Intrinsic Note Value will also include that Coupon Amount (an "Unpaid Coupon Amount").

For purposes of determining the Closing Intrinsic Note Value over any Measurement Period, the Index Ratio is determined based on the arithmetic average of the VWAP Levels over that Measurement Period, and the date of determination for purposes of determining the Coupon Amount, any Investor Fee Shortfall and any Unpaid Coupon Amount is the final day of that Measurement Period.

The Closing Intrinsic Note Value is not the closing price or any other trading price of the 2044 Alerian ETNs in the secondary market and is not intended as a price or quotation, or as an offer or solicitation for the purchase or sale of the 2044 Alerian ETNs or as a recommendation to transact in the 2044 Alerian ETNs at the stated price. The trading price of the 2044 Alerian ETNs at any time may vary significantly from the Closing Intrinsic Note Value due to, among other things, imbalances of supply and demand (including as a result of any decision of ours to issue, stop issuing or resume issuing additional 2044 Alerian ETNs), lack of liquidity, transaction costs, credit considerations and bid-offer spreads.

If the Reference Distribution Amount used to calculate the Stub Coupon Amount on any Index Business Day is less than the Accrued Investor Fee used to calculate that Stub Coupon Amount, the resulting Investor Fee Shortfall will be deducted in calculating the Closing Intrinsic Note Value on that Index Business Day. Accordingly, the payment at maturity or upon early repurchase or redemption will be reduced by the amount of any Investor Fee Shortfall reflected in the relevant Closing Intrinsic Note Value.

*Index Ratio:* As of any date of determination, the Index Ratio is equal to:

#### <u>VWAP Level</u> Initial VWAP Level

*provided* that, solely for purposes of determining the Closing Intrinsic Note Value in connection with any payment at maturity or upon early repurchase or redemption, the Index Ratio determined over the relevant Measurement Period is equal to:

#### Final VWAP Level Initial VWAP Level

*Initial VWAP Level:* 260.0267 which is the arithmetic average of the VWAP Levels determined over a period of five Index Business Days ending on the Inception Date.

*Final VWAP Level:* With respect to a Measurement Period, the arithmetic average of the VWAP Levels on the five Index Business Days in that Measurement Period, as calculated by the Note Calculation Agent.

*Measurement Period:* With respect to the Final Valuation Date or any Repurchase Valuation Date or Redemption Valuation Date, the five Index Business Days starting from and including the Final Valuation Date or that Repurchase Valuation Date or Redemption Valuation Date, as applicable (or, if that day is not an Index Business Day, the five Index Business Days immediately following that day).

The Measurement Period is subject to postponement in the event of a market disruption event and as described under "– Postponement of an Averaging Date."

*VWAP Level:* On any Index Business Day, as calculated by the VWAP Calculation Agent, the sum of the products for each Index Component of:

- a. the VWAP of that Index Component as of that day; and
- b. the Index Units of that Index Component as of that day, *divided* by the Index Divisor as of that day.

The calculation of the VWAP Level may be modified in circumstances described under "– Postponement of an Averaging Date" and "– Discontinuation of an Index; Alternation of Method of Calculation" below. The official closing level of the Index may vary significantly from the VWAP Level.

*VWAP*: With respect to each Index Component, as of any date of determination, the volume-weighted average price of one share of that Index Component as determined by the VWAP Calculation Agent based on the Primary Exchange for that Index Component.

*Index Units:* With respect to each Index Component, as of any date of determination, the number of units of that Index Component included in the Index for purposes of the calculation of the official level of the Index by the Index Calculation Agent.

*Index Divisor:* As of any date of determination, the divisor used in the calculation of the official level of the Index by the Index Calculation Agent.

Inception Date: January 26, 2024

Initial Issue Date: January 30, 2024

Final Valuation Date: January 20, 2044

*Maturity Date:* January 28, 2044. The Maturity Date is subject to postponement in the event of a market disruption event and as described under "– Postponement of a Payment Date" below.

#### **Terms Relating to Coupon Payments**

Accrued Investor Fee: The Accrued Investor Fee accrues at a rate of 0.85% per annum each day. In addition, the Accrued Investor Fee carries forward any shortfall if the Reference Distribution Amount determined in connection with any Coupon Payment is less than the Accrued Investor Fee at that time.

With respect to each Coupon Valuation Date, the Accrued Investor Fee is an amount equal to:

- a. the Periodic Investor Fee with respect to that Coupon Valuation Date, plus
- b. the Investor Fee Shortfall, if any, as of the immediately preceding Coupon Valuation Date, if any.

Periodic Investor Fee: With respect to each Coupon Valuation Date, an amount equal to the product of

- a. the investor fee of 0.85% per annum;
- b. the Principal Amount multiplied by the Index Ratio as of the immediately preceding Index Business Day that is not a Disrupted Day for any Index Component; and
- c. the day count fraction, calculated using a 30/360 day count convention as described under "- Additional Terms Day Count Fraction" below.

*Reference Distribution Amount:* With respect to each Coupon Valuation Date, an amount equal to the sum of the gross cash distributions that a Reference Holder would have been entitled to receive in respect of each Index Component held by that Reference

Holder on the "record date" with respect to that Index Component, for those cash distributions whose "ex-dividend date" occurs during the Coupon Accrual Period for that Coupon Valuation Date.

Notwithstanding the foregoing, with respect to cash distributions for an Index Component that are scheduled to be paid prior to the applicable Coupon Ex-Date, if the issuer of that Index Component fails to pay the distribution to holders of that Index Component by the scheduled payment date for that distribution, that distribution will be assumed to be zero for the purposes of calculating the applicable Reference Distribution Amount.

*Reference Holder:* As of any date of determination, a hypothetical holder of a number of shares of each Index Component equal to:

- a. the Index Units of that Index Component as of that date, divided by
- b. the Index Divisor as of that date *multiplied* by 10,

*provided* that solely for purposes of determining the Reference Distribution Amount included in any Stub Coupon Amount payable at maturity or upon early repurchase or redemption, the Reference Holder will be deemed to hold four-fifths, three-fifths, two-fifths and one-fifth of the shares of each Index Component it would otherwise hold on the second, third, fourth and fifth Index Business Days, respectively, in the relevant Measurement Period.

The Accrued Investor Fee, the Periodic Investor Fee, the Reference Distribution Amount and the Reference Holder are each subject to adjustment in the event of a split or reverse split of the 2044 Alerian ETNs as described under "– Split or Reverse Split of the 2044 Alerian ETNs" below.

*Coupon Accrual Period:* With respect to each Coupon Valuation Date, the period from but excluding the immediately preceding Coupon Valuation Date (or, in the case of the first Coupon Valuation Date, from but excluding November 15, 2023) to and including that Coupon Valuation Date.

*Coupon Valuation Date:* The first Index Business Day occurring on or after the 15th of February, May, August and November of each calendar year during the term of the 2044 Alerian ETNs, beginning on February 15, 2024.

*Coupon Ex-Date:* With respect to a Coupon Amount, the first Exchange Business Day on which the 2044 Alerian ETNs trade without the right to receive that Coupon Amount. Under current NYSE Arca practice, the Coupon Ex-Date will generally be the first Exchange Business Day immediately preceding the applicable Coupon Record Date; however, beginning May 28, 2024, under NYSE Arca practice, the Coupon Ex-Date is expected to generally be the applicable Coupon Record Date. For purposes of this paragraph, "Exchange Business Day" means any day on which the primary exchange or market for trading of the 2044 Alerian ETNs is scheduled to be open for trading.

Coupon Record Date: The 9th Index Business Day following each Coupon Valuation Date.

*Coupon Payment Date:* The 15th Index Business Day following each Coupon Valuation Date, subject to postponement in the event of a market disruption event as described under "- Postponement of a Payment Date" below.

#### Terms Relating to Issuer Redemption

*Early Redemption:* On any Business Day on or after July 26, 2024, the Issuer may, in its sole discretion, redeem the 2044 Alerian ETNs, in whole or in part. If the Issuer exercises its right to redeem the 2044 Alerian ETNs, the Issuer will deliver an irrevocable redemption notice (the "Redemption Notice") to DTC (the holder of the master note evidencing the 2044 Alerian ETNs) at least five Business Days prior to the Redemption Valuation Date specified in the Redemption Notice. If fewer than all the 2044 Alerian ETNs are to be redeemed, the Issuer will specify in the Redemption Notice the principal amount of the 2044 Alerian ETNs to be redeemed, and the Trustee will select the 2044 Alerian ETNs to be redeemed pro rata, by lot or in such manner as it deems appropriate and fair.

*Payment upon Early Redemption:* If the Issuer exercises its right to redeem any 2044 Alerian ETNs prior to maturity, for each 2044 Alerian ETNs selected for redemption by the Trustee, holders will receive on the Redemption Settlement Date a cash payment equal to the Closing Intrinsic Note Value determined over the Measurement Period with respect to the Redemption Valuation Date. If that amount is less than or equal to zero, the payment upon early redemption will be \$0.

Redemption Valuation Date: The date specified as the Redemption Valuation Date in the Redemption Notice.

*Redemption Settlement Date:* Unless otherwise specified in the Redemption Notice, the day that follows the final day in the Measurement Period with respect to the Redemption Valuation Date by a number of Business Days corresponding to the standard settlement cycle, which is currently two Business Days and which is expected to be one Business Day beginning May 28, 2024. In no event will the Redemption Notice specify a Redemption Settlement Date that follows the final day in the Measurement Period by more than five Business Days.

#### Terms Relating to Weekly Repurchase Right

*Early Repurchase*: On a weekly basis, holders may request that we repurchase a minimum of 50,000 2044 Alerian ETNs (subject to adjustment in the event of a split or reverse split of the 2044 Alerian ETNs) if holders comply with the procedures described under "-

Repurchase Procedures" below and unless holders have delivered a Redemption Notice to DTC to redeem all of the outstanding notes. The Issuer may from time to time, in its sole discretion, reduce the minimum number of the 2044 Alerian ETNs required for an early repurchase on a consistent basis for all holders of the 2044 Alerian ETNs, but the Issuer is under no obligation to do so.

Payment upon Early Repurchase: Subject to holders' compliance with the required procedures, for each 2044 Alerian ETN that is repurchased, holders will receive on the relevant Repurchase Date a cash payment equal to the Closing Intrinsic Note Value determined over the Measurement Period with respect to the Repurchase Valuation Date *minus* the Repurchase Fee Amount with respect to the Repurchase Valuation Date. If that amount is less than or equal to zero, the payment upon early redemption will be \$0.

*Repurchase Fee Amount:* With respect to any Repurchase Valuation Date, an amount per 2044 Alerian ETN in cash equal to 0.125% of the Closing Intrinsic Note Value with respect to that Repurchase Valuation Date (but excluding any Unpaid Coupon Amount included in that Closing Intrinsic Note Value).

Repurchase Valuation Date: The last Index Business Day of each week, generally Friday.

*Repurchase Date:* Unless otherwise specified in the Issuer's acknowledgement, the day that follows the final day in the Measurement Period with respect to the Repurchase Valuation Date by a number of Business Days corresponding to the standard settlement cycle, which is currently two Business Days and which is expected to be one Business Day beginning May 28, 2024. In no event will the Issuer's acknowledgement specify a Repurchase Date that follows the final day in the Measurement Period by more than five Business Days.

Repurchase Notice: A repurchase notice in the form specified by the Issuer.

*Repurchase Procedures:* In order to request that the Issuer repurchase a holder's 2044 Alerian ETN, holders must instruct their broker or other person through which they hold 2044 Alerian ETNs to take the following steps:

- a. send a completed Repurchase Notice to the Issuer via email at ETN\_Repurchase@jpmorgan.com by no later than 4:00 p.m., New York City time, on the Business Day immediately preceding the applicable Repurchase Valuation Date;
- b. instruct the holder's DTC custodian to book a delivery versus payment trade with respect to that holder's 2044 Alerian ETNs on the final day in the Measurement Period with respect to the relevant Repurchase Valuation Date at a price equal to the amount payable upon early repurchase of the 2044 Alerian ETNs; and
- c. cause the holder's DTC custodian to deliver the trade as booked for settlement via DTC at or prior to 10:00 a.m., New York City time, on the relevant Repurchase Date.

Different brokerage firms may have different deadlines for accepting instructions from their customers. Accordingly, holders should consult the brokerage firm through which they own their interest in the 2044 Alerian ETNs in respect of those deadlines.

Once delivered, a Repurchase Notice may not be revoked. If the Issuer does not receive a holder's Repurchase Notice by the deadline, such holder's Repurchase Notice will not be effective. The Issuer or its affiliate must acknowledge receipt of the Repurchase Notice on the same Business Day for it to be effective, such acknowledgment will be deemed to evidence its acceptance of a holder's repurchase request. The Note Calculation Agent will, in its sole discretion, resolve any questions that may arise as to the validity of a Repurchase Notice and the timing of receipt of a Repurchase Notice.

#### **Additional Terms**

*Business Day:* Any day other than a day on which the banking institutions in the City of New York are authorized or required by law, regulation or executive order to close or a day on which transactions in dollars are not conducted.

*Index Business Day:* Any day on which the Primary Exchange and the Related Exchange with respect to each Index Component are scheduled to be open for trading.

*Primary Exchange*: With respect to each Index Component, the primary exchange or market of trading of that Index Component.

*Related Exchange:* With respect to each Index Component, each exchange or quotation system where trading has a material effect (as determined by the Note Calculation Agent) on the overall market for futures or options contracts relating to that Index Component.

*Disrupted Day:* With respect to an Index Component, a day on which the Primary Exchange or any Related Exchange with respect to that Index Component fails to open for trading during its regular trading session or on which a market disruption event (as described under "– Market Disruption Events") with respect to that Index Component has occurred or is continuing, and, in each case, the occurrence of which is determined by the Note Calculation Agent to have a material effect on the VWAP Level.

#### Index Sponsor and Index Calculation Agent: VettaFi

Note Calculation Agent, VWAP Calculation Agent and Published ETN Value Calculation Agent: J.P. Morgan Securities LLC ("JPMS"), one of our and JPMorgan Financial's affiliates, will act as the Note Calculation Agent. Solactive AG will act as the VWAP Calculation Agent and

the Published ETN Value Calculation Agent. We and JPMorgan Financial may appoint a different Note Calculation Agent, VWAP Calculation Agent or Published ETN Value Calculation Agent from time to time without holders' consent and without notifying holders.

The Note Calculation Agent will make all necessary calculations and determinations in connection with the 2044 Alerian ETNs, including calculations and determinations relating to any payments on the 2044 Alerian ETNs and the assumptions used to determine the pricing of the 2044 Alerian ETNs, other than determinations to be made by the VWAP Calculation Agent. The VWAP Calculation Agent will determine the VWAP Level and the VWAP of each Index Component on each Index Business Day, except as described below under "– Postponement of an Averaging Date." The Published ETN Value Calculation Agent is responsible for calculating the Daily Closing Intrinsic Note Value, the Intraday Intrinsic Note Value and the Interim Coupon or Shortfall Amount for purposes of publication. All determinations made by the Note Calculation Agent, the VWAP Calculation Agent or the Published ETN Value Calculation Agent, as applicable, and will, in the absence of manifest error, be conclusive for all purposes and binding on holders, us and JPMorgan Financial.

The Note Calculation Agent will provide written notice to the Trustee at its New York office, on which notice the Trustee may conclusively rely, of any amount payable on the 2044 Alerian ETNs at or prior to 11:00 a.m., New York City time, on the date on which payment is to be made.

All values with respect to calculations in connection with the 2044 Alerian ETNs will be rounded to the nearest one hundredthousandth, with five one-millionths rounded upward (e.g., 0.876545 would be rounded to 0.87655). Notwithstanding the foregoing, all dollar amounts related to determination of any payment on the 2044 Alerian ETNs per note will be rounded to the nearest tenthousandth, with five one hundred-thousandths rounded upward (e.g., 0.76545 would be rounded up to 0.7655), and all dollar amounts payable, if any, on the aggregate principal amount of 2044 Alerian ETNs per holder will be rounded to the nearest cent, with one-half cent rounded upward.

Trustee: Deutsche Bank Trust Company Americas

Day Count Fraction: With respect to each Coupon Valuation Date, the day count fraction is calculated as follows:

$$\frac{[360 \times (Y2 - Y1) + [30 \times (M2 - M1)]] + (D2 - D1)}{360}$$

where:

- a. "Y1" is the year, expressed as a number, in which the first day of the Coupon Accrual Period with respect to that Coupon Valuation Date falls;
- b. "Y2" is the year, expressed as a number, in which the day immediately following the last day included in the Coupon Accrual Period with respect to that Coupon Valuation Date falls;
- c. "M1" is the calendar month, expressed as a number, in which the first day of the Coupon Accrual Period with respect to that Coupon Valuation Date falls;
- d. "M2" is the calendar month, expressed as a number, in which the day immediately following the last day included in the Coupon Accrual Period with respect to that Coupon Valuation Date falls;
- e. "D1" is the first calendar day, expressed as a number, of the Coupon Accrual Period with respect to that Coupon Valuation Date, unless that number would be 31, in which case D1 will be 30; and
- f. "D2" is the calendar day, expressed as a number, immediately following the last day included in the Coupon Accrual Period with respect to that Coupon Valuation Date, unless that number would be 31 and D1 is greater than 29, in which case D2 will be 30.

## Split or Reverse Split of the 2044 Alerian ETNs

The Issuer may initiate a split or reverse split of the 2044 Alerian ETNs at any time. The Issuer will determine the ratio of such split or reverse split, as applicable, using relevant market indicia in its sole discretion. If the Issuer decides to initiate a split or reverse split, as applicable, the Issuer will issue a notice to holders of the 2044 Alerian ETNs and a press release announcing the split or reverse split and the ratio and specifying the effective date of the split or reverse split, which will be at least three Business Days after the date on which the split or reverse split, as applicable, is announced, which we refer to as the "announcement date." The record date for a share split or reverse split will be the Business Day immediately preceding the effective date.

If the 2044 Alerian ETNs undergo a split or reverse split, the Issuer will adjust the terms of the 2044 Alerian ETNs as may be necessary or desirable to effectuate that split or reverse split, as applicable, including, without limitation, the Principal Amount, any Coupon Amount, the Closing Intrinsic Note Value, the Accrued Investor Fee, the Periodic Investor Fee, the Reference Distribution Amount, the number of shares held by a Reference Holder and the minimum number of 2044 Alerian ETNs holders may request that the Issuer repurchase. For example, if the 2044 Alerian ETNs undergo a 4-for-1 split, each 2044 Alerian ETN holder who holds one 2044 Alerian ETN via DTC prior to the split will, after the split, hold four 2044 Alerian ETNs, and the Principal Amount, any Coupon Amount, the Closing Intrinsic Note Value, the Accrued Investor Fee, the Periodic Investor Fee, the Reference Distribution Amount, any Coupon Amount, the Closing Intrinsic Note Value, the Accrued Investor Fee, the Periodic Investor Fee, the Reference Distribution Amount, any Coupon Amount, the Closing Intrinsic Note Value, the Accrued Investor Fee, the Periodic Investor Fee, the Reference Distribution Amount and the number of shares held by a Reference Holder will be adjusted as may be necessary or desirable to equal 1/4 of their respective values that would have prevailed in the absence of the 4-for-1 split. In addition, the minimum number of 2044 Alerian ETNs holders

may request that the Issuer repurchase will be increased to equal 4 times its prior value. These adjustments may be applied retroactively for purposes of adjusting any Coupon Amount that has been determined but not yet paid.

In the case of a reverse split, holders who hold a number of 2044 Alerian ETNs that is not evenly divisible by the relevant ratio will receive the same treatment as all other holders for the maximum number of 2044 Alerian ETNs they hold that is evenly divisible by the relevant ratio, and the Issuer will have the right to compensate holders for their remaining or "partial" 2044 Alerian ETNs in a manner determined by the Note Calculation Agent in its sole discretion. The Issuer's current intention is to provide holders with a cash payment for their partial 2044 Alerian ETNs in an amount equal to the appropriate percentage of the Closing Intrinsic Note Value (which may be calculated using an Index Ratio that reflects the average VWAP Level over a measurement period of five Index Business Days on a specified Index Business Day no later than 20 Index Business Days following the announcement date, with payment to be made on a specified Business Day no later than five Business Days following the date on which the amount of the payment is determined.

#### Postponement of a Payment Date

In this section, we refer to each Coupon Payment Date and the Maturity Date as "Payment Dates." If any scheduled Payment Date is not a Business Day, then that Payment Date will be the next succeeding Business Day following the scheduled Payment Date. If, due to a market disruption event or otherwise, any Averaging Date referenced in the determination of a payment on the 2044 Alerian ETNs that will or may be payable on any Payment Date is postponed so that it falls less than three Business Days prior to that scheduled Payment Date, that Payment Date will be the third Business Day following the latest such Averaging Date, as postponed. If any Payment Date is adjusted as the result of a non-Business Day, a market disruption event or otherwise, any amount payable on that Payment Date will be made on that Payment Date as postponed, with the same force and effect as if that Payment Date had not been postponed, but no interest will accrue or be payable as a result of the delayed payment.

#### Postponement of an Averaging Date

The Final VWAP Level used to determine the Closing Intrinsic Note Value in connection with any payment at maturity or upon early repurchase or redemption will reflect the arithmetic average of the VWAP Levels on the five Index Business Days in the relevant Measurement Period, and the VWAP Level on each Index Business Day is calculated by reference to the VWAP and the Index Units of each Index Component, as well as the Index Divisor. In this section, we refer to each of the five Index Business Days in a Measurement Period as an "Averaging Date." As set forth below, if any Index Component is disrupted on any Averaging Date, determinations with respect to that Index Component for purposes of calculating the VWAP Level applicable to that Averaging Date will be postponed. In addition, determinations with respect to that disrupted Index Component for purposes of calculating the same VWAP of an Index Component on a given Index Business Day to calculate the VWAP Levels for more than one Averaging Date.

If any Averaging Date is an Unavailable Day for any Index Component, the VWAP Level on that Averaging Date will be deemed to be the Adjusted VWAP Level with respect to that Averaging Date, and that Averaging Date will be postponed to the earliest date on which that Adjusted VWAP Level can be calculated as set forth below. For the avoidance of doubt, no Averaging Date will be postponed to a date that is after the applicable Final Disrupted Averaging Date.

The "Adjusted VWAP Level" with respect to an Averaging Date that is an Unavailable Day for any Index Component will be determined by the VWAP Calculation Agent and will be calculated in accordance with the formula for calculating the VWAP Level, using:

- a. with respect to each Index Component for which the originally scheduled Averaging Date is not an Unavailable Day, the VWAP and the Index Units of that Index Component, and the Index Divisor, in each case as of the originally scheduled Averaging Date; and
- b. with respect to each Index Component for which the originally scheduled Averaging Date is an Unavailable Day, the VWAP and the Index Units of that Index Component, and the Index Divisor, in each case, as of the first Index Business Day immediately following the originally scheduled Averaging Date that is not an Unavailable Day with respect to that Index Component, provided that, if each day from and including the originally scheduled Averaging Date to and including the applicable Final Disrupted Averaging Date is an Unavailable Day with respect to that Index Component, the VWAP of that Index Component will be determined by the VWAP Calculation Agent in good faith based on its assessment of the market value of that Index Component on that Final Disrupted Averaging Date and the Index Units of that Index Component and the Index Divisor will each be determined by the VWAP Calculation Agent based on its good faith estimate.

An Index Business Day will be an "Unavailable Day" with respect to an Index Component if it is a Disrupted Day for that Index Component or a day that is a Prior Valuation Date with respect to that Index Component and the relevant Averaging Date.

A "Disrupted Day" means, with respect to an Index Component, a day on which the Primary Exchange or any Related Exchange with respect to that Index Component fails to open for trading during its regular trading session or on which a Market Disruption Event with respect to that Index Component has occurred or is continuing, and, in each case, the occurrence of which is determined by the Note Calculation Agent to have a material effect on the VWAP Level.

An Index Business Day will be a "Prior Valuation Date" with respect to an Index Component and an Averaging Date if the VWAP and the Index Units of that Index Component, and the Index Divisor, in each case as of that Index Business Day, were used in calculating

the Adjusted VWAP Level with respect to an earlier occurring originally scheduled Averaging Date within the same Measurement Period as that Averaging Date.

With respect to an Averaging Date, the "Final Disrupted Averaging Date" means the third Index Business Day after that Averaging Date, as originally scheduled.

#### Market Disruption Events

With respect to an Index Component, a "Market Disruption Event" means, the occurrence or existence of a condition specified below:

- a. any suspension, absence or limitation of trading in that Index Component on the Primary Exchange with respect to that Index Component, whether by reason of movements in price exceeding limits permitted by the Primary Exchange or otherwise;
- b. any suspension, absence or limitation of trading in futures or options contracts related to that Index Component, if available, on any Related Exchange with respect to that Index Component, whether by reason of movements in price exceeding limits permitted by that Related Exchange or otherwise;
- c. any event that disrupts or impairs the ability of market participants in general to effect transactions in, or obtain market values for, that Index Component or futures or options contracts relating to that Index Component; or
- d. the closure on any Index Business Day of the Primary Exchange or any Related Exchange with respect to that Index Component prior to its Scheduled Closing Time unless the earlier closing time is announced by the Primary Exchange or that Related Exchange, as applicable, at least one hour prior to the earlier of (a) the actual closing time for the regular trading session on the Primary Exchange or that Related Exchange, as applicable, on that Index Business Day and (b) the submission deadline for orders to be entered into the system for execution at the close of trading on that Index Business Day for the Primary Exchange or that Related Exchange, as applicable;

in each case determined by the Note Calculation Agent in its sole discretion; and

a. a determination by the Note Calculation Agent in its sole discretion that the applicable event described above materially interfered with the Issuer's ability or the ability of any of its affiliates to adjust or unwind all or a material portion of any hedge with respect to the 2044 Alerian ETNs.

For purposes of determining whether a Market Disruption Event with respect to an Index Component has occurred:

- a. a limitation on the hours or number of days of trading will not constitute a Market Disruption Event if it results from an announced change in the regular business hours of the Primary Exchange or any Related Exchange; and
- b. limitations pursuant to the rules of the Primary Exchange or any Relevant Exchange similar to NYSE Rule 80B (or any applicable rule or regulation enacted or promulgated by any other self-regulatory organization or any government agency of scope similar to NYSE Rule 80B as determined by the Note Calculation Agent) on trading during significant market fluctuations will constitute a suspension, absence or material limitation of trading.

"Scheduled Closing Time" means, with respect to the Primary Exchange or the Related Exchange, on any Index Business Day, the scheduled weekday closing time of the Primary Exchange or such Related Exchange on such Index Business Day, without regard to after hours or any other trading outside of the regular trading session hours.

#### Discontinuation of the Index; Alteration of Method of Calculation

If the Index Sponsor discontinues publication of, or otherwise fails to publish, the Index, or if the Index Sponsor does not make the Index Components, their Index Units or the Index Divisor available to the VWAP Calculation Agent, and the Index Sponsor or another entity publishes a successor or substitute index that the Note Calculation Agent determines, in its sole discretion, to be comparable to the discontinued Index and for which the index components, their Index Units and the index divisor, or equivalent information, is available to the VWAP Calculation Agent (such index being referred to in this section as a "successor index"), then the VWAP Level on any subsequent relevant date will be determined by reference to the VWAPs of the index components of that successor index, their Index Units and the index divisor of that successor index, or equivalent information, published with respect to that day and a fixed adjustment factor determined by the Note Calculation Agent upon the selection of that successor index to account for the difference in the levels of the Index and that successor index at that time for purposes of maintaining comparability between prior VWAP Levels and succeeding VWAP Levels.

Upon any selection by the Note Calculation Agent of a successor index, the Note Calculation Agent will cause written notice thereof to be promptly furnished to the Trustee, us, the Issuer and DTC, as holder of the 2044 Alerian ETNs.

#### Payment upon an Event of Default

In case an event of default with respect to the 2044 Alerian ETNs shall have occurred and be continuing, the amount declared due and payable per 2044 Alerian ETN upon any acceleration of the 2044 Alerian ETNs will be determined by the Note Calculation Agent and will be an amount in cash equal to the amount payable at maturity per 2044 Alerian ETN calculated as if the date of acceleration were (a) the final day of the Measurement Period with respect to the Final Valuation Date and (b) the Final Disrupted Averaging Date for the final day of the Measurement Period with respect to the Final Valuation Date (if the date of acceleration is a Disrupted Day). Under these circumstances, the Measurement Period with respect to the Final Valuation Date will consist of the date of acceleration and the four immediately preceding Index Business Days.

The amount determined as described above will constitute the final payment on the 2044 Alerian ETNs, and no additional amounts will accrue with respect to the 2044 Alerian ETNs following the date of acceleration.

If the maturity of the 2044 Alerian ETNs is accelerated because of an event of default as described above, the Issuer will, or will cause the Note Calculation Agent to, provide written notice to the Trustee at its New York office, on which notice the Trustee may conclusively rely, and to DTC, as holder of the 2044 Alerian ETNs, of the cash amount due with respect to the 2044 Alerian ETNs as promptly as possible and in no event later than two Business Days after the date of acceleration.

#### Listing

The 2044 Alerian ETNs have been listed on the NYSE Arca under the ticker symbol "AMJB." No assurance can be given as to the continued listing for the term of the 2044 Alerian ETNs, or the liquidity or trading market for the 2044 Alerian ETNs. The Issuer is not required to maintain a listing on NYSE Arca or any other exchange.

#### **Book-Entry Only Issuance – The Depository Trust Company**

DTC will act as securities depositary for the 2044 Alerian ETNs. The Issuer will issue 2044 Alerian ETNs only in fully registered form as book-entry notes. The 2044 Alerian ETNs will be represented by one or more permanent global notes deposited with, or on behalf of, DTC and registered in the name of DTC or its nominee. These certificates name DTC or its nominee as the owner of the 2044 Alerian ETNs. DTC maintains a computerized system that will reflect the interests held by its participants in the global notes. An investor's beneficial interest will be reflected in the records of DTC's direct or indirect participants through an account maintained by the investor with its broker/dealer, bank, trust company or other representative.

The 2044 Alerian ETNs will initially be represented by a type of global note referred to as a master note. A master note represents multiple securities that may be issued at different times and that may have different terms. Unless otherwise specified, in connection with each issuance of the 2044 Alerian ETNs, the Trustee and/or paying agent will, in accordance with instructions from the Issuer, make appropriate entries or notations in its records relating to the master note representing the 2044 Alerian ETNs to indicate that the master note evidences the 2044 Alerian ETNs of that issuance.

References to "holders" mean those who own 2044 Alerian ETNs registered in their own names, on the books that the Issuer or the paying agent maintain for this purpose, and not those who own beneficial interests in 2044 Alerian ETNs registered in street name or in 2044 Alerian ETNs issued in book-entry form through DTC.

#### Denominations

Book-entry interests in 2044 Alerian ETNs will be issued in minimum denominations equal to the Principal Amount and in integral multiples thereof.

#### Registrar, Transfer Agent and Paying Agent

Payment of amounts due at maturity on the 2044 Alerian ETNs will be payable and the transfer of the 2044 Alerian ETNs will be registrable at the principal corporate trust office of The Bank of New York Mellon in the City of New York.

The Bank of New York Mellon or one of its affiliates will act as registrar and transfer agent for the 2044 Alerian ETNs. The Bank of New York Mellon will also act as paying agent for the 2044 Alerian ETNs and may designate additional paying agents.

Registration of transfers of the 2044 Alerian ETNs will be effected without charge by or on behalf of The Bank of New York Mellon but upon payment (with the giving of such indemnity as The Bank of New York Mellon may require) in respect of any tax or other governmental charges that may be imposed in relation to it.

#### **Reopening Issuances**

In Issuer's sole discretion, and without providing holders notice or obtaining their consent, the Issuer may decide to issue and sell additional 2044 Alerian ETNs from time to time. These further issuances, if any, will be consolidated to form a single class with the originally issued 2044 Alerian ETNs, will have the same CUSIP number and will trade interchangeably with the originally issued 2044 Alerian ETNs immediately upon settlement.

However, the Issuer is under no obligation to issue or sell additional 2044 Alerian ETNs at any time, and, if the Issuer does sell additional 2044 Alerian ETNs, the Issuer may limit or restrict those sales, and the Issuer may stop and subsequently resume selling additional 2044 Alerian ETNs at any time. If the Issuer limits, restricts or stops sales of such additional 2044 Alerian ETNs, or if the Issuer subsequently resumes sales of such additional 2044 Alerian ETNs, the liquidity and trading price of the 2044 Alerian ETNs in the secondary market could be materially and adversely affected. Unless the Issuer indicates otherwise, if the Issuer subpends selling additional 2044 Alerian ETNs, the Issuer reserves the right to resume selling additional 2044 Alerian ETNs at any time, which might result in the reduction or elimination of any premium in the trading price. If holders pay a premium for the 2044 Alerian ETNs above

the Closing Intrinsic Note Value and the Intraday Intrinsic Note Value, holders could incur significant losses if holders sell their 2044 Alerian ETNs at a time when the premium is no longer present in the market.

A suspension of additional issuances of the 2044 Alerian ETNs could result in a significant reduction in the number of outstanding 2044 Alerian ETNs if noteholders subsequently exercise their right to have the 2044 Alerian ETNs repurchased by the Issuer. Accordingly, the number of outstanding 2044 Alerian ETNs, and their liquidity, could vary substantially over the term of the 2044 Alerian ETNs.

The 2044 Alerian ETNs do not limit the Issuer's ability to incur other indebtedness or to issue other securities. Also, the Issuer is not subject to financial or similar restrictions by the terms of the 2044 Alerian ETNs.

The Issuer has no obligation to take holders' interests into account when deciding whether to issue additional 2044 Alerian ETNs. In addition, the Issuer is under no obligation to reopen any series of notes or to issue any additional 2044 Alerian ETNs.

#### General Terms of the Series A Notes

For a summary of the material provisions of the 2016 Indenture and the Series A Notes and guarantees issued thereunder, including provisions on events of defaults, modification of the 2016 Indenture and governing law, please see "– Description of JPMorgan Chase Financial Company LLC's Callable Fixed Rate Notes Due June 10, 2032, Fully and Unconditionally Guaranteed by JPMorgan Chase & Co. – General Terms of the Series A Notes" below.

# DESCRIPTION OF JPMORGAN CHASE FINANCIAL COMPANY LLC'S CALLABLE FIXED RATE NOTES DUE JUNE 10, 2032, FULLY AND UNCONDITIONALLY GUARANTEED BY JPMORGAN CHASE & CO.

The following description of the Callable Fixed Rate Notes due June 10, 2032 (the "Callable Notes") is a summary and does not purport to be complete. It is subject to and qualified in its entirety by reference to the indenture dated February 19, 2016 (as may be amended or supplemented from time to time, the "2016 Indenture"), among JPMorgan Chase Financial Company LLC, as issuer ("JPMorgan Financial" or the "Issuer"), JPMorgan Chase, as guarantor (the "Guarantor"), and Deutsche Bank Trust Company Americas, as trustee (the "Trustee"), which is incorporated by reference as an Exhibit to the Form 10-K. We encourage you to read the 2016 Indenture for additional information.

#### General

As of December 31, 2023, \$5,000,000 aggregate principal amount of the Callable Notes were outstanding. The Callable Notes are unsecured and unsubordinated obligations of JPMorgan Financial, the payment of which is fully and unconditionally guaranteed by JPMorgan Chase & Co. The Callable Notes will rank *pari passu* with all of the Issuer's other unsecured and unsubordinated obligations. JPMorgan Chase & Co.'s guarantee of the Callable Notes will rank *pari passu* with all of JPMorgan Chase & Co.'s other unsecured and unsubordinated obligations. **Any payment on the Callable Notes issued by JPMorgan Financial is subject to the credit risk of JPMorgan Finance Callable Notes, and the credit risk of JPMorgan Chase & Co., as guarantor of the Callable Notes.** 

The Callable Notes are part of a series of the Issuer's debt securities entitled "Global Medium-Term Notes, Series A" (the "Series A Notes") that the Issuer may issue under the 2016 Indenture from time to time. For more information about the Series A Notes, please see the section titled "– General Terms of the Series A Notes" below.

The Callable Notes are not bank deposits and are not insured by the Federal Deposit Insurance Corporation or by any other governmental agency, nor are they obligations of, or guaranteed by, a bank.

Unless otherwise specified, references herein to "holders" mean those in whose names the Callable Notes are registered on the books that the Issuer or the Trustee, or any successor trustee, as applicable, maintain for this purpose, and not those who own beneficial interests in the Callable Notes (registered in street name or otherwise).

#### Key Terms of the Callable Notes

We issued the Callable Notes on June 10, 2021, in minimum denominations of \$1,000 and in integral multiples of \$1,000 thereafter. The Maturity Date of the Callable Notes is June 10, 2032. Interest on the Callable Notes is payable semiannually on June 10th and December 10th of each year, beginning on December 10, 2021 to and including the Maturity Date (each, an "Interest Payment Date"), subject to any earlier redemption, at the Interest Rate of 2.60% per annum.

On June 10, 2031 (the "Redemption Date"), the Issuer may redeem the holders' Callable Notes, in whole but not in part, at a price equal to the principal amount being redeemed *plus* any accrued and unpaid interest. Any accrued and unpaid interest on the Callable Notes redeemed will be paid to the person who is the holder of record on such Callable Notes at the close of business one (1)

business day prior to the Redemption Date. To redeem the Callable Notes, the Issuer will deliver notice to DTC, as holder of the Callable Notes, at least 5 business days and not more than 15 business days prior to the Redemption Date.

### **Calculation Agent**

JPMS (the "Calculation Agent") will make all necessary calculations and determinations in connection with the Callable Notes, including calculations and determinations relating to any payments on the Callable Notes.

### Payment upon an Event of Default

In case an event of default with respect to the Callable Notes shall have occurred and be continuing, the amount declared due and payable per \$1,000 principal amount note upon any acceleration of the Callable Notes will be determined by the Calculation Agent and will be an amount in cash equal to \$1,000 per \$1,000 principal amount note *plus* accrued and unpaid interest, calculated as if the date of acceleration were the Maturity Date. In such case, interest will be calculated on the basis of a 360-day year and the actual number of days in such adjusted Interest Period and will be based on the Interest Rate on the applicable date immediately preceding such adjusted Interest Period.

If the maturity of the Callable Notes is accelerated because of an event of default as described above, the Issuer will, or will cause the Calculation Agent to, provide written notice to the Trustee at its New York office, on which notice the Trustee may conclusively rely, and to DTC of the cash amount due with respect to the Callable Notes as promptly as possible and in no event later than two business days after the date of acceleration.

### Listing

The Callable Notes are listed and admitted to trading on the NYSE under the trading symbol "JPM/32." No assurance can be given as to the continued listing for the term of the Callable Notes, or the liquidity or trading market for the Callable Notes.

### Book-Entry Only Issuance – The Depository Trust Company

DTC will act as securities depositary for the Callable Notes. The Callable Notes have been issued only as fully registered securities registered in the name of Cede & Co. (DTC's nominee). One or more fully registered global note certificates, representing the total aggregate principal amount of the Callable Notes, have been issued and have been deposited with DTC. We will not issue definitive notes in exchange for the global notes except in limited circumstances.

#### Registrar, Transfer Agent and Paying Agent

The Bank of New York Mellon or one of its affiliates will act as registrar and transfer agent for the Callable Notes. The Bank of New York Mellon will also act as paying agent for the Callable Notes and may designate additional paying agents.

#### **Reopening Issuances**

The Issuer may, in its sole discretion, "reopen" the Callable Notes based upon market conditions at that time. These further issuances, if any, will be consolidated with, have the same CUSIP number as and trade interchangeably with the respective originally issued Callable Notes immediately upon settlement and, consequently, will increase the aggregate principal amount of such outstanding Callable Notes. The price of any additional offering will be determined at the time of pricing of that offering.

#### General Terms of the Series A Notes

In this "General Terms of the Series A Notes" section, all references to the "debt securities" refer to Series A Notes issued by JPMorgan Chase Financial Company LLC.

The following description of the terms of the debt securities contains certain general terms that may apply to the debt securities, including the Callable Notes and the 2044 Alerian ETNs.

We have summarized below the material provisions of the 2016 Indenture and the debt securities and guarantees issued under the 2016 Indenture.

These descriptions are only summaries, and each investor should refer to the 2016 Indenture, which describes completely the terms and definitions summarized below and contains additional information regarding the debt securities issued under it. Where appropriate, we use parentheses to refer you to the particular sections of the 2016 Indenture. Any reference to particular sections or defined terms of the 2016 Indenture in any statement under this heading qualifies the entire statement and incorporates by reference the applicable section or definition into that statement.

The debt securities will be the Issuer's direct, unsecured general obligations, the payment on which is fully and unconditionally guaranteed by the Guarantor, and will have the same rank in liquidation as all of the Issuer's other unsecured and unsubordinated debt.

The Guarantor is a holding company that holds the stock of JPMorgan Chase & Co. Bank, National Association (the "Bank"), and JPMorgan Chase & Co. Holdings LLC (the "IHC"), its "intermediate holding company." The Guarantor conducts substantially all of its operations through subsidiaries, including the Bank and the IHC. As a result, claims of the holders of the debt securities against the Guarantor under the guarantee will generally have a junior position to claims of creditors of the Guarantor's subsidiaries. Claims of the Guarantor's subsidiaries' creditors other than the Guarantor include substantial amounts of deposit liabilities, long-term debt and other liabilities. In addition, the Guarantor is obligated to contribute to the IHC substantially all the net proceeds that the Guarantor receives from the issuance of securities (including the 2044 Alerian ETNs), and the ability of the Bank and the IHC to make payments to the Guarantor is limited. As a result of these arrangements, the Guarantor's ability to make various payments is dependent on its receiving dividends from the Bank and dividends and extensions of credit from the IHC. These limitations could affect the Guarantor's ability to pay interest on its debt securities, redeem or repurchase outstanding securities and fulfill its other payment obligations, including payment obligations under the guarantees of our debt securities.

### Events of Default and Waivers

An "Event of Default" with respect to a series of debt securities issued under the 2016 Indenture is defined in the 2016 Indenture as:

- a. default in the payment of interest on any debt securities of that series and continuance of such default for 30 days;
- b. default in the payment of principal or other amounts payable on any debt securities of that series when due, at maturity, upon redemption, by declaration, or otherwise;
- c. default in the performance, or breach, of any other covenants or warranties applicable to the Issuer contained in the 2016 Indenture applicable to that series, and continuation of such default or breach for 90 days after written notice has been given by the Trustee to the Issuer and the Guarantor or given by holders of at least 25% in aggregate principal amount of the outstanding securities of all series affected thereby to the Issuer, the Guarantor and the Trustee;
- d. certain events of the Issuer's bankruptcy, insolvency, receivership, winding up or liquidation, whether voluntary or involuntary;
- e. the guarantee ceases to be in full force and effect, other than in accordance with the 2016 Indenture, or the Guarantor denies or disaffirms its obligations under the guarantee, *provided* that no Event of Default with respect to the guarantee will occur as a result of, or because it is related directly or indirectly to, the insolvency of the Guarantor or the commencement of proceedings under Title 11 of the United States Code, or the appointment of a receiver for the Guarantor under Title II of the Dodd-Frank Wall Street Reform and Consumer Protection Act of 2010, or the Federal Deposit Insurance Corporation having separately repudiated the Guarantee in receivership, or the commencement of or certain other events of the Guarantor's bankruptcy, insolvency, resolution, receivership, winding up or liquidation; or
- f. any other event of default provided in the applicable supplemental indentures to the 2016 Indenture or form of security. (Section 5.01)

If an Event of Default occurs and is continuing because of a default in the payment of principal, interest or other amounts payable on the debt securities, a failure in the performance, or breach, of any covenant or agreement applicable to the Issuer, the guarantee ceasing to be in full force and effect, or any other event of default provided in the applicable supplemental indentures to the 2016 Indenture or form of security, either the Trustee or the holders of not less than 25% in aggregate principal amount of the debt securities of such series then outstanding, treated as one class, by written notice to the Issuer and the Guarantor, may declare the principal of all outstanding debt securities of such series and any interest accrued thereon, to be due and payable immediately. If a default due to specified events of the Issuer's bankruptcy, insolvency, receivership, winding up or liquidation, occurs and is continuing, the principal of all outstanding debt securities and any interest accrued thereon will automatically, and without any declaration or other action on the part of the Trustee or any holder, become immediately due and payable. Subject to certain conditions such declarations may be annulled and past defaults may be waived by the holders of a majority in aggregate principal amount of the outstanding debt securities of the series affected. (Sections 5.01 and 5.10)

Events of bankruptcy, insolvency, resolution, receivership, winding up or liquidation relating to the Guarantor will not constitute an Event of Default with respect to any series of debt securities. In addition, failure by the Guarantor to perform any of its covenants or warranties (other than a payment default) will not constitute an Event of Default with respect to any series of debt securities. Therefore, events of bankruptcy, resolution, receivership, insolvency, winding up or liquidation relating to the Guarantor (in the absence of any such event occurring with respect to the Issuer) will not permit any of the debt securities to be declared due and payable and the Trustee is not authorized to exercise any remedy against the Issuer or the Guarantor upon the occurrence or continuation of these events with respect to the Guarantor. Instead, even if an event of bankruptcy, insolvency, resolution, receivership, winding up or liquidation relating to the Guarantor has occurred, the Trustee and the holders of debt securities of a series will not be able to declare the relevant debt securities to be immediately due and payable unless there is an Event of Default with respect to that series as described above, such as the Issuer's bankruptcy, insolvency, receivership, winding up or liquidation or a payment default by the Issuer or the Guarantor on the relevant debt securities. The value holders receive on any series of debt securities may be significantly less than what holders would have otherwise received had the Issuer's debt securities been

# declared due and payable immediately or the Trustee been authorized to exercise any remedy against the Issuer or the Guarantor upon the occurrence or continuation of these events with respect to the Guarantor.

An Event of Default with respect to one series of debt securities does not necessarily constitute an Event of Default with respect to any other series of debt securities. The 2016 Indenture requires the Trustee to provide notice of default with respect to the debt securities within 90 days, unless the default is cured, but provides that the Trustee may withhold notice to the holders of the debt securities of any default if the board of directors, the executive committee, or a trust committee of directors or Trustees and/or responsible officers of the Trustee determines in good faith that it is in the interest of the holders of the debt securities of a of so. The Trustee may not withhold notice of a default in the payment of principal of, interest on or any other amounts due under, such debt securities. (Section 5.11)

The 2016 Indenture provides that the holders of a majority in aggregate principal amount of outstanding debt securities of each series affected, with all such series voting as a single class, may direct the time, method, and place of conducting any proceeding for any remedy available to the Trustee, or exercising any trust or power conferred on the Trustee. The Trustee may decline to act if the direction is contrary to law and in certain other circumstances set forth in the 2016 Indenture. (Section 5.09) The Trustee is not obligated to exercise any of its rights or powers under the 2016 Indenture at the request or direction of the holders of debt securities unless the holders offer the Trustee security or indemnity satisfactory to it against the costs, expenses and liabilities incurred therein or thereby. (Section 6.02(d))

No holder of any debt security of any affected series has the right to institute any action for remedy unless such holder has previously given to the Trustee written notice of default, the Trustee has failed to take action for 60 days after the holders of not less than 25% in aggregate principal amount of the debt securities of each affected series make written request upon the Trustee to institute such action and have offered reasonable indemnity in connection with the same and the holders of a majority in aggregate principal amount of the debt securities of each affected series (voting as a single class) have not given direction to the Trustee that is inconsistent with the written request referred to above. (Section 5.06)

However, the right of any holder of a debt security or coupon to receive payment of the principal of and interest on that debt security or coupon on or after its due date, or to institute suit for the enforcement of any such payment, may not be impaired or affected without the consent of that holder. (Section 5.07)

The 2016 Indenture requires the Issuer and the Guarantor to file annually with the Trustee a written statement as to whether or not the Issuer or the Guarantor, as the case may be, has knowledge of a default. (Section 3.05)

The Issuer, the Guarantor and certain of their affiliates have a wide range of banking relationships with Deutsche Bank Trust Company Americas and The Bank of New York Mellon. If an actual or potential event of default occurs with respect to any debt securities, the Trustee may be considered to have a conflicting interest for purposes of the Trust Indenture Act of 1939, as amended. In that case, the Trustee may be required to resign under the 2016 Indenture, and the Issuer would be required to appoint a successor trustee. For this purpose, a "potential" event of default means an event that would be an event of default if the requirements for giving the Issuer default notice or for the default having to exist for a specific period of time were disregarded.

## Modification of the 2016 Indenture

The 2016 Indenture contains provisions permitting the Issuer, the Guarantor and the Trustee to modify the 2016 Indenture or the rights of the holders of debt securities with the consent of the holders of not less than a majority in aggregate principal amount of each outstanding series of debt securities affected by the modification. Each holder of an affected debt security must consent to a modification that would:

- a. extend the final maturity date of the principal of, or of any interest on, or other amounts payable under any debt security;
- b. reduce the principal amount of, rate of interest on, or any other amounts due under any debt security;
- c. change the currency or currency unit of payment of any debt security or certain provisions of the 2016 Indenture applicable to debt securities in foreign currencies;
- d. change the method in which amounts of payments of principal, interest or other amounts are determined on any debt security;
- e. reduce any amount payable upon redemption of any debt security;
- f. impair the right of a holder to institute suit for the payment of a debt security or, if the debt securities provide, any right of repurchase at the option of the holder of a debt security;
- g. reduce the percentage of debt securities of any series, the consent of the holders of which is required for any modification; or
- h. make any change in the guarantee that would adversely affect the holders of the debt securities of such series or release the Guarantor from the guarantee other than pursuant to the terms of the 2016 Indenture. (Section 8.02)

The 2016 Indenture also permits the Issuer, the Guarantor and the Trustee to amend the 2016 Indenture in certain circumstances without the consent of the holders of debt securities to evidence the Issuer's or the Guarantor's merger or the replacement of the Trustee, to cure any ambiguity or to correct or supplement any defective or inconsistent provision, to make any change to the 2016 Indenture or the Issuer's debt securities that the Issuer deems necessary or desirable and that does not materially and adversely affect the interests of holders of the debt securities and for certain other purposes. (Section 8.01)

## Consolidations, Mergers, Sales and Transfers of Assets

Neither the Issuer nor the Guarantor may merge or consolidate with any other entity or sell, convey or transfer all or substantially all of their respective assets to any other entity, unless:

- a. with respect to the Issuer:
- a. either the Issuer is the continuing company in the case of a merger or consolidation or the successor entity in the case of a merger or consolidation (including an affiliate of the Guarantor) or the entity to whom those assets are sold, conveyed or transferred in the case of a sale, conveyance or transfer is a United States corporation or limited liability company that expressly assumes the due and punctual payment of the principal of, any interest on, or any other amounts due under the debt securities and the due and punctual performance and observance of all the covenants and conditions of the 2016 Indenture binding upon the Issuer, and
- b. no Event of Default and no event which, with notice or lapse of time or both, would become an Event of Default has occurred or would be continuing, immediately after the merger or consolidation, or the sale, conveyance or transfer, and
- a. with respect to the Guarantor:
- a. either the Guarantor is the continuing corporation in the case of a merger or consolidation or the successor corporation in the case of a merger or consolidation or the entity to whom those assets are sold, conveyed or transferred in the case of a sale, conveyance or transfer is a United States corporation that expressly assumes the full and unconditional guarantee of the full and punctual payment of the principal of, any interest on, or any other amounts due under the debt securities and the due and punctual performance and observance of all the covenants and conditions of the 2016 Indenture binding upon the Guarantor, and
- b. no Event of Default and no event which, with notice or lapse of time or both, would become an Event of Default has occurred or would be continuing, immediately after the merger or consolidation, or the sale, conveyance or transfer. (Sections 9.01 and 9.02)

Any transfer of material assets of the Guarantor to any other entity that occurs as a result of, or because it is related directly or indirectly to, any proceedings relative to the Guarantor under Title 11 of the United States Code or under a receivership under Title II of the Dodd-Frank Wall Street Reform and Consumer Protection Act of 2010 or under any other applicable federal or state bankruptcy, insolvency, resolution or other similar law will be deemed to be a sale, conveyance or transfer of all or substantially all of the Guarantor's assets.

There are no covenants or other provisions in the 2016 Indenture that would afford holders of debt securities additional protection in the event of a recapitalization transaction involving the Issuer or the Guarantor, a change of control of the Issuer or the Guarantor or a highly leveraged transaction involving the Issuer or the Guarantor. The merger covenant described above would apply only if the recapitalization transaction, change of control or highly leveraged transaction were structured to include a merger or consolidation of the Issuer or the Guarantor or a sale or conveyance of all or substantially all of the Issuer's or the Guarantor's assets. However, the Issuer may provide specific protections, such as a put right or increased interest, for particular debt securities, which the Issuer would describe in the applicable prospectus supplement.

#### JPMorgan Chase Guarantee

The Guarantor will fully and unconditionally guarantee the full and punctual payment of the principal of, interest on, and all other amounts payable under the debt securities when the same becomes due and payable, whether at maturity, upon redemption, repurchase at the option of the holders of the applicable debt securities or upon acceleration. If for any reason the Issuer does not make any required payment in respect of the Issuer's debt securities when due, the Guarantor will on demand pay the unpaid amount at the same place and in the same manner that applies to payments made by the Issuer under the 2016 Indenture. The guarantee is of payment and not of collection. (Section 14.01)

The Guarantor's obligations under the guarantee are unconditional and absolute. However, (1) the Guarantor will not be liable for any amount of payment that the Issuer is excused from making or any amount in excess of the amount actually due and owing by the Issuer, and (2) any defense or counterclaims available to the Issuer (except those resulting solely from, or on account of, the Issuer's insolvency or the Issuer's status as debtor or subject of a bankruptcy or insolvency proceeding) will also be available to the Guarantor to the same extent as these defense or counterclaims are available to the Issuer, whether or not asserted by the Issuer. (Section 14.02)

Concerning the Trustee, Paying Agent, Registrar and Transfer Agent

We, the Guarantor and certain of their affiliates have a wide range of banking relationships with Deutsche Bank Trust Company Americas, The Bank of New York Mellon and The Bank of New York Mellon, London Branch. The Bank of New York Mellon and, for notes settled through Euroclear Bank SA/NV or Clearstream Banking, S.A., Luxembourg, The Bank of New York Mellon, London Branch, will be the paying agents, authenticating agents, registrars and transfer agents for debt securities issued under the 2016 Indenture.

Deutsche Bank Trust Company Americas is initially serving as the Trustee for the debt securities issued under our 2016 Indenture, to which JPMorgan Chase acts as a guarantor, the warrants issued under our warrant indenture, to which JPMorgan Chase acts as a guarantor, and the debt securities issued under JPMorgan Chase's indenture.

#### Governing Law and Judgments

The debt securities and the 2016 Indenture, including the guarantee, will be governed by, and construed in accordance with, the laws of the State of New York. (Section 11.08)

## Exhibit 10.19

## JPMORGAN CHASE & CO. LONG-TERM INCENTIVE PLAN TERMS AND CONDITIONS OF JANUARY 16, 2024 RESTRICTED STOCK UNIT AWARD OPERATING COMMITTEE

#### Award Agreement

These terms and conditions are made part of the Award Agreement dated as of January 16, 2024 ("Grant Date") awarding Restricted Stock Units ("RSUs") pursuant to the terms of the JPMorgan Chase & Co. Long-Term Incentive Plan ("Plan"). To the extent the terms of the Award Agreement (all references to which will include these terms and conditions) conflict with the Plan, the Plan will govern. The Award Agreement, the Plan and Prospectus supersede any other agreement, whether written or oral, that may have been entered into by the Firm and you relating to this award.

This award was granted on the Grant Date subject to the Award Agreement. **Unless you decline by the deadline and in the manner specified in the Award Agreement, you will have agreed to be bound by these terms and conditions, effective as of the Grant Date.** If you decline the award, it will be cancelled as of the Grant Date.

Capitalized terms that are not defined in "<u>Definitions</u>" below or elsewhere in the Award Agreement will have the same meaning as set forth in the Plan.

JPMorgan Chase & Co. will be referred to throughout the Award Agreement as "JPMorgan Chase" and together with its subsidiaries as the "Firm".

### Form and Purpose of Award

Each RSU represents a non-transferable right to receive one share of Common Stock as of the applicable vesting date as set forth in your Award Agreement.

The purpose of this award is to motivate your future performance for services to be provided during the vesting period and to align your interests with those of the Firm and its shareholders.

## **Dividend Equivalents**

If dividends are paid on Common Stock while RSUs under this award are outstanding, you will be paid an amount equal to the dividend paid on one share of Common Stock, multiplied by the number of RSUs outstanding under this award as of the dividend record date.

#### **Vesting Period**

The period from the Grant Date to the last vesting date is the "vesting period" (see subsections captioned "--Amendment" pursuant to which the Firm may extend the vesting period and "--No Ownership Rights/Other Limitations" pursuant to which the Firm may place restrictions on delivered shares of Common Stock following a vesting date).

#### **Protection-Based Vesting**

This award is intended and expected to vest on the vesting date(s), provided that you are continuously employed by the Firm through such vesting date, or you meet the requirements for continued vesting described under the subsections "--Job Elimination", "--Full Career Eligibility", "--Government Office" or "--Disability". However, vesting and the number of RSUs in which you vest are subject to these terms and conditions (including, but not limited to, the section captioned "<u>Remedies</u>" and the following protection-based vesting provision).

Up to a total of fifty percent of your award that would otherwise be distributable to you during the vesting period ("At Risk RSUs") may be cancelled if the Chief Executive Officer of JPMorgan Chase ("CEO") determines in his or her sole discretion that cancellation of all or portion of the At Risk RSUs is appropriate in light of any one or a combination of the following factors:

• Your performance in relation to the priorities for your position, or the Firm's performance in relation to the priorities for which you share responsibility as a member of the Operating Committee, have been unsatisfactory for a sustained period of time. Among the factors the CEO may consider in assessing performance are net income, total net revenue, return on equity, earnings per share and capital ratios of the Firm, both on an absolute basis and, as appropriate, relative to peer firms.

- For any calendar year ending during the vesting period, JPMorgan Chase's annual pre-tax pre-provision income at the Firm level is negative.
- Awards granted to participants in a Line of Business for which you exercise, or during the vesting period exercised, direct or indirect responsibility, were in whole or in part cancelled because the Line of Business did not meet its annual Line of Business Financial Threshold.
- The Firm does not meet the Firmwide Financial Threshold.

In the event that your employment terminates due to "Job Elimination", "Full Career Eligibility", "Government Office" or "Disability" thereby entitling you to continued vesting in your award (or potentially acceleration due to satisfaction of the Government Office Requirements), the cancellation circumstances described above will continue to apply to your At Risk RSUs pursuant to the subsection captioned "Accelerated Distribution for Ethics or Conflict Reasons Resulting From Employment by a Government Entity".

Any determination above with respect to protection-based vesting provisions is subject to ratification by the Compensation and Management Development Committee of the Board of Directors of JPMorgan Chase ("Committee"). In the case of an award to the CEO, all such determinations shall be made by the Committee and ratified by the Board.

## **Bonus Recoupment**

In consideration of the grant of this award, you agree that you are subject to the JPMorgan Chase Bonus Recoupment Policy (or successor policy) as in effect from time to time as it applies both to the cash incentive compensation awarded to you for performance year 2023 and to this award. You can access this policy as currently in effect by clicking the following link to the JPMorgan Chase & Co. Corporate Governance Principles web page and scrolling to the Bonus Recoupment Policy located under the section titled "Other Matters":

### https://about.jpmorganchase.com/about/governance/corporate-governance-principles

For the avoidance of doubt, nothing in these terms and conditions in any way limits the rights of the Firm under the JPMorgan Chase Bonus Recoupment Policy (or successor policy).

## **Termination of Employment**

Except as explicitly set forth below under the subsections captioned "--Job Elimination", "--Full Career Eligibility", "--Government Office" or "--Disability" or under the section captioned "Death", any RSUs outstanding under this award will be cancelled effective on the date your employment with the Firm terminates for any reason.

Subject to these terms and conditions (including, but not limited to, sections captioned "<u>Protection-Based Vesting</u>", "<u>Bonus</u> <u>Recoupment</u>", "<u>Your Obligations</u>" and "<u>Remedies</u>"), you will be eligible to continue to vest (as you otherwise would vest if you were still employed by JPMorgan Chase) with respect to your award in accordance with its terms and conditions following the termination of your employment if one of the following circumstances applies to you:

## Job Elimination

In the event that the Director of Human Resources or nominee in his or her sole discretion determines that

- the Firm terminated your employment because your job was eliminated, and
- after you are notified that your job will be eliminated, you provided such services as requested by the Firm in a cooperative and professional manner, and
- you satisfied the Release/Certification Requirements set forth below.

## • Full Career Eligibility

In the event that the Director of Human Resources or nominee in his or her sole discretion determines that

- you voluntarily terminated your employment with the Firm, had completed at least five years of continuous service with the Firm immediately preceding your termination date, <u>and</u>
- the sum of your age and Recognized Service (as defined below) on your date of termination equaled or exceeded 60 and
- you provided at least 180 days advance written notice to the Firm of your intention to voluntarily terminate your employment under this provision, during which notice period you provided such services as requested by the Firm in a cooperative and professional manner and you did not perform any services for any other employer, and
- continued vesting shall be appropriate, which determination shall be made prior to your termination and will be based on your performance and conduct (before and after providing notice), <u>and</u>
- for 36 months from the date of grant of this award you do not either perform services in any capacity (such as an employee, contractor, consultant, advisor, or self-employed individual, whether paid or unpaid) for a Financial Services Company (as defined below) or work in your profession (whether or not for a Financial Services Company); provided that you may work for a government, education or Not-for-Profit Organization (as defined below), and

• you satisfied the Release/Certification Requirements set forth below.

After receipt of such advance written notice, the Firm may choose to have you continue to provide services during such 180-day period as a condition to continued vesting or shorten the length of the 180-day period at the Firm's sole discretion, but to a date no earlier than the date you would otherwise meet the age and service requirements.

Additional advance notice requirements may apply for employees subject to notice period policies (see "Notice Period" below).

### Government Office

In the event that you voluntarily terminate your employment with the Firm to accept a Government Office or become a candidate for an elective Government Office, as described at the end of these terms and conditions under the section captioned "<u>Government Office Requirements</u>". See also definition of Government Office in the section captioned "<u>Definitions</u>".

### • **Disability**

In the event that

- your employment with the Firm terminates because (i) you are unable to return to work while you are receiving benefits under the JPMorgan Chase Long Term Disability Plan, or for non-U.S. employees, under the equivalent JPMorgan Chase sponsored local country plan (in either case, "LTD Plan"), or (ii) if you are not covered by a LTD Plan, you are unable to return to work due to a long-term disability that would qualify for benefits under the applicable LTD Plan, as determined by the Firm or a third-party designated by the Firm; provided that you (x) request in writing continued vesting due to such disability within 30 days of the date your employment terminates, and (y) provide any requested supporting documentation and (z) receive the Firm's written consent to such treatment, and
- you satisfied the Release/Certification Requirements set forth below.

### **Release/Certification**

To qualify for continued vesting after termination of your employment under any of the foregoing circumstances:

- you must timely execute and deliver a release of claims in favor of the Firm, having such form and terms as the Firm shall specify,
- with respect to "Full Career Eligibility", prior to the termination of your employment, you must confirm with management that you meet the eligibility criteria (including providing at least 180 days advance written notification), advise that you are seeking to be treated as an individual eligible for "Full Career Eligibility", and receive written consent to such continued vesting,
- with respect to "Full Career Eligibility" and "Government Office", it is your responsibility to (i) notify the Firm within 15 days
  after the date you are no longer in compliance with the employment restrictions (as described herein) or (ii) take the
  appropriate steps to certify to the Firm prior to each vesting date while the employment restrictions are outstanding, on the
  authorized form of, and by the due date set by, the Firm, that you have complied with the employment restrictions
  applicable to you (as described herein) from your date of termination of employment through the applicable vesting date,
- with respect to "Disability", you must satisfy the notice and documentation described above and receive written consent to such continued vesting, and
- in all cases, complied with all other terms of the Award Agreement. (See section captioned "Your Obligations".)

### Death

If you die while you are eligible to vest in RSUs under this award, the RSUs will immediately vest and will be distributed in shares of Common Stock (after applicable tax withholding) to your designated beneficiary on file with the Firm's Stock Administration Department, or if no beneficiary has been designated or survives you or if beneficiary designation is not recognized locally, then to your estate unless otherwise required by local legislation. Any shares will be distributed no later than the end of the calendar year immediately following the calendar year which contains your date of death; however, our administrative practice is to register such shares in the name of your beneficiary or estate within 60 days of the Firm's receipt of any required documentation.

#### **Your Obligations**

In consideration of the grant of this award, you agree to comply with and be bound by the obligations set forth below next to the subsections captioned "--Confidentiality & Non-Solicitation", "--False Statements", "--Cooperation", "--Compliance with Award Agreement" and "--Notice Period."

#### <u>Confidentiality & Non-Solicitation</u>

During your employment by the Firm and for the longer of the (i) one year period following the termination of your employment or, (ii) if your award is not cancelled as of your termination date, the three year period from Grant Date, you will not directly or indirectly, whether on your own behalf or on behalf of any other party, without the prior written consent of the Director of Human Resources: (A) solicit, induce or encourage any of the Firm's then current employees to leave the Firm or to apply for employment elsewhere, unless such current employee has received official, written notice that his or her employment will be terminated due to job elimination, (B) hire any employee or former employee who was employed by the Firm at the date your employment terminated, unless the individual's employment terminated because his or her job was eliminated, or the individual's employment with the Firm has been terminated for more than six months, (C) to the fullest extent enforceable under applicable law, solicit or induce or attempt to induce to leave the Firm, or divert or attempt to divert from doing business with the Firm, any then current customers, suppliers or other persons or entities that were serviced by you or whose names became known to you by virtue of your employment with the Firm, or otherwise interfere with the relationship between the Firm and such customers, suppliers or other persons or entities. This does not apply to publicly known institutional customers that you service after your employment with the Firm without the use of the Firm's confidential or proprietary information.

These restrictions do not apply to authorized actions you take in the normal course of your employment with the Firm, such as employment decisions with respect to employees you supervise or business referrals in accordance with the Firm's policies.

You will not, either during your employment with the Firm or thereafter, directly or indirectly use or disclose to anyone any Confidential Information (as defined herein) related to the Firm's business or its customers except as explicitly permitted by the JPMorgan Chase Code of Conduct and applicable policies or law or legal process. "Confidential Information" includes but is not limited to: (i) information received by the Firm from third parties under confidential conditions; (ii) intellectual property and trade secrets, technical, product, business, financial, or development information from the Firm, the use or disclosure of which reasonably might be construed to be contrary to the interest of the Firm; or (iii) other proprietary information or data, including, but not limited to, customer lists. In addition, following your termination of employment, you will not, without prior written authorization, access the Firm's private and internal information through telephonic, intranet or internet means.

**For Employees with a Work Location in California,** you agree that the restrictions in the first paragraph of this "Confidentiality and Non-Solicitation" provision shall not apply to you. However, you agree that, as a condition of receipt of this award, you will not, for the longer of the (i) one year period following the termination of your employment or, (ii) if your award is not cancelled as of your termination date, the three year period from Grant Date, use "Confidential Information" in order to solicit or otherwise interfere in the relationship between the Firm and any current Firm customers, suppliers, or other persons or entities whose names become known to you by virtue of your employment with the Firm and in connection with your access to Confidential Information.

Nothing in this award precludes you from reporting to the Firm's management or directors, the government, a regulator, a selfregulatory agency, your attorneys or a court, conduct you believe to be in violation of the law or concerns of any known or suspected Code of Conduct violation. It is also not intended to prevent you from responding truthfully to questions or requests from the government, a regulator or in a court of law.

If you are required by law or requested to provide information to any private party, including the news media, related to your or anyone else's employment with the Firm, you will, in advance of providing any response (to the extent lawfully permitted), and within five days of receiving any such legal demand or request, provide written notice to the Firm. Additionally, you agree to cooperate with the Firm in connection with the request for such information to the extent lawfully permitted.

#### False Statements

You will not, either during your employment with the Firm or thereafter, make any untrue statements, such that they are made with knowledge of their falsity or with reckless disregard for their truth or falsity, about the Firm, its employees, officers, directors or shareholders as a group in verbal, written, electronic or any other form. This shall not preclude you from reporting to the Firm's management or directors regarding conduct you believe to be in violation of the law or from providing information to or cooperating with any government, regulator or law enforcement agency.

#### Cooperation

You will cooperate with any Firm investigation, inquiry, or litigation, and provide full and accurate information to the Firm and its counsel with respect to any matter that relates to issues or events about which you may have knowledge or information, subject to reimbursement for actual, appropriate and reasonable out-of-pocket expenses incurred by you. This Agreement does not restrict you from communicating with any federal, state, or local government, regulatory, or law enforcement agency or otherwise participating in any investigation or proceeding that may be conducted by any such agency, including providing documents or other information without notice to the Firm.

### <u>Compliance with Award Agreement</u>

You will provide the Firm with any information reasonably requested to determine compliance with the Award Agreement, and you authorize the Firm to disclose the terms of the Award Agreement to any third party who might be affected thereby, including your prospective employer.

### Notice Period

If you are subject to a notice period or become subject to a notice period after the Grant Date, whether by contract or by policy, that requires you to provide advance written notice of your intention to terminate your employment ("Notice Period"), then as consideration for this award and continued employment, you will provide the Firm with the necessary advance written notice that applies to you, as specified by such contract or policy.

After receipt of your notice, the Firm may choose to have you continue to provide services during the applicable Notice Period or may place you on a paid leave for all or part of the applicable Notice Period. During the Notice Period, you shall continue to devote your full time and loyalty to the Firm by providing services in a cooperative and professional manner and not perform any services for any other employer and shall receive your base salary and certain benefits until your employment terminates. You and the Firm may mutually agree to waive or modify the length of the Notice Period.

Regardless of whether a Notice Period applies to you, you must comply with the 180-day advance notice period described under the subsection captioned "--Full Career Eligibility" in the event you wish to terminate employment under that same subsection.

# Remedies

# Detrimental Conduct, Risk Related and Other Cancellation/Recapture

In addition to the cancellation provisions described under the sections captioned "<u>Protection-Based Vesting</u>", "<u>Bonus</u> <u>Recoupment</u>", and "<u>Termination of Employment</u>", up to 100% of your outstanding RSUs under this award may be cancelled if the Firm in its sole discretion determines that:

- Any of the following detrimental and risk-related conduct has occurred:
  - you engaged in conduct detrimental to the Firm insofar as it causes material financial or reputational harm to the Firm or its business activities, or
  - this award was based on materially inaccurate performance metrics, whether or not you were responsible for the inaccuracy, or
  - this award was based on a material misrepresentation by you, or
  - you improperly or with gross negligence failed to identify, raise or assess, in a timely manner and as reasonably expected, risks and/or concerns with respect to risks material to the Firm or its business activities, or
  - your employment was terminated for Cause (see section captioned "<u>Definitions</u>" below) or, in the case of a
    determination after the termination of your employment, that your employment could have been terminated
    for Cause.
- you have failed to comply with any of the advance notice/cooperation requirements or employment restrictions
  applicable to your termination of employment, or
- you have failed to return the required forms specified under the section captioned "<u>Release/Certification</u>" by the specified deadline, or
- you have violated any of the provisions as set forth above in the section captioned "Your Obligations".

To the extent provided under the subsection captioned "--Amendment" below, JPMorgan Chase reserves the right to suspend vesting of this award and/or distribution of shares under this award, including, without limitation, during any period that JPMorgan Chase is evaluating whether this award is subject to cancellation and/or recovery and/or whether the conditions for distributions of shares under this award are satisfied. JPMorgan Chase is not responsible for any price fluctuations during any period of suspension and, if applicable, suspended units will be reinstated consistent with Plan administration procedures. See also subsection captioned "--No Ownership Rights/Other Limitations".

### <u>Recovery</u>

In addition, you may be required to pay the Firm up to an amount equal to the Fair Market Value (determined as of the applicable vesting date) of the gross number of shares of Common Stock previously distributed under this award as follows:

- Payment may be required with respect to any shares distributed within the three year period prior to a notice-ofrecovery under this section, if the Firm in its sole discretion determines that:
  - you committed a fraudulent act, or engaged in knowing and willful misconduct related to your employment, or
  - you violated any of the provisions as set forth above in the section captioned "Your Obligations", or
  - you violated the employment restrictions set forth in the subsection "--Full Career Eligibility" or "--Government Office" following the termination of your employment.
- In addition, payment may be required with respect to any shares distributed within the one year period prior to noticeof-recovery under this section, if the Firm in its sole discretion determines appropriate as a result of the detrimental and risk-related conduct listed in the above "Detrimental Conduct, Risk Related and Other Cancellation/Recapture" subsection.

Notice-of-recovery under this subsection is a written (including electronic) notice from the Firm to you either requiring payment under this subsection or stating that JPMorgan Chase is evaluating requiring payment under this subsection. Without limiting the foregoing, notice-of-recovery will be deemed provided if the Firm makes a good faith attempt to provide written (including electronic) notice at your last known address maintained in the Firm's employment records. For the avoidance of doubt, a notice-of-recovery that the Firm is evaluating requiring payment under this subsection shall preserve JPMorgan Chase's rights to require payment as set forth above in all respects and the Firm shall be under no obligation to complete its evaluation other than as the Firm may determine in its sole discretion.

For purposes of this subsection, shares distributed under this award include shares withheld for tax purposes. However, it is the Firm's intention that you only be required to pay the amounts under this subsection with respect to shares that are or may be retained by you following a determination of tax liability and that you will not be required to pay amounts with respect to shares representing irrevocable tax withholdings or tax payments previously made (whether by you or the Firm) that you will not be able to recover, recapture or reclaim (including as a tax credit, refund or other benefit). Accordingly, JPMorgan Chase will not require you to pay amount that the Firm or its nominee in his or her sole discretion determines is represented by such withholdings or tax payments.

Payment may be made in shares of Common Stock or in cash. You agree that any repayment will be a lawful recovery under the terms and conditions of your Award Agreement and is not to be construed in any manner as a penalty.

Nothing in the section in any way limits your obligations under "Bonus Recoupment".

### <u>Right to an Injunction</u>

You acknowledge that a violation or attempted violation of any of the provisions set forth in "Your Obligations" set forth herein will cause immediate and irreparable damage to the Firm, and therefore agree that the Firm shall be entitled as a matter of right to an injunction, from any court of competent jurisdiction, restraining any violation or further violation of any of the provisions set forth in "Your Obligations"; such right to an injunction, however, shall be cumulative and in addition to whatever other remedies the Firm may have under law or equity.

### **Administrative Provisions**

<u>Withholding Taxes</u>: As a result of legal and/or tax obligations the Firm, in its sole discretion, may (i) retain from each distribution the number of shares of Common Stock required to satisfy applicable tax obligations or (ii) implement any other desirable or necessary procedures, so that appropriate withholding and other taxes are paid to the competent authorities with respect to the vested shares, dividend equivalents and the award. This may include but is not limited to (i) a market sale of a number of such shares on your behalf substantially equal to the withholding or other taxes, (ii) to the extent required by law, withhold from cash compensation, an amount equal to any withholding obligation with respect to the award, shares that vest under this award, and/or dividend equivalents, and (iii) retaining shares that vest under this award or dividend equivalents until you pay any taxes associated with the award, vested shares and/or the dividend equivalents directly to the competent authorities.

**<u>Right to Set Off</u>:** Although the Firm expects to settle this award in share(s) of Common Stock as of the applicable vesting date, as set forth in your Award Agreement, the Firm may, to the maximum extent permitted by applicable law (including Section 409A of the Code to the extent it is applicable to you), retain for itself funds or the Common Stock resulting from any vesting of this award to satisfy any obligation or debt that you owe to the Firm. Notwithstanding any account agreement with the Firm to the contrary, the Firm will not recoup or recover any amount owed from any funds or unrestricted securities held in your name and maintained at the Firm pursuant to such account agreement to satisfy any obligation or debt owed by you under this award without your consent. This restriction on the Firm does not apply to accounts described and authorized in "No Ownership Rights/Other Limitations" described below.

**No Ownership Rights/Other Limitations:** RSUs do not convey the rights of ownership of Common Stock and do not carry voting rights. No shares of Common Stock will be issued to you until after the RSUs have vested. Shares will be issued in accordance with JPMorgan Chase's procedures for issuing stock. By accepting this award, you authorize the Firm, in its sole discretion, to establish on your behalf a brokerage account in your name with the Firm or book-entry account with our stock plan administrator and/or transfer agent and deliver to that account any vested shares derived from the award. You also acknowledge that should there be a determination that the cancellation provisions of this award apply during the period when the vesting of any outstanding RSUs has been suspended, then you agree that such RSUs may be cancelled in whole or part. (See Sections captioned "<u>Protection-Based</u> <u>Vesting</u>", "<u>Bonus Recoupment</u>", "<u>Termination of Employment</u>" and "<u>Remedies</u>", as well as the subsection captioned "--Amendment" permitting suspension of vesting.)

With respect to any applicable vesting date, JPMorgan Chase may impose for any reason, as of such vesting date for such period as it may specify in its sole discretion, such restrictions on the Common Stock to be issued to you as it may deem appropriate, including, but not limited to, restricting the sale, transfer, pledging, assignment, hedging or encumbrance of such shares of Common Stock. Such restrictions described in the last sentence shall not impact your right to vote or receive dividends with respect to the Common Stock. By accepting this award, you acknowledge that during such specified period should there be a determination that the recovery provisions of this award apply, then you agree that you may be required to pay the Firm up to an amount equal to the Fair Market Value (determined as of the applicable vesting date) of the gross number of shares subject to such restrictions (notwithstanding the limitation set forth in the "Right to Set Off" subsection above). (See Sections captioned "<u>Bonus Recoupment</u>" and "<u>Remedies</u>".)

**Binding Agreement:** The Award Agreement will be binding upon any successor in interest to JPMorgan Chase, by merger or otherwise.

**Not a Contract of Employment:** Nothing contained in the Award Agreement constitutes a contract of employment or continued employment. Employment is "at-will" and may be terminated by either you or JPMorgan Chase for any reason at any time. This award does not confer any right or entitlement to, nor does the award impose any obligation on the Firm to provide, the same or any similar award in the future and its value is not compensation for purposes of determining severance.

**Section 409A Compliance:** To the extent that Section 409A of the Code is applicable to this award, distributions of shares and cash hereunder are intended to comply with Section 409A of the Code, and the Award Agreement, including these terms and conditions, shall be interpreted in a manner consistent with such intent.

Notwithstanding anything herein to the contrary, if you (i) are subject to taxation under the Code, (ii) are a specified employee as defined in the JPMorgan Chase 2005 Deferred Compensation Plan and (iii) have incurred a separation from service (as defined in that Plan with the exception of death) and if any units/shares under this award represent deferred compensation as defined in Section 409A and such shares are distributable (under the terms of this award) within six months following, and as a result of your separation from service, then those shares will be delivered to you during the first calendar month after the expiration of six full months from date of your separation from service. Further, if your award is not subject to a substantial risk of forfeiture as defined by regulations issued under Section 409A of the Code, then the remainder of each calendar year immediately following (i) each applicable vesting date set forth in your Award Agreement shall be a payment date for purposes of distributing the vested portion of the award and (ii) each date that JPMorgan Chase specifies for payment of dividends declared on its Common Stock, shall be the payment date(s) for purposes of distributing dividend equivalent payments.

**Change in Outstanding Shares:** In the event of any change in the outstanding shares of Common Stock by reason of any stock dividend or split, recapitalization, issuance of a new class of common stock, merger, consolidation, spin-off, combination or exchange of shares or other similar corporate change, or any distributions to stockholders of Common Stock other than regular cash dividends, the Committee will make an equitable substitution or proportionate adjustment, in the number or kind of shares of Common Stock or other securities issued or reserved for issuance pursuant to the Plan and to any RSUs outstanding under this award for such corporate events.

Interpretation/Administration: The Committee has sole and complete authority to interpret and administer this Award Agreement, including, without limitation, the power to (i) interpret the Plan and the terms of this Award Agreement; (ii) determine the reason for termination of employment; (iii) determine application of the post-employment obligations and cancellation and recovery provisions; (iv) decide all claims arising with respect to this award; and (v) delegate such authority as it deems appropriate. Any determination contemplated hereunder by the Committee, the Firm, the Director of Human Resources or their respective delegates or nominees shall be binding on all parties.

Notwithstanding anything herein to the contrary, the determinations of the Director of Human Resources, the Firm, the Committee and their respective delegates and nominees under the Plan and the Award Agreements are not required to be uniform. By way of clarification, the Committee, the Firm, the Director of Human Resources and their respective delegates and nominees shall be entitled to make non-uniform and selective determinations and modifications under Award Agreements and the Plan.

**Amendment:** The Committee or its nominee reserves the right to amend this Award Agreement in any manner, at any time and for any reason; provided, however, that no such amendment shall materially adversely affect your rights under this Award Agreement without your consent except to the extent that the Committee or its delegate considers advisable to (x) comply with applicable laws or changes in or interpretation of applicable laws, regulatory requirements and accounting rules or standards and/or (y) make a change in a scheduled vesting date or impose the restrictions described above under "No Ownership Rights/Other Limitations", in either case, to the extent permitted by Section 409A of the Code if it is applicable to you. This Award Agreement may not be amended except in writing signed by the Director of Human Resources of JPMorgan Chase.

**Severability:** If any portion of the Award Agreement is determined by the Firm to be unenforceable in any jurisdiction, any court or arbitrator of competent jurisdiction or the Director of Human Resources may reform the relevant provisions (e.g., as to length of service, time, geographical area or scope) to the extent the Firm (or court/arbitrator) considers necessary to make the provision enforceable under applicable law.

Accelerated Distribution for Ethics or Conflict Reasons Resulting From Employment by a Government Entity: Upon receipt of satisfactory evidence that applicable United States federal, state, local, foreign or supranational ethics or conflict of interest laws or regulations require you to divest your interest in JPMorgan Chase RSUs, the Firm may accelerate the distribution of all or part of your outstanding award effective on or before the required divestiture date; provided that no accelerated distribution shall occur if the Firm determines that such acceleration will violate Section 409A of the Code. Accelerated distribution under this paragraph does not impact the dates as set forth in the "Remedies" section above. The time period for recovery shall be determined by the originally scheduled vesting date or distribution date prior to any acceleration event.

If you have voluntarily terminated your employment and have satisfied the requirements of the section captioned "<u>Government Office</u> <u>Requirements</u>", acceleration shall apply (to extent required) to the percentage of your outstanding award that would continue to vest under that section. In the case of a termination of employment where the award is outstanding as a result of the subsections entitled "--Job Elimination" or "--Full Career Eligibility", then acceleration shall apply, to the extent required, to the full outstanding award.

Notwithstanding accelerated distribution pursuant to the foregoing, you will remain subject to the applicable terms of your Award Agreement as if your award had remained outstanding for the duration of the original vesting period and shares had been distributed as scheduled as of each applicable vesting date, including, but not limited to, repayment obligations set forth in the section captioned "<u>Remedies</u>" and the employment restrictions in the sections captioned "<u>Protection-Based Vesting</u>" and "<u>Government Office</u><u>Requirements</u>" and the subsection "--Full Career Eligibility".

**<u>Use of Personal Data</u>:** By accepting this award, you acknowledge that the Firm may process your personal data for the purposes of providing you this award (to include registration of shares and units or establishing a brokerage account on your behalf) and disclosing to third parties, such as service providers or tax and regulatory authorities (e.g., for compensation reporting and payroll tax withholding purposes). Additionally, you agree that the Firm may transfer your personal data to jurisdictions that do not afford protections equivalent to the protections in the country in which we collected your data. Where applicable law provides a right to terminate the foregoing authorization, you may do so at any time, except with respect to tax and regulatory reporting and the Firm's legal and regulatory obligations. In the event you terminate this authorization, your award will be cancelled.

**Governing Law:** This award shall be governed by and construed in accordance with the laws of the State of New York, without regard to conflicts of law principles.

**Choice of Forum:** By accepting this award under the Plan, you agree (and have agreed) that to the extent not otherwise subject to arbitration under an arbitration agreement between you and the Firm, any dispute arising directly or indirectly in connection with this award or the Plan shall be submitted to arbitration in accordance with the rules of the American Arbitration Association if so elected by the Firm in its sole discretion. In the event such a dispute is not subject to arbitration for any reason, you agree to accept the exclusive jurisdiction and venue of the United States District Court for the Southern District of New York with respect to any judicial proceeding in connection with this award or the Plan. You waive, to the fullest extent permitted by law, any objection to personal jurisdiction or to the laying of venue of such dispute and further agree not to commence any action arising out of or relating to this award or the Plan in any other forum.

<u>Waiver of Jury Trial/Class Claims</u>: By accepting this award, you agree, with respect to any claim brought in connection with your employment with the Firm in any forum (i) to waive the right to a jury trial and (ii) that any judicial proceeding or arbitration claim will be brought on an individual basis, and you hereby waive any right to submit, initiate, or participate in a representative capacity or as a plaintiff, claimant or member in a class action, collective action, or other representative or joint action.

**Litigation:** By accepting any award under the Plan, you agree (and have agreed) that in any action or proceeding by the Firm (other than a derivative suit in the right of the Firm) to enforce the terms and conditions of this Award Agreement or any other Award Agreement where the Firm is the prevailing party, the Firm shall be entitled to recover from you its reasonable attorney fees and expenses incurred in such action or proceeding. In addition, you agree that you are not entitled to, and agree not to seek, advancement of attorney fees and indemnification under the Firm's By-Laws in the event of such a suit by the Firm.

**Non-transferability:** Neither this award or any other outstanding awards of RSUs, nor your interests or rights in any such awards, shall be assigned, pledged, transferred, hedged, hypothecated or subject to any lien. An award may be transferred following your death by will, the laws of descent or by a beneficiary designation on file with the Firm.

**<u>Outstanding Awards</u>**: The Administrative provisions set forth above shall apply to any award of RSUs outstanding as of the date hereof, and such awards are hereby amended.

# Definitions

**"Cause**" means a determination by the Firm that your employment terminated as a result of your (i) violation of any law, rule or regulation (including rules of self-regulatory bodies) related to the Firm's business, (ii) indictment or conviction of a felony, (iii) commission of a fraudulent act, (iv) violation of the JPMorgan Chase Code of Conduct or other Firm policies or misconduct related to your duties to the Firm (other than immaterial and inadvertent violations or misconduct), (v) grossly inadequate performance of the duties associated with your position or job function or failure to follow reasonable directives of your manager, or (vi) any act or failure to act that is injurious to the interests of the Firm or its relationship with a customer, client or an employee.

**"Financial Services Company**" means a business enterprise that engages in any of the following services (itself or through an affiliate or subsidiary), regardless of whether such services are the principle strategy or revenue-generating activity:

- commercial or retail banking, including, but not limited to, commercial, institutional and personal trust, custody and/or lending and processing services, internet banking, originating and servicing mortgages, issuing and servicing credit cards, payment servicing or processing or merchant services,
- insurance, including but not limited to, guaranteeing against loss, harm, damage, illness, disability or death, providing and issuing annuities, acting as principal, agent or broker for purpose of the forgoing,
- financial, investment or economic advisory services, including but not limited to, investment banking services (such as advising on mergers or dispositions, underwriting, dealing in, or making a market in securities or other similar activities), brokerage services, investment management services, asset management services, foreign exchange services, interbank networks and hedge funds,
- issuing, trading or selling instruments representing interests in pools of assets or in derivatives instruments,
- financial technology companies, such as those selling blockchain services, or offering or selling financial products/services,
- advising on, or investing in, private equity or real estate funds or ventures, or
- any similar activities that the Director of Human Resources or nominee determines in his or her sole discretion constitute financial services.

**"Firmwide Financial Threshold"** means a cumulative return on tangible common equity for calendar years 2024, 2025 and 2026 of not less than 15%. Cumulative return on tangible common equity means (i) the sum of the Firm's reported net income for all three calendar years, divided by (ii) reported year-end tangible equity averaged over the three years.

**"Government Office"** means (i) a full-time position in an elected or appointed office in local, state, or federal government (including equivalent positions outside the U.S. or in a supranational organization), not reasonably anticipated to be a full-career position, or (ii) conducting a bona fide full-time campaign for such an elective public office after formally filing for candidacy, where it is customary and reasonably necessary to campaign full-time for the office.

"Line of Business" means a business unit of the Firm (or one or more business units designated below under the definition "Line of Business Financial Threshold" of the Corporate Investment Bank). All Corporate Functions (including the functions of the Chief Investment Office) are considered a single Line of Business.

"Line of Business Financial Threshold" means the financial threshold set forth below for the following Lines of Business based on the Firm's management reporting system:

Asset & Wealth Management	Annual negative pre-tax pre-provision income <sup>1</sup>
Card and Auto	Annual negative pre-tax pre-loan loss reserve income <sup>2</sup>
Commercial Banking	Annual negative pre-tax pre-loan loss reserve income <sup>2</sup>
Corporate & Investment Bank	Annual negative pre-tax pre-provision income <sup>1</sup> for CIB overall or annual negative allocated product revenues (excluding XVA) for: • Fixed Income • Equities • Securities Services • Global Investment Banking • Payments
Consumer Banking, J.P. Morgan Wealth Management and Business Banking	Annual negative pre-tax pre-loan loss reserve income <sup>2</sup>
Corporate Functions (including Chief Investment Office and Strategy & Growth Office)	Annual negative pre-tax pre-provision income <sup>1</sup> at the Firm level
Home Lending	Annual negative pre-tax pre-loan loss reserve income <sup>2</sup>

**"Not-for-Profit Organization"** means an entity exempt from tax under state law and under Section 501(c)(3) of the Code. Section 501(c)(3) only includes entities organized and operated exclusively for religious, charitable, scientific, testing for public safety, literary or educational purposes, or to foster national or international amateur sports competition or for the prevention of cruelty to children or animals. Not-for-Profit Organization shall also mean entities outside the United States exempt from local and national tax laws because they are organized and operated exclusively for religious, charitable, scientific, testing for public safety, literary or educational purposes, or to foster national or international amateur sports competition or for the prevention of cruelty to children or animals.

"Recognized Service" means the period of service as an employee set forth in the Firm's applicable service-related policies.

# **Government Office Requirements**

You may be eligible to continue vesting in all or part of your award if you voluntarily resign to accept a Government Office (as defined above) or to become a candidate for an elective Government Office.

### Full Career Eligibility:

"<u>Government Office Requirements</u>" does not apply to you if you satisfy the subsection captioned "--Full Career Eligibility" as of the date that you voluntarily terminate your employment with the Firm.

### **Eligibility:**

Eligibility for continued vesting is conditioned on your providing the Firm:

- At least 60 days' advance written notice of your intention to resign to accept or pursue a Government Office (see section captioned "<u>Definitions</u>"), during which period you must perform in a cooperative and professional manner services requested by the Firm and not provide services for any other employer. The Firm may elect to shorten this notice period at the Firm's sole discretion.
- Confirmation, in a form of satisfactory to the firm, that vesting in this award pursuant to this provision would not violate any applicable law, regulation or rule.
- Documentation in a form satisfactory to the Firm that your resignation is for the purpose of accepting a Government Office or becoming a candidate for a Government Office. (See Section captioned "Definitions".)

### Portion of Your Awards Subject to Continued Vesting:

Subject to the conditions below, the percentage of your outstanding awards that will continue to vest in accordance with this award's original schedule will be based on your years of continuous service completed with the Firm immediately preceding your termination date, as follows:

- 50% if you have at least 3 but less than 4 years of continuous service,
- 75% if you have at least 4 but less than 5 years of continuous service, or
- 100% if you have 5 or more years of continuous service.

The portion of each award subject to continued vesting above is referred to as the "CV Award" and the portion not subject to continued vesting will be cancelled on the date your employment terminates.

#### **Conditions for Continued Vesting of Awards:**

- You must remain in a non-elective Government Office for two or more years after your employment with the Firm terminates to receive in full your CV Award; provided that if your non-elective Government Office is for a period less than two years, you will be entitled to retain any portion of the CV Award with a vesting date during your period of Government Service; or
- In the case of resignation from the Firm to campaign for an elective Government Office, your name must be on the primary or final public ballot for the election. (If you are not elected, see below for employment restrictions.)

#### **Satisfaction of Conditions:**

If your service in a Government Office ends two years or more after your employment with the Firm terminates, or in the case of resignation from the Firm to campaign for a Government Office, your name is on the primary or final public ballot for the election and you are not elected, any CV Awards then outstanding and any such awards that would have then been outstanding but for an accelerated distribution of shares (as described in the subsection captioned "Accelerated Distribution for Ethics or Conflict Reasons Resulting From Employment by a Government Entity") will be subject for the remainder of the applicable vesting period to the same terms and conditions of this Award Agreement, including employment restrictions during the vesting period, as if you had resigned from the Firm having met the requirements for Full Career Eligibility.

#### Failure to Satisfy Conditions:

If you do not satisfy the above "Conditions for Continued Vesting of Awards", any outstanding RSUs under each CV Award will be cancelled. You also will be required to repay the Fair Market Value of the number of shares (before tax and other withholdings) of Common Stock distributed to you that would have been outstanding as RSUs on the date you failed to satisfy the "Condition for Continued Vesting of Awards" but for their accelerated distribution (as described in the subsection captioned "Accelerated Distribution for Ethics or Conflict Reasons Resulting From Employment by a Government Entity"). Fair Market Value for this purpose will be determined as the date that the shares were distributed.

# JPMORGAN CHASE & CO. LONG-TERM INCENTIVE PLAN TERMS AND CONDITIONS OF JANUARY 16, 2024 RESTRICTED STOCK UNIT AWARD OPERATING COMMITTEE

# **Award Agreement**

These terms and conditions are made part of the Award Agreement dated as of January 16, 2024 ("Grant Date") awarding Restricted Stock Units ("RSUs") pursuant to the terms of the JPMorgan Chase & Co. Long-Term Incentive Plan ("Plan"). To the extent the terms of the Award Agreement (all references to which will include these terms and conditions) conflict with the Plan, the Plan will govern. The Award Agreement, the Plan and Prospectus supersede any other agreement, whether written or oral, that may have been entered into by the Firm and you relating to this award.

This award was granted on the Grant Date subject to the Award Agreement. **Unless you decline by the deadline and in the manner specified in the Award Agreement, you will have agreed to be bound by these terms and conditions, effective as of the Grant Date.** If you decline the award, it will be cancelled as of the Grant Date.

Capitalized terms that are not defined in "<u>Definitions</u>" below or elsewhere in the Award Agreement will have the same meaning as set forth in the Plan.

JPMorgan Chase & Co. will be referred to throughout the Award Agreement as "JPMorgan Chase" and together with its subsidiaries as the "Firm".

### Form and Purpose of Award

Each RSU represents a non-transferable right to receive one share of Common Stock as of the applicable vesting date as set forth in your Award Agreement.

The purpose of this award is to motivate your future performance for services to be provided during the vesting period and to align your interests with those of the Firm and its shareholders.

### **Dividend Equivalents**

This award is not eligible for dividend equivalent payments.

#### **Vesting Period**

The period from the Grant Date to the last vesting date is the "vesting period" (see subsections captioned "--Amendment" pursuant to which the Firm may extend the vesting period and "--No Ownership Rights/Other Limitations" pursuant to which the Firm may place restrictions on delivered shares of Common Stock following a vesting date).

#### **Protection-Based Vesting**

This award is intended and expected to vest on the vesting date(s), provided that you are continuously employed by the Firm through such vesting date, or you meet the requirements for continued vesting described under the subsections "--Job Elimination", "--Full Career Eligibility", "--Government Office" or "--Disability". However, vesting and the number of RSUs in which you vest are subject to these terms and conditions (including, but not limited to, the section captioned "<u>Remedies</u>" and the following protection-based vesting provision).

Up to a total of fifty percent of your award that would otherwise be distributable to you during the vesting period ("At Risk RSUs") may be cancelled if the Chief Executive Officer of JPMorgan Chase ("CEO") determines in his or her sole discretion that cancellation of all or portion of the At Risk RSUs is appropriate in light of any one or a combination of the following factors:

- Your performance in relation to the priorities for your position, or the Firm's performance in relation to the priorities for which you share responsibility as a member of the Operating Committee, have been unsatisfactory for a sustained period of time. Among the factors the CEO may consider in assessing performance are net income, total net revenue, return on equity, earnings per share and capital ratios of the Firm, both on an absolute basis and, as appropriate, relative to peer firms.
- For any calendar year ending during the vesting period, JPMorgan Chase's annual pre-tax pre-provision income at the Firm level is negative.
- Awards granted to participants in a Line of Business for which you exercise, or during the vesting period exercised, direct or indirect responsibility, were in whole or in part cancelled because the Line of Business did not meet its annual Line of Business Financial Threshold.
- The Firm does not meet the Firmwide Financial Threshold.

In the event that your employment terminates due to "Job Elimination", "Full Career Eligibility", "Government Office" or "Disability" thereby entitling you to continued vesting in your award (or potentially acceleration due to satisfaction of the Government Office Requirements), the cancellation circumstances described above will continue to apply to your At Risk RSUs pursuant to the subsection captioned "Accelerated Distribution for Ethics or Conflict Reasons Resulting From Employment by a Government Entity".

Any determination above with respect to protection-based vesting provisions is subject to ratification by the Compensation and Management Development Committee of the Board of Directors of JPMorgan Chase ("Committee"). In the case of an award to the CEO, all such determinations shall be made by the Committee and ratified by the Board.

# **Holding Requirement**

As of each vesting date, you shall be entitled to a distribution equal to the Fair Market Value of the number of RSUs vesting on such date, less the number being withheld to satisfy tax withholding obligations. You agree that the distribution made to you will be held in an account in your name with restrictions preventing you from transferring, assigning, hedging, selling, pledging, or otherwise encumbering such distribution for a twelve-month period commencing with the vesting date. Such restrictions shall lapse in event of your death.

# **Bonus Recoupment**

In consideration of the grant of this award, you agree that you are subject to the JPMorgan Chase Bonus Recoupment Policy (or successor policy) as in effect from time to time as it applies both to the cash incentive compensation awarded to you for performance year 2023 and to this award. You can access this policy as currently in effect by clicking the following link to the JPMorgan Chase & Co. Corporate Governance Principles web page and scrolling to the Bonus Recoupment Policy located under the section titled "Other Matters":

### https://about.jpmorganchase.com/about/governance/corporate-governance-principles

For the avoidance of doubt, nothing in these terms and conditions in any way limits the rights of the Firm under the JPMorgan Chase Bonus Recoupment Policy (or successor policy).

# **EMEA Malus and Clawback Policy - Identified Staff**

In consideration of grant of this award, and without prejudice to any other provision of this Award Agreement, you agree that you are subject to the JPMorgan Chase EMEA Malus and Clawback Policy - Identified Staff (and any applicable supplement(s) to that policy) or successor policy as in effect from time to time as it applies both to the cash incentive compensation awarded to you for performance year 2022 and to this award.

The provisions of the JPMorgan Chase EMEA Malus and Clawback Policy - Identified Staff set out the terms and conditions applying to the grant of this award which ensure that the Firm is able to meet its regulatory obligations to operate malus (reduce) and/or clawback (recover) to awards in certain circumstances. These include, but are not limited to, where (i) there is a material downturn in the Firm's financial performance or (ii) where the Firm is required to hold more capital. The circumstances in which the events at (i) and (ii) would occur are analogous to some of the circumstances considered under the existing Firmwide terms and conditions, in particular the Bonus Recoupment Policy and the Protection Based Vesting provisions. You can access this policy as currently in effect in My Rewards through the following link: https://myrewards.jpmorganchase.com

### **Termination of Employment**

Except as explicitly set forth below under the subsections captioned "--Job Elimination", "--Full Career Eligibility", "--Government Office" or "--Disability" or under the section captioned "Death", any RSUs outstanding under this award will be cancelled effective on the date your employment with the Firm terminates for any reason.

Subject to these terms and conditions (including, but not limited to, sections captioned "<u>Protection-Based Vesting</u>", "<u>Bonus</u> <u>Recoupment</u>", "<u>EMEA Malus and Clawback Policy - Identified Staff</u>", "<u>Your Obligations</u>" and "<u>Remedies</u>"), you will be eligible to continue to vest (as you otherwise would vest if you were still employed by JPMorgan Chase) with respect to your award in accordance with its terms and conditions following the termination of your employment if one of the following circumstances applies to you:

### • Job Elimination

In the event that the Director of Human Resources or nominee in his or her sole discretion determines that

- the Firm terminated your employment because your job was eliminated, and
- after you are notified that your job will be eliminated, you provided such services as requested by the Firm in a cooperative and professional manner, <u>and</u>
- you satisfied the Release/Certification Requirements set forth below.
- Full Career Eligibility

In the event that the Director of Human Resources or nominee in his or her sole discretion determines that

- you voluntarily terminated your employment with the Firm, had completed at least five years of continuous service with the Firm immediately preceding your termination date, <u>and</u>
- your Recognized Service (as defined below) on your date of termination equaled or exceeded 15 years, or your combined Recognized Service with the Firm and external professional experience (as attested by you to the Firm) equaled or exceeded 30 years, and
- you provided at least 180 days advance written notice to the Firm of your intention to voluntarily terminate your employment under this provision, during which notice period you provided such services as requested by the Firm in a cooperative and professional manner and you did not perform any services for any other employer, <u>and</u>
- continued vesting shall be appropriate, which determination shall be made prior to your termination and will be based on your performance and conduct (before and after providing notice), <u>and</u>
- for 36 months from the date of grant of this award you do not either perform services in any capacity (such as an employee, contractor, consultant, advisor, or self-employed individual, whether paid or unpaid) for a Financial Services Company (as defined below) or work in your profession (whether or not for a Financial Services Company); provided that you may work for a government, education, or Not-for-Profit Organization (as defined below), <u>and</u>
- you satisfied the Release/Certification Requirements set forth below.

After receipt of such advance written notice, the Firm may choose to have you continue to provide services during such 180-day period as a condition to continued vesting or shorten the length of the 180-day period at the Firm's sole discretion, but to a date no earlier than the date you would otherwise meet the service requirement.

Additional advance notice requirements may apply for employees subject to notice period policies (see "Notice Period" below).

# Government Office

In the event that you voluntarily terminate your employment with the Firm to accept a Government Office or become a candidate for an elective Government Office, as described at the end of these terms and conditions under the section captioned "<u>Government Office Requirements</u>". See also definition of Government Office in the section captioned "<u>Definitions</u>".

# • **Disability**

In the event that

- your employment with the Firm terminates because (i) you are unable to return to work while you are receiving benefits under the JPMorgan Chase Long Term Disability Plan, or for non-U.S. employees, under the equivalent JPMorgan Chase sponsored local country plan (in either case, "LTD Plan"), or (ii) if you are not covered by a LTD Plan, you are unable to return to work due to a long-term disability that would qualify for benefits under the applicable LTD Plan, as determined by the Firm or a third party designated by the Firm; provided that you (x) request in writing continued vesting due to such disability within 30 days of the date your employment terminates, and (y) provide any requested supporting documentation and (z) receive the Firm's written consent to such treatment, <u>and</u>
- you satisfied the Release/Certification Requirements set forth below.

# **Release/Certification**

To qualify for continued vesting after termination of your employment under any of the foregoing circumstances:

- you must timely execute and deliver a release of claims in favor of the Firm, having such form and terms as the Firm shall specify,
- with respect to "Full Career Eligibility", prior to the termination of your employment, you must confirm with management that you meet the eligibility criteria (including providing at least 180 days advance written notification), advise that you are seeking to be treated as an individual eligible for "Full Career Eligibility", and receive written consent to such continued vesting,
- with respect to "Full Career Eligibility" and "Government Office", it is your responsibility to (i) notify the Firm within 15 days
  after the date you are no longer in compliance with the employment restrictions (as described herein) or (ii) take the
  appropriate steps to certify to the Firm prior to each vesting date while the employment restrictions are outstanding, on the
  authorized form of, and by the due date set by, the Firm, that you have complied with the employment restrictions
  applicable to you (as described herein) from your date of termination of employment through the applicable vesting date,
- with respect to "Disability", you must satisfy the notice and documentation described above and receive written consent to such continued vesting, and
- in all cases, complied with all other terms of the Award Agreement. (See section captioned "Your Obligations".)

If you die while you are eligible to vest in RSUs under this award, the RSUs will immediately vest and will be distributed in shares of Common Stock (after applicable tax withholding) to your designated beneficiary on file with the Firm's Stock Administration Department, or if no beneficiary has been designated or survives you or if beneficiary designation is not recognized locally, then to your estate unless otherwise required by local legislation. Any shares will be distributed no later than the end of the calendar year immediately following the calendar year which contains your date of death; however, our administrative practice is to register such shares in the name of your beneficiary or estate within 60 days of the Firm's receipt of any required documentation.

# **Your Obligations**

In consideration of the grant of this award, you agree to comply with and be bound by the obligations set forth below next to the subsections captioned "-Confidentiality & Non-Solicitation", "-False Statements", "--Cooperation", "--Compliance with Award Agreement" and "--Notice Period."

# <u>Confidentiality & Non-Solicitation</u>

During your employment by the Firm and for the longer of the (i) one year period following the termination of your employment or, (ii) if your award is not cancelled as of your termination date, the three year period from Grant Date, you will not directly or indirectly, whether on your own behalf or on behalf of any other party, without the prior written consent of the Director of Human Resources: (A) solicit, induce or encourage any of the Firm's then current employees to leave the Firm or to apply for employment elsewhere, unless such current employee has received official, written notice that his or her employment will be terminated due to job elimination, (B) hire any employee or former employee who was employed by the Firm at the date your employment terminated, unless the individual's employment terminated because his or her job was eliminated, or the individual's employment with the Firm has been terminated for more than six months, (C) to the fullest extent enforceable under applicable law, solicit or induce or attempt to induce to leave the Firm, or divert or attempt to divert from doing business with the Firm, any then current customers, suppliers or other persons or entities that were serviced by you or whose names became known to you by virtue of your employment with the Firm, or otherwise interfere with the relationship between the Firm and such customers, suppliers or other persons or entities. This does not apply to publicly known institutional customers that you service after your employment with the Firm without the use of the Firm's confidential or proprietary information.

These restrictions do not apply to authorized actions you take in the normal course of your employment with the Firm, such as employment decisions with respect to employees you supervise or business referrals in accordance with the Firm's policies.

You will not, either during your employment with the Firm or thereafter, directly or indirectly use or disclose to anyone any Confidential Information (as defined herein) related to the Firm's business or its customers except as explicitly permitted by the JPMorgan Chase Code of Conduct and applicable policies or law or legal process. "Confidential Information" includes but is not limited to: (i) information received by the Firm from third parties under confidential conditions; (ii) intellectual property and trade secrets, technical, product, business, financial, or development information from the Firm, the use or disclosure of which reasonably might be construed to be contrary to the interest of the Firm; or (iii) other proprietary information or data, including, but not limited to, customer lists. In addition, following your termination of employment, you will not, without prior written authorization, access the Firm's private and internal information through telephonic, intranet or internet means.

**For Employees with a Work Location in California,** you agree that the restrictions in the first paragraph of this "Confidentiality and Non-Solicitation" provision shall not apply to you. However, you agree that, as a condition of receipt of this award, you will not, for the longer of the (i) one year period following the termination of your employment or, (ii) if your award is not cancelled as of your termination date, the three year period from Grant Date, use "Confidential Information" in order to solicit or otherwise interfere in the relationship between the Firm and any current Firm customers, suppliers, or other persons or entities whose names become known to you by virtue of your employment with the Firm and in connection with your access to Confidential Information.

Nothing in this award precludes you from reporting to the Firm's management or directors, the government, a regulator, a self-regulatory agency, your attorneys, or a court conduct you believe to be in violation of the law or concerns of any known or suspected Code of Conduct violation. It is also not intended to prevent you from responding truthfully to questions or requests from the government, a regulator or in a court of law.

If you are required by law or requested to provide information to any private party, including the news media, related to your or anyone else's employment with the Firm, you will, in advance of providing any response (to the extent lawfully permitted), and within five days of receiving any such legal demand or request, provide written notice to the Firm. Additionally, you agree to cooperate with the Firm in connection with the request for such information to the extent lawfully permitted.

You will not, either during your employment with the Firm or thereafter, make any untrue statements, such that they are made with knowledge of their falsity or with reckless disregard for their truth or falsity, about the Firm, its employees, officers, directors or shareholders as a group in verbal, written, electronic or any other form. This shall not preclude you from reporting to the Firm's management or directors regarding conduct you believe to be in violation of the law or from providing information to or cooperating with any government, regulator or law enforcement agency.

### <u>Cooperation</u>

You will cooperate with any Firm investigation, inquiry, or litigation, and provide full and accurate information to the Firm and its counsel with respect to any matter that relates to issues or events about which you may have knowledge or information, subject to reimbursement for actual, appropriate, and reasonable out-of-pocket expenses incurred by you. This Agreement does not restrict you from communicating with any federal, state, or local government, regulatory, or law enforcement agency or otherwise participating in any investigation or proceeding that may be conducted by any such agency, including providing documents or other information without notice to the Firm.

### <u>Compliance with Award Agreement</u>

You will provide the Firm with any information reasonably requested to determine compliance with the Award Agreement, and you authorize the Firm to disclose the terms of the Award Agreement to any third party who might be affected thereby, including your prospective employer.

### Notice Period

If you are subject to a notice period or become subject to a notice period after the Grant Date, whether by contract or by policy, that requires you to provide advance written notice of your intention to terminate your employment ("Notice Period"), then as consideration for this award and continued employment, you will provide the Firm with the necessary advance written notice that applies to you, as specified by such contract or policy.

After receipt of your notice, the Firm may choose to have you continue to provide services during the applicable Notice Period or may place you on a paid leave for all or part of the applicable Notice Period. During the Notice Period, you shall continue to devote your full time and loyalty to the Firm by providing services in a cooperative and professional manner and not perform any services for any other employer and shall receive your base salary and certain benefits until your employment terminates. You and the Firm may mutually agree to waive or modify the length of the Notice Period.

Regardless of whether a Notice Period applies to you, you must comply with the 180-day advance notice period described under the subsection captioned "--Full Career Eligibility" in the event you wish to terminate employment under that same subsection.

### Remedies

### Detrimental Conduct, Risk Related and Other Cancellation/Recapture

In addition to the cancellation provisions described under the sections captioned "<u>Protection-Based Vesting</u>", "<u>Bonus</u> <u>Recoupment</u>", "<u>EMEA Malus and Clawback Policy - Identified Staff</u>", and "<u>Termination of Employment</u>", up to 100% of your outstanding RSUs under this award may be cancelled if the Firm in its sole discretion determines that:

- Any of the following detrimental and risk-related conduct has occurred:
  - you engaged in conduct detrimental to the Firm insofar as it causes material financial or reputational harm to the Firm or its business activities, or
  - this award was based on materially inaccurate performance metrics, whether or not you were responsible for the inaccuracy, or
  - this award was based on a material misrepresentation by you, or
  - you improperly or with gross negligence failed to identify, raise or assess, in a timely manner and as reasonably expected, risks and/or concerns with respect to risks material to the Firm or its business activities, or
  - your employment was terminated for Cause (see section captioned "<u>Definitions</u>" below) or, in the case of a
    determination after the termination of your employment, that your employment could have been terminated
    for Cause.
- you have failed to comply with any of the advance notice/cooperation requirements or employment restrictions
  applicable to your termination of employment, or
- you have failed to return the required forms specified under the section captioned "<u>Release/Certification</u>" by the specified deadline, or
- you have violated any of the provisions as set forth above in the section captioned "Your Obligations".

To the extent provided under the subsection captioned "--Amendment" below, JPMorgan Chase reserves the right to suspend vesting of this award and/or distribution of shares under this award, including, without limitation, during any period that

JPMorgan Chase is evaluating whether this award is subject to cancellation and/or recovery and/or whether the conditions for distributions of shares under this award are satisfied. JPMorgan Chase is not responsible for any price fluctuations during any period of suspension and, if applicable, suspended units will be reinstated consistent with Plan administration procedures. See also subsection captioned "--No Ownership Rights/Other Limitations".

### <u>Recovery</u>

In addition, you may be required to pay the Firm up to an amount equal to the Fair Market Value (determined as of the applicable vesting date) of the gross number of shares of Common Stock previously distributed under this award as follows:

- Payment may be required with respect to any shares distributed within the three-year period prior to a notice-ofrecovery under this section, if the Firm in its sole discretion determines that:
  - you committed a fraudulent act, or engaged in knowing and willful misconduct related to your employment, or
  - you violated any of the provisions as set forth above in the section captioned "Your Obligations", or
  - you violated the employment restrictions set forth in the subsection "--Full Career Eligibility" or "--Government Office" following the termination of your employment.
- In addition, payment may be required with respect to any shares distributed within the one-year period prior to noticeof-recovery under this section, if the Firm in its sole discretion determines appropriate as a result of the detrimental and risk-related conduct listed in the above "Detrimental Conduct, Risk Related and Other Cancellation/Recapture" subsection.

Notice-of-recovery under this subsection is a written (including electronic) notice from the Firm to you either requiring payment under this subsection or stating that JPMorgan Chase is evaluating requiring payment under this subsection. Without limiting the foregoing, notice-of-recovery will be deemed provided if the Firm makes a good faith attempt to provide written (including electronic) notice at your last known address maintained in the Firm's employment records. For the avoidance of doubt, a notice-of-recovery that the Firm is evaluating requiring payment under this subsection shall preserve JPMorgan Chase's rights to require payment as set forth above in all respects and the Firm shall be under no obligation to complete its evaluation other than as the Firm may determine in its sole discretion.

For purposes of this subsection, shares distributed under this award include shares withheld for tax purposes. However, it is the Firm's intention that you only be required to pay the amounts under this subsection with respect to shares that are or may be retained by you following a determination of tax liability and that you will not be required to pay amounts with respect to shares representing irrevocable tax withholdings or tax payments previously made (whether by you or the Firm) that you will not be able to recover, recapture or reclaim (including as a tax credit, refund or other benefit). Accordingly, JPMorgan Chase will not require you to pay any amount that the Firm or its nominee in his or her sole discretion determines is represented by such withholdings or tax payments.

Payment may be made in shares of Common Stock or in cash. You agree that any repayment will be a lawful recovery under the terms and conditions of your Award Agreement and is not to be construed in any manner as a penalty.

Nothing in the section in any way limits your obligations under "<u>Bonus Recoupment</u>" and "<u>EMEA Malus and Clawback Policy -</u> <u>Identified Staff</u>".

#### <u>Right to an Injunction</u>

You acknowledge that a violation or attempted violation of any of the provisions set forth in "Your Obligations" set forth herein will cause immediate and irreparable damage to the Firm, and therefore agree that the Firm shall be entitled as a matter of right to an injunction, from any court of competent jurisdiction, restraining any violation or further violation of any of the provisions set forth in "Your Obligations"; such right to an injunction, however, shall be cumulative and in addition to whatever other remedies the Firm may have under law or equity.

### **Administrative Provisions**

<u>Withholding Taxes</u>: As a result of legal and/or tax obligations the Firm, in its sole discretion, may (i) retain from each distribution the number of shares of Common Stock required to satisfy applicable tax obligations or (ii) implement any other desirable or necessary procedures, so that appropriate withholding and other taxes are paid to the competent authorities with respect to the vested shares and the award. This may include but is not limited to (i) a market sale of a number of such shares on your behalf substantially equal to the withholding or other taxes, (ii) to the extent required by law, withhold from cash compensation, an amount equal to any withholding obligation with respect to the award and shares that vest under this award, and (iii) retaining shares that vest under this award until you pay any taxes associated with the award and/or vested shares directly to the competent authorities.

**Right to Set Off:** Although the Firm expects to settle this award in share(s) of Common Stock as of the applicable vesting date, as set forth in your Award Agreement, the Firm may, to the maximum extent permitted by applicable law (including Section 409A of the Code to the extent it is applicable to you), retain for itself funds or the Common Stock resulting from any vesting of this award to satisfy any obligation or debt that you owe to the Firm. Notwithstanding any account agreement with the Firm to the contrary, the Firm will not recoup or recover any amount owed from any funds or unrestricted securities held in your name and maintained at the Firm pursuant to such account agreement to satisfy any obligation or debt owed by you under this award without your consent. This restriction on the Firm does not apply to accounts described and authorized in "No Ownership Rights/Other Limitations" described below.

**No Ownership Rights/Other Limitations:** RSUs do not convey the rights of ownership of Common Stock and do not carry voting rights. No shares of Common Stock will be issued to you until after the RSUs have vested. Shares will be issued in accordance with JPMorgan Chase's procedures for issuing stock. By accepting this award, you authorize the Firm, in its sole discretion, to establish on your behalf a brokerage account in your name with the Firm or book-entry account with our stock plan administrator and/or transfer agent and deliver to that account any vested shares derived from the award. You also acknowledge that should there be a determination that the cancellation provisions of this award apply during the period when the vesting of any outstanding RSUs has been suspended, then you agree that such RSUs may be cancelled in whole or part. (See Sections captioned "<u>Protection-Based</u> <u>Vesting</u>", "<u>Bonus Recoupment</u>", "<u>EMEA Malus and Clawback Policy - Identified Staff</u>", "<u>Termination of Employment</u>" and "<u>Remedies</u>", as well as the subsection captioned "--Amendment" permitting suspension of vesting.)

With respect to any applicable vesting date, JPMorgan Chase may impose for any reason, as of such vesting date for such period as it may specify in its sole discretion, such restrictions on the Common Stock to be issued to you as it may deem appropriate, including, but not limited to, restricting the sale, transfer, pledging, assignment, hedging or encumbrance of such shares of Common Stock. Such restrictions described in the last sentence shall not impact your right to vote or receive dividends with respect to the Common Stock. By accepting this award, you acknowledge that during such specified period should there be a determination that the recovery provisions of this award apply, then you agree that you may be required to pay the Firm up to an amount equal to the Fair Market Value (determined as of the applicable vesting date) of the gross number of shares subject to such restrictions (notwithstanding the limitation set forth in the "Right to Set Off" subsection above). (See Sections captioned "<u>Bonus Recoupment</u>" and "<u>Remedies</u>".)

**<u>Binding Agreement</u>**: The Award Agreement will be binding upon any successor in interest to JPMorgan Chase, by merger or otherwise.

**Not a Contract of Employment:** Nothing contained in the Award Agreement constitutes a contract of employment or continued employment. Employment is "at-will" and may be terminated by either you or JPMorgan Chase for any reason at any time. This award does not confer any right or entitlement to, nor does the award impose any obligation on the Firm to provide, the same or any similar award in the future and its value is not compensation for purposes of determining severance.

**Section 409A Compliance:** To the extent that Section 409A of the Code is applicable to this award, distributions of shares hereunder are intended to comply with Section 409A of the Code, and the Award Agreement, including these terms and conditions, shall be interpreted in a manner consistent with such intent.

Notwithstanding anything herein to the contrary, if you (i) are subject to taxation under the Code, (ii) are a specified employee as defined in the JPMorgan Chase 2005 Deferred Compensation Plan and (iii) have incurred a separation from service (as defined in that Plan with the exception of death) and if any units/shares under this award represent deferred compensation as defined in Section 409A and such shares are distributable (under the terms of this award) within six months following, and as a result of your separation from service, then those shares will be delivered to you during the first calendar month after the expiration of six full months from date of your separation from service. Further, if your award is not subject to a substantial risk of forfeiture as defined by regulations issued under Section 409A of the Code, then the remainder of each calendar year immediately following each applicable vesting date set forth in your Award Agreement shall be a payment date for purposes of distributing the vested portion of the award.

**Change in Outstanding Shares:** In the event of any change in the outstanding shares of Common Stock by reason of any stock dividend or split, recapitalization, issuance of a new class of common stock, merger, consolidation, spin-off, combination or exchange of shares or other similar corporate change, or any distributions to stockholders of Common Stock other than regular cash dividends, the Committee will make an equitable substitution or proportionate adjustment, in the number or kind of shares of Common Stock or other securities issued or reserved for issuance pursuant to the Plan and to any RSUs outstanding under this award for such corporate events.

**Interpretation/Administration:** The Committee has sole and complete authority to interpret and administer this Award Agreement, including, without limitation, the power to (i) interpret the Plan and the terms of this Award Agreement; (ii) determine the reason for

termination of employment; (iii) determine application of the post-employment obligations and cancellation and recovery provisions; (iv) decide all claims arising with respect to this award; and (v) delegate such authority as it deems appropriate. Any determination contemplated hereunder by the Committee, the Firm, the Director of Human Resources or their respective delegates or nominees shall be binding on all parties.

Notwithstanding anything herein to the contrary, the determinations of the Director of Human Resources, the Firm, the Committee and their respective delegates and nominees under the Plan and the Award Agreements are not required to be uniform. By way of clarification, the Committee, the Firm, the Director of Human Resources and their respective delegates and nominees shall be entitled to make non-uniform and selective determinations and modifications under Award Agreements and the Plan.

**Amendment:** The Committee or its nominee reserves the right to amend this Award Agreement in any manner, at any time and for any reason; provided, however, that no such amendment shall materially adversely affect your rights under this Award Agreement without your consent except to the extent that the Committee or its delegate considers advisable to (x) comply with applicable laws or changes in or interpretation of applicable laws, regulatory requirements and accounting rules or standards and/or (y) make a change in a scheduled vesting date or impose the restrictions described above under "No Ownership Rights/Other Limitations", in either case, to the extent permitted by Section 409A of the Code if it is applicable to you. This Award Agreement may not be amended except in writing signed by the Director of Human Resources of JPMorgan Chase.

**Severability:** If any portion of the Award Agreement is determined by the Firm to be unenforceable in any jurisdiction, any court or arbitrator of competent jurisdiction or the Director of Human Resources may reform the relevant provisions (e.g., as to length of service, time, geographical area, or scope) to the extent the Firm (or court/arbitrator) considers necessary to make the provision enforceable under applicable law.

Accelerated Distribution for Ethics or Conflict Reasons Resulting From Employment by a Government Entity: Upon receipt of satisfactory evidence that applicable United States federal, state, local, foreign or supranational ethics or conflict of interest laws or regulations require you to divest your interest in JPMorgan Chase RSUs, the Firm may accelerate the distribution of all or part of your outstanding award effective on or before the required divestiture date; provided that no accelerated distribution shall occur if the Firm determines that such acceleration will violate Section 409A of the Code. Accelerated distribution under this paragraph does not impact the dates as set forth in the "Remedies" section above. The time period for recovery shall be determined by the originally scheduled vesting date or distribution date prior to any acceleration event.

If you have voluntarily terminated your employment and have satisfied the requirements of the section captioned "<u>Government Office</u> <u>Requirements</u>", acceleration shall apply (to extent required) to the percentage of your outstanding award that would continue to vest under that section. In the case of a termination of employment where the award is outstanding as a result of the subsections entitled "--Job Elimination" or "--Full Career Eligibility", then acceleration shall apply, to the extent required, to the full outstanding award.

Notwithstanding accelerated distribution pursuant to the foregoing, you will remain subject to the applicable terms of your Award Agreement as if your award had remained outstanding for the duration of the original vesting period and shares had been distributed as scheduled as of each applicable vesting date, including, but not limited to, repayment obligations set forth in the section captioned "<u>Remedies</u>" and the employment restrictions in the sections captioned "<u>Protection-Based Vesting</u>" and "<u>Government Office</u><u>Requirements</u>" and the subsection "--Full Career Eligibility".

**Use of Personal Data:** By accepting this award, you acknowledge that the Firm may process your personal data for the purposes of providing you this award (to include registration of shares and units or establishing a brokerage account on your behalf) and disclosing to third parties, such as service providers or tax and regulatory authorities (e.g., for compensation reporting and payroll tax withholding purposes). Additionally, you agree that the Firm may transfer your personal data to jurisdictions that do not afford protections equivalent to the protections in the country in which we collected your data. Where applicable law provides a right to terminate the foregoing authorization, you may do so at any time, except with respect to tax and regulatory reporting and the Firm's legal and regulatory obligations. In the event you terminate this authorization, your award will be cancelled.

**Governing Law:** This award shall be governed by and construed in accordance with the laws of the State of New York, without regard to conflicts of law principles.

**Choice of Forum:** By accepting this award under the Plan, you agree (and have agreed) that to the extent not otherwise subject to arbitration under an arbitration agreement between you and the Firm, any dispute arising directly or indirectly in connection with this award or the Plan shall be submitted to arbitration in accordance with the rules of the American Arbitration Association if so elected by the Firm in its sole discretion. In the event such a dispute is not subject to arbitration for any reason, you agree to accept the exclusive jurisdiction and venue of the United States District Court for the Southern District of New York with respect to any judicial proceeding in connection with this award or the Plan. You waive, to the fullest extent permitted by law, any objection to personal

jurisdiction or to the laying of venue of such dispute and further agree not to commence any action arising out of or relating to this award or the Plan in any other forum.

<u>Waiver of Jury Trial/Class Claims</u>: By accepting this award, you agree, with respect to any claim brought in connection with your employment with the Firm in any forum (i) to waive the right to a jury trial and (ii) that any judicial proceeding or arbitration claim will be brought on an individual basis, and you hereby waive any right to submit, initiate, or participate in a representative capacity or as a plaintiff, claimant or member in a class action, collective action, or other representative or joint action.

**Litigation:** By accepting any award under the Plan, you agree (and have agreed) that in any action or proceeding by the Firm (other than a derivative suit in the right of the Firm) to enforce the terms and conditions of this Award Agreement or any other Award Agreement where the Firm is the prevailing party, the Firm shall be entitled to recover from you its reasonable attorney fees and expenses incurred in such action or proceeding. In addition, you agree that you are not entitled to, and agree not to seek, advancement of attorney fees and indemnification under the Firm's By-Laws in the event of such a suit by the Firm.

**Non-transferability:** Neither this award or any other outstanding awards of RSUs, nor your interests or rights in any such awards, shall be assigned, pledged, transferred, hedged, hypothecated or subject to any lien. An award may be transferred following your death by will, the laws of descent or by a beneficiary designation on file with the Firm.

**<u>Outstanding Awards</u>**: The Administrative provisions set forth above shall apply to any award of RSUs outstanding as of the date hereof, and such awards are hereby amended.

### Definitions

**"Cause"** means a determination by the Firm that your employment terminated as a result of your (i) violation of any law, rule or regulation (including rules of self-regulatory bodies) related to the Firm's business, (ii) indictment or conviction of a felony, (iii) commission of a fraudulent act, (iv) violation of the JPMorgan Chase Code of Conduct or other Firm policies or misconduct related to your duties to the Firm (other than immaterial and inadvertent violations or misconduct), (v) grossly inadequate performance of the duties associated with your position or job function or failure to follow reasonable directives of your manager, or (vi) any act or failure to act that is injurious to the interests of the Firm or its relationship with a customer, client or an employee.

"Financial Services Company" means a business enterprise that engages in any of the following services (itself or through an affiliate or subsidiary), regardless of whether such services are the principle strategy or revenue-generating activity:

- commercial or retail banking, including, but not limited to, commercial, institutional and personal trust, custody and/or lending and processing services, internet banking, originating and servicing mortgages, issuing and servicing credit cards, payment servicing or processing or merchant services,
- insurance, including but not limited to, guaranteeing against loss, harm, damage, illness, disability, or death, providing and issuing annuities, acting as principal, agent or broker for purpose of the forgoing,
- financial, investment or economic advisory services, including but not limited to, investment banking services (such as
  advising on mergers or dispositions, underwriting, dealing in, or making a market in securities or other similar activities),
  brokerage services, investment management services, asset management services, foreign exchange services, interbank
  networks, and hedge funds,
- issuing, trading, or selling instruments representing interests in pools of assets or in derivatives instruments,
- financial technology companies, such as those selling blockchain services, or offering or selling financial products/services,
- advising on, or investing in, private equity or real estate funds or ventures, or
- any similar activities that the Director of Human Resources or nominee determines in his or her sole discretion constitute financial services.

**"Firmwide Financial Threshold"** means a cumulative return on tangible common equity for calendar years 2024, 2025 and 2026 of not less than 15%. Cumulative return on tangible common equity means (i) the sum of the Firm's reported net income for all three calendar years, divided by (ii) reported year-end tangible equity averaged over the three years.

"Government Office" means (i) a full-time position in an elected or appointed office in local, state, or federal government (including equivalent positions outside the U.S. or in a supranational organization), not reasonably anticipated to be a full-career position, or (ii) conducting a bona fide full-time campaign for such an elective public office after formally filing for candidacy, where it is customary and reasonably necessary to campaign full-time for the office.

"Line of Business" means a business unit of the Firm (or one or more business units designated below under the definition "Line of Business Financial Threshold" of the Corporate Investment Bank). All Corporate Functions (including the functions of the Chief Investment Office) are considered a single Line of Business. "Line of Business Financial Threshold" means the financial threshold set forth below for the following Lines of Business based on the Firm's management reporting system:

Asset & Wealth Management	Annual negative pre-tax pre-provision income <sup>1</sup>
Card and Auto	Annual negative pre-tax pre-loan loss reserve income <sup>2</sup>
Commercial Banking	Annual negative pre-tax pre-loan loss reserve income <sup>2</sup>
Corporate & Investment Bank	Annual negative pre-tax pre-provision income <sup>1</sup> for CIB overall or annual negative allocated product revenues (excluding XVA) for: • Fixed Income • Equities • Securities Services • Global Investment Banking • Payments
Consumer Banking, J.P. Morgan Wealth Management and Business Banking	Annual negative pre-tax pre-loan loss reserve income <sup>2</sup>
Corporate Functions (including Chief Investment Office and Strategy & Growth Office)	Annual negative pre-tax pre-provision income <sup>1</sup> at the Firm level
Home Lending	Annual negative pre-tax pre-loan loss reserve income <sup>2</sup>

**"Not-for-Profit Organization"** means an entity exempt from tax under state law and under Section 501(c)(3) of the Code. Section 501(c)(3) only includes entities organized and operated exclusively for religious, charitable, scientific, testing for public safety, literary or educational purposes, or to foster national or international amateur sports competition or for the prevention of cruelty to children or animals. Not-for-Profit Organization shall also mean entities outside the United States exempt from local and national tax laws because they are organized and operated exclusively for religious, charitable, scientific, testing for public safety, literary or educational purposes, or to foster national or international amateur sports competition or for the prevention of cruelty to children or animals.

"Recognized Service" means the period of service as an employee set forth in the Firm's applicable service-related policies.

### **Government Office Requirements**

You may be eligible to continue vesting in all or part of your award if you voluntarily resign to accept a Government Office (as defined above) or to become a candidate for an elective Government Office.

#### Full Career Eligibility:

"<u>Government Office Requirements</u>" does not apply to you if you satisfy the subsection captioned "--Full Career Eligibility" as of the date that you voluntarily terminate your employment with the Firm.

#### **Eligibility:**

Eligibility for continued vesting is conditioned on your providing the Firm:

- At least 60 days' advance written notice of your intention to resign to accept or pursue a Government Office (see section captioned "<u>Definitions</u>"), during which period you must perform in a cooperative and professional manner services requested by the Firm and not provide services for any other employer. The Firm may elect to shorten this notice period at the Firm's sole discretion.
- Confirmation, in a form of satisfactory to the firm, that vesting in this award pursuant to this provision would not violate any applicable law, regulation or rule.
- Documentation in a form satisfactory to the Firm that your resignation is for the purpose of accepting a Government Office or becoming a candidate for a Government Office. (See Section captioned "Definitions".)

#### Portion of Your Awards Subject to Continued Vesting:

Subject to the conditions below, the percentage of your outstanding awards that will continue to vest in accordance with this award's original schedule will be based on your years of continuous service completed with the Firm immediately preceding your termination date, as follows:

- 50% if you have at least 3 but less than 4 years of continuous service,
- 75% if you have at least 4 but less than 5 years of continuous service, or
- 100% if you have 5 or more years of continuous service.

The portion of each award subject to continued vesting above is referred to as the "CV Award" and the portion not subject to continued vesting will be cancelled on the date your employment terminates.

#### **Conditions for Continued Vesting of Awards:**

- You must remain in a non-elective Government Office for two or more years after your employment with the Firm terminates to receive in full your CV Award; provided that if your non-elective Government Office is for a period less than two years, you will be entitled to retain any portion of the CV Award with a vesting date during your period of Government Service; or
- In the case of resignation from the Firm to campaign for an elective Government Office, your name must be on the primary or final public ballot for the election. (If you are not elected, see below for employment restrictions.)

#### Satisfaction of Conditions:

If your service in a Government Office ends two years or more after your employment with the Firm terminates, or in the case of resignation from the Firm to campaign for a Government Office, your name is on the primary or final public ballot for the election and you are not elected, any CV Awards then outstanding and any such awards that would have then been outstanding but for an accelerated distribution of shares (as described in the subsection captioned "Accelerated Distribution for Ethics or Conflict Reasons Resulting From Employment by a Government Entity") will be subject for the remainder of the applicable vesting period to the same terms and conditions of this Award Agreement, including employment restrictions during the vesting period, as if you had resigned from the Firm having met the requirements for Full Career Eligibility.

#### Failure to Satisfy Conditions:

If you do not satisfy the above "Conditions for Continued Vesting of Awards", any outstanding RSUs under each CV Award will be cancelled. You also will be required to repay the Fair Market Value of the number of shares (before tax and other withholdings) of Common Stock distributed to you that would have been outstanding as RSUs on the date you failed to satisfy the "Condition for Continued Vesting of Awards" but for their accelerated distribution (as described in the subsection captioned "Accelerated Distribution for Ethics or Conflict Reasons Resulting from Employment by a Government Entity"). Fair Market Value for this purpose will be determined as the date that the shares were distributed.

# JPMORGAN CHASE & CO. LONG-TERM INCENTIVE PLAN TERMS AND CONDITIONS OF \_\_\_\_\_\_, 20\_\_\_\_ PERFORMANCE SHARE UNIT AWARD OPERATING COMMITTEE

#### (Protection-Based Vesting Provisions)

#### **Award Agreement**

These terms and conditions are made part of the Award Agreement dated as of \_\_\_\_\_\_ ("Grant Date") awarding performance share units ("PSUs") pursuant to the terms of the JPMorgan Chase & Co. Long-Term Incentive Plan ("Plan"). To the extent the terms of the Award Agreement (all references to which will include these terms and conditions) conflict with the Plan, the Plan will govern. The Award Agreement, the Plan and Prospectus supersede any other agreement, whether written or oral, that may have been entered into by the Firm and you relating to this award.

This award was granted on the Grant Date subject to the Award Agreement and Plan. **Unless you decline by the deadline and in the manner specified in the Award Agreement, you will have agreed to be bound by these terms and conditions, effective as of the Grant Date.** If you decline the award, it will be cancelled as of the Grant Date.

Capitalized terms that are not defined in "<u>Definitions</u>" below or elsewhere in the Award Agreement will have the same meaning as set forth in the Plan.

JPMorgan Chase & Co. will be referred to throughout the Award Agreement as "JPMorgan Chase", and together with its subsidiaries as the "Firm".

### Form and Purpose of Award

Each PSU represents a non-transferable right to receive one share of Common Stock as of the vesting date as set forth in your Award Agreement.

The purpose of this award is to further emphasize sustained long-term performance and to align your interests with those of the Firm and its shareholders.

### Number to Vest on the Vesting Date

Subject to any cancellation in whole or part of your award pursuant to these terms and conditions:

**Performance calculation:** On the vesting date set forth in your Award Agreement, you will vest in a number of PSUs derived by multiplying the Target Award Number by the Award Payout Percentage determined using the Performance Table. See sections captioned "<u>Calculation of Performance Ranking</u>" and "<u>Definitions</u>".

You will also vest in additional shares of Common Stock as calculated under the section captioned, "<u>Reinvested Dividend Equivalent</u> <u>Share Units</u>". Delivery of vested shares to your account will be made not later than the date specified in the last sentence of the subsection captioned "Section 409A Compliance".

### **Reinvested Dividend Equivalent Share Units**

If dividends are paid on Common Stock during the Vesting Period while the award is outstanding, you will receive on the vesting date additional units representing shares of Common Stock as calculated in this section. The number, if any, will be based on the dividends that would have been paid during the Vesting Period as of each dividend payment date on the actual number of shares of Common Stock distributable to you resulting from the vesting of the PSUs, if any, and treated as reinvested in additional shares of Common Stock on each dividend payment based on the Fair Market Value of one share of Common Stock on each dividend payment date ("Reinvested Dividend Equivalent Share Units").

#### **Holding Requirement**

As of the vesting date set forth in your Award Agreement, you shall be entitled to be issued a number of shares of the Common Stock of JPMorgan Chase equal to the number of PSUs, if any, plus any additional Reinvested Dividend Equivalent Share Units, vesting on such date, less the number withheld to satisfy tax withholding obligations. The net number of shares issued to you will be held in an account in your name with restrictions preventing you from transferring, assigning, hedging, selling, pledging, or otherwise encumbering such shares for a two-year period commencing as of the vesting date and ending as of the second anniversary of the vesting date. Such restrictions shall only lapse, prior to the expiration of the two-year holding period, in the event of your death or for an accelerated distribution for ethics or conflict reasons. See section captioned, "Death" and subsection captioned, "Accelerated Distribution for Ethics or Conflict Reasons Resulting from Employment by a Government Entity".

#### **Calculation of Performance Ranking**

For purposes of the Performance Ranking, the ranking of the Firm and of each Performance Company for the Performance Period shall be determined and calculated by the Calculation Agent, using the definitions of "Average Tangible Common Equity" (if otherwise

applicable), "Calculated PSUs", "Firm Reported ROTCE", "Performance Table" and "ROTCE" as set forth in the "<u>Definitions</u>" section of these terms and conditions. See section captioned "<u>Definitions</u>". Except for Firm Reported ROTCE, calculations will be expressed as a decimal to the second place (i.e. xx.yy%), rounded to the nearest hundredth. See section captioned, "<u>Definitions</u>--Performance Table" in the event of a tie. All performance-based calculations as set forth herein are binding and conclusive on you and your successors.

### **Calculation of Performance Ranking**

Unvested PSUs are subject to reduction if the Firm's Common Equity Tier 1 (CET1) capital ratio at any year end falls below a predetermined threshold of \_\_\_\_\_%.

If the Firm's CET1 capital ratio at any year end during the Performance Period is below this predetermined threshold, up to one-third of the Target Award Number of PSUs will be subject to downward adjustment by the CMDC for each such year.

### **Vesting Period**

The period from the Grant Date to the vesting date is the "Vesting Period". (See "Administrative Provision--Amendment" pursuant to which the Firm may extend the vesting period and "No Ownership Rights/Other Limitations" pursuant to which the Firm may place restrictions on delivered shares of Common Stock following the vesting date and section captioned, "Holding Period" above.)

### **Protection-Based Vesting**

This award is intended and expected to vest on the vesting date, provided that you are continuously employed by the Firm through such vesting date, or you meet the requirements for continued vesting described under the subsections "--Job Elimination", "--Full Career Eligibility", "--Government Office" or "--Disability". However, vesting and the number of PSUs that will vest are subject to these terms and conditions (including, but not limited to, sections captioned "<u>Number to Vest on the Vesting Date</u>", "<u>Capital Ratio</u> <u>Performance Threshold</u>", "<u>Remedies</u>", and the following protection-based vesting provision).

Up to a total of fifty percent of your award (including any associated Reinvested Dividend Equivalent Share Units) that would otherwise be distributable to you on the vesting date ("At Risk PSUs") may be cancelled if the Chief Executive Officer of JPMorgan Chase ("CEO") determines in his or her sole discretion that cancellation of all or portion of the At Risk PSUs is appropriate in light of any one or a combination of the following factors:

- Your performance in relation to the priorities for your position, or the Firm's performance in relation to the priorities for which you share responsibility as a member of the Operating Committee, have been unsatisfactory for a sustained period of time. Among the factors the CEO may consider in assessing performance are: net income, total net revenue, earnings per share and capital ratios of the Firm, both on an absolute basis and, as appropriate, relative to peer firms.
- For any calendar year ending during the vesting period, JPMorgan Chase's annual pre-tax pre-provision income at the Firm level is negative.
- RSU awards granted to participants in a Line of Business for which you exercise, or during the vesting period exercised, direct or indirect responsibility, were in whole or in part cancelled because the Line of Business did not meet its annual Line of Business Financial Threshold.
- The Firm does not meet the Firmwide Financial Threshold.

For avoidance of doubt, cancellation of the At Risk PSUs, in whole or part, for one or more of the above factors may occur prior to the end of the Performance Period and the maximum number of At Risk PSUs subject to cancellation prior to the end of the Performance Period will be up to fifty percent of the Target Award Number.

In the event that your employment terminates due to "Job Elimination", "Full Career Eligibility", "Government Office" or "Disability" thereby entitling you to continued vesting in your award, (or potentially acceleration due to satisfaction of the Government Office Requirements), the cancellation circumstances described above will continue to apply.

Any determination above with respect to protection-based vesting provisions is subject to ratification by the Compensation and Management Development Committee of the Board of Directors of JPMorgan Chase ("Committee"). In the case of an award to any current or former CEO, all such determinations shall be made by the Committee and ratified by the Board.

#### **Bonus Recoupment**

In consideration of the grant of this award, you agree that you are subject to the JPMorgan Chase Bonus Recoupment Policy (or successor policy) as in effect from time to time as it applies both to the cash incentive compensation awarded to you for performance year 20XX and to this award. You can access this policy as currently in effect by clicking the following link to the JPMorgan Chase & Co. Corporate Governance Principles web page and scrolling to the Bonus Recoupment Policy located under the section titled "Other Matters":

https://about.jpmorganchase.com/about/governance/corporate-governance-principles

For the avoidance of doubt, nothing in these terms and conditions in any way limits the rights of the Firm under the JPMorgan Chase Bonus Recoupment Policy (or successor policy).

# **Recovery of Erroneously Awarded Incentive-Based Compensation**

In consideration of the grant of this award, you agree that you are subject to the JPMorgan Chase Policy for the Recovery of Erroneously Awarded Incentive-Based Compensation (or successor policy) as in effect from time to time as it applies to this award. You can access this policy as currently in effect by clicking the following link to the Firmwide Policy & Standard Portal, or alternatively typing go/dogma then searching for the Policy for the Recovery of Erroneously Awarded Incentive-Based Compensation.

Firmwide Policy & Standard Portal > Policy for the Recovery of Erroneously Awarded Incentive-Based Compensation

For the avoidance of doubt, nothing in these terms and conditions in any way limits the rights of the Firm under the JPMorgan Chase Policy for the Recovery of Erroneously Awarded Incentive-Based Compensation (or successor policy).

### **Termination of Employment**

Except as explicitly set forth below under the subsections captioned "--Job Elimination", "--Full Career Eligibility", "--Government Office" or "--Disability" or under the section captioned "<u>Death</u>", this award (for avoidance of doubt, including any associated Reinvested Dividend Equivalent Share Units) will be cancelled in full effective on the date your employment with the Firm terminates for any reason.

Subject to these terms and conditions (including, but not limited to, sections captioned "<u>Protection-Based Vesting</u>", "<u>Number to Vest</u> <u>on the Vesting Date</u>", "<u>Bonus Recoupment</u>", "<u>Recovery of Erroneously Awarded Incentive-Based Compensation</u>", "<u>Your Obligations</u>" and "<u>Remedies</u>") you will be eligible to continue to vest (as you otherwise would vest if you were still employed by JPMorgan Chase) with respect to your award in accordance with its terms and conditions following the termination of your employment if one of the following circumstances applies to you:

### Job Elimination

In the event that the Director of Human Resources or nominee in his or her sole discretion determines that

- the Firm terminated your employment because your job was eliminated, and
- after you are notified that your job will be eliminated, you provided such services as requested by the Firm in a cooperative and professional manner, <u>and</u>
- you satisfied the Release/Certification Requirements set forth below.
- Full Career Eligibility

In the event that the Director of Human Resources or nominee in his or her sole discretion determines that

- you voluntarily terminated your employment with the Firm, had completed at least five years of continuous service with the Firm immediately preceding your termination date, and
- the sum of your age and Recognized Service (as defined below) on your date of termination equaled or exceeded 60, and
- you provided at least 180 days advance written notice to the Firm of your intention to voluntarily terminate your employment
  under this provision, during which notice period you provided such services as requested by the Firm in a cooperative and
  professional manner and you did not perform any services for any other employer, and
- continued vesting shall be appropriate, which determination shall be made prior to your termination and will be based on your performance and conduct (before and after providing notice), <u>and</u>
- for 36 months from the date of grant of this award, you do not either perform services in any capacity (such as an employee, contractor, consultant advisor, or self-employed individual, whether paid or unpaid) for a Financial Services Company (as defined below) or work in your profession (whether or not for a Financial Services Company); provided that you may work for a government, education, or Not-for-Profit Organization (as defined below), and
- you satisfied the Release/Certification Requirements set forth below.

After receipt of such advance written notice, the Firm may choose to have you continue to provide services during such 180-day period as a condition to continued vesting or shorten the length of the 180-day period at the Firm's sole discretion, but to a date no earlier than the date you would otherwise meet the age and service requirements.

Additional advance notice requirements may apply for employees subject to notice period policies. (See "Notice Period" below.)

Government Office

In the event that you voluntarily terminate your employment with the Firm to accept a Government Office or become a candidate for an elective Government Office, as described at the end of these terms and conditions under the section captioned "Government Office Requirements". See also definition of Government Office in the section captioned "Definitions".

# • <u>Disability</u>

In the event that

- your employment with the Firm terminates because (i) you are unable to return to work while you are receiving benefits
  under the JPMorgan Chase Long Term Disability Plan, or for non-U.S. employees, under the equivalent JPMorgan Chasesponsored local country plan (in either case, "LTD Plan"), or (ii) if you are not covered by a LTD Plan, you are unable to
  return to work due to a long-term disability that would qualify for benefits under the applicable LTD Plan, as determined by
  the Firm or a third party designated by the Firm; provided that you (x) request in writing continued vesting due to such
  disability within 30 days of the date your employment terminates, and (y) provide any requested supporting documentation
  and (z) receive the Firm's written consent to such treatment, and
- you satisfied the Release/Certification Requirements set forth below.

### **Release/Certification**

To qualify for continued vesting after termination of your employment under any of the foregoing circumstances:

- you must timely execute and deliver a release of claims in favor of the Firm, having such form and terms as the Firm shall specify,
- with respect to "Full Career Eligibility", prior to the termination of your employment, you must confirm with management that you meet the eligibility criteria (including providing at least 180 days advance written notification), advise that you are seeking to be treated as an individual eligible for Full Career Eligibility, and receive written consent to such continued vesting,
- with respect to "Full Career Eligibility" and "Government Office", it is your responsibility to (i) notify the Firm within 15 days
  after the date you are no longer in compliance with the employment restrictions (as described herein) or (ii) take the
  appropriate steps to certify to the Firm prior to the vesting date while the employment restrictions are outstanding, on the
  authorized form of, and by the due date set by, the Firm that you have complied with the employment restrictions applicable to
  you (as described herein) from your date of termination of employment through the applicable vesting date,
- with respect to "Disability", you must satisfy the notice and documentation described above and receive written consent to such continued vesting, and
- in all cases, otherwise complied with all other terms of the Award Agreement. (See section captioned "Your Obligations" below.)

### Death

If you die while you are eligible to vest in this award, your designated beneficiary on file with the Firm's Stock Administration Department, or if no beneficiary has been designated or survives you or if beneficiary designation is not recognized locally, then to your estate unless otherwise required by local legislation, may be entitled to receive a distribution of a number of shares of Common Stock associated with your award. The Award Payout Percentage in the case of death is based on the "Number to Vest on the Vesting Date" calculation described above using the average performance of all completed calendar years, multiplied by one-third of the Target Award Number of PSUs for each completed calendar year in the Performance Period, and using the Award Payout Percentage equal to 100 percent for any remaining calendar years in the Performance Period.

In addition, your beneficiary or your estate shall receive additional shares of Common Stock, i.e., Reinvested Dividend Equivalent Share Units, as set forth in the section captioned, "<u>Reinvested Dividend Equivalent Share Units</u>" but based on dividend equivalents up to the date of your death.

Any shares will be distributed no later than the end of the calendar year immediately following the calendar year which contains your date of death; however, our administrative practice is to register such shares in the name of your beneficiary or estate within 60 days of the Firm's receipt of any required documentation.

### **Your Obligations**

In consideration of the grant of this award, you agree to comply with and be bound by the obligations set forth below next to the subsections captioned "--Confidentiality & Non-Solicitation", "--False Statements", "--Cooperation", "--Compliance with Award Agreement", and "--Notice Period".

### <u>Confidentiality & Non-Solicitation</u>

During your employment by the Firm and for the longer of the (i) one year period following the termination of your employment or, (ii) if your award is not cancelled as of your termination date, the three year period from Grant Date, you will not directly or indirectly, whether on your own behalf or on behalf of any other party, without the prior written consent of the Director of Human Resources: (A) solicit, induce or encourage any of the Firm's then current employees to leave the Firm or to apply for employment elsewhere, unless such current employee has received official, written notice that his or her employment will be terminated due to job elimination, (B) hire any employee or former employee who was employed by the Firm at the date your employment terminated, unless the individual's employment terminated because his or her job was eliminated, or the individual's employment with the Firm has been terminated for more than six months, (C) to the fullest extent enforceable under applicable law, solicit or induce or attempt to induce to leave the Firm, or divert or attempt to divert from doing business with the Firm, any then current customers, suppliers or other persons or entities that were serviced by you or whose names became known to you by virtue of your employment with the Firm, or otherwise interfere with the relationship between the Firm and such customers, suppliers or other persons or entities. This does not apply to publicly known institutional customers that you service after your employment with the Firm without the use of the Firm's confidential or proprietary information.

These restrictions do not apply to authorized actions you take in the normal course of your employment with the Firm, such as employment decisions with respect to employees you supervise or business referrals in accordance with the Firm's policies.

You will not, either during your employment with the Firm or thereafter, directly or indirectly use or disclose to anyone any Confidential Information (as defined herein) related to the Firm's business or its customers except as explicitly permitted by the JPMorgan Chase Code of Conduct and applicable policies or law or legal process. "Confidential Information" includes but is not limited to: (i) information received by the Firm from third parties under confidential conditions; (ii) intellectual property and trade secrets, technical, product, business, financial, or development information from the Firm, the use or disclosure of which reasonably might be construed to be contrary to the interest of the Firm; or (iii) other proprietary information or data, including, but not limited to, customer lists. In addition, following your termination of employment, you will not, without prior written authorization, access the Firm's private and internal information through telephonic, intranet or internet means.

**For Employees with a Work location in California,** you agree that the restrictions in the first paragraph of the "Confidentiality and Non-Solicitation" provision shall not apply to you. However, you agree that, as a condition of receipt of this award, you will not, for the longer of the (i) one year period following the termination of your employment or, (ii) if your award is not cancelled as of your termination date, the three year period from Grant Date, use "Confidential Information" in order to solicit or otherwise interfere in the relationship between the Firm and any current Firm customers, suppliers, or other persons or entities whose names become known to you by virtue of your employment with the Firm and in connection with your access to Confidential Information.

Nothing in this award precludes you from reporting to the Firm's management or directors, the government, a regulator, a self-regulatory agency, your attorneys, or a court, conduct you believe to be in violation of the law or concerns of any known or suspected Code of Conduct violation. It is also not intended to prevent you from responding truthfully to questions or requests from the government, a regulator or in a court of law.

If you are required by law or requested to provide information to any private party, including the news media, related to your or anyone else's employment with the Firm, you will, in advance of providing any response (to the extent lawfully permitted), and within five days of receiving any such legal demand or request, provide written notice to the Firm. Additionally, you agree to cooperate with the Firm in connection with the request for such information to the extent lawfully permitted.

### False Statements

You will not, either during your employment with the Firm or thereafter, make any untrue statements, such that they are made with knowledge of their falsity or with reckless disregard for their truth or falsity, about the Firm, its employees, officers, directors or shareholders as a group in verbal, written, electronic or any other form. This shall not preclude you from reporting to the Firm's management or directors regarding conduct you believe to be in violation of the law or from providing information to or cooperating with any government, regulator or law enforcement agency.

#### <u>Cooperation</u>

You will cooperate with any Firm investigation, inquiry, or litigation, and provide full and accurate information to the Firm and its counsel with respect to any matter that relates to issues or events about which you may have knowledge or information, subject to reimbursement for actual, appropriate, and reasonable out-of-pocket expenses incurred by you. This Agreement does not restrict you from communicating with any federal, state, or local government, regulatory, or law enforcement agency or otherwise participating in any investigation or proceeding that may be conducted by any such agency, including providing documents or other information without notice to the Firm.

### <u>Compliance with Award Agreement</u>

You will provide the Firm with any information reasonably requested to determine compliance with the Award Agreement, and you authorize the Firm to disclose the terms of the Award Agreement to any third party who might be affected thereby, including your prospective employer.

### Notice Period

If you are subject to a notice period or become subject to a notice period after the Grant Date, whether by contract or by policy, that requires you to provide advance written notice of your intention to terminate your employment ("Notice Period"), then as

consideration for this award and continued employment, you will provide the Firm with the necessary advance written notice that applies to you, as specified by such contract or policy.

After receipt of your notice, the Firm may choose to have you continue to provide services during the applicable Notice Period or may place you on a paid leave for all or part of the applicable Notice Period. During the Notice Period, you shall continue to devote your full time and loyalty to the Firm by providing services in a cooperative and professional manner and not perform any services for any other employer and shall receive your base salary and certain benefits until your employment terminates. You and the Firm may mutually agree to waive or modify the length of the Notice Period.

Regardless of whether a Notice Period applies to you, you must comply with the 180-day advance notice period described under the subsection captioned "-- Full Career Eligibility" in the event you wish to terminate employment under that same subsection.

### Remedies

# • Detrimental Conduct, Risk Related and Other Cancellation/Recapture

In addition to the cancellation provisions described under the sections captioned "<u>Protection-Based Vesting</u>", "<u>Bonus</u> <u>Recoupment</u>", "<u>Recovery of Erroneously Awarded Incentive-Based Compensation</u>" and "<u>Termination of Employment</u>", up to 100% of your outstanding PSUs under this award (for the avoidance of doubt, including any associated Reinvested Dividend Equivalent Share Units as well as the Calculated PSUs) may be cancelled if the Firm in its sole discretion determines that:

- Any of the following detrimental and risk-related conduct has occurred:
  - you engaged in conduct detrimental to the Firm insofar as it causes material financial or reputational harm to the Firm or its business activities, or
  - this award was based on materially inaccurate performance metrics, whether or not you were responsible for the inaccuracy, or
  - this award was based on a material misrepresentation by you, or
  - you improperly or with gross negligence failed to identify, raise or assess, in a timely manner and as reasonably expected, risks and/or concerns with respect to risks material to the Firm or its business activities, or
  - your employment was terminated for Cause (see section captioned "<u>Definitions</u>" below) or, in the case of a
    determination after the termination of your employment, that your employment could have been terminated for
    Cause.
- you have failed to comply with any of the advance notice/cooperation requirements or employment restrictions applicable to your termination of employment, or
- you have failed to return the required forms specified under the section captioned "<u>Release/Certification</u>" by the specified deadline, or
- you have violated any of the provisions as set forth above in the section captioned "Your Obligations".

To the extent provided under the subsection captioned "--Amendment" below, JPMorgan Chase reserves the right to suspend vesting of this award and/or distribution of shares under this award, including, without limitation, during any period that JPMorgan Chase is evaluating whether this award is subject to cancellation and/or recovery and/or whether the conditions for distributions of shares under this award are satisfied. The Firm is not responsible for any price fluctuations during any period of suspension and, if applicable, suspended units will be reinstated consistent with Plan administration procedures. See also "Administrative Provisions—No Ownership Rights/Other Limitations".

In addition, you may be required to pay the Firm up to an amount equal to the Fair Market Value (determined as of the applicable vesting date or acceleration date) of the gross number of shares previously distributed, including vested shares subject to the Holding Requirements, under this award as follows:

- Payment may be required with respect to any shares of Common Stock distributed within the three-year period prior to a notice-of-recovery under this section, if the Firm in its sole discretion determines that:
  - you committed a fraudulent act, or engaged in knowing and willful misconduct related to your employment;
  - you violated any of the provisions as set forth above in the section captioned "<u>Your Obligations</u>;" or
  - you violated the employment restrictions set forth in the subsection "Full Career Eligibility" or "Government Office" following the termination of your employment.
- In addition, payment may be required with respect to any shares distributed within the one year period prior to notice-ofrecovery under this section, if the Firm in its sole discretion determines appropriate as a result of the detrimental and riskrelated conduct listed in the above "Detrimental Conduct, Risk Related and Other Cancellation/Recapture" subsection.

Notice-of-recovery under this subsection is a written (including electronic) notice from the Firm to you either requiring payment under this subsection or stating that JPMorgan Chase is evaluating requiring payment under this subsection. Without limiting the foregoing, notice-of-recovery will be deemed provided if the Firm makes a good faith attempt to provide written (including

electronic) notice at your last known address maintained in the Firm's employment records. For the avoidance of doubt, a notice-of-recovery that the Firm is evaluating requiring payment under this subsection shall preserve JPMorgan Chase's rights to require payment as set forth above in all respects and the Firm shall be under no obligation to complete its evaluation other than as the Firm may determine in its sole discretion.

For purposes of this subsection, shares distributed under this award include shares withheld for tax purposes. However, it is the Firm's intention that you only be required to pay the amounts under this subsection with respect to shares that are or may be retained by you following a determination of tax liability and that you will not be required to pay amounts with respect to shares representing irrevocable tax withholdings or tax payments previously made (whether by you or the Firm) that you will not be able to recover, recapture or reclaim (including as a tax credit, refund or other benefit). Accordingly, JPMorgan Chase will not require you to pay any amount that the Firm or its nominee in his or her sole discretion determines is represented by such withholdings or tax payments.

Payment may be made in shares of Common Stock or in cash. You agree that any repayment will be a lawful recovery under the terms and conditions of your Award Agreement and is not to be construed in any manner as a penalty.

Nothing in the section in any way limits your obligations under "<u>Bonus Recoupment</u>" or "<u>Recovery of Erroneously Awarded</u> <u>Incentive-Based Compensation</u>".

### <u>Right to an Injunction</u>

You acknowledge that a violation or attempted violation of any of the provisions set forth in "Your Obligations" set forth herein will cause immediate and irreparable damage to the Firm, and therefore agree that the Firm shall be entitled as a matter of right to an injunction, from any court of competent jurisdiction, restraining any violation or further violation of any of the provisions set forth in "Your Obligations"; such right to an injunction, however, shall be cumulative and in addition to whatever other remedies the Firm may have under law or equity.

### **Administrative Provisions**

**Withholding Taxes:** As a result of legal and/or tax obligations the Firm, in its sole discretion, may (i) retain from each distribution the number of shares of Common Stock required to satisfy applicable tax obligations or (ii) implement any other desirable or necessary procedures, so that appropriate withholding and other taxes are paid to the competent authorities with respect to the vested shares and the award. This may include but is not limited to (i) a market sale of a number of such shares on your behalf substantially equal to the withholding or other taxes, (ii) to the extent required by law, withhold from cash compensation, an amount equal to any withholding obligation with respect to the award and shares that vest under this award, and (iii) retaining shares that vest under this award until you pay any taxes associated with the award and vested shares directly to the competent authorities.

**Right to Set Off:** Although the Firm expects to settle this award in share(s) of Common Stock as of the applicable vesting date, as set forth in your Award Agreement, the Firm may, to the maximum extent permitted by applicable law (including Section 409A of the Code to the extent it is applicable to you), retain for itself funds or the Common Stock resulting from any vesting of this award to satisfy any obligation or debt that you owe to the Firm. Notwithstanding any account agreement with the Firm to the contrary, the Firm will not recoup or recover any amount owed from any funds or unrestricted securities held in your name and maintained at the Firm pursuant to such account agreement to satisfy any obligation or debt or obligation owed by you under this award without your consent. This restriction on the Firm does not apply to accounts described and authorized in "No Ownership Rights/Other Limitations" described below.

**No Ownership Rights/Other Limitations:** PSUs do not convey the rights of ownership of Common Stock and do not carry voting rights. No shares of Common Stock will be issued to you until after the number of PSUs have been determined, if any, and have vested. Shares will be issued in accordance with JPMorgan Chase's procedures for issuing stock. By accepting this award, you authorize the Firm, in its sole discretion, to establish on your behalf a brokerage account in your name with the Firm or book-entry account with our stock plan administrator and/or transfer agent and deliver to that account any vested shares derived from the award. You also acknowledge that should there be a determination that the cancellation provisions of this award apply during the period when the vesting of any outstanding PSUs has been suspended, then you agree that such PSUs may be cancelled in whole or part. (See Sections captioned "Protection-Based Vesting", "Bonus Recoupment", "Recovery of Erroneously Awarded Incentive-Based Compensation", "Termination of Employment" and "Remedies", as well as the subsection captioned "–Amendment" permitting suspension of vesting.)

With respect to any applicable vesting date, JPMorgan Chase may impose for any reason, as of such vesting date for such period as it may specify in its sole discretion, such restrictions on the Common Stock to be issued to you as it may deem appropriate, including, but not limited to, restricting the sale, transfer, pledging, assignment, hedging or encumbrance of such shares of Common Stock. Such restrictions described in the last sentence shall not impact your right to vote or receive dividends with respect to the Common Stock. By accepting this award, you acknowledge that during such specified period should there be a determination that the recovery

provisions of this award apply, then you agree that you may be required to pay the Firm up to an amount equal to the Fair Market Value (determined as of the applicable vesting date) of the gross number of shares subject to such restrictions (notwithstanding the limitation set forth in the "Right to Set Off" subsection above). (See sections captioned "<u>Bonus Recoupment</u>", "<u>Recovery of</u> <u>Erroneously Awarded Incentive-Based Compensation</u>" and "<u>Remedies</u>".)

**Binding Agreement:** The Award Agreement will be binding upon any successor in interest to JPMorgan Chase, by merger or otherwise.

**Not a Contract of Employment:** Nothing contained in the Award Agreement constitutes a contract of employment or continued employment. Employment is "at-will" and may be terminated by either you or JPMorgan Chase for any reason at any time. This award does not confer any right or entitlement to, nor does the award impose any obligation on the Firm to provide, the same or any similar award in the future and its value is not compensation for purposes of determining severance.

**Section 409A Compliance:** To the extent that Section 409A of the Code is applicable to this award, distributions of shares hereunder are intended to comply with Section 409A of the Code, and the Award Agreement, including these terms and conditions, shall be interpreted in a manner consistent with such intent.

Notwithstanding anything herein to the contrary, if you (i) are subject to taxation under the Code, (ii) are a specified employee as defined in the JPMorgan Chase 2005 Deferred Compensation Plan and (iii) have incurred a separation from service (as defined in that Plan with the exception of death) and if any units/shares under this award represent deferred compensation as defined in Section 409A and such shares are distributable (under the terms of this award) within six months following, and as a result of your separation from service, then those shares will be delivered during the first calendar month after the expiration of six full months from date of your separation from service. Further, if your award is not subject to a substantial risk of forfeiture as defined by regulations issued under Section 409A of the Code, then the remainder of each calendar year immediately following the vesting date set forth in your Award Agreement shall be a payment date for purposes of distributing the vested portion of the award.

**Change in Outstanding Shares:** In the event of any change in the outstanding shares of Common Stock by reason of any stock dividend or split, recapitalization, issuance of a new class of common stock, merger, consolidation, spin-off, combination or exchange of shares or other similar corporate change, or any distributions to stockholders of Common Stock other than regular cash dividends, the Committee will make an equitable substitution or proportionate adjustment, in the number or kind of shares of Common Stock or other securities issued or reserved for issuance pursuant to the Plan and to any PSUs outstanding under this award for such corporate events.

**Other Equitable Adjustments:** The Committee may make adjustments (up or down) to the award as it deems to be equitable, to maintain the intended economics of the award in light of changed circumstances, which may include unusual or non-recurring events affecting the Firm (or the Performance Companies) or its financial statements in each case resulting from changes in accounting methods, practices or policies, changes in capital structure by reason of legal or regulatory requirements and such other changed circumstances, as the Committee may deem appropriate.

**Interpretation/Administration**: The Committee has sole and complete authority to interpret and administer this Award Agreement, including, without limitation, the power to (i) interpret the Plan and the terms of this Award Agreement; (ii) determine the reason for termination of employment; (iii) determine application of the post-employment obligations and cancellation and recovery provisions; (iv) decide all claims arising with respect to this award; and (v) delegate such authority as it deems appropriate. Any determination contemplated hereunder by the Committee, the Firm, the Director of Human Resources or their respective delegates or nominees shall be binding on all parties.

Notwithstanding anything herein to the contrary, the determinations of the Director of Human Resources, the Firm, the Committee and their respective delegates and nominees under the Plan and the Award Agreements are not required to be uniform. By way of clarification, the Committee, the Firm, the Director of Human Resources and their respective delegates and nominees shall be entitled to make non-uniform and selective determinations and modifications under Award Agreements and the Plan.

**Amendment:** The Committee or its nominee reserves the right to amend this Award Agreement in any manner, at any time and for any reason; provided, however, that no such amendment shall materially adversely affect your rights under this Award Agreement without your consent except to the extent that the Committee or its delegate considers advisable to (x) comply with applicable laws or changes in or interpretation of applicable laws, regulatory requirements and accounting rules or standards and/or (y) make a change in a scheduled vesting date or impose the restrictions described above under "No Ownership Rights/Other Limitations", in either case, to the extent permitted by Section 409A of the Code if it is applicable to you. This Award Agreement may not be amended except in writing signed by the Director of Human Resources of JPMorgan Chase.

**Severability:** If any portion of the Award Agreement is determined by the Firm to be unenforceable in any jurisdiction, any court or arbitrator of competent jurisdiction or the Director of Human Resources may reform the relevant provisions (e.g., as to length of

service, time, geographical area, or scope) to the extent the Firm (or court/arbitrator) considers necessary to make the provision enforceable under applicable law.

Accelerated Distribution for Ethics or Conflict Reasons Resulting From Employment by a Government Entity: Upon receipt of satisfactory evidence that applicable United States federal, state, local, foreign or supranational ethics or conflict of interest laws or regulations require you to divest your interest in JPMorgan Chase PSUs, the Firm may accelerate the distribution of all or part of your outstanding award, including Reinvested Dividend Equivalent Share Units, effective on or before the required divestiture date and waive the Holding Requirement; provided that no accelerated distribution shall occur if the Firm determines that such acceleration will violate Section 409A of the Code. Accelerated distribution under this paragraph does not impact the dates as set forth in the "<u>Remedies</u>" section above. The time period for recovery shall be determined by the originally scheduled vesting date or distribution date prior to any acceleration event.

If you have voluntarily terminated your employment and have satisfied the requirements of the section captioned "<u>Government Office</u> <u>Requirements</u>", acceleration shall apply (to extent required) to the percentage of your outstanding award that would continue to vest under that section. In the case of a termination of employment where the award is outstanding as a result of the subsections entitled "Job Elimination" or "Full Career Eligibility", then acceleration shall apply, to the extent required, to the full outstanding award. Subject to the two foregoing sections, the number of shares of Common Stock to be received on acceleration shall be determined using the methodology set forth under the section captioned "<u>Death</u>".

To the extent you have vested shares under this award subject to the Holding Requirement and become subject to divestiture requirement as forth herein, the Firm may waive the holding period to the extent required.

Notwithstanding an accelerated distribution or waiver of the Holding Requirement pursuant to the foregoing, you will remain subject to the applicable terms of your Award Agreement as if your award had remained outstanding for the duration of the original vesting period and shares had been distributed as scheduled as of the vesting date, including, but not limited to, repayment obligations set forth in the section captioned "<u>Remedies</u>" and the employment restrictions in the sections captioned "<u>Protection-Based Vesting</u>" and "<u>Government Office Requirements</u>" and the subsection "Full Career Eligibility".

**Use of Personal Data:** By accepting this award, you acknowledge that the Firm may process your personal data for the purposes of providing you this award (to include registration of shares and units or establishing a brokerage account on your behalf) and disclosing to third parties, such as service providers or tax and regulatory authorities (e.g., for compensation reporting and payroll tax withholding purposes). Additionally, you agree that the Firm may transfer your personal data to jurisdictions that do not afford protections equivalent to the protections in the country in which we collected your data. Where applicable law provides a right to terminate the foregoing authorization, you may do so at any time, except with respect to tax and regulatory reporting and the Firm's legal and regulatory obligations. In the event you terminate this authorization, your award will be cancelled.

**Governing Law:** This award shall be governed by and construed in accordance with the laws of the State of New York, without regard to conflicts of law principles.

**Choice of Forum:** By accepting this award under the Plan, you agree (and have agreed) that to the extent not otherwise subject to arbitration under an arbitration agreement between you and the Firm, any dispute arising directly or indirectly in connection with this award or the Plan shall be submitted to arbitration in accordance with the rules of the American Arbitration Association if so elected by the Firm in its sole discretion. In the event such a dispute is not subject to arbitration for any reason, you agree to accept the exclusive jurisdiction and venue of the United States District Court for the Southern District of New York with respect to any judicial proceeding in connection with this award or the Plan. You waive, to the fullest extent permitted by law, any objection to personal jurisdiction or to the laying of venue of such dispute and further agree not to commence any action arising out of or relating to this award or the Plan in any other forum.

**Waiver of Jury Trial/Class Claims:** By accepting this award, you agree, with respect to any claim brought in connection with your employment with the Firm in any forum (i) to waive the right to a jury trial and (ii) that any judicial proceeding or arbitration claim will be brought on an individual basis, and you hereby waive any right to submit, initiate, or participate in a representative capacity or as a plaintiff, claimant or member in a class action, collective action, or other representative or joint action.

**Litigation:** By accepting any award under the Plan, you agree (and have agreed) that in any action or proceeding by the Firm (other than a derivative suit in the right of the Firm) to enforce the terms and conditions of this Award Agreement or any other Award Agreement where the Firm is the prevailing party, the Firm shall be entitled to recover from you its reasonable attorney fees and expenses incurred in such action or proceeding. In addition, you agree that you are not entitled to, and agree not to seek, advancement of attorney fees and indemnification under the Firm's By-Laws in the event of such a suit by the Firm.

**Non-transferability:** Neither this award or any other outstanding awards of restricted stock units or of performance-based share units, nor your interests or rights in any such awards, shall be assigned, pledged, transferred, hedged, hypothecated or subject to any

lien. An award may be transferred following your death by will, the laws of descent or by a beneficiary designation on file with the Firm.

# Definitions

"Average Tangible Common Equity" means annual average common stockholders' equity less annual average goodwill and annual average identifiable intangible assets. Annual averages of the components of Average Tangible Common Equity will be calculated using quarterly balances as reported in publicly available financial disclosures. In the event that quarterly balances are not available, annual year end balances will be used. This calculation is used solely for purposes of the Performance Ranking.

"Award Payout Percentage" means the applicable percentage specified in the Performance Table.

**"Calculated PSUs"** means the number of PSUs determined by multiplying the Target Award Number (after giving effect to any cancellation thereof, in whole or in part) by the Award Payout Percentage corresponding to the Firm's Performance Ranking based on the three-year average performance for the Performance Period (both percentage and ranking, as set forth in the Performance Table); provided that if the average of the Firm's Reported ROTCE for the Performance Period either equals or exceeds \_\_\_\_\_% or is less than \_\_\_\_% (without taking into account any rounding conventions used), \_\_\_\_ percent or \_\_\_\_, respectively as the case may be, shall be substituted for the Performance Period's Award Payout Percentage in calculating the number of PSUs to distribute. For avoidance of doubt, any cancellation of this award (in whole or in part) during the Performance Period will reduce the Target Award Number.

**"Calculation Agent"** means a third party entity not owned or controlled by the Firm, such as an accounting or consulting firm, retained from time to time by the Director of Human Resources or his/her delegate.

**"Cause"** means a determination by the Firm that your employment terminated as a result of your (i) violation of any law, rule or regulation (including rules of self-regulatory bodies) related to the Firm's business, (ii) indictment or conviction of a felony, (iii) commission of a fraudulent act, (iv) violation of the JPMorgan Chase Code of Conduct or other Firm policies or misconduct related to your duties to the Firm (other than immaterial and inadvertent violations or misconduct), (v) grossly inadequate performance of the duties associated with your position or job function or failure to follow reasonable directives of your manager, or (vi) any act or failure to act that is injurious to the interests of the Firm or its relationship with a customer, client or an employee.

**"Financial Services Company"** means a business enterprise that engages in any of the following services (itself or through an affiliate or subsidiary), regardless of whether such services are the principle strategy or revenue-generating activity:

- commercial or retail banking, including, but not limited to, commercial, institutional and personal trust, custody and/or lending
  and processing services, internet banking, originating and servicing mortgages, issuing and servicing credit cards, payment
  servicing or processing or merchant services,
- insurance, including but not limited to, guaranteeing against loss, harm, damage, illness, disability, or death, providing and issuing annuities, acting as principal, agent or broker for purpose of the forgoing,
- financial, investment or economic advisory services, including but not limited to, investment banking services (such as advising on mergers or dispositions, underwriting, dealing in, or making a market in securities or other similar activities), brokerage services, investment management services, asset management services, foreign exchange services, interbank networks and hedge funds,
- issuing, trading or selling instruments representing interests in pools of assets or in derivatives instruments,
- financial technology companies, such as those selling blockchain services, or offering or selling financial products/services,
- advising on, or investing in, private equity or real estate funds or ventures, or
- any similar activities that the Director of Human Resources or nominee determines in his or her sole discretion constitute financial services.

**"Firm Reported ROTCE"** means the Firm's percentage return on tangible common equity for each year in the Performance Period (as calculated for use in its publicly available year-end financial disclosures without taking into account any rounding conventions used for financial reporting purposes).

**"Firmwide Financial Threshold"** means a cumulative return on tangible common equity for calendar years 20XX, 20XX and 20XX of not less than \_\_\_\_\_%. Cumulative return on tangible common equity means (i) the sum of the Firm's reported net income for all three calendar years, divided by (ii) reported year-end tangible equity averaged over the three years.

**"Government Office"** means (i) a full-time position in an elected or appointed office in local, state, or federal government (including equivalent positions outside the U.S. or in a supranational organization), not reasonably anticipated to be a full-career position, or (ii) conducting a bona fide full-time campaign for such an elective public office after formally filing for candidacy, where it is customary and reasonably necessary to campaign full-time for the office.

**"Line of Business"** means a business unit of the Firm (or one or more business units designated below under the definition "Line of Business Financial Threshold" of the Corporate Investment Bank). All Corporate Functions (including the functions of the Chief Investment Office) are considered a single Line of Business.

"Line of Business Financial Threshold" means the financial threshold set forth below: for the following Lines of Business based on the Firm's management reporting system:

Asset & Wealth Management	Annual negative pre-tax pre-provision income <sup>1</sup>
Card and Auto	Annual negative pre-tax pre-loan loss reserve income <sup>2</sup>
Commercial Banking	Annual negative pre-tax pre-loan loss reserve income <sup>2</sup>
Corporate & Investment Bank	Annual negative pre-tax pre-provision income <sup>1</sup> for CIB overall or annual negative allocated product revenues (excluding XVA) for: • Fixed Income • Equities • Securities Services • Global Investment Banking • Payments
Consumer Banking, J.P. Morgan Wealth Management and Business Banking	Annual negative pre-tax pre-loan loss reserve income <sup>2</sup>
Corporate Functions (including Chief Investment Office and Strategy & Growth Office)	Annual negative pre-tax pre-provision income <sup>1</sup> at the Firm level
Home Lending	Annual negative pre-tax pre-loan loss reserve income <sup>2</sup>
<sup>1</sup> Pre-tax pre-provision income means Revenue less Expenses <sup>2</sup> Pre-tax pre-loan loss reserve income means Revenue less (Expenses plus Net Charge-offs)	

**"Not-for-Profit Organization"** means an entity exempt from tax under state law and under Section 501(c)(3) of the Code. Section 501(c)(3) only includes entities organized and operated exclusively for religious, charitable, scientific, testing for public safety, literary or educational purposes, or to foster national or international amateur sports competition or for the prevention of cruelty to children or animals. Not-for-Profit Organization shall also mean entities outside the United States exempt from local and national tax laws because they are organized and operated exclusively for purposes identical to those applicable to Section 501(c)(3) organization.

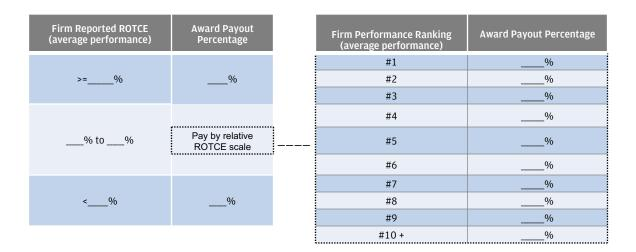
"Performance Companies" mean the following institutions which have business activities that overlap with a significant portion of the Firm's revenue mix: \_\_\_\_\_\_, and \_\_\_\_\_\_, and \_\_\_\_\_\_.

If, during the Performance Period, one or more Performance Companies shall merge, engage in a spin-off or otherwise experience a material change in its revenue mix or business activities or its existence or its primary businesses shall terminate or cease due to receivership, bankruptcy, sale, or otherwise, then the Committee may eliminate such institution from the list of Performance Companies or make such other equitable adjustments, such as adding an acquirer or a new company to the list of Performance Companies, as it deems appropriate, with any such changes having effect for purposes of all calculations hereunder on a prospective basis from the date the applicable change is made.

"Performance Period" means calendar years 20XX, 20XX and 20XX.

"Performance Ranking" means the ranking of the average ROTCE of the Firm as compared to the ranking of the average ROTCE of the Performance Companies as specified in the Performance Table for the Performance Period.

"Performance Table" means the table used in the calculation of PSUs for the Performance Period as set forth below:



If, after the calculation of the Performance Ranking, there is a tie, the tie shall be disregarded for purposes of determining the Award Payout Percentage. For example, in the case of a tie for the fourth ranking between the Firm and a Performance Company, the Firm shall be treated as having satisfied that ranking. In the case of that same tie among Performance Companies, the fourth and fifth rankings will be deemed to have been satisfied.

"Recognized Service" means the period of service as an employee set forth in the Firm's applicable service-related policies.

**"ROTCE"** means for the Firm and each of the Performance Companies a percentage derived by, for each year in the Performance Period, dividing (i) annual earnings from continuing operations less dividends on preferred stock as set forth in published financial disclosures by (ii) the Average Tangible Common Equity for the year. If, prior to the end of the vesting period, the Firm or any Performance Company restates its published financial statements for any year in the Performance Period, ROTCE for that year shall be recalculated for the Firm or Performance Company with the Performance Ranking adjusted, if necessary. This calculation is used solely for purposes of the Performance Ranking.

"Target Award Number" means the number of PSUs designated as such in the Award Agreement.

# **Government Office Requirements**

You may be eligible to continue vesting in all or part of your award if you voluntarily resign to accept a Government Office (as defined above) or to become a candidate for an elective Government Office.

#### Full Career Eligibility:

"<u>Government Office Requirements</u>" does not apply to you if you satisfy the subsection captioned "--Full Career Eligibility" as of the date that you voluntarily terminate your employment with the Firm.

### Eligibility:

Eligibility for continued vesting is conditioned on your providing the Firm:

- At least 60 days' advance written notice of your intention to resign to accept or pursue a Government Office (see section captioned "<u>Definitions</u>"), during which period you must perform in a cooperative and professional manner services requested by the Firm and not provide services for any other employer. The Firm may elect to shorten this notice period at the Firm's sole discretion.
- Confirmation, in a form satisfactory to the Firm, that vesting in this award pursuant to this provision would not violate any applicable law, regulation or rule.
- Documentation in a form satisfactory to the Firm that your resignation is for the purpose of accepting a Government Office or becoming a candidate for a Government Office. (See section captioned "<u>Definitions</u>".)

#### Portion of Your Award Subject to Continued Vesting:

Subject to the conditions below, the percentage of this award that will continue to vest in accordance with this award's original schedule will be based on your years of continuous service completed with the Firm immediately preceding your termination date, as follows:

- 50% if you have at least 3 but less than 4 years of continuous service,
- 75% if you have at least 4 but less than 5 years of continuous service, or
- 100% if you have 5 or more years of continuous service.

The portion of this award subject to continued vesting above is referred to as the "CV Award" and the portion not subject to continued vesting will be cancelled as of the date your employment terminates.

#### Conditions for Continued Vesting of Award:

- You must remain in a non-elective Government Office for two or more years after your employment with the Firm terminates to be eligible to receive the CV Award; provided that if your non-elective Government Office is for a period less than two years, you will be eligible to receive the CV Award if it has a vesting date during your period of Government Service; or
- In the case of resignation from the Firm to campaign for an elective Government Office, your name must be on the primary or final
  public ballot for the election. (If you are not elected, see below for employment restrictions.)

For avoidance of doubt, the performance criteria and protection-based vesting set forth in these terms and conditions continue to apply to a CV Award.

#### Satisfaction of Conditions:

If your service in a Government Office ends two years or more after your employment with the Firm terminates, or in the case of resignation from the Firm to campaign for a Government Office, your name is on the primary or final public ballot for the election and you are not elected, any CV Awards then outstanding and any such awards that would have then been outstanding but for an accelerated distribution of shares (as described in the subsection captioned "--Accelerated Distribution for Ethics or Conflict Reasons Resulting From Employment by a Government Entity") will be subject for the remainder of the applicable vesting period to the same terms and conditions of this Award Agreement, including employment restrictions during the vesting period, as if you had resigned from the Firm having met the requirements for Full Career Eligibility.

#### Failure to Satisfy Conditions:

If you do not satisfy the above "Conditions for Continued Vesting of Awards", any outstanding PSUs under the CV Award will be cancelled. You also will be required to repay the Fair Market Value of the number of shares (before tax and other withholdings) of Common Stock distributed to you that would have been outstanding as PSUs on the date you failed to satisfy the "Conditions for Continued Vesting of Award" but for their accelerated distribution (as described in subsection captioned, "Accelerated Distribution for Ethics or Conflict Reasons Resulting From Employment by a Government Entity"). Fair Market Value for this purpose will be determined as the date that the shares were distributed.

# JPMORGAN CHASE & CO. LONG-TERM INCENTIVE PLAN TERMS AND CONDITIONS OF \_\_\_\_\_\_, 20\_\_\_\_ PERFORMANCE SHARE UNIT AWARD OPERATING COMMITTEE (Protection-Based Vesting Provisions)

#### **Award Agreement**

These terms and conditions are made part of the Award Agreement dated as of \_\_\_\_\_\_ ("Grant Date") awarding performance share units ("PSUs") pursuant to the terms of the JPMorgan Chase & Co. Long-Term Incentive Plan ("Plan"). To the extent the terms of the Award Agreement (all references to which will include these terms and conditions) conflict with the Plan, the Plan will govern. The Award Agreement, the Plan and Prospectus supersede any other agreement, whether written or oral, that may have been entered into by the Firm and you relating to this award.

This award was granted on the Grant Date subject to the Award Agreement and Plan. **Unless you decline by the deadline and in the manner specified in the Award Agreement, you will have agreed to be bound by these terms and conditions, effective as of the Grant Date.** If you decline the award, it will be cancelled as of the Grant Date.

Capitalized terms that are not defined in "<u>Definitions</u>" below or elsewhere in the Award Agreement will have the same meaning as set forth in the Plan.

JPMorgan Chase & Co. will be referred to throughout the Award Agreement as "JPMorgan Chase", and together with its subsidiaries as the "Firm".

### Form and Purpose of Award

Each PSU represents a non-transferable right to receive one share of Common Stock following each vesting date as set forth in your Award Agreement.

The purpose of this award is to further emphasize sustained long-term performance and to align your interests with those of the Firm and its shareholders.

### Number of Performance Share Units at End of Performance Period

Subject to any cancellation in whole or part of your award pursuant to these terms and conditions:

**Performance calculation:** The number of PSUs at the end of the Performance Period will be derived by multiplying the Target Award Number by the Award Payout Percentage determined using the Performance Table.

The number of PSUs determined above will be subject to the Qualitative Performance Factor (as detailed below), which if the Committee determines that such an adjustment is appropriate, will be applied following the end of each year during the Performance Period, to adjust downward one-third of the Target Award Number of PSUs for each calendar year in the Performance Period. Additionally, the Committee, in its discretion, may make a qualitative performance assessment based on the entire three-year Performance Period and apply the Qualitative Performance Factor to the entire number of PSUs determined above.

See sections captioned "Calculation of Performance Ranking" and "Definitions".

Delivery of vested shares of common stock to your account will be made not later than the date specified in the last sentence of the subsection captioned "Section 409A Compliance".

#### **Reinvested Dividend Equivalent Share Units**

This award is not eligible for reinvested dividend equivalent share units.

### **Holding Requirement**

The net number of shares of Common Stock (after tax and all other lawful withholdings) in which you have vested, if any, as of the vesting date set forth in your Award Agreement will be held in an account in your name with restrictions preventing you from transferring, assigning, hedging, selling, pledging or otherwise encumbering such shares for (i) a twelve month period measured from each vesting date; and (ii) a two-year period for such shares vesting on \_\_\_\_\_\_, with the holding periods running concurrently. Such restrictions shall only lapse, prior to the expiration of the two-year holding period, in the event of your death or for an accelerated distribution for ethics or conflict reasons. See section captioned, "<u>Death</u>" and subsection captioned, "Accelerated Distribution for Ethics or Conflict Reasons Resulting from Employment by a Government Entity".

### **Calculation of Performance Ranking**

For purposes of the Performance Ranking, the ranking of the Firm and of each Performance Company for the Performance Period shall be determined and calculated by the Calculation Agent, using the definitions of "Average Tangible Common Equity" (if otherwise applicable), "Calculated PSUs", "Firm Reported ROTCE", "Performance Table" and "ROTCE" as set forth in the "<u>Definitions</u>" section of these terms and conditions. See section captioned "<u>Definitions</u>". Except for Firm Reported ROTCE, calculations will be expressed as a decimal to the second place (i.e. xx.yy%), rounded to the nearest hundredth. See section captioned, "<u>Definitions</u>--Performance Table" in the event of a tie. All performance-based calculations as set forth herein are binding and conclusive on you and your successors.

# **Capital Ratio Performance Threshold**

Unvested PSUs are subject to reduction if the Firm's Common Equity Tier 1 (CET1) capital ratio at any year end falls below a predetermined threshold of \_\_\_\_\_%.

If the Firm's CET1 capital ratio at any year end during the Performance Period is below this predetermined threshold, up to one-third of the Target Award Number of PSUs will be subject to downward adjustment by the CMDC for each such year.

### **Qualitative Performance**

Determination of Qualitative Performance Factor. Annually during the Performance Period, the Committee will formally assess your qualitative performance based on four broad categories: (1) Client/Customer Focus; (2) Risk, Controls & Conduct; (3) Teamwork & Leadership; and (4) Business Results. If the Committee determines that your performance "Meets" expectations, no downward adjustment to one-third of the Target Award Number of PSUs for that year shall take place (and the Qualitative Performance Factor shall be 100%). If the Committee determines that your performance did "Not Meet" expectations, the Committee shall determine whether a downward adjustment is appropriate, and if so, to what extent. A downward adjustment could result in a Qualitative Performance Factor of between 0% and 99%, depending on the circumstances. During the Performance Period, a 0% Performance Factor for each year in the Performance Period would reduce your Target Award Number of PSUs to zero, resulting in the cancellation of award with no shares vesting.

Additionally, the Committee may, in its sole discretion, make such assessment of your qualitative performance based on your performance during the entire three-year Performance Period and apply the Qualitative Performance Factor to the entire number of PSUs determined under section captioned "Number of Performance Share Units at the end of the Performance Period". In the case of a Qualitative Performance Factor of 0%, the award would be cancelled.

The assessment will have regard to feedback solicited from the Chair of the UK Remuneration Committee to incorporate qualitative performance against local regulatory responsibilities as a "Senior Manager" of the relevant UK-regulated entities.

The Qualitative Performance Factor shall only be applied, if applicable, in respect of a period of your employment with the Firm, or as soon as administratively practical.

#### **Protection-Based Vesting**

This award is intended and expected to vest on each vesting date set forth in your Award Agreement, provided that you are continuously employed by the Firm through such vesting date, or you meet the requirements for continued vesting described under the subsections "--Job Elimination", "--Full Career Eligibility", "--Government Office" or "--Disability". However, vesting and the number of PSUs that will vest are subject to these terms and conditions (including, but not limited to, sections captioned "<u>Number of</u> <u>Performance Share Units at End of Performance Period</u>", "<u>Capital Ratio Performance Threshold</u>", "<u>Remedies</u>", and the following protection-based vesting provision).

Up to a total of fifty percent of your award that would otherwise be distributable to you as of any vesting date ("At Risk PSUs") may be cancelled if the Chief Executive Officer of JPMorgan Chase ("CEO") determines in his or her sole discretion that cancellation of all or portion of the At Risk PSUs is appropriate in light of any one or a combination of the following factors:

- Your performance in relation to the priorities for your position, or the Firm's performance in relation to the priorities for which you share responsibility as a member of the Operating Committee, have been unsatisfactory for a sustained period of time. Among the factors the CEO may consider in assessing performance are: net income, total net revenue, earnings per share and capital ratios of the Firm, both on an absolute basis and, as appropriate, relative to peer firms.
- For any calendar year ending during the vesting period, JPMorgan Chase's annual pre-tax pre-provision income at the Firm level is negative.
- RSU awards granted to participants in a Line of Business for which you exercise, or during the vesting period exercised, direct or indirect responsibility, were in whole or in part cancelled because the Line of Business did not meet its annual Line of Business Financial Threshold.
- The Firm does not meet the Firmwide Financial Threshold.

For avoidance of doubt, cancellation of the At Risk PSUs, in whole or part, for one or more of the above factors may occur prior to the end of the Performance Period and the maximum number of At Risk PSUs subject to cancellation prior to the end of the Performance Period will be up to fifty percent of the Target Award Number.

In the event that your employment terminates due to "Job Elimination", "Full Career Eligibility", "Government Office" or "Disability" thereby entitling you to continued vesting in your award, (or potentially acceleration due to satisfaction of the Government Office Requirements), the cancellation circumstances described above will continue to apply.

Any determination above with respect to protection-based vesting provisions is subject to ratification by the Compensation and Management Development Committee of the Board of Directors of JPMorgan Chase ("Committee"). In the case of an award to any current or former CEO, all such determinations shall be made by the Committee and ratified by the Board.

### **Bonus Recoupment**

In consideration of the grant of this award, you agree that you are subject to the JPMorgan Chase Bonus Recoupment Policy (or successor policy) as in effect from time to time as it applies both to the cash incentive compensation awarded to you for performance year 20\_\_\_\_ and to this award. You can access this policy as currently in effect by clicking the following link to the JPMorgan Chase & Co. Corporate Governance Principles web page and scrolling to the Bonus Recoupment Policy located under the section titled "Other Matters":

#### https://about.jpmorganchase.com/about/governance/corporate-governance-principles

For the avoidance of doubt, nothing in these terms and conditions in any way limits the rights of the Firm under the JPMorgan Chase Bonus Recoupment Policy (or successor policy).

### **Recovery of Erroneously Awarded Incentive-Based Compensation**

In consideration of the grant of this award, you agree that you are subject to the JPMorgan Chase Policy for the Recovery of Erroneously Awarded Incentive-Based Compensation (or successor policy) as in effect from time to time as it applies to this award. You can access this policy as currently in effect by clicking the following link to the Firmwide Policy & Standard Portal, or alternatively typing go/dogma then searching for the Policy for the Recovery of Erroneously Awarded Incentive-Based Compensation. Firmwide Policy & Standard Portal > Policy for the Recovery of Erroneously Awarded Incentive-Based Compensation

For the avoidance of doubt, nothing in these terms and conditions in any way limits the rights of the Firm under the JPMorgan Chase Policy for the Recovery of Erroneously Awarded Incentive-Based Compensation (or successor policy).

### **EMEA Malus and Clawback Policy - Identified Staff**

In consideration of grant of this award, and without prejudice to any other provision of this Award Agreement, you agree that you are subject to the JPMorgan Chase EMEA Malus and Clawback Policy - Identified Staff (and any applicable supplement(s) to that policy) or successor policy as in effect from time to time as it applies both to the cash incentive compensation awarded to you for performance year 2023 and to this award.

The provisions of the JPMorgan Chase EMEA Malus and Clawback Policy - Identified Staff set out the terms and conditions applying to the grant of this award which ensure that the Firm is able to meet its regulatory obligations to operate malus (reduce) and/or clawback (recover) to awards in certain circumstances. These include, but are not limited to, where (i) there is a material downturn in the Firm's financial performance or (ii) where the Firm is required to hold more capital. The circumstances in which the events at (i) and (ii) would occur are analogous to some of the circumstances considered under the existing Firmwide terms and conditions, in particular the Bonus Recoupment Policy and the Protection Based Vesting provisions. You can access this policy as currently in effect in My Rewards through the following link: <a href="https://myrewards.jpmorganchase.com">https://myrewards.jpmorganchase.com</a>

### **Termination of Employment**

Except as explicitly set forth below under the subsections captioned "--Job Elimination", "--Full Career Eligibility", "--Government Office" or "--Disability" or under the section captioned "<u>Death</u>", this award will be cancelled in full effective on the date your employment with the Firm terminates for any reason.

Subject to these terms and conditions (including, but not limited to, sections captioned "<u>Protection-Based Vesting</u>", "<u>Bonus</u> <u>Recoupment</u>", "<u>Recovery of Erroneously Awarded Incentive-Based Compensation</u>", "<u>EMEA Malus and Clawback Policy - Identified</u> <u>Staff</u>", "<u>Your Obligations</u>" and "<u>Remedies</u>") you will be eligible to continue to vest (as you otherwise would vest if you were still employed by JPMorgan Chase) with respect to your award in accordance with its terms and conditions following the termination of your employment if one of the following circumstances applies to you:

#### • Job Elimination

In the event that the Director of Human Resources or nominee in his or her sole discretion determines that

- the Firm terminated your employment because your job was eliminated, and
- after you are notified that your job will be eliminated, you provided such services as requested by the Firm in a cooperative and professional manner, and
- you satisfied the Release/Certification Requirements set forth below.

#### • Full Career Eligibility

In the event that the Director of Human Resources or nominee in his or her sole discretion determines that

- you voluntarily terminated your employment with the Firm, had completed at least five years of continuous service with the Firm immediately preceding your termination date, <u>and</u> your Recognized Service (as defined below) on your date of termination equaled or exceeded 15 years, or your combined Recognized Service with the Firm and external professional experience (as attested by you to the Firm) equaled or exceeded 30 years, <u>and</u>
- you provided at least 180 days advance written notice to the Firm of your intention to voluntarily terminate your employment under this provision, during which notice period you provided such services as requested by the Firm in a cooperative and professional manner and you did not perform any services for any other employer, and
- continued vesting shall be appropriate, which determination shall be made prior to your termination and will be based on your performance and conduct (before and after providing notice), <u>and</u>
- for 36 months from the date of grant of this award, you do not either perform services in any capacity (such as an employee, contractor, consultant advisor, or self-employed individual, whether paid or unpaid) for a Financial Services Company (as defined below) or work in your profession (whether or not for a Financial Services Company); provided that you may work for a government, education, or Not-for-Profit Organization (as defined below), and
- you satisfied the Release/Certification Requirements set forth below.

After receipt of such advance written notice, the Firm may choose to have you continue to provide services during such 180-day period as a condition to continued vesting or shorten the length of the 180-day period at the Firm's sole discretion, but to a date no earlier than the date you would otherwise meet the service requirement.

Additional advance notice requirements may apply for employees subject to notice period policies. (See "Notice Period" below.)

#### Government Office

In the event that you voluntarily terminate your employment with the Firm to accept a Government Office or become a candidate for an elective Government Office, as described at the end of these terms and conditions under the section captioned "Government Office Requirements". See also definition of Government Office in the section captioned "Definitions".

#### Disability

In the event that

- your employment with the Firm terminates because (i) you are unable to return to work while you are receiving benefits under the JPMorgan Chase Long Term Disability Plan, or for non-U.S. employees, under the equivalent JPMorgan Chase-sponsored local country plan (in either case, "LTD Plan"), or (ii) if you are not covered by a LTD Plan, you are unable to return to work due to a long-term disability that would qualify for benefits under the applicable LTD Plan, as determined by the Firm or a third party designated by the Firm; provided that you (x) request in writing continued vesting due to such disability within 30 days of the date your employment terminates, and (y) provide any requested supporting documentation and (z) receive the Firm's written consent to such treatment, and
- you satisfied the Release/Certification Requirements set forth below.

#### **Release/Certification**

To qualify for continued vesting after termination of your employment under any of the foregoing circumstances:

- you must timely execute and deliver a release of claims in favor of the Firm, having such form and terms as the Firm shall specify,
- with respect to "Full Career Eligibility", prior to the termination of your employment, you must confirm with management that you meet the eligibility criteria (including providing at least 180 days advance written notification), advise that you are seeking to be treated as an individual eligible for Full Career Eligibility, and receive written consent to such continued vesting,

- with respect to "Full Career Eligibility" and "Government Office", it is your responsibility to (i) notify the Firm within 15 days
  after the date you are no longer in compliance with the employment restrictions (as described herein) or (ii) take the
  appropriate steps to certify to the Firm prior to each vesting date while the employment restrictions are outstanding, on the
  authorized form of, and by the due date set by, the Firm that you have complied with the employment restrictions applicable to
  you (as described herein) from your date of termination of employment through the applicable vesting date,
- with respect to "Disability", you must satisfy the notice and documentation described above and receive written consent to such continued vesting, and
- in all cases, otherwise complied with all other terms of the Award Agreement. (See section captioned "Your Obligations" below.)

#### Death

If you die while you are eligible to vest in this award, your designated beneficiary on file with the Firm's Stock Administration Department (or your estate or if no beneficiary has been designated or survives you or if beneficiary designation is not recognized locally) may be entitled to receive a distribution of a number of shares of Common Stock associated with your award.

Should you die after the end of the Performance Period, your beneficiary will receive shares of Common Stock equal to any outstanding PSUs.

Should you die during the Performance Period, your Beneficiary will receive shares of Common Stock based on the average performance of all completed calendar years, multiplied by one-third of the Target Award Number of PSUs for each completed calendar year in the Performance Period, and using the Award Payout Percentage equal to 100 percent for any remaining calendar years in the Performance Period.

Any shares will be distributed no later than the end of the calendar year immediately following the calendar year which contains your date of death; however, our administrative practice is to register such shares in the name of your beneficiary or estate within 60 days of the Firm's receipt of any required documentation.

#### **Your Obligations**

In consideration of the grant of this award, you agree to comply with and be bound by the obligations set forth below next to the subsections captioned "--Confidentiality & Non-Solicitation", "--False Statements", "--Cooperation", "--Compliance with Award Agreement", and "--Notice Period".

#### <u>Confidentiality & Non-Solicitation</u>

During your employment by the Firm and for the longer of the (i) one year period following the termination of your employment or, (ii) if your award is not cancelled as of your termination date, the three year period from Grant Date, you will not directly or indirectly, whether on your own behalf or on behalf of any other party, without the prior written consent of the Director of Human Resources: (A) solicit, induce or encourage any of the Firm's then current employees to leave the Firm or to apply for employment elsewhere, unless such current employee has received official, written notice that his or her employment will be terminated due to job elimination, (B) hire any employee or former employee who was employed by the Firm at the date your employment terminated, unless the individual's employment terminated because his or her job was eliminated, or the individual's employment with the Firm has been terminated for more than six months, (C) to the fullest extent enforceable under applicable law, solicit or induce or attempt to induce to leave the Firm, or divert or attempt to divert from doing business with the Firm, any then current customers, suppliers or other persons or entities that were serviced by you or whose names became known to you by virtue of your employment with the Firm, or otherwise interfere with the relationship between the Firm and such customers, suppliers or other persons or entities. This does not apply to publicly known institutional customers that you service after your employment with the Firm without the use of the Firm's confidential or proprietary information.

These restrictions do not apply to authorized actions you take in the normal course of your employment with the Firm, such as employment decisions with respect to employees you supervise or business referrals in accordance with the Firm's policies.

You will not, either during your employment with the Firm or thereafter, directly or indirectly use or disclose to anyone any Confidential Information (as defined herein) related to the Firm's business or its customers except as explicitly permitted by the JPMorgan Chase Code of Conduct and applicable policies or law or legal process. "Confidential Information" includes but is not limited to: (i) information received by the Firm from third parties under confidential conditions; (ii) intellectual property and trade secrets, technical, product, business, financial, or development information from the Firm, the use or disclosure of which reasonably might be construed to be contrary to the interest of the Firm; or (iii) other proprietary information or data, including, but not limited to, customer lists. In addition, following your termination of employment, you will not, without prior written authorization, access the Firm's private and internal information through telephonic, intranet or internet means.

**For Employees with a Work location in California,** you agree that the restrictions in the first paragraph of the "Confidentiality and Non-Solicitation" provision shall not apply to you. However, you agree that, as a condition of receipt of this award, you will

not, for the longer of the (i) one year period following the termination of your employment or, (ii) if your award is not cancelled as of your termination date, the three year period from Grant Date, use "Confidential Information" in order to solicit or otherwise interfere in the relationship between the Firm and any current Firm customers, suppliers, or other persons or entities whose names become known to you by virtue of your employment with the Firm and in connection with your access to Confidential Information.

Nothing in this award precludes you from reporting to the Firm's management or directors, the government, a regulator, a self-regulatory agency, your attorneys, or a court, conduct you believe to be in violation of the law or concerns of any known or suspected Code of Conduct violation. It is also not intended to prevent you from responding truthfully to questions or requests from the government, a regulator or in a court of law.

If you are required by law or requested to provide information to any private party, including the news media, related to your or anyone else's employment with the Firm, you will, in advance of providing any response (to the extent lawfully permitted), and within five days of receiving any such legal demand or request, provide written notice to the Firm. Additionally, you agree to cooperate with the Firm in connection with the request for such information to the extent lawfully permitted.

#### False Statements

You will not, either during your employment with the Firm or thereafter, make any untrue statements, such that they are made with knowledge of their falsity or with reckless disregard for their truth or falsity, about the Firm, its employees, officers, directors or shareholders as a group in verbal, written, electronic or any other form. This shall not preclude you from reporting to the Firm's management or directors regarding conduct you believe to be in violation of the law or from providing information to or cooperating with any government, regulator or law enforcement agency.

<u>Cooperation</u>

You will cooperate with any Firm investigation, inquiry, or litigation, and provide full and accurate information to the Firm and its counsel with respect to any matter that relates to issues or events about which you may have knowledge or information, subject to reimbursement for actual, appropriate, and reasonable out-of-pocket expenses incurred by you. This Agreement does not restrict you from communicating with any federal, state, or local government, regulatory, or law enforcement agency or otherwise participating in any investigation or proceeding that may be conducted by any such agency, including providing documents or other information without notice to the Firm.

#### • <u>Compliance with Award Agreement</u>

You will provide the Firm with any information reasonably requested to determine compliance with the Award Agreement, and you authorize the Firm to disclose the terms of the Award Agreement to any third party who might be affected thereby, including your prospective employer.

#### Notice Period

If you are subject to a notice period or become subject to a notice period after the Grant Date, whether by contract or by policy, that requires you to provide advance written notice of your intention to terminate your employment ("Notice Period"), then as consideration for this award and continued employment, you will provide the Firm with the necessary advance written notice that applies to you, as specified by such contract or policy.

After receipt of your notice, the Firm may choose to have you continue to provide services during the applicable Notice Period or may place you on a paid leave for all or part of the applicable Notice Period. During the Notice Period, you shall continue to devote your full time and loyalty to the Firm by providing services in a cooperative and professional manner and not perform any services for any other employer and shall receive your base salary and certain benefits until your employment terminates. You and the Firm may mutually agree to waive or modify the length of the Notice Period.

Regardless of whether a Notice Period applies to you, you must comply with the 180-day advance notice period described under the subsection captioned "-- Full Career Eligibility" in the event you wish to terminate employment under that same subsection.

#### Remedies

## • Detrimental Conduct, Risk Related and Other Cancellation/Recapture

In addition to the cancellation provisions described under the sections captioned "<u>Protection-Based Vesting</u>", "<u>Qualitative</u> <u>Performance Factor</u>", "<u>Bonus Recoupment</u>", "<u>Recovery of Erroneously Awarded Incentive-Based Compensation</u>", "<u>EMEA Malus</u> <u>and Clawback Policy – Identified Staff</u>" and "<u>Termination of Employment</u>", up to 100% of your outstanding PSUs under this award (for the avoidance of doubt, including any associated Reinvested Dividend Equivalent Share Units as well as the Calculated PSUs) may be cancelled if the Firm in its sole discretion determines that:

- Any of the following detrimental and risk-related conduct has occurred:
  - you engaged in conduct detrimental to the Firm insofar as it causes material financial or reputational harm to the Firm or its business activities, or
  - this award was based on materially inaccurate performance metrics, whether or not you were responsible for the inaccuracy, or
  - this award was based on a material misrepresentation by you, or
  - you improperly or with gross negligence failed to identify, raise or assess, in a timely manner and as reasonably expected, risks and/or concerns with respect to risks material to the Firm or its business activities, or
  - your employment was terminated for Cause (see section captioned "<u>Definitions</u>" below) or, in the case of a
    determination after the termination of your employment, that your employment could have been terminated for
    Cause.
- you have failed to comply with any of the advance notice/cooperation requirements or employment restrictions applicable to
  your termination of employment, or
- you have failed to return the required forms specified under the section captioned "<u>Release/Certification</u>" by the specified deadline, or
- you have violated any of the provisions as set forth above in the section captioned "Your Obligations".

To the extent provided under the subsection captioned "--Amendment" below, JPMorgan Chase reserves the right to suspend vesting of this award and/or distribution of shares under this award, including, without limitation, during any period that JPMorgan Chase is evaluating whether this award is subject to cancellation and/or recovery and/or whether the conditions for distributions of shares under this award are satisfied. The Firm is not responsible for any price fluctuations during any period of suspension and, if applicable, suspended units will be reinstated consistent with Plan administration procedures. See also "Administrative Provisions—No Ownership Rights/Other Limitations".

In addition, you may be required to pay the Firm up to an amount equal to the Fair Market Value (determined as of the applicable vesting date or acceleration date) of the gross number of shares of Common Stock previously distributed, including vested shares subject to the Holding Requirements, under this award as follows:

- Payment may be required with respect to any shares of Common Stock distributed within the three-year period prior to a notice-of-recovery under this section, if the Firm in its sole discretion determines that:
  - you committed a fraudulent act, or engaged in knowing and willful misconduct related to your employment;
  - you violated any of the provisions as set forth above in the section captioned "Your Obligations"; or
  - you violated the employment restrictions set forth in the subsection "Full Career Eligibility" or "Government Office" following the termination of your employment.
- In addition, payment may be required with respect to any shares distributed within the one-year period prior to notice-ofrecovery under this section, if the Firm in its sole discretion determines appropriate as a result of the detrimental and riskrelated conduct listed in the above "Detrimental Conduct, Risk Related and Other Cancellation/Recapture" subsection.

Notice-of-recovery under this subsection is a written (including electronic) notice from the Firm to you either requiring payment under this subsection or stating that JPMorgan Chase is evaluating requiring payment under this subsection. Without limiting the foregoing, notice-of-recovery will be deemed provided if the Firm makes a good faith attempt to provide written (including electronic) notice at your last known address maintained in the Firm's employment records. For the avoidance of doubt, a notice-of-recovery that the Firm is evaluating requiring payment under this subsection shall preserve JPMorgan Chase's rights to require payment as set forth above in all respects and the Firm shall be under no obligation to complete its evaluation other than as the Firm may determine in its sole discretion.

For purposes of this subsection, shares distributed under this award include shares withheld for tax purposes. However, it is the Firm's intention that you only be required to pay the amounts under this subsection with respect to shares that are or may be retained by you following a determination of tax liability and that you will not be required to pay amounts with respect to shares representing irrevocable tax withholdings or tax payments previously made (whether by you or the Firm) that you will not be able to recover, recapture or reclaim (including as a tax credit, refund or other benefit). Accordingly, JPMorgan Chase will not require you to pay any amount that the Firm or its nominee in his or her sole discretion determines is represented by such withholdings or tax payments.

Payment may be made in shares of Common Stock or in cash. You agree that any repayment will be a lawful recovery under the terms and conditions of your Award Agreement and is not to be construed in any manner as a penalty.

Nothing in the section in any way limits your obligations under "<u>Bonus Recoupment</u>", "<u>Recovery of Erroneously Awarded</u> <u>Incentive-Based Compensation</u>" or "<u>EMEA Malus and Clawback Policy - Identified Staff</u>".

#### <u>Right to an Injunction</u>

You acknowledge that a violation or attempted violation of any of the provisions set forth in "Your Obligations" set forth herein will cause immediate and irreparable damage to the Firm, and therefore agree that the Firm shall be entitled as a matter of right to an injunction, from any court of competent jurisdiction, restraining any violation or further violation of any of the provisions set forth in "Your Obligations"; such right to an injunction, however, shall be cumulative and in addition to whatever other remedies the Firm may have under law or equity.

#### **Administrative Provisions**

**Withholding Taxes:** As a result of legal and/or tax obligations the Firm, in its sole discretion, may (i) retain from each distribution the number of shares of Common Stock required to satisfy applicable tax obligations or (ii) implement any other desirable or necessary procedures, so that appropriate withholding and other taxes are paid to the competent authorities with respect to the vested shares and the award. This may include but is not limited to (i) a market sale of a number of such shares on your behalf substantially equal to the withholding or other taxes, (ii) to the extent required by law, withhold from cash compensation, an amount equal to any withholding obligation with respect to the award and shares that vest under this award, and (iii) retaining shares that vest under this award until you pay any taxes associated with the award and vested shares directly to the competent authorities.

**Right to Set Off:** Although the Firm expects to settle this award in share(s) of Common Stock as of the applicable vesting date, as set forth in your Award Agreement, the Firm may, to the maximum extent permitted by applicable law (including Section 409A of the Code to the extent it is applicable to you), retain for itself funds or the Common Stock resulting from any vesting of this award to satisfy any obligation or debt that you owe to the Firm. Notwithstanding any account agreement with the Firm to the contrary, the Firm will not recoup or recover any amount owed from any funds or unrestricted securities held in your name and maintained at the Firm pursuant to such account agreement to satisfy any obligation or debt or obligation owed by you under this award without your consent. This restriction on the Firm does not apply to accounts described and authorized in "No Ownership Rights/Other Limitations" described below.

**No Ownership Rights/Other Limitations:** PSUs do not convey the rights of ownership of Common Stock and do not carry voting rights. No shares of Common Stock will be issued to you until after the number of PSUs have been determined, if any, and have vested. Shares will be issued in accordance with JPMorgan Chase's procedures for issuing stock. By accepting this award, you authorize the Firm, in its sole discretion, to establish on your behalf a brokerage account in your name with the Firm or book-entry account with our stock plan administrator and/or transfer agent and deliver to that account any vested shares derived from the award. You also acknowledge that should there be a determination that the cancellation provisions of this award apply during the period when the vesting of any outstanding PSUs has been suspended, then you agree that such PSUs may be cancelled in whole or part. (See Sections captioned "Protection-Based Vesting", "Qualitative Performance Factor", "Bonus Recoupment", "Recovery of Erroneously Awarded Incentive-Based Compensation", "EMEA Malus and Clawback Policy – Identified Staff", "Termination of Employment" and "Remedies", as well as the subsection captioned "–Amendment" permitting suspension of vesting.)

With respect to any applicable vesting date, JPMorgan Chase may impose for any reason, as of such vesting date for such period as it may specify in its sole discretion, such restrictions on the Common Stock to be issued to you as it may deem appropriate, including, but not limited to, restricting the sale, transfer, pledging, assignment, hedging or encumbrance of such shares of Common Stock. Such restrictions described in the last sentence shall not impact your right to vote or receive dividends with respect to the Common Stock. By accepting this award, you acknowledge that during such specified period should there be a determination that the recovery provisions of this award apply, then you agree that you may be required to pay the Firm up to an amount equal to the Fair Market Value (determined as of the applicable vesting date) of the gross number of shares subject to such restrictions (notwithstanding the limitation set forth in the "Right to Set Off" subsection above). (See sections captioned "Bonus Recoupment", "Recovery of Erroneously Awarded Incentive-Based Compensation" and "Remedies".)

**Binding Agreement:** The Award Agreement will be binding upon any successor in interest to JPMorgan Chase, by merger or otherwise.

**Not a Contract of Employment:** Nothing contained in the Award Agreement constitutes a contract of employment or continued employment. Employment is "at-will" and may be terminated by either you or JPMorgan Chase for any reason at any time. This award does not confer any right or entitlement to, nor does the award impose any obligation on the Firm to provide, the same or any similar award in the future and its value is not compensation for purposes of determining severance.

**Section 409A Compliance:** To the extent that Section 409A of the Code is applicable to this award, distributions of shares hereunder are intended to comply with Section 409A of the Code, and the Award Agreement, including these terms and conditions, shall be interpreted in a manner consistent with such intent.

Notwithstanding anything herein to the contrary, if you (i) are subject to taxation under the Code, (ii) are a specified employee as defined in the JPMorgan Chase 2005 Deferred Compensation Plan and (iii) have incurred a separation from service (as defined in that Plan with the exception of death) and if any units/shares under this award represent deferred compensation as defined in Section 409A and such shares are distributable (under the terms of this award) within six months following, and as a result of your separation from service, then those shares will be delivered during the first calendar month after the expiration of six full months from date of your separation from service. Further, if your award is not subject to a substantial risk of forfeiture as defined by regulations issued under Section 409A of the Code, then the remainder of each calendar year immediately following each vesting date set forth in your Award Agreement shall be a payment date for purposes of distributing the vested portion of the award.

**Change in Outstanding Shares:** In the event of any change in the outstanding shares of Common Stock by reason of any stock dividend or split, recapitalization, issuance of a new class of common stock, merger, consolidation, spin-off, combination or exchange of shares or other similar corporate change, or any distributions to stockholders of Common Stock other than regular cash dividends, the Committee will make an equitable substitution or proportionate adjustment, in the number or kind of shares of Common Stock or other securities issued or reserved for issuance pursuant to the Plan and to any PSUs outstanding under this award for such corporate events.

**Other Equitable Adjustments:** Except for the "<u>Qualitative Performance Factor</u>", the Committee may make adjustments (up or down) to the award as it deems to be equitable, to maintain the intended economics of the award in light of changed circumstances, which may include unusual or non-recurring events affecting the Firm (or the Performance Companies) or its financial statements in each case resulting from changes in accounting methods, practices or policies, changes in capital structure by reason of legal or regulatory requirements and such other changed circumstances, as the Committee may deem appropriate.

**Interpretation/Administration**: The Committee has sole and complete authority to interpret and administer this Award Agreement, including, without limitation, the power to (i) interpret the Plan and the terms of this Award Agreement; (ii) determine the reason for termination of employment; (iii) determine application of the post-employment obligations and cancellation and recovery provisions; (iv) decide all claims arising with respect to this award; and (v) delegate such authority as it deems appropriate. Any determination contemplated hereunder by the Committee, the Firm, the Director of Human Resources or their respective delegates or nominees shall be binding on all parties.

Notwithstanding anything herein to the contrary, the determinations of the Director of Human Resources, the Firm, the Committee and their respective delegates and nominees under the Plan and the Award Agreements are not required to be uniform. By way of clarification, the Committee, the Firm, the Director of Human Resources and their respective delegates and nominees shall be entitled to make non-uniform and selective determinations and modifications under Award Agreements and the Plan.

**Amendment:** The Committee or its nominee reserves the right to amend this Award Agreement in any manner, at any time and for any reason; provided, however, that no such amendment shall materially adversely affect your rights under this Award Agreement without your consent except to the extent that the Committee or its delegate considers advisable to (x) comply with applicable laws or changes in or interpretation of applicable laws, regulatory requirements and accounting rules or standards and/or (y) make a change in a scheduled vesting date or impose the restrictions described above under "No Ownership Rights/Other Limitations", in either case, to the extent permitted by Section 409A of the Code if it is applicable to you. This Award Agreement may not be amended except in writing signed by the Director of Human Resources of JPMorgan Chase.

**Severability:** If any portion of the Award Agreement is determined by the Firm to be unenforceable in any jurisdiction, any court or arbitrator of competent jurisdiction or the Director of Human Resources may reform the relevant provisions (e.g., as to length of service, time, geographical area, or scope) to the extent the Firm (or court/arbitrator) considers necessary to make the provision enforceable under applicable law.

Accelerated Distribution for Ethics or Conflict Reasons Resulting From Employment by a Government Entity: Upon receipt of satisfactory evidence that applicable United States federal, state, local, foreign or supranational ethics or conflict of interest laws or regulations require you to divest your interest in JPMorgan Chase PSUs, the Firm may accelerate the distribution of all or part of your outstanding award, effective on or before the required divestiture date and waive the Holding Requirement; provided that no accelerated distribution shall occur if the Firm determines that such acceleration will violate Section 409A of the Code. Accelerated distribution under this paragraph does not impact the dates as set forth in the "<u>Remedies</u>" section above. The time period for recovery shall be determined by the originally scheduled vesting date set forth in your Award Agreement or distribution date prior to any acceleration event.

If you have voluntarily terminated your employment and have satisfied the requirements of the section captioned "<u>Government Office</u> <u>Requirements</u>", acceleration shall apply (to extent required) to the percentage of your outstanding award that would continue to vest under that section. In the case of a termination of employment where the award is outstanding as a result of the subsections entitled "Job Elimination" or "Full Career Eligibility", then acceleration shall apply, to the extent required, to the full outstanding award. Subject to the two foregoing sections, the number of shares of Common Stock to be received on acceleration shall be determined using the methodology set forth under the section captioned "<u>Death</u>".

To the extent you have vested shares under this award subject to the Holding Requirement and become subject to divestiture requirement as forth herein, the Firm may waive the holding period to the extent required.

Notwithstanding an accelerated distribution or waiver of the Holding Requirement pursuant to the foregoing, you will remain subject to the applicable terms of your Award Agreement as if your award had remained outstanding for the duration of the vesting period and shares had been distributed as scheduled as of each vesting date, including, but not limited to, repayment obligations set forth in the section captioned "<u>Remedies</u>" and the employment restrictions in the sections captioned "<u>Protection-Based Vesting</u>" and "<u>Government Office Requirements</u>" and the subsection "Full Career Eligibility".

**Use of Personal Data:** By accepting this award, you acknowledge that the Firm may process your personal data for the purposes of providing you this award (to include registration of shares and units or establishing a brokerage account on your behalf) and disclosing to third parties, such as service providers or tax and regulatory authorities (e.g., for compensation reporting and payroll tax withholding purposes). Additionally, you agree that the Firm may transfer your personal data to jurisdictions that do not afford protections equivalent to the protections in the country in which we collected your data. Where applicable law provides a right to terminate the foregoing authorization, you may do so at any time, except with respect to tax and regulatory reporting and the Firm's legal and regulatory obligations. In the event you terminate this authorization, your award will be cancelled.

**Governing Law:** This award shall be governed by and construed in accordance with the laws of the State of New York, without regard to conflicts of law principles.

**Choice of Forum:** By accepting this award under the Plan, you agree (and have agreed) that to the extent not otherwise subject to arbitration under an arbitration agreement between you and the Firm, any dispute arising directly or indirectly in connection with this award or the Plan shall be submitted to arbitration in accordance with the rules of the American Arbitration Association if so elected by the Firm in its sole discretion. In the event such a dispute is not subject to arbitration for any reason, you agree to accept the exclusive jurisdiction and venue of the United States District Court for the Southern District of New York with respect to any judicial proceeding in connection with this award or the Plan. You waive, to the fullest extent permitted by law, any objection to personal jurisdiction or to the laying of venue of such dispute and further agree not to commence any action arising out of or relating to this award or the Plan in any other forum.

**Waiver of Jury Trial/Class Claims:** By accepting this award, you agree, with respect to any claim brought in connection with your employment with the Firm in any forum (i) to waive the right to a jury trial and (ii) that any judicial proceeding or arbitration claim will be brought on an individual basis, and you hereby waive any right to submit, initiate, or participate in a representative capacity or as a plaintiff, claimant or member in a class action, collective action, or other representative or joint action.

**Litigation:** By accepting any award under the Plan, you agree (and have agreed) that in any action or proceeding by the Firm (other than a derivative suit in the right of the Firm) to enforce the terms and conditions of this Award Agreement or any other Award Agreement where the Firm is the prevailing party, the Firm shall be entitled to recover from you its reasonable attorney fees and expenses incurred in such action or proceeding. In addition, you agree that you are not entitled to, and agree not to seek, advancement of attorney fees and indemnification under the Firm's By-Laws in the event of such a suit by the Firm.

**Non-transferability:** Neither this award or any other outstanding awards of restricted stock units or of performance-based share units, nor your interests or rights in any such awards, shall be assigned, pledged, transferred, hedged, hypothecated or subject to any lien. An award may be transferred following your death by will, the laws of descent or by a beneficiary designation on file with the Firm.

#### Definitions

"Average Tangible Common Equity" means annual average common stockholders' equity less annual average goodwill and annual average identifiable intangible assets. Annual averages of the components of Average Tangible Common Equity will be calculated using quarterly balances as reported in publicly available financial disclosures. In the event that quarterly balances are not available, annual year end balances will be used. This calculation is used solely for purposes of the Performance Ranking.

"Award Payout Percentage" means the applicable percentage specified in the Performance Table.

**"Calculated PSUs"** means the number of PSUs determined by multiplying the Target Award Number (after giving effect to any cancellation thereof, in whole or in part) by the Award Payout Percentage corresponding to the Firm's Performance Ranking based on the three-year average performance for the Performance Period (both percentage and ranking, as set forth in the Performance Table); provided that if the average of the Firm's Reported ROTCE for the Performance Period either equals or exceeds \_\_\_\_% or is less than \_\_\_% (without taking into account any rounding conventions used), \_\_\_ percent or \_\_\_\_, respectively as the case may be, shall be substituted for the Performance Period's Award Payout Percentage in calculating the number of PSUs to distribute. For avoidance of doubt, any cancellation of this award (in whole or in part) during the Performance Period will reduce the Target Award Number.

"Calculation Agent" means a third-party entity not owned or controlled by the Firm, such as an accounting or consulting firm, retained from time to time by the Director of Human Resources or his/her delegate.

**"Cause"** means a determination by the Firm that your employment terminated as a result of your (i) violation of any law, rule or regulation (including rules of self-regulatory bodies) related to the Firm's business, (ii) indictment or conviction of a felony, (iii) commission of a fraudulent act, (iv) violation of the JPMorgan Chase Code of Conduct or other Firm policies or misconduct related to your duties to the Firm (other than immaterial and inadvertent violations or misconduct), (v) grossly inadequate performance of the duties associated with your position or job function or failure to follow reasonable directives of your manager, or (vi) any act or failure to act that is injurious to the interests of the Firm or its relationship with a customer, client or an employee.

**"Financial Services Company"** means a business enterprise that engages in any of the following services (itself or through an affiliate or subsidiary), regardless of whether such services are the principle strategy or revenue-generating activity:

- commercial or retail banking, including, but not limited to, commercial, institutional and personal trust, custody and/or lending
  and processing services, internet banking, originating and servicing mortgages, issuing and servicing credit cards, payment
  servicing or processing or merchant services,
- insurance, including but not limited to, guaranteeing against loss, harm, damage, illness, disability, or death, providing and issuing annuities, acting as principal, agent or broker for purpose of the forgoing,
- financial, investment or economic advisory services, including but not limited to, investment banking services (such as advising on mergers or dispositions, underwriting, dealing in, or making a market in securities or other similar activities), brokerage services, investment management services, asset management services, foreign exchange services, interbank networks and hedge funds,
- issuing, trading or selling instruments representing interests in pools of assets or in derivatives instruments,
- financial technology companies, such as those selling blockchain services, or offering or selling financial products/services,
- · advising on, or investing in, private equity or real estate funds or ventures, or
- any similar activities that the Director of Human Resources or nominee determines in his or her sole discretion constitute financial services.

**"Firm Reported ROTCE"** means the Firm's percentage return on tangible common equity for each year in the Performance Period (as calculated for use in its publicly available year-end financial disclosures without taking into account any rounding conventions used for financial reporting purposes).

**"Firmwide Financial Threshold"** means a cumulative return on tangible common equity for calendar years 20XX, 20XX and 20XX of not less than \_\_\_\_%. Cumulative return on tangible common equity means (i) the sum of the Firm's reported net income for all three calendar years, divided by (ii) reported year-end tangible equity averaged over the three years.

**"Government Office"** means (i) a full-time position in an elected or appointed office in local, state, or federal government (including equivalent positions outside the U.S. or in a supranational organization), not reasonably anticipated to be a full-career position, or (ii) conducting a bona fide full-time campaign for such an elective public office after formally filing for candidacy, where it is customary and reasonably necessary to campaign full-time for the office.

"Line of Business" means a business unit of the Firm (or one or more business units designated below under the definition "Line of Business Financial Threshold" of the Corporate Investment Bank). All Corporate Functions (including the functions of the Chief Investment Office) are considered a single Line of Business.

"Line of Business Financial Threshold" means the financial threshold set forth below: for the following Lines of Business based on the Firm's management reporting system:

Asset & Wealth Management	Annual negative pre-tax pre-provision income <sup>1</sup>
Card and Auto	Annual negative pre-tax pre-loan loss reserve income <sup>2</sup>
Commercial Banking	Annual negative pre-tax pre-loan loss reserve income <sup>2</sup>
Corporate & Investment Bank	Annual negative pre-tax pre-provision income <sup>1</sup> for CIB overall or annual negative allocated product revenues (excluding XVA) for: • Fixed Income • Equities • Securities Services • Global Investment Banking • Payments
Consumer Banking, J.P. Morgan Wealth Management and Business Banking	Annual negative pre-tax pre-loan loss reserve income <sup>2</sup>
Corporate Functions (including Chief Investment Office and Strategy & Growth Office)	Annual negative pre-tax pre-provision income <sup>1</sup> at the Firm level
Home Lending	Annual negative pre-tax pre-loan loss reserve income <sup>2</sup>
<sup>1</sup> Pre-tax pre-provision income means Revenue less Expenses <sup>2</sup> Pre-tax pre-loan loss reserve income means Revenue less (Expenses plus Net Charge-offs)	

"Not-for-Profit Organization" means an entity exempt from tax under state law and under Section 501(c)(3) of the Code. Section 501(c)(3) only includes entities organized and operated exclusively for religious, charitable, scientific, testing for public safety, literary or educational purposes, or to foster national or international amateur sports competition or for the prevention of cruelty to children or animals. Not-for-Profit Organization shall also mean entities outside the United States exempt from local and national tax laws because they are organized and operated exclusively for purposes identical to those applicable to Section 501(c)(3) organization.

"Performance Companies" mean the following institutions which have business activities that overlap with a significant portion of the Firm's revenue mix: \_\_\_\_\_\_, and \_\_\_\_\_\_,

If, during the Performance Period, one or more Performance Companies shall merge, engage in a spin-off or otherwise experience a material change in its revenue mix or business activities or its existence or its primary businesses shall terminate or cease due to receivership, bankruptcy, sale, or otherwise, then the Committee may eliminate such institution from the list of Performance Companies or make such other equitable adjustments, such as adding an acquirer or a new company to the list of Performance Companies, as it deems appropriate, with any such changes having effect for purposes of all calculations hereunder on a prospective basis from the date the applicable change is made.

"Performance Period" means calendar years 20XX, 20XX and 20XX.

"Performance Ranking" means the ranking of the average ROTCE of the Firm as compared to the ranking of the average ROTCE of the Performance Companies as specified in the Performance Table for the Performance Period.

"Performance Table" means the table used in the calculation of PSUs for the Performance Period as set forth below:

Firm Reported ROTCE (average performance)	Award Payout Percentage		Firm Performance Ranking (average performance)	Award Payout Percentage
			#1	%
>=%	%		#2	%
			#3	%
% to%	Pay by relative ROTCE scale		#4	%
			#5	%
			#6	%
<%		#7	%	
	%		#8	%
			#9	%
			#10 +	%

If, after the calculation of the Performance Ranking, there is a tie, the tie shall be disregarded for purposes of determining the Award Payout Percentage. For example, in the case of a tie for the fourth ranking between the Firm and a Performance Company, the Firm shall be treated as having satisfied that ranking. In the case of that same tie among Performance Companies, the fourth and fifth rankings will be deemed to have been satisfied.

"Recognized Service" means the period of service as an employee set forth in the Firm's applicable service-related policies.

**"ROTCE"** means for the Firm and each of the Performance Companies a percentage derived by, for each year in the Performance Period, dividing (i) annual earnings from continuing operations less dividends on preferred stock as set forth in published financial disclosures by (ii) the Average Tangible Common Equity for the year. If, prior to the end of the vesting period, the Firm or any Performance Company restates its published financial statements for any year in the Performance Period, ROTCE for that year shall be recalculated for the Firm or Performance Company with the Performance Ranking adjusted, if necessary. This calculation is used solely for purposes of the Performance Ranking.

"Target Award Number" means the number of PSUs designated as such in the Award Agreement.

#### **Government Office Requirements**

You may be eligible to continue vesting in all or part of your award if you voluntarily resign to accept a Government Office (as defined above) or to become a candidate for an elective Government Office.

#### Full Career Eligibility:

"<u>Government Office Requirements</u>" does not apply to you if you satisfy the subsection captioned "--Full Career Eligibility" as of the date that you voluntarily terminate your employment with the Firm.

#### Eligibility:

Eligibility for continued vesting is conditioned on your providing the Firm:

- At least 60 days' advance written notice of your intention to resign to accept or pursue a Government Office (see section captioned "<u>Definitions</u>"), during which period you must perform in a cooperative and professional manner services requested by the Firm and not provide services for any other employer. The Firm may elect to shorten this notice period at the Firm's sole discretion.
- Confirmation, in a form satisfactory to the Firm, that vesting in this award pursuant to this provision would not violate any applicable law, regulation or rule.
- Documentation in a form satisfactory to the Firm that your resignation is for the purpose of accepting a Government Office or becoming a candidate for a Government Office. (See section captioned "Definitions".)

#### Portion of Your Award Subject to Continued Vesting:

Subject to the conditions below, the percentage of this award that will continue to vest in accordance with this award's original schedule will be based on your years of continuous service completed with the Firm immediately preceding your termination date, as follows:

- 50% if you have at least 3 but less than 4 years of continuous service,
- 75% if you have at least 4 but less than 5 years of continuous service, or
- 100% if you have 5 or more years of continuous service.

The portion of this award subject to continued vesting above is referred to as the "CV Award" and the portion not subject to continued vesting will be cancelled as of the date your employment terminates.

Conditions for Continued Vesting of Award:

- You must remain in a non-elective Government Office for two or more years after your employment with the Firm terminates to be eligible to receive the CV Award; provided that if your non-elective Government Office is for a period less than two years, you will be eligible to receive the CV Award if it has a vesting date during your period of Government Service; or
- In the case of resignation from the Firm to campaign for an elective Government Office, your name must be on the primary or final public ballot for the election. (If you are not elected, see below for employment restrictions.)

For avoidance of doubt, the performance criteria and protection-based vesting set forth in these terms and conditions continue to apply to a CV Award.

#### Satisfaction of Conditions:

If your service in a Government Office ends two years or more after your employment with the Firm terminates, or in the case of resignation from the Firm to campaign for a Government Office, your name is on the primary or final public ballot for the election and you are not elected, any CV Awards then outstanding and any such awards that would have then been outstanding but for an accelerated distribution of shares (as described in the subsection captioned "--Accelerated Distribution for Ethics or Conflict Reasons Resulting From Employment by a Government Entity") will be subject for the remainder of the applicable vesting period to the same terms and conditions of this Award Agreement, including employment restrictions during the vesting period, as if you had resigned from the Firm having met the requirements for Full Career Eligibility.

#### Failure to Satisfy Conditions:

If you do not satisfy the above "Conditions for Continued Vesting of Awards", any outstanding PSUs under the CV Award will be cancelled. You also will be required to repay the Fair Market Value of the number of shares (before tax and other withholdings) of Common Stock distributed to you that would have been outstanding as PSUs on the date you failed to satisfy the "Conditions for Continued Vesting of Award" but for their accelerated distribution (as described in subsection captioned, "Accelerated Distribution for Ethics or Conflict Reasons Resulting From Employment by a Government Entity"). Fair Market Value for this purpose will be determined as the date that the shares were distributed.

#### JPMORGAN CHASE & CO. LONG-TERM INCENTIVE PLAN TERMS AND CONDITIONS OF JANUARY 16, 2024 RESTRICTED STOCK UNIT AWARD Identified Staff – Retained Award

#### **Award Agreement**

These terms and conditions are made part of the Award Agreement dated as of January 16, 2024 ("Grant Date") awarding Restricted Stock Units ("RSUs") pursuant to the terms of the JPMorgan Chase & Co. Long-Term Incentive Plan ("Plan"). To the extent the terms of the Award Agreement (all references to which will include these terms and conditions) conflict with the Plan, the Plan will govern. The Award Agreement, the Plan and Prospectus supersede any other agreement, whether written or oral, that may have been entered into by the Firm and you relating to this award.

This award was granted on the Grant Date subject to the Award Agreement. **Unless you decline by the deadline and in the manner specified in the Award Agreement, you will have agreed to be bound by these terms and conditions, effective as of the Grant Date.** If you decline the award, it will be cancelled as of the Grant Date.

Capitalized terms that are not defined in the Award Agreement will have the same meaning as set forth in the Plan.

JPMorgan Chase & Co. will be referred to throughout the Award Agreement as "JPMorgan Chase" and together with its subsidiaries as the "Firm".

#### Form of Award

Each RSU represents a non-transferable right to receive one share of Common Stock as of the applicable vesting date as set forth in your Award Agreement.

#### **Holding Requirement**

As of the vesting date, you shall be entitled to a distribution equal to the Fair Market Value of the number of RSUs vesting on such date, less the number being withheld to satisfy tax withholding obligations. You agree that the distribution made to you will be held in an account in your name with restrictions preventing you from transferring, assigning, hedging, selling, pledging, or otherwise encumbering such distribution for a twelve-month period commencing with the vesting date. Such restrictions shall lapse in event of your death.

#### **Bonus Recoupment**

In consideration of the grant of this award, you agree that you are subject to the JPMorgan Chase Bonus Recoupment Policy (or successor policy) as in effect from time to time as it applies both to the cash incentive compensation awarded to you for performance year 2023 and to this award. You can access this policy as currently in effect by clicking the following link to the JPMorgan Chase & Co. Corporate Governance Principles web page and scrolling to the Bonus Recoupment Policy located under the section titled "Other Matters":

#### https://about.jpmorganchase.com/about/governance/corporate-governance-principles

For the avoidance of doubt, nothing in these terms and conditions in any way limits the rights of the Firm under the JPMorgan Chase Bonus Recoupment Policy (or successor policy).

#### **EMEA Malus and Clawback Policy - Identified Staff**

In consideration of grant of this award, and without prejudice to any other provision of this Award Agreement, you agree that you are subject to the JPMorgan Chase EMEA Malus and Clawback Policy - Identified Staff (and any applicable supplement(s) to that policy) or successor policy as in effect from time to time as it applies both to the cash incentive compensation awarded to you for performance year 2023 and to this award.

The provisions of the JPMorgan Chase EMEA Malus and Clawback Policy - Identified Staff set out the terms and conditions applying to the grant of this award which ensure that the Firm is able to meet its regulatory obligations to operate malus (reduce) and/or clawback (recover) to awards in certain circumstances. These include, but are not limited to, where (i) there is a material downturn in the Firm's financial performance or (ii) where the Firm is required to hold more capital. The circumstances in which the events at (i) and (ii) would occur are analogous to some of the circumstances considered under the existing Firmwide terms and conditions, in particular the Bonus Recoupment Policy and the Protection Based Vesting provisions. You can access this policy as currently in effect in My Rewards through the following link: <a href="https://myrewards.jpmorganchase.com">https://myrewards.jpmorganchase.com</a>

#### **Your Obligations**

In consideration of the grant of this award, you agree to comply with and be bound by the obligations set forth below next to the subsections captioned "--Confidentiality & Non-Solicitation", "--False Statements", "--Cooperation", "--Compliance with Award Agreement" and "--Notice Period."

#### <u>Confidentiality & Non-Solicitation</u>

During your employment by the Firm and for the one year period following the termination of your employment, you will not directly or indirectly, whether on your own behalf or on behalf of any other party, without the prior written consent of the Director of Human Resources: (A) solicit, induce or encourage any of the Firm's then current employees to leave the Firm or to apply for employment elsewhere, unless such current employee has received official, written notice that his or her employment will be terminated due to job elimination, (B) hire any employee or former employee who was employed by the Firm at the date your employment terminated, unless the individual's employment terminated because his or her job was eliminated, or the individual's employment with the Firm has been terminated for more than six months, (C) to the fullest extent enforceable under applicable law, solicit or induce or attempt to induce to leave the Firm, or divert or attempt to divert from doing business with the Firm, any then current customers, suppliers or other persons or entities that were serviced by you or whose names became known to you by virtue of your employment with the Firm, or otherwise interfere with the relationship between the Firm and such customers, suppliers or other persons or entities. This does not apply to publicly known institutional customers that you service after your employment with the Firm without the use of the Firm's confidential or proprietary information.

These restrictions do not apply to authorized actions you take in the normal course of your employment with the Firm, such as employment decisions with respect to employees you supervise or business referrals in accordance with the Firm's policies.

You will not, either during your employment with the Firm or thereafter, directly or indirectly use or disclose to anyone any Confidential Information (as defined herein) related to the Firm's business or its customers, except as explicitly permitted by the JPMorgan Chase Code of Conduct and applicable policies or law or legal process. "Confidential Information" includes but is not limited to: (i) information received by the Firm from third parties under confidential conditions; (ii) intellectual property and trade secrets, technical, product, business, financial, or development information from the Firm, the use or disclosure of which reasonably might be construed to be contrary to the interest of the Firm; or (iii) other proprietary information or data, including, but not limited to, customer lists. In addition, following your termination of employment, you will not, without prior written authorization, access the Firm's private and internal information through telephonic, intranet or internet means.

**For Employees with a Work Location in California,** you agree that the restrictions in the first paragraph of this "Confidentiality and Non-Solicitation" provision shall not apply to you. However, you agree that, as a condition of receipt of this award, you will not, for the longer of the (i) one year period following the termination of your employment or, (ii) if your award is not cancelled as of your termination date, the three year period from Grant Date, use "Confidential Information" in order to solicit or otherwise interfere in the relationship between the Firm and any current Firm customers, suppliers, or other persons or entities whose names become known to you by virtue of your employment with the Firm and in connection with your access to Confidential Information.

Nothing in this award precludes you from reporting to the Firm's management or directors, the government, a regulator, a self-regulatory agency, your attorneys or a court, conduct you believe to be in violation of the law or concerns of any known or suspected Code of Conduct violation. It is also not intended to prevent you from responding truthfully to questions or requests from the government, a regulator or in a court of law.

If you are required by law or requested to provide information to any private party, including the news media, related to your or anyone else's employment with the Firm, you will, in advance of providing any response (to the extent lawfully permitted), and within five days of receiving any such legal demand or request, provide written notice to the Firm. Additionally, you agree to cooperate with the Firm in connection with the request for such information to the extent lawfully permitted.

#### False Statements

You will not, either during your employment with the Firm or thereafter, make any untrue statements, such that they are made with knowledge of their falsity or with reckless disregard for their truth or falsity, about the Firm, its employees, officers, directors or shareholders as a group in verbal, written, electronic or any other form. This shall not preclude you from reporting to the Firm's management or directors regarding conduct you believe to be in violation of the law or preclude you from providing information to or cooperating with any government, regulator or law enforcement agency.

#### <u>Cooperation</u>

You will cooperate with any Firm investigation, inquiry, or litigation, and provide full and accurate information to the Firm and its counsel with respect to any matter that relates to issues or events about which you may have knowledge or information, subject to reimbursement for actual, appropriate and reasonable out-of-pocket expenses incurred by you. This Agreement does not

restrict you from communicating with any federal, state, or local government, regulatory, or law enforcement agency or otherwise participating in any investigation or proceeding that may be conducted by any such agency, including providing documents or other information without notice to the Firm.

#### <u>Compliance with Award Agreement</u>

You will provide the Firm with any information reasonably requested to determine compliance with the Award Agreement, and you authorize the Firm to disclose the terms of the Award Agreement to any third-party who might be affected thereby, including your prospective employer.

#### **Your Obligations**

• Detrimental Conduct, Risk Related and Other Cancellation/Recapture

Notwithstanding any terms of this Award Agreement to the contrary, JPMorgan Chase reserves the right to recover from you up to an amount equal to the Fair Market Value (determined as of the applicable vesting date) of the gross number of shares of Common Stock previously distributed (including shares withheld for tax purposes) under this award if the Firm in its sole discretion determines that:

- Any of the following detrimental and risk-related conduct has occurred:
  - you engaged in conduct detrimental to the Firm insofar as it causes material financial or reputational harm to the Firm or its business activities, or
  - this award was based on materially inaccurate performance metrics, whether or not you were responsible for the inaccuracy, or
  - this award was based on a material misrepresentation by you, or
  - you improperly or with gross negligence failed to identify, raise, or assess, in a timely manner and as reasonably expected, risks and/or concerns with respect to risks material to the Firm or its business activities, or
  - your employment was terminated for Cause (see section captioned "<u>Definitions</u>" below) or, in the case of a determination after the termination of your employment, that your employment could have been terminated for Cause.

#### Recovery

You may be required to pay the Firm up to an amount equal to the Fair Market Value (determined as of the applicable vesting date) of the gross number of shares of Common Stock previously distributed under this award as follows:

- Payment may be required with respect to any shares distributed within the three-year period prior to a notice-ofrecovery under this section, if the Firm in its sole discretion determines that:
  - you committed a fraudulent act, or engaged in knowing and willful misconduct related to your employment, or
  - you violated any of the provisions as set forth above in the section captioned "Your Obligations", or
- In addition, payment may be required with respect to any shares distributed within the one-year period prior to noticeof-recovery under this section, if the Firm in its sole discretion determines appropriate as a result of the detrimental and risk-related conduct listed in the above "Detrimental Conduct, Risk Related and Other Cancellation/Recapture" subsection.

Notice-of-recovery under this subsection is a written (including electronic) notice from the Firm to you either requiring payment under this subsection or stating that JPMorgan Chase is evaluating requiring payment under this subsection. Without limiting the foregoing, notice-of-recovery will be deemed provided if the Firm makes a good faith attempt to provide written (including electronic) notice at your last known address maintained in the Firm's employment records. For the avoidance of doubt, a notice-of-recovery that the Firm is evaluating requiring payment under this subsection shall preserve JPMorgan Chase's rights to require payment as set forth above in all respects and the Firm shall be under no obligation to complete its evaluation other than as the Firm may determine in its sole discretion.

For purposes of this subsection, shares distributed under this award include shares withheld for tax purposes. However, it is the Firm's intention that you only be required to pay the amounts under this subsection with respect to shares that are or may be retained by you following a determination of tax liability and that you will not be required to pay amounts with respect to shares representing irrevocable tax withholdings or tax payments previously made (whether by you or the Firm) that you will not be able to recover, recapture or reclaim (including as a tax credit, refund or other benefit). Accordingly, JPMorgan Chase will not require you to pay any amount that the Firm or its nominee in his or her sole discretion determines is represented by such withholdings or tax payments.

Payment may be made in shares of Common Stock or in cash. You agree that any repayment will be a lawful recovery under the terms and conditions of your Award Agreement and is not to be construed in any manner as a penalty.

Nothing in the section in any way limits your obligations under "Bonus Recoupment" and "EMEA Malus and Clawback Policy - Identified Staff".

#### • <u>Right to an Injunction</u>

You acknowledge that a violation or attempted violation of any of the provisions set forth in "Your Obligations" herein will cause immediate and irreparable damage to the Firm, and therefore agree that the Firm shall be entitled as a matter of right to an injunction, from any court of competent jurisdiction, restraining any violation or further violation of any of the provisions set forth in "Your Obligations"; such right to an injunction, however, shall be cumulative and in addition to whatever other remedies the Firm may have under law or equity.

#### **Administrative Provisions**

<u>Withholding Taxes</u>: As a result of legal and/or tax obligations the Firm, in its sole discretion, may (i) retain from each distribution the number of shares of Common Stock required to satisfy applicable tax obligations or (ii) implement any other desirable or necessary procedures, so that appropriate withholding and other taxes are paid to the competent authorities with respect to the vested shares and the award. This may include but is not limited to (i) a market sale of a number of such shares on your behalf substantially equal to the withholding or other taxes, (ii) to the extent required by law, withhold from cash compensation, an amount equal to any withholding obligation with respect to the award and shares that vest under this award, and (iii) retaining shares that vest under this award until you pay any taxes associated with the award and/or vested shares directly to the competent authorities.

**<u>Right to Set Off</u>**: Although the Firm expects to settle this award in share(s) of Common Stock as of the applicable vesting date, as set forth in your Award Agreement, the Firm may, to the maximum extent permitted by applicable law (including Section 409A of the Code to the extent it is applicable to you), retain for itself funds or the Common Stock resulting from any vesting of this award to satisfy any obligation or debt that you owe to the Firm. Notwithstanding any account agreement with the Firm to the contrary, the Firm will not recoup or recover any amount owed from any funds or unrestricted securities held in your name and maintained at the Firm pursuant to such account agreement to satisfy any obligation or debt owed by you under this award without your consent.

**<u>Binding Agreement</u>**: The Award Agreement will be binding upon any successor in interest to JPMorgan Chase, by merger or otherwise.

**Not a Contract of Employment:** Nothing contained in the Award Agreement constitutes a contract of employment or continued employment. Employment is "at-will" and may be terminated by either you or JPMorgan Chase for any reason at any time. This award does not confer any right or entitlement to, nor does the award impose any obligation on the Firm to provide, the same or any similar award in the future and its value is not compensation for purposes of determining severance.

**Section 409A Compliance:** To the extent that Section 409A of the Code is applicable to this award, distributions of shares hereunder are intended to comply with Section 409A of the Code, and the Award Agreement, including these terms and conditions, shall be interpreted in a manner consistent with such intent.

**Interpretation/Administration:** The Committee has sole and complete authority to interpret and administer this Award Agreement, including, without limitation, the power to (i) interpret the Plan and the terms of this Award Agreement; (ii) determine application of the post-employment obligations and recovery provisions; (iii) decide all claims arising with respect to this award; and (iv) delegate such authority as it deems appropriate. Any determination contemplated hereunder by the Committee, the Firm, the Director of Human Resources or their respective delegates or nominees shall be binding on all parties.

Notwithstanding anything herein to the contrary, the determinations of the Director of Human Resources, the Firm, the Committee and their respective delegates and nominees under the Plan and the Award Agreements are not required to be uniform. By way of clarification, the Committee, the Firm, the Director of Human Resources and their respective delegates and nominees shall be entitled to make non-uniform and selective determinations and modifications under Award Agreements and the Plan.

**Amendment:** The Committee or its nominee reserves the right to amend this Award Agreement in any manner, at any time and for any reason; provided, however, that no such amendment shall materially adversely affect your rights under this Award Agreement without your consent except to the extent that the Committee or its delegate considers advisable to comply with applicable laws or changes in or interpretation of applicable laws, regulatory requirements and accounting rules or standards, to the extent permitted by Section 409A of the Code if it is applicable to you. This Award Agreement may not be amended except in writing signed by the Director of Human Resources of JPMorgan Chase.

**Severability:** If any portion of the Award Agreement is determined by the Firm to be unenforceable in any jurisdiction, any court or arbitrator of competent jurisdiction or the Director of Human Resources may reform the relevant provisions (e.g., as to length of service, time, geographical area, or scope) to the extent the Firm (or court/arbitrator) considers necessary to make the provision enforceable under applicable law.

**<u>Use of Personal Data</u>:** By accepting this award, you acknowledge that the Firm may process your personal data for the purposes of providing you this award (to include registration of shares and units or establishing a brokerage account on your behalf) and disclosing to third parties, such as service providers or tax and regulatory authorities (e.g., for compensation reporting and payroll tax withholding purposes). Additionally, you agree that the Firm may transfer your personal data to jurisdictions that do not afford protections equivalent to the protections in the country in which we collected your data. Where applicable law provides a right to terminate the foregoing authorization, you may do so at any time, except with respect to tax and regulatory reporting and the Firm's legal and regulatory obligations. In the event you terminate this authorization, your award will be cancelled.

**Governing Law:** This award shall be governed by and construed in accordance with the laws of the State of New York, without regard to conflicts of law principles.

**Choice of Forum:** By accepting this award under the Plan, you agree (and have agreed) that to the extent not otherwise subject to arbitration under an arbitration agreement between you and the Firm, any dispute arising directly or indirectly in connection with this award or the Plan shall be submitted to arbitration in accordance with the rules of the American Arbitration Association if so elected by the Firm in its sole discretion. In the event such a dispute is not subject to arbitration for any reason, you agree to accept the exclusive jurisdiction and venue of the United States District Court for the Southern District of New York with respect to any judicial proceeding in connection with this award or the Plan. You waive, to the fullest extent permitted by law, any objection to personal jurisdiction or to the laying of venue of such dispute and further agree not to commence any action arising out of or relating to this award or the Plan in any other forum.

<u>Waiver of Jury Trial/Class Claims</u>: By accepting this award, you agree, with respect to any claim brought in connection with your employment with the Firm in any forum (i) to waive the right to a jury trial and (ii) that any judicial proceeding or arbitration claim will be brought on an individual basis, and you hereby waive any right to submit, initiate, or participate in a representative capacity or as a plaintiff, claimant or member in a class action, collective action, or other representative or joint action.

**Litigation:** By accepting any award under the Plan, you agree (and have agreed) that in any action or proceeding by the Firm (other than a derivative suit in the right of the Firm) to enforce the terms and conditions of this Award Agreement or any other Award Agreement where the Firm is the prevailing party, the Firm shall be entitled to recover from you its reasonable attorney fees and expenses incurred in such action or proceeding. In addition, you agree that you are not entitled to, and agree not to seek, advancement of attorney fees and indemnification under the Firm's By-Laws in the event of such a suit by the Firm.

#### Exhibit 21

JPMorgan Chase & Co.

#### List of subsidiaries

While there are a number of subsidiaries that are required to be reported for various purposes to bank regulators, the following is a list of JPMorgan Chase & Co.'s significant legal entity subsidiaries as of December 31, 2023, as defined by SEC rules. The list includes the parent company of significant subsidiaries even if the parent company did not meet the definition of a significant subsidiary. Excluded from the list are subsidiaries that, if considered in the aggregate, would not constitute a significant subsidiary under SEC rules as of December 31, 2023.

Also included in the list are certain subsidiaries that have been designated as material legal entities for resolution planning purposes under the Dodd-Frank Act that did not meet the definition of a significant subsidiary under SEC rules.

December 31, 2023 Name	Organized Under The Laws Of
JPMorgan Chase Bank, National Association	United States
Paymentech, LLC	United States
J.P. Morgan International Finance Limited	United States
JPMorgan Securities Japan Co., Ltd.	Japan
J.P. Morgan Capital Holdings Limited	United Kingdom
J.P. Morgan Securities PLC	United Kingdom
J.P. Morgan SE	Germany
JPMorgan Chase Holdings LLC	United States
J.P. Morgan Services India Private Limited	India
JPMorgan Asset Management Holdings Inc.	United States
JPMorgan Distribution Services, Inc.	United States
JPMorgan Asset Management International Limited	United Kingdom
JPMorgan Asset Management (UK) Limited	United Kingdom
JPMorgan Asset Management Holdings (Luxembourg) S.à r.l.	Luxembourg
JPMorgan Asset Management (Europe) S.à r.I.	Luxembourg
J.P. Morgan Investment Management Inc.	United States
J.P. Morgan Broker-Dealer Holdings Inc.	United States
J.P. Morgan Securities LLC	United States

## Exhibit 22.2

## JPMorgan Chase & Co.

### JPMorgan Chase & Co. guarantee of subsidiary issuances

Securities	Guarantor
JPMorgan Chase Financial Company LLC issues, from time to time, its Global Medium-Term Notes, Series A, under the Indenture dated February 19, 2016 that are each fully and unconditionally guaranteed by JPMorgan Chase & Co. and are currently offered and sold pursuant to a Registration Statement on Form S-3	JPMorgan Chase & Co.
(Registration Statement Nos. 333-236659 and 333-236659-01), which was declared effective on April 8, 2020.	

#### Exhibit 23

#### **CONSENT OF INDEPENDENT REGISTERED PUBLIC ACCOUNTING FIRM**

We hereby consent to the incorporation by reference in the Registration Statements on:

Form S-3 (No. 333-270004) (No. 333-270004-01) (No. 333-263304)

Form S-4 (No. 333-276554)

Form S-8 (No. 333-272306) (No. 333-272303) (No. 333-272302) (No. 333-272299) (No. 333-219702) (No. 333-219701) (No. 333-219699) (No. 333-185584) (No. 333-185582) (No. 333-185581) (No. 333-175681) (No. 333-158325) (No. 333-142109) (No. 333-125827) (No. 333-112967)

of JPMorgan Chase & Co. or JPMorgan Chase Financial Company LLC of our report dated February 16, 2024 relating to the financial statements and the effectiveness of internal control over financial reporting, which appears in this Form 10-K.

/s/ PricewaterhouseCoopers LLP New York, New York February 16, 2024

## Exhibit 31.1

JPMorgan Chase & Co.

## CERTIFICATION

I, James Dimon, certify that:

- 1. I have reviewed this Annual Report on Form 10-K of JPMorgan Chase & Co.;
- 2. Based on my knowledge, this report does not contain any untrue statement of a material fact or omit to state a material fact necessary to make the statements made, in light of the circumstances under which such statements were made, not misleading with respect to the period covered by this report;
- 3. Based on my knowledge, the financial statements, and other financial information included in this report, fairly present in all material respects the financial condition, results of operations and cash flows of the registrant as of, and for, the periods presented in this report;
- 4. The registrant's other certifying officer and I are responsible for establishing and maintaining disclosure controls and procedures (as defined in Exchange Act Rules 13a-15(e) and 15d-15(e)) and internal control over financial reporting (as defined in Exchange Act Rules 13a-15(f) and 15d-15(f)) for the registrant and have:
  - (a) Designed such disclosure controls and procedures, or caused such disclosure controls and procedures to be designed under our supervision, to ensure that material information relating to the registrant, including its consolidated subsidiaries, is made known to us by others within those entities, particularly during the period in which this report is being prepared;
  - (b) Designed such internal control over financial reporting, or caused such internal control over financial reporting to be designed under our supervision, to provide reasonable assurance regarding the reliability of financial reporting and the preparation of financial statements for external purposes in accordance with generally accepted accounting principles;
  - (c) Evaluated the effectiveness of the registrant's disclosure controls and procedures and presented in this report our conclusions about the effectiveness of the disclosure controls and procedures, as of the end of the period covered by this report based on such evaluation; and
  - (d) Disclosed in this report any change in the registrant's internal control over financial reporting that occurred during the registrant's most recent fiscal quarter (the registrant's fourth quarter in the case of an annual report) that has materially affected, or is reasonably likely to materially affect, the registrant's internal control over financial reporting; and
- 5. The registrant's other certifying officer and I have disclosed, based on our most recent evaluation of internal control over financial reporting, to the registrant's auditors and the audit committee of the registrant's board of directors (or persons performing the equivalent function):
  - (a) All significant deficiencies and material weaknesses in the design or operation of internal control over financial reporting which are reasonably likely to adversely affect the registrant's ability to record, process, summarize and report financial information; and
  - (b) Any fraud, whether or not material, that involves management or other employees who have a significant role in the registrant's internal control over financial reporting.

Date: February 16, 2024

<u>/s/ James Dimon</u>

James Dimon Chairman and Chief Executive Officer

## Exhibit 31.2

JPMorgan Chase & Co.

## CERTIFICATION

I, Jeremy Barnum, certify that:

- 1. I have reviewed this Annual Report on Form 10-K of JPMorgan Chase & Co.;
- 2. Based on my knowledge, this report does not contain any untrue statement of a material fact or omit to state a material fact necessary to make the statements made, in light of the circumstances under which such statements were made, not misleading with respect to the period covered by this report;
- 3. Based on my knowledge, the financial statements, and other financial information included in this report, fairly present in all material respects the financial condition, results of operations and cash flows of the registrant as of, and for, the periods presented in this report;
- 4. The registrant's other certifying officer and I are responsible for establishing and maintaining disclosure controls and procedures (as defined in Exchange Act Rules 13a-15(e) and 15d-15(e)) and internal control over financial reporting (as defined in Exchange Act Rules 13a-15(f) and 15d-15(f)) for the registrant and have:
  - (a) Designed such disclosure controls and procedures, or caused such disclosure controls and procedures to be designed under our supervision, to ensure that material information relating to the registrant, including its consolidated subsidiaries, is made known to us by others within those entities, particularly during the period in which this report is being prepared;
  - (b) Designed such internal control over financial reporting, or caused such internal control over financial reporting to be designed under our supervision, to provide reasonable assurance regarding the reliability of financial reporting and the preparation of financial statements for external purposes in accordance with generally accepted accounting principles;
  - (c) Evaluated the effectiveness of the registrant's disclosure controls and procedures and presented in this report our conclusions about the effectiveness of the disclosure controls and procedures, as of the end of the period covered by this report based on such evaluation; and
  - (d) Disclosed in this report any change in the registrant's internal control over financial reporting that occurred during the registrant's most recent fiscal quarter (the registrant's fourth quarter in the case of an annual report) that has materially affected, or is reasonably likely to materially affect, the registrant's internal control over financial reporting; and
- 5. The registrant's other certifying officer and I have disclosed, based on our most recent evaluation of internal control over financial reporting, to the registrant's auditors and the audit committee of the registrant's board of directors (or persons performing the equivalent function):
  - (a) All significant deficiencies and material weaknesses in the design or operation of internal control over financial reporting which are reasonably likely to adversely affect the registrant's ability to record, process, summarize and report financial information; and
  - (b) Any fraud, whether or not material, that involves management or other employees who have a significant role in the registrant's internal control over financial reporting.

Date: February 16, 2024

<u>/s/ Jeremy Barnum</u>

Jeremy Barnum Executive Vice President and Chief Financial Officer

#### Exhibit 32

#### JPMorgan Chase & Co.

#### CERTIFICATION PURSUANT TO 18 U.S.C. SECTION 1350, AS ADOPTED PURSUANT TO SECTION 906 OF THE SARBANES-OXLEY ACT OF 2002

In connection with the Annual Report of JPMorgan Chase & Co. on Form 10-K for the period ended December 31, 2023 as filed with the Securities and Exchange Commission on the date hereof (the "Report"), each of the undersigned officers of JPMorgan Chase & Co., certify, pursuant to 18 U.S.C. Section 1350, as adopted pursuant to Section 906 of the Sarbanes-Oxley Act of 2002, that:

1. The Report fully complies with the requirements of Section 13(a) or 15(d) of the Securities Exchange Act of 1934; and

2. The information contained in the Report fairly presents, in all material respects, the financial condition and results of operations of JPMorgan Chase & Co.

Date: February 16, 2024

By: /s/ James Dimon

James Dimon Chairman and Chief Executive Officer

Date: February 16, 2024

By: /s/ Jeremy Barnum

Jeremy Barnum

Executive Vice President and Chief Financial Officer

This certification accompanies this Annual Report and shall not be deemed "filed" for purposes of Section 18 of the Securities Exchange Act of 1934, or otherwise subject to the liability of that Section.

A signed original of this written statement required by Section 906 has been provided to, and will be retained by, JPMorgan Chase & Co. and furnished to the Securities and Exchange Commission or its staff upon request.

#### Exhibit 97

## Policy for the Recovery of Erroneously Awarded Incentive-Based Compensation

Effective Date: October 2, 2023

#### 1. Summary or Rationale

In accordance with the applicable rules of The New York Stock Exchange (the "NYSE") Listed Company Manual, Section 10D of the Securities Exchange Act of 1934, as amended ("Exchange Act") and Rule 10D-1 thereunder ("Rule 10D-1"), JPMorgan Chase (the "Firm") has adopted this policy (this "Policy") to provide for the recovery of Erroneously Awarded Incentive-Based Compensation from Executive Officers in the event of a Restatement. All capitalized terms used and not otherwise defined herein shall have the meanings set forth in Section 5, below.

#### 2. Scope

	Subject to	Role to Play
Lines of Business	• All	
Corporate	• All	Human Resources
Locations	• All	
Legal Entities	• All	

#### 2.1. Included in Scope

This Policy applies to Incentive-Based Compensation received by a person:

- after beginning service as an Executive Officer,
- who served as an Executive Officer at any time during the performance period for that Incentive-Based Compensation,
- while the Firm has a class of securities listed on a national securities exchange, and
- during the Recovery Period.

Notwithstanding the look-back requirement, the Firm is only required to apply this Policy to Incentive-Based Compensation received on or after October 2, 2023. This Policy will continue to apply after an employee has terminated.

For purposes of this Policy, Incentive-Based Compensation shall be deemed "received" in the Firm's fiscal period during which the Financial Reporting Measure specified in the Incentive-Based Compensation award is attained, even if the payment or grant of the Incentive-Based Compensation occurs after the end of that period.

#### 3. Changes from Previous Version

This is the first version of this Policy.

#### 4. Policy Statement

The Firm shall recover reasonably promptly the Erroneously Awarded Incentive-Based Compensation in the event that the Firm is required to prepare a Restatement.

For clarity, the Firm's obligation to recover Erroneously Awarded Incentive-Based Compensation under this Policy is not dependent on if or when a Restatement is filed.

The Firm shall recover Erroneously Awarded Incentive-Based Compensation in compliance with this Policy except to the extent provided under Section 4.1.2 below.

#### 4.1 Recovery of Erroneously Awarded Incentive-Based Compensation

#### 4.1.1 In the event of a Restatement, the Firm will reasonably promptly recover the Erroneously Awarded Incentive-Based Compensation received in accordance with the NYSE rules and Rule 10D-1 as follows:

- For purposes of determining the relevant Recovery Period, the date that the Firm is required to prepare the Restatement ("Restatement Date") is the earlier to occur of:
  - the date the Board of Directors of the Firm (the "Board"), a committee of the Board, or the officer or officers of the Firm authorized to take such action if Board action is not required, concludes, or reasonably should have concluded, that the Firm is required to prepare a Restatement, or
  - the date a court, regulator, or other legally authorized body directs the Firm to prepare a Restatement.
- The Compensation & Management Development Committee of the Board (the "Committee") composed of independent directors responsible for executive compensation, or in the absence of such committee, a majority of the independent directors serving on the Board, shall determine the Erroneously Awarded Incentive-Based Compensation received by each Executive Officer during the relevant Recovery Period.
- The amount of Incentive-Based Compensation subject to recovery under this Policy is the amount of Incentive-Based Compensation received that exceeds the amount of Incentive-Based Compensation that otherwise would have been received had it been determined based on the restated amounts, computed without regard to any taxes paid (the "Erroneously Awarded Incentive-Based Compensation").
- For Incentive-Based Compensation based on (or derived from) the Firm's stock price or total shareholder return, where the Erroneously Awarded Incentive-Based Compensation is not subject to mathematical recalculation directly from the information in the applicable Restatement:
  - The amount to be recovered shall be based on a reasonable estimate of the effect of the Restatement on the Firm's stock price or total shareholder return upon which the Incentive-Based Compensation was received; and
  - The Firm shall maintain documentation of the determination of such reasonable estimate and provide such documentation to the NYSE.
- The Committee shall have discretion to determine the appropriate means of recovering Erroneously Awarded Incentive-Based Compensation based on the particular facts and circumstances. Notwithstanding the foregoing, except as set forth in 4.1.2 below, in no event may the Firm settle for an amount that is less than the Erroneously Awarded Incentive-Based Compensation that is subject to recovery under this Policy.

• To the extent that the Executive Officer has already reimbursed the Firm for any Erroneously Awarded Incentive-Based Compensation received under any duplicative recovery obligations established by the Firm or applicable law, it shall be appropriate for any such reimbursed amount to be credited to the Erroneously Awarded Incentive-Based Compensation that is subject to recovery under this Policy.

# 4.1.2 Notwithstanding anything herein to the contrary, the Firm shall not be required to take the actions contemplated by Section 4.1.1 above if it is determined by the Committee that recovery would be impracticable and any of the following conditions are met:

- The direct expenses paid to a third party to assist in enforcing this Policy would exceed the amount to be recovered. Before making this determination, the Firm shall make a reasonable attempt to recover the Erroneously Awarded Incentive-Based Compensation, document such attempt(s) and provide such documentation to the NYSE;
- Recovery would violate home country law where that law was adopted prior to November 28, 2022, provided that, before determining that it would be impracticable to recover any Erroneously Awarded Incentive-Based Compensation based on violation of home country law, the Firm shall obtain an opinion of home country counsel, acceptable to the NYSE, that recovery would result in such a violation and a copy of the opinion shall be provided to the NYSE; or
- Recovery would likely cause an otherwise tax-qualified retirement plan, under which benefits are broadly available to employees of the Firm, to fail to meet the requirements of Section 401(a)(13) or Section 411(a) of the Internal Revenue Code of 1986, as amended, and regulations thereunder.

## 4.2 Disclosure Requirements

The Firm shall file all disclosures with respect to this Policy and recoveries under this Policy in accordance with the requirements of the U.S. Federal securities laws, including the disclosure required by the applicable Securities and Exchange Commission ("SEC") filings.

#### 4.3 Prohibition of Indemnification

Notwithstanding the terms of any indemnification arrangement or insurance policy with any individual covered by this Policy, the Firm shall not indemnify any Executive Officer or former Executive Officer against the loss of Erroneously Awarded Incentive-Based Compensation, including any payment or reimbursement for the cost of insurance obtained by any such covered individual to fund amounts recoverable under this Policy.

#### 4.4 Administration; Amendment; Termination

All determinations under this Policy shall be made by the Committee, including determinations regarding how any recovery under this Policy is effected. Any determinations of the Committee shall be final, binding and conclusive and need not be uniform with respect to each individual covered by this Policy.

The Committee may amend this Policy from time to time and may terminate this Policy at any time, in its discretion.

#### 4.5 Other Recovery Rights

Any right of recovery under this Policy is in addition to, and not in lieu of, any other remedies or rights of recovery that may be available to the Firm under applicable law, regulation or rule or pursuant to the terms of any policy of the Firm or any provision in any employment agreement, equity award agreement, compensation plan, or any other agreement or arrangement.

## 5. Defined Terms

Executive Officer	An Executive Officer is the Firm's president, principal financial officer, principal accounting officer (or if there is no such accounting officer, the controller), any vice-president of the Firm in charge of a principal business unit, division, or function (such as sales, administration, or finance), any other officer who performs a policy- making function, or any other person who performs similar policy-making functions for the Firm. Policy- making function is not intended to include policy-making functions that are not significant. Identification of an Executive Officer for purposes of this Policy will include at a minimum executive officers identified pursuant to 17 CFR 229.401(b).
Financial Reporting Measure	Any measure that is determined and presented in accordance with the accounting principles used in preparing the Firm's financial statements, and any measures that are derived wholly or in part from such measure. Stock price and total shareholder return are also Financial Reporting Measures. A Financial Reporting Measure need not be presented within the Firm's financial statements or included in a filing with the SEC.
	Any compensation that is granted, earned or vested based wholly or in part upon the attainment of a Financial Reporting Measure.
Recovery Period	With respect to any accounting restatement, the three completed fiscal years immediately preceding the Restatement Date, and if the Firm changes its fiscal year, any transition period of less than nine months within or immediately following those three completed fiscal years.
Restatement	An accounting restatement due to the material noncompliance of the Firm with any financial reporting requirement under the securities laws, including any required accounting restatement to correct an error in previously issued financial statements that is material to the previously issued financial statements (a "Big R" restatement), or that would result in a material misstatement if the error were corrected in the current period (a "little r" restatement).